



KAYNES TECHNOLOGY INDIA LIMITED

CORPORATE IDENTITY NUMBER: U29128KA2008PLC045825

REGISTERED AND CORPORATE CC		CONTACT PERSON		TELEPHONE AND EMAIL		EMAIL	WEBSITE
23-25, Belagola, Food Industrial Estate, Srividhya Na		dhya Narayanan, Compliance Office	Company Secretary r	Tel: +91 82125 82595 Email: kaynestechcs@kaynestechnology.net		stechnology.net	www.kaynestechnology.co.in
	OUR PROM	IOTERS: RAME	SH KUNHIKANNAN	,	IESH AND	RK FAMILY T	RUST
ТҮРЕ	FRESH	ISSUE SIZE		THE OFFER R SALE SIZE	ΤΟΤΑ	L OFFER SIZE	ELIGIBILITY AND RESERVATION
Fresh Issue and an Offer for Sale Up to [•] Equity Shares aggregating up to ₹ 5,300 million		g Up to 5,584,664 Equity Shares aggregating up to ₹ [•] million		Initial public offer of up to [•] Equity Shares of face value of ₹ 10 each ("Equity Shares") aggregating up to ₹ [•] million ("Offer")		•] The Offer is being made pursuant to of Regulation 6(1) of the Securities and s") Exchange Board of India (Issue of	
			OFFER	FOR SALE			Structure on page 425.
NAME OF SELLING SH	AREHOLDER	5	ТҮРЕ	NUMBER OF E SHARES OFF		AVERA	GE COST OF ACQUISITION (IN ₹) *
Ramesh Kunhikannan		Promo	U				0.38
Freny Firoze Irani			or Selling Shareholder		3,500,000 Equity 73.94		73.94
*As certified by K.P. Rao & Co, Cha	rtered Accounta		r certificate dated Nove SKS IN RELATION				
on the basis of the assessment of man	rket demand for Equity Shares aft	the Equity Shares er the Equity Shar	by way of the book bu res are listed. No assura	ilding process, as st ance can be given re	ated in "Ba	sis for Offer Price	ar Company in consultation with the BRLMs), " on page 144, should not be considered to be aligned trading in the Equity Shares or regarding
				AL RISK			
Investments in equity and equity-related securities involve a degree of risk and investors should not invest any funds in this Offer unless they can afford to take the risk of losing their entire investment. Investors are advised to read the risk factors carefully before taking an investment decision in this Offer. For taking an investment decision, investors must rely on their own examination of our Company and the Offer, including the risks involved. The Equity Shares have not been recommended or approved by the Securities and Exchange Board of India ("SEBI"), nor does SEBI guarantee the accuracy or adequacy of the contents of this Red Herring Prospectus. Specific attention of the investors is invited to " <i>Risk Factors</i> " on page 37. ISSUER'S AND SELLING SHAREHOLDERS' ABSOLUTE RESPONSIBILITY							
Offer, which is material in the contex respect, that the opinions and intention	t of the Offer, the	at the information prein are honestly	contained in this Red H held and that there are	Ierring Prospectus is no other facts, the	s true and co omission of	orrect in all materia which makes this	ormation with regard to our Company and the al aspects and is not misleading in any material Red Herring Prospectus as a whole or any of
such information or the expression of any such opinions or intentions, misleading in any material respect. Further, each of the Selling Shareholders, severally and not jointly, accepts responsibility for only such statements specifically confirmed or specifically undertaken by such Selling Shareholder in this Red Herring Prospectus to the extent such statements specifically pertain to itself and/or its Offered Shares and confirms that such statements are true and correct in all material respects and are not misleading in any material respect. However, none of the Selling Shareholders assume any responsibility for any other statements, disclosures or undertakings, including without limitation, any and all of the statements, disclosures or undertakings made by or in relation to our Company, its business, or the other Selling Shareholders, in this Red Herring Prospectus.							
				ΓING			
The Equity Shares offered through the Red Herring Prospectus are proposed to be listed on the Stock Exchanges being BSE Limited and National Stock Exchange of India Limited. Our Company has received 'in-principle' approvals from the BSE Limited and the National Stock Exchange of India Limited for the listing of the Equity Shares pursuant to letters dated May 30, 2022 and May 31, 2022, respectively. For the purposes of the Offer, National Stock Exchange of India Limited is the Designated Stock Exchange.							
Name and logo of Book Running Lead Manager				EAD MANAGERS		Email and Talanhana	
		anager		t Person rma/ Nidhi Gupta		Email and Telephone Tel: +91 22 4202 2500 E-mail: kaynes.ipo@damcapital.in	

-	ital Advisors Limited DFC Securities Limited)					
		Manish Jain/ S	Manish Jain/ Shirish Chikalge		Tel: +91 22 4646 4728 Email: kaynes.ipo@iiflcap.com	
IIFL S	ecurities Limited					
	REGISTRAR TO THE OFFER					
Name of Registrar		Contac	et Person	Email and Telephone		
Link Intime India Private Limited		Shanti Go	palkrishnan	Tel: +91 810 811 4949		
			E-mail: kaynes.ipo@linkintime.co.in		linkintime.co.in	
BID/OFFER PERIOD						
ANCHOR INVESTOR	Wednesday, November 9, B	ID/OFFER OPENS ON	Thursday, November 10, 202	2 BID/OFFER CLOSES ON	Monday, November 14, 2022**	
BID/OFFER PERIOD	2022*	A I I				

* Our Company may, in consultation with the BRLMs, consider participation by Anchor Investors in accordance with the SEBI ICDR Regulations. The Anchor Investor Bidding Date shall be one Working Day prior to the Bid/Offer Opening Date. ** UPI mandate end time and date shall be at 5.00 pm on the Bid/ Offer Closing Date



KAYNES TECHNOLOGY INDIA LIMITED

Kaynes Technology India Limited ("Company" or "Issuer") was incorporated on March 28, 2008 at Mysore, Karnataka as a private limited company under the Companies Act, 1956, with the name 'Kaynes Technology India Private Limited' pursuant to a certificate of incorporation granted by the Registrar of the Companies, Karnataka at Bangalore ("RoC"). Subsequently, the name of our Company was changed to 'Kaynes Technology India Limited' upon conversion of our Company into a public limited company on March 31, 2022. For details of change in the name of our Company and address of registered office of our Company, see "History and Certain Corporate Matters" on page 241. Registered and Corporate Office: 23-25, Belagola, Food Industrial Estate, Metagalli P.O., Mysuru – 570016, Karnataka, India; Tel: + 91 8212 582595 Contact Person: Srividhya Narayanan, Company Secretary and Compliance Officer; Tel: +91 8212 582595 E-mail: kaynestechnology, net; Website: www.kaynestechnology.co.ii, Corporate Identity Number: U29128KA2008PLC045825 OUR PROMOTERS: RAMESH KUNHIKANNAN, SAVITHA RAMESH AND RK FAMILY TRUST

OUCH ROMOLERS: KAMESH AND KN FAMESH ("COMPANY" OR "ISSUER") FOR INITIAL PUBLIC OFFERING OF UP TO [•] EQUITY SHARES OF FACE VALUE OF ₹ 10 EACH ("EQUITY SHARES") OF KAYNES TECHNOLOGY INDIA LIMITED ("COMPANY" OR "ISSUER") FOR CASH AT A PRICE OF ₹ 1•1 PER EQUITY SHARE (INCLUDING A SHARE PREMIUM OF ₹ 1•1 PER EQUITY SHARE) ("OFFER PRICE") AGGREGATING UP TO ₹ 1•1 MILLION (THE "OFFER") COMPRISING A FRESH ISSUE OF UP TO [•] EQUITY SHARES AGGREGATING UP TO ₹ 5,300 MILLION BY OUR COMPANY (THE "FRESH ISSUE") AND AN OFFER FOR SALE OF UP TO 5,584,664

THE OFFER INCLUDES A RESERVATION OF UP TO [•] EQUITY SHARES AGGREGATING UP TO ₹ 15 MILLION (CONSTITUTING UP TO [•] % OF THE POST OFFER PAID-UP EQUITY SHARE CAPITAL), FOR SUBSCRIPTION BY ELIGIBLE EMPLOYEES (THE "EMPLOYEE RESERVATION PORTION"). THE OFFER LESS THE EMPLOYEE RESERVATION PORTION IS HEREINAFTER REFERRED TO AS "NET OFFER". THE OFFER AND NET OFFER SHALL CONSTITUTE [•] % AND [•] %, RESPECTIVELY, OF THE POST-ISSUE PAID-UP EQUITY SHARE CAPITAL OF OUR COMPANY.

OUR COMPANY HAS, IN CONSULTATION WITH THE BRLMS, UNDERTAKEN THE PRE-IPO PLACEMENT OF 2,338,760 EQUITY SHARES AT A PRICE OF ₹ 555.85 PER EQUITY SHARE (INCLUDING A PREMIUM OF ₹ 545.85 PER EQUITY SHARE) AGGREGATING TO ₹ 1,300.00 MILLION

THE FACE VALUE OF EQUITY SHARES IS ₹ 10 EACH. THE OFFER PRICE IS [0] TIMES THE FACE VALUE OF THE EQUITY SHARES. THE PRICE BAND WILL BE DECIDED BY OUR COMPANY AND SELLING SHAREHOLDERS, IN CONSULTATION WITH THE BRLMS AND MINIMUM BID LOT WILL BE DECIDED BY OUR COMPANY, IN CONSULTATION WITH THE BOOK RUNNING LEAD MANAGERS ("BRLMS") AND WILL BE ADVERTISED IN ALL EDITIONS OF THE ENGLISH NATIONAL DALLY NEWSPAPER FINANCIAL EXPRESS, ALL EDITIONS OF THE HINDI NATIONAL DALLY NEWSPAPER JANSATTA AND MYSURU EDITION OF THE ENGLISH NATIONAL DALLY NEWSPAPER FINANCIAL EXPRESS, ALL EDITIONS OF THE HINDI NATIONAL DALLY NEWSPAPER JANSATTA AND MYSURU EDITION OF THE KANNADA DALLY NEWSPAPER VILAY KARNATAKA (KANNADA BEING THE REGIONAL LANGUAGE OF KARNATAKA, WHERE OUR REGISTERED AND CORPORATE OFFICE IS LOCATED), EACH WITH WIDE CIRCULATION, AT LEAST TWO WORKING DAYS PRIOR TO THE BUDOFFER OPENING DATE AND SHALL BE MADE AVAILABLE TO BSE LIMITED ("BSE") AND NATIONAL STOCK EXCHANGE OF INDIA LIMITED ("NSE", AND TOGETHER WITH BSE, THE "STOCK EXCHANGES") FOR THE PURPOSE OF UPLOADING ON THEIR RESPECTIVE WEBSITES IN ACCORDANCE WITH THE SEBI ICDR REGULATIONS.

In case of any revision to the Price Band, the Bid/Offer Period will be extended by at least three additional Working Days after such revision in the Price Band, subject to the Bid/Offer Period not exceeding 10 Working Days. In cases of force majeure, banking strike or similar circumstances, our Company may, in consultation with the BRLMs, for reasons to be recorded in writing, extend the Bid / Offer Period for a minimum of three Working Days, subject to the Bid/Offer Period not exceeding 10 Working Days. Any revision in the Price Band and the revised Bid/Offer Period, if applicable, will be widely disseminated by notification to the Stock Exchanges, by issuing a subject to the Bid/Offer Period not exceeding 10 Working Days. Any revision in the Price Band and the revised Bid/Offer Period, if applicable, will be widely disseminated by notification to the Stock Exchanges, by issuing a public notice, and also by indicating the change on the respective websites of the BRLMs and at the terminals of the Syndicate Member(s) and by intimation to the Designated Intermediaries and the Sponsor Bank(s), as applicable. This is an Offer in terms of Rule 19(2)(b) of the Scenitries Contracts (Regulation) Rules, 1957, as awine Regulation 31 of the SEBI ICDR Regulations. The Offer is being made through the Book Building Process in terms of Regulation 6(1) of the SEEBI ICDR Regulations, wherein not more than 50% of the Net Offer shall be available for allocation on a proportionate basis to Qualified Institutional Buyers ("QBs and such portion"), not voltable Bids being received from domestic Mutual Funds on a above the price at which allocation is made to Anchor Investor ("Anchor Investor Portion"), out of which one-third Investor Portion ("Net QIB Portion"). For voltable Bids being received from domestic Mutual Funds on a proportion the balance Equity Shares shall be added to the QIB Portion excluding the Anchor Investor Portion, the balance Equity Shares shall be added to the QIB Portion (excluding the Anchor Investor Portion, the balance Equity Shares shall be added to the QIB Portion excluding but all Funds are or above the Offer Price. However, if the aggregate demand from Mutual Funds is less than 5% of the Net QIB Portion is Non-Institutional Bidders with a Bid size of more than ₹1,000,000, in accordance with the SEBI ICDR Regulations, subject to valid Bids being received from them at or above the Offer Price. However, if the aggregate demand from Mutual Funds is less than 5% of the Net QIB Portion is not Non-Institutional Bidders with a Bid size of more than ₹1,000,000, in accordance with the SEBI ICDR Regulations, subject to valid Bids being received from them at or above the Off Investors are not permitted to participate in the Offer through the ASBA Process. For further details, see "Offer Procedure" on page 427. RISKS IN RELATION TO THE FIRST OFFER

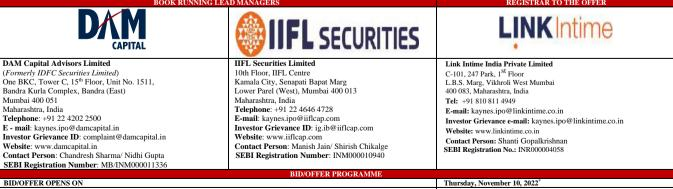
RISISTN RDFATION COTINE TISS TO Fast This being the first public issue of Equity Shares, there has been no formal market for the Equity Shares. The face value of the Equity Shares is ₹ 10 per Equity Share. The Floor Price and the Cap Price (as determined by our Company and Selling Shareholder in consultation with the BRLMs) and the Offer Price (as determined by our Company in consultation with the BRLMs), on the basis of the assessment of market demand for the Equity Shares by way of the book building process, as stated in "Basis for Offer Price" on page 144, should not be considered to be indicative of the market price of the Equity Shares after the Equity Shares are listed. No assurance can be given regarding an active and/or sustained trading in the Equity Shares or regarding the price at which the Equity Shares will be traded after listing. CENERAL RISKS

Investments in equity and equity-related securities involve a degree of risk and investors should not invest any funds in the Offer unless they can afford to take the risk of losing their investment. Investors are advised to read the risk factors carefully before taking an investment decision in the Offer. For taking an investment decision, investors must rely on their own examination of our Company and the Offer, including the risks involved. The Equity Shares in the Offer have not been recommended or approved by the Securities and Exchange Board of India ("SEBI"), nor does SEBI guarantee the accuracy or adequacy of the contents of this Red Herring Prospectus. Specific attention of the investors is invited to "*Risk Factors*" on page 37.

OUR COMPANY'S AND THE SELLING SHAREHOLDERS' ABSOLUTE RESPONSIBILITY

OUR COMPANY'S AND THE SELLING SHAREHOLDERS' ADSOLUTE RESPONSIBILITY
Our Company, having made all reasonable inquiries, accepts responsibility for and confirms that this Red Herring Prospectus contains all information with regard to our Company and the Offer, which is material in the context
of the Offer, that the information contained in this Red Herring Prospectus is true and correct in all material aspects and is not misleading in any material respect, that the opinions and intentions expressed herein are honestly
held and that there are no other facts, the omission of which makes this Red Herring Prospectus as a whole or any of such information or the expression of any such opinions or intentions, misleading in any material respect.
Further, each of the Selling Shareholders, severally and not jointly, accepts responsibility for only such statements specifically undertaken by such Selling Shareholder in this Red Herring Prospectus to confirms that such statements are true and correct in all material arespect. However, none of the
Selling Shareholders assume any responsibility for any other statements, disclosures or undertakings, including without limitation, any and all of the statements, disclosures or undertakings made by or in relation to our Company,
its business, or the other Selling Shareholders, in this Red Herring Prospectus.

LISTING The Equity Shares, once offered through this Red Herring Prospectus are proposed to be listed on the Stock Exchanges. Our Company has received 'in-principle' approvals from the BSE and the NSE for the listing of the Equity Shares pursuant to letters dated May 30, 2022 and May 31, 2022, respectively. For the purposes of the Offer, the Designated Stock Exchange shall be NSE. A copy of this Red Herring Prospectus and the Prospectus shall be delivered for filing with the RoC in accordance with Sections 26(4) and 32 of the Companies Act, 2013. For further details of the material contracts and documents available for inspection from the date of this Red Herring Prospectus until the Bid/ Offer Closing Date, see "*Material Contracts and Documents for Inspection*" on page 487. BOOK RUNNING LEAD MANAGERS REGISTRAR TO THE OFFER



BID/OFFER CLOSES ON

Monday, November 14, 2022** Our Company may, in consultation with the BRLMs, consider participation by Anchor Investors in accordance with the SEBI ICDR Regulations. The Anch r Investor Bidding Date shall be one Working Day prior to the Bid/Offer Opening Date. ** UPI mandate end time and date shall be at 5.00 pm on the Bid/ Offer Closing Date

(This page is intentionally left blank)

TABLE OF CONTENTS

SECTION I – GENERAL	1
DEFINITIONS AND ABBREVIATIONS	1
CERTAIN CONVENTIONS, PRESENTATION OF FINANCIAL, INDUSTRY AND MARKET DATA AND	
CURRENCY OF PRESENTATION	
FORWARD-LOOKING STATEMENTS	
OFFER DOCUMENT SUMMARY	
SECTION II – RISK FACTORS	
SECTION III – INTRODUCTION	87
THE OFFER	
SUMMARY OF FINANCIAL INFORMATION	
GENERAL INFORMATION CAPITAL STRUCTURE	
OBJECTS OF THE OFFER	
BASIS FOR OFFER PRICE	
STATEMENT OF SPECIAL TAX BENEFITS	
SECTION IV - ABOUT OUR COMPANY	156
INDUSTRY OVERVIEW	156
OUR BUSINESS	
KEY REGULATIONS AND POLICIES IN INDIA	
HISTORY AND CERTAIN CORPORATE MATTERS	
OUR SUBSIDIARIES	
OUR MANAGEMENT OUR PROMOTERS AND PROMOTER GROUP	
OUR FROMOTERS AND FROMOTER OROUP	
DIVIDEND POLICY	
SECTION V – FINANCIAL INFORMATION	280
FINANCIAL STATEMENTS	280
OTHER FINANCIAL INFORMATION	
RELATED PARTY TRANSACTIONS	
MANAGEMENT'S DISCUSSION AND ANALYSIS OF FINANCIAL CONDITION AND RESULTS OF	
OPERATIONS	
CAPITALISATION STATEMENT FINANCIAL INDEBTEDNESS	
SECTION VI: LEGAL AND OTHER INFORMATION	395
OUTSTANDING LITIGATION AND OTHER MATERIAL DEVELOPMENTS	
GOVERNMENT AND OTHER APPROVALS	
OTHER REGULATORY AND STATUTORY DISCLOSURES	
SECTION VII: OFFER INFORMATION	
TERMS OF THE OFFER	
OFFER STRUCTURE	
OFFER PROCEDURE RESTRICTIONS ON FOREIGN OWNERSHIP OF INDIAN SECURITIES	
SECTION VIII: DESCRIPTION OF EQUITY SHARES AND TERMS OF ARTICLES OF ASSOCIATION	
SECTION VIII: DESCRIPTION OF EQUILY SHARES AND TERMS OF ARTICLES OF ASSOCIATION SECTION IX: OTHER INFORMATION	
MATERIAL CONTRACTS AND DOCUMENTS FOR INSPECTION	
DECLARATION	490

SECTION I - GENERAL

DEFINITIONS AND ABBREVIATIONS

This Red Herring Prospectus uses certain definitions and abbreviations which, unless the context otherwise implies or requires, or unless otherwise specified, shall have the meaning as assigned below. References to statutes, rules, regulations, guidelines and policies will, unless the context otherwise requires, be deemed to include all amendments, modifications and replacements notified thereto, as of the date of this Red Herring Prospectus, and any reference to a statutory provision shall include any subordinate legislation made from time to time under that provision.

The words and expressions used in this Red Herring Prospectus but not defined herein, shall have, to the extent applicable, the meanings ascribed to such terms under the Companies Act, the SEBI ICDR Regulations, the SCRA, the Depositories Act or the rules and regulations made thereunder.

Notwithstanding the foregoing, terms in "Industry Overview", "Key Regulations and Policies", "Statement of Special Tax Benefits", "Financial Information", "Basis for Offer Price", "Outstanding Litigation and Other Material Developments", "Restriction on Foreign Ownership of Indian Securities" and "Description of Equity Shares and Terms of Articles of Association", on pages 156, 233, 147, 280, 144, 395, 446 and 447, respectively, will have the meaning ascribed to such terms in those respective sections.

Company and Selling Shareholders Related Terms

Term	Description
"our Company", "the	Kaynes Technology India Limited, a company incorporated under the Companies Act,
Company" or "the Issuer"	1956 and having its Registered and Corporate Office at 23-25, Belagola, Food Industrial
1 2	Estate, Metagalli P.O., Mysuru – 570016, Karnataka, India.
"we", "us", or "our"	Unless the context otherwise indicates or implies, refers to our Company and our
	Subsidiaries on consolidated basis
"Articles" or "Articles of	The articles of association of our Company, as amended
Association" or "AoA"	
"Audit Committee"	The audit committee of our Board constituted in accordance with the Companies Act, 2013
	and the Listing Regulations and as described in "Our Management" on page 256
"Board" or "Board of	The board of directors of our Company, as constituted from time to time or any duly
Directors"	constituted committee thereof
"Bengaluru, Karnataka –	A facility located at A-53, 2nd Main, 2nd Stage, Peenya, Industrial Area, Bengaluru -
Unit I"	560058, Karnataka, India
"Bengaluru, Karnataka –	A facility located at No. 555, 4th Phase 3rd Main Peenya, Industrial Area, Bengaluru -
Unit II"	560058, Karnataka, India
"CCPS"	Compulsorily convertible preference shares
"CCPS Series B"	Fully paid-up compulsorily convertible preference shares of our Company of face value of
	₹ 10 each, allotted by our Company to Ganesh Cherapuram Balasubramanian and Freny
	Firoze Irani on October 22, 2021 and November 1, 2021, respectively
"CCPS Series C"	Fully paid-up compulsorily convertible preference shares of our Company of face value of
	₹ 10 each, allotted by our Company to Bharadwaj Turlapati on December 25, 2021
"Chairman" or	The Chairperson of our Company, being Savitha Ramesh. For details, see "Our
"Chairperson"	Management" on page 256
"Chief Financial Officer"	The chief financial officer of our Company, being Jairam Paravastu Sampath. For details,
	see "Our Management" on page 256
"Company Secretary and	Company secretary and compliance officer of our Company, being Srividhya Narayanan.
Compliance Officer"	For details, see "Our Management" on page 256
"Corporate Social	The corporate social responsibility committee of our Board constituted in accordance with
Responsibility	the Companies Act, 2013 as described in "Our Management" on page 256
Committee"	
"Director(s)"	Director(s) on the Board of our Company, as appointed from time to time
"Equity Shares"	Equity shares of our Company of face value of ₹ 10 each
"ESOP Scheme"	Kaynes ESOP 2022
"Executive Directors"	Executive director(s) of our Company. For further details of the Executive Directors, see
	"Our Management" on page 256
"Frost & Sullivan" or	Frost & Sullivan (India) Private Limited
"F&S"	

Term	Description
"F&S Report"	Report titled "Assessment of Electronics System Design & Manufacturing, Skill
I	<i>Development (ESDM) In India</i> " dated October 21, 2022 prepared and issued by Frost & Sullivan and commissioned by us exclusively for this Offer
"Group Companies"	Our group companies of our Company, identified in terms of SEBI ICDR Regulations and as disclosed in the section "Our Group Companies" on page 277
"Independent	A non-executive, independent Director(s) on our Board appointed as per the Companies
Director(s)"	Act, 2013 and the Listing Regulations. For further details of our Independent Directors, see "Our Management" on page 256
"Individual Promoters"	Ramesh Kunhikannan and Savitha Ramesh
"Investor Selling	Freny Firoze Irani
Shareholder"	
"IPO Committee"	The IPO committee of our Board formed pursuant to a resolution passed by the Board dated April 4, 2022
"Kaynes Technology GMBH"	Kaynes Technology Europe GMBH
"KEMPL"	Kaynes Electronics Manufacturing Private Limited
"KESPL"	Kaynes Embedded Systems Private Limited
"KIDM"	Kaynes International Design & Manufacturing Private Limited
"KMP" or "Key	Key managerial personnel of our Company in terms of Regulation 2(1)(bb) of the SEBI
Managerial Personnel"	ICDR Regulations and Section 2(51) of the Companies Act, 2013 as disclosed in "Our Management" on page 256
"KTPL"	Kemsys Technologies Private Limited
"Managing Director"	The managing director of our Company, being Ramesh Kunhikannan. For details, see "Our Management" on page 256
"Materiality Policy"	The materiality policy of our Company adopted pursuant to a resolution of our Board dated February 21, 2022, for identification of the material (a) outstanding litigation proceedings; (b) group companies; and (c) outstanding dues to creditors, pursuant to the requirements of the SEBI ICDR Regulations and for the purposes of disclosure in this Red Herring
	Prospectus, the Red Herring Prospectus and Prospectus and any addendum
"Memorandum" or	The memorandum of association of our Company, as amended
"Memorandum of Association" or "MoA"	
"Mysuru Karnataka – Unit I"	A facility located at 23-25, Belagola Food, Industrial Estate, Metagalli Post, Mysuru - 570016, Karnataka, India
"Mysuru Karnataka – Unit II"	A facility located at plot no. 339, Hebbal Industrial Area, Hebbal, Mysuru - 570016, Karnataka, India
"NCD"	Non-convertible debentures issued by our Company, from time to time
"Nomination and Remuneration Committee"	The nomination and remuneration committee of our Board constituted in accordance with the Companies Act, 2013 and the SEBI Listing Regulations, and as described in " <i>Our Management</i> " on page 256
"Non – executive Director(s)"	A Director, not being an Executive Director as described in " <i>Our Management</i> " on page 256
	The detailed project report dated October 15, 2022, prepared for PCB, Electronics System &
"Project Report" or "DPR"	Design Services Space for our Company and issued by Resurgent India Limited, an independent consultant.
"Promoters"	Promoters of our Company namely, Ramesh Kunhikannan, Savitha Ramesh and RK Family Trust. For further details, see " <i>Our Promoters and Promoter Group</i> " on page 272
"Promoter Selling Shareholder"	Promoter selling shareholder namely Ramesh Kunhikannan
	Such individuals and antitias which constitute the promotor group of our Component
"Promoter Group"	Such individuals and entities which constitute the promoter group of our Company pursuant to Regulation 2(1)(pp) of the SEBI ICDR Regulations. For further details, see "Our Promoters and Promoter Group" on page 272
"Registered and	The registered and corporate office of our Company situated at 23-25, Belagola, Food
Corporate Office"	Industrial Estate, Metagalli P.O., Mysuru – 570016, Karnataka, India.
"Registrar of Companies" or "RoC"	Registrar of Companies, Karnataka at Bangalore
"Restated Consolidated	The restated consolidated financial statements of the Company and its subsidiaries
Financial Statements" or "Restated Consolidated	comprising the restated consolidated statement of assets and liabilities as at the three months period ended June 30, 2022 and financial year ended March 31, 2022, March 31,
Financial Information"	2021 and March 31, 2020, the restated consolidated statement of profit and loss (including

Term	Description
	other comprehensive income), the restated consolidated statement of cash flows and the restated consolidated statement of changes in equity for the three months period ended June 30, 2022, and financial years ended March 31, 2022, March 31, 2021 and March 31, 2020 and the summary of significant accounting policies and explanatory notes and notes to restated consolidated financial statements prepared in terms of the Section 26 of Part I of Chapter III of the Companies Act, 2013, SEBI ICDR Regulations and the Guidance Note on Reports in Company Prospectuses (Revised 2019) issued by the Institute of Chartered Accountants of India, as amended
"Selling Shareholders"	Collectively, the Promoter Selling Shareholder and Investor Selling Shareholder
"SHA 1"	Share subscription cum shareholders' agreement dated October 22, 2021 between the Company, Ramesh Kunhikannan, Savitha Ramesh, Freny Firoze Irani and Ganesh Cherapuram Balasubramanian
"SHA 2"	Share subscription cum shareholders' agreement dated December 24, 2021 between the Company, Ramesh Kunhikannan, Savitha Ramesh, and Bharadwaj Turlapati
"Shareholder(s)"	The holders of the Equity Shares from time to time
"SPA 1"	Share purchase agreement amongst IIFL Special Opportunities Fund Series 9, IIFL Special Opportunities Fund Series 10 and IIFL High Conviction Fund Series 1 and Ramesh Kunhikannan dated October 18, 2022
"SPA 2"	Share purchase agreement amongst Ashoka India Equity Investment Trust PLC and Ramesh Kunhikannan dated October 19, 2022
"SSA 1"	Share subscription agreement dated October 10, 2022 between the Company and Acacia Banyan Partners
"SSA 2"	Share subscription agreement dated October 14, 2022 between the Company and Volrado Venture Partners Fund II
"Stakeholders'	The stakeholders' relationship committee of our Board constituted in accordance with the
Relationship Committee"	Companies Act, 2013 and the SEBI Listing Regulations, as described in "Our Management" on page 256
"Statutory Auditor"	The statutory auditor of our Company, being K. P. Rao & Co, Chartered Accountants
"Subsidiary(ies)"	Subsidiaries of our Company as identified under the provisions of the Companies Act, 2013 namely:
	 Kaynes International Design & Manufacturing Private Limited Kemsys Technologies Private Limited
	3. Kaynes Technology Europe GMBH
	4. Kaynes Embedded Systems Private Limited
	5. Kaynes Electronics Manufacturing Private Limited
"Whole-time Director(s)"	Whole-time directors of our Company namely Savitha Ramesh and Jairam Paravastu Sampath

Offer Related Terms

Term	Description
"Abridged Prospectus"	Abridged prospectus means a memorandum containing such salient features of a
	prospectus as may be specified by the SEBI in this behalf
"Acknowledgement Slip"	The slip or document issued by relevant Designated Intermediary(ies) to a Bidder as proof
	of registration of the Bid cum Application Form
"Allotment", "Allot" or	Unless the context otherwise requires, allotment of the Equity Shares offered pursuant to
"Allotted"	the Fresh Issue and transfer of the Offered Shares pursuant to the Offer for Sale to the
	successful Bidders
"Allotment Advice"	A note or advice or intimation of Allotment, sent to each successful Bidder who has been
	or is to be Allotted the Equity Shares after approval of the Basis of Allotment by the
	Designated Stock Exchange
"Allottee"	A successful Bidder to whom the Equity Shares are Allotted
"Anchor Investor"	A Qualified Institutional Buyer, applying under the Anchor Investor Portion in accordance
	with the requirements specified in the SEBI ICDR Regulations and this Red Herring
	Prospectus and who has Bid for an amount of at least ₹100 million
"Anchor Investor	The price at which Equity Shares will be allocated to Anchor Investors on the Anchor
Allocation Price"	Investor Bidding Date in terms of this Red Herring Prospectus and the Prospectus which
	will be decided by our Company, in consultation with the BRLMs

Term	Description
"Anchor Investor	Form used by an Anchor Investor to Bid in the Anchor Investor Portion and which will be
Application Form"	considered as an application for Allotment in terms of this Red Herring Prospectus and the
	Prospectus
"Anchor Investor Bidding	The day, being one Working Day prior to the Bid/Offer Opening Date, on which Bids by
Date"	Anchor Investors shall be submitted, prior to and after which the BRLMs will not accept
	any Bids from Anchor Investors, and allocation to Anchor Investors shall be completed
"Anchor Investor Offer	The final price at which the Equity Shares will be issued and Allotted to Anchor Investors
Price"	in terms of this Red Herring Prospectus and the Prospectus, which price will be equal to or
	higher than the Offer Price but not higher than the Cap Price. The Anchor Investor Offer
	Price will be decided by our Company, in consultation with the BRLMs
"Anchor Investor Pay – in	With respect to Anchor Investor(s), the Anchor Investor Bidding Date, and, in the event
Date"	the Anchor Investor Allocation Price is lower than the Offer Price a date being, not later
"Anchor Investor Portion"	than two Working Days after the Bid/Offer Closing Date Up to 60% of the QIB Portion, which may be allocated by our Company, in consultation
Anchor Investor Portion	with the BRLMs, to Anchor Investors on a discretionary basis in accordance with the SEBI
	ICDR Regulations, out of which one third portion shall be reserved for domestic Mutual
	Funds, subject to valid Bids being received from domestic Mutual Funds at or above the
	Anchor Investor Allocation Price, in accordance with the SEBI ICDR Regulations
"Applications Supported	An application, whether physical or electronic, used by ASBA Bidders to make a Bid and
by Blocked Amount" or	authorising an SCSB to block the Bid Amount in ASBA Account and will include
"ASBA"	applications made by UPI Bidders using UPI Mechanism where the Bid Amount will be
	blocked upon acceptance of UPI Mandate Request by UPI Bidders using the UPI
	Mechanism
"ASBA Account"	A bank account maintained by ASBA Bidders with an SCSB and specified in the ASBA
	Form submitted by such ASBA Bidder in which funds will be blocked by such SCSB to
	the extent of the specified in the ASBA Form submitted by such ASBA Bidder and includes
	a bank account maintained by a UPI Bidders, which will be blocked in relation to a Bid by
(ACD A D'11	a UPI Bidders through the UPI Mechanism
"ASBA Bidders"	All Bidders except Anchor Investors
"ASBA Form"	An application form, whether physical or electronic, used by ASBA Bidders to submit Bids
	which will be considered as the application for Allotment in terms of this Red Herring Prospectus and the Prospectus
"Banker(s) to the Offer"	Collectively, the Escrow Collection Bank(s), Refund Bank(s), Public Offer Account
Danker(s) to the offer	Bank(s) and the Sponsor Bank(s), as the case may be
"Basis of Allotment"	The basis on which the Equity Shares will be Allotted to successful Bidders under the
	Offer, as described in "Offer Procedure" on page 427
"Bid"	An indication to make an offer during the Bid/Offer Period by an ASBA Bidder pursuant
	to submission of the ASBA Form, or during the Anchor Investor Bidding Date by an
	Anchor Investor, pursuant to the submission of an Anchor Investor Application Form, to
	subscribe to or purchase the Equity Shares at a price within the Price Band, including all
	revisions and modifications thereto as permitted under the SEBI ICDR Regulations.
((D:11))	The term "Bidding" shall be construed accordingly
"Bidder"	Any prospective investor who makes a Bid pursuant to the terms of this Red Herring
	Prospectus and the Bid cum Application Form, and unless otherwise stated or implied,
"Bid Amount"	includes an Anchor Investor The highest value of optional Rids indicated in the Rid sum Application Form and payable
"Bid Amount"	The highest value of optional Bids indicated in the Bid cum Application Form and payable by the Bidder and, in the case of RIBs Bidding at the Cut off Price, the Cap Price multiplied
	by the number of Equity Shares Bid for by such RIBs and mentioned in the Bid cum
	Application Form and payable by the Bidder or blocked in the ASBA Account of the
	ASBA Bidder, as the case may be, upon submission of the Bid in the Offer, as applicable.
	1.2.1. 2. addit, as the case may be, upon submission of the bit in the orier, as applicable.
	However, Eligible Employees applying in the Employee Reservation Portion can apply at
	the Cut-off Price, multiplied by the number of Equity Shares Bid for by such Eligible
	the Cut-off Frice, multiplied by the number of Equity Shares bid for by such Englote
	Employee and mentioned in the Bid cum Application Form.
"Bidding Centres"	
"Bidding Centres"	Employee and mentioned in the Bid cum Application Form.
"Bidding Centres"	Employee and mentioned in the Bid cum Application Form. Centres at which the Designated Intermediaries shall accept the ASBA Forms, i.e.,

Term	Description
"Bid cum Application	Anchor Investor Application Form or the ASBA Form, as the context requires
Form"	······································
"Bid Lot"	[•] Equity Shares and in multiples of [•] Equity Shares thereafter
"Bid/Offer Closing Date"	Except in relation to any Bids received from the Anchor Investors, the date after which the Designated Intermediaries will not accept any Bids, being Monday, November 14, 2022, which shall be published in all editions of the English national daily newspaper Financial Express, all editions of the Hindi national daily newspaper Jansatta and Mysuru edition of the Kannada daily newspaper Vijay Karnataka (Kannada being the regional language of Karnataka, where our Registered and Corporate Office is located), each with wide circulation
	In case of any revisions, the extended Bid/ Offer Closing Date will be widely disseminated by notification to the Stock Exchanges, by issuing a public notice, and also by indicating the change on the websites of the BRLMs and at the terminals of the other members of the Syndicate and by intimation to the Designated Intermediaries and the Sponsor Bank(s), as required under the SEBI ICDR Regulations.
	In case of any revision, the extended Bid/Offer Closing Date shall also be notified on the websites of the BRLMs and at the terminals of the Syndicate Members and communicated to the Designated Intermediaries and the Sponsor Bank(s), which shall also be notified in an advertisement in the same newspapers in which the Bid/Offer Opening Date was published, as required under the SEBI ICDR Regulations
"Bid/Offer Opening Date"	Except in relation to Bids received from the Anchor Investors, the date on which the Designated Intermediaries shall start accepting Bids for the Offer, being Thursday, November 10, 2022, which shall also be published in all editions of English national daily newspaper Financial Express, all editions of Hindi national daily newspaper Jansatta and Mysuru edition of Kannada daily newspaper Vijay Karnataka (Kannada being the regional language of Karnataka, where our Registered and Corporate Office is located), each with wide circulation
"Bid/Offer Period"	Except in relation to Anchor Investors, the period between the Bid/Offer Opening Date and the Bid/Offer Closing Date, inclusive of both days, during which prospective Bidders
	can submit their Bids, including any revisions thereto in accordance with the SEBI ICDR Regulations. Provided that the Bidding shall be kept open for a minimum of three Working Days for all categories of Bidders, other than Anchor Investors.
"Book Building Process"	The book building process as described in Part A, Schedule XIII of the SEBI ICDR Regulations, in terms of which the Offer is being made
"Book Running Lead Managers" or "BRLMs"	The book running lead managers to the Offer, namely DAM Capital Advisors Limited and IIFL Securities Limited
"Broker Centre(s)"	Broker centres notified by the Stock Exchanges where ASBA Bidders can submit the
	ASBA Forms, provided that UPI Bidders may only submit ASBA Forms at such broker centres if they are Bidding using the UPI Mechanism, to a Registered Broker and details of which are available on the websites of the respective Stock Exchanges. The details of such Broker Centres, along with the names and the contact details of the Registered Brokers are available on the respective websites of the Stock Exchanges (www.bseindia.com and www.nseindia.com), and updated from time to time
"CAN" or "Confirmation of Allocation Note"	The note or advice or intimation of allocation of the Equity Shares sent to Anchor Investors who have been allocated Equity Shares on / after the Anchor Investor Bidding Date
"Cap Price"	The higher end of the Price Band, i.e. ₹ [•] per Equity Share, above which the Offer Price and the Anchor Investor Offer Price will not be finalised and above which no Bids will be accepted. The Cap Price shall be at least 105% of the Floor Price.
"Cash Escrow and Sponsor Bank Agreement"	The agreement dated October 31, 2022 entered into between our Company, the Selling Shareholders, the Registrar to the Offer, the BRLMs, the Syndicate Member, the Banker(s) to the Offer, inter alia, the for appointment of the Sponsor Bank(s) in accordance with the UPI Circular, for the collection of the Bid Amounts from Anchor Investors, transfer of funds to the Public Offer Account and where applicable, refunds of the amounts collected from Bidders, on the terms and conditions thereof
"Circular on Streamlining of Public Issues"/ "UPI Circular"	Circular (SEBI/HO/CFD/DIL2/CIR/P/2018/138) dated November 1, 2018, circular (SEBI/HO/CFD/DIL2/CIR/P/2019/50) dated April 3, 2019, circular (SEBI/HO/CFD/DIL2/CIR/P/2019/76) dated June 28, 2019, circular (SEBI/HO/CFD/DIL2/CIR/P/2019/85) dated July 26, 2019, circular no.

Term	Description
	(SEBI/HO/CFD/DCR2/CIR/P/2019/133) dated November 8, 2019, circular no.
	(SEBI/HO/CFD/DIL2/CIR/P/2020/50) dated March 30, 2020, circular no.
	(SEBI/HO/CFD/DIL2/CIR/P/2021./2480/1/M) dated March 16, 2021, circular no.
	SEBI/HO/CFD/DIL1/CIR/P/2021/47 dated March 31, 2021, circular no.
	SEBI/HO/CFD/DIL2/P/CIR/2021/570 dated June 2, 2021,
	SEBI/HO/CFD/DIL2/CIR/P/2022/45 dated April 5, 2022, SEBI circular no.
	SEBI/HO/CFD/DIL2/CIR/P/2022/51 dated April 20, 2022, SEBI circular no.
	SEBI/HO/CFD/DIL2/P/CIR/2022/75 dated May 30, 2022 along with the circular issued
	by the National Stock Exchange of India Limited having reference no. 25/2022 dated
	August 3, 2022 and the circular issued by BSE Limited having reference no. 20220803-
	40 dated August 3, 2022 and any subsequent circulars or notifications issued by SEBI in
	this regard
"Client ID"	Client identification number maintained with one of the Depositories in relation to the
	Bidder's beneficiary account
"Collecting Depository	A depository participant as defined under the Depositories Act, 1996 registered with SEBI
Participant" or "CDP"	and who is eligible to procure Bids at the Designated CDP Locations in terms of circular
	no. CIR/CFD/POLICYCELL/11/2015 dated November 10, 2015 issued by SEBI, as per
	the list available on the websites of BSE and NSE, as updated from time to time
"Cut-off Price"	The Offer Price, as finalised by our Company, in consultation with the BRLMs which shall
	be any price within the Price Band. Only Retail Individual Bidders and Eligible Employees
	Bidding under the Employee Reservation Portion are entitled to Bid at the Cut-off Price.
	QIBs (including Anchor Investors) and Non-Institutional Bidders are not entitled to Bid at
	the Cut-off Price
"DAM Capital"	DAM Capital Advisors Limited (Formerly IDFC Securities Limited)
"Demographic Details"	Details of the Bidders including the Bidder's address, name of the Bidder's father/
	husband, investor status, occupation, PAN, DP ID, Client ID and bank account details and
	UPI ID, where applicable
"Designated CDP	Such locations of the CDPs where Bidders can submit the ASBA Forms, a list of which,
Locations"	along with names and contact details of the Collecting Depository Participants eligible to
	accept ASBA Forms are available on the websites of the respective Stock Exchanges
	(www.bseindia.com and www.nseindia.com)
"Designated Date"	The date on which funds are transferred from the Escrow Account to the Public Offer
	Account or the Refund Account, as appropriate, or the funds blocked by the SCSBs are
	transferred from the ASBA Accounts to the Public Offer Account, as the case may be, in
	terms of this Red Herring Prospectus and the Prospectus, after the finalisation of the Basis
	of Allotment in consultation with the Designated Stock Exchange, following which the
	Board of Directors or IPO Committee may Allot Equity Shares to successful Bidders in
"Decimente 1	the offer
"Designated Intermediaries"	In relation to ASBA Forms submitted by RIBs (not using the UPI Mechanism) and Eligible Employees (not using the UPI Mechanism) by authorising an SCSB to block the Bid
Intermediaries	Amount in the ASBA Account, Designated Intermediaries shall mean SCSBs.
	Amount in the ASDA Account, Designated intermediaties shall mean SCSDs.
	In relation to ASBA Forms submitted by UPI Bidders where the Bid Amount will be
	blocked upon acceptance of UPI Mandate Request by such UPI Bidder, Designated
	Intermediaries shall mean Syndicate, sub-syndicate/agents, Registered Brokers, CDPs and
	RTAs.
	In relation to ASBA Forms submitted by QIBs and Non-Institutional Bidders (not using
	the UPI Mechanism), Designated Intermediaries shall mean Syndicate, Sub-Syndicate/
	agents, SCSBs, Registered Brokers, the CDPs and RTAs
"Designated RTA	Such locations of the RTAs where Bidders can submit the ASBA Forms to RTAs, a list of
Locations"	which, along with names and contact details of the RTAs eligible to accept ASBA Forms
	are available on the respective websites of the Stock Exchanges (www.bseindia.com and
	www.nseindia.com) and updated from time to time
"Designated SCSB	Such branches of the SCSBs which shall collect ASBA Forms, a list of which is available
Branches"	on the website of the SEBI at
	(http://www.sebi.gov.in/sebiweb/other/OtherAction.do?doRecognised=yes&intmId=35)
	and updated from time to time, and at such other websites as may be prescribed by SEBI
	from time to time

Term	Description
"Designated Stock	National Stock Exchange of India Limited
Exchange"	
"Draft Red Herring Prospectus" or "DRHP"	The draft red herring prospectus dated April 13, 2022, issued in accordance with the SEBI ICDR Regulations, which does not contain complete particulars of the Offer, including the
	price at which the Equity Shares will be Allotted and the size of the Offer
"Eligible Employee"	All or any of the following (i) a permanent employee of our Company and/ or Subsidiaries working in India or out of India (excluding such employees who are not eligible to invest in the Offer under applicable laws); or (ii) a director of our Company and/or Subsidiaries, whether whole-time or not, as on the date of the filing of this Red Herring Prospectus with the RoC and who continue to be a permanent employee of our Company or any of our Subsidiaries or be our Director(s), as the case may be until the submission of the Bid cum Application Form, but excludes: (a) an employee who is the Promoter or belongs to the Promoter Group; (b) a Director who either by himself or through his relatives or through any body corporate, directly or indirectly holds more than 10% of outstanding Equity Shares of our Company; and (c) an independent director.
	The maximum Bid Amount under the Employee Reservation Portion by an Eligible Employee shall not exceed ₹500,000. However, the initial Allotment to an Eligible Employee in the Employee Reservation Portion shall not exceed ₹200,000. Only in the event of an under-subscription in the Employee Reservation Portion, such unsubscribed portion will be available for allocation and Allotment, proportionately to Eligible Employees Bidding in the Employee Reservation Portion who have Bid in excess of ₹200,000, subject to maximum value of Allotment to such Eligible Employee not exceeding ₹500,000.
"Eligible FPIs"	FPIs from such jurisdictions outside India where it is not unlawful to make an offer/ invitation under the Offer and in relation to whom the Bid cum Application Form and this Red Herring Prospectus constitutes an invitation to purchase the Equity Shares offered thereby
"Eligible NRIs"	NRI(s) eligible to invest under the relevant provisions of the FEMA Rules, from jurisdictions outside India where it is not unlawful to make an offer or invitation under the Offer and in relation to whom the Bid cum Application Form and this Red Herring Prospectus will constitute an invitation to purchase the Equity Shares
"Employee Reservation Portion"	The portion of the Offer being up to [●] Equity Shares aggregating up to ₹ 15 million, available for allocation to Eligible Employees, on a proportionate basis. Such portion shall not exceed 5% of the post-Offer Equity Share capital of our Company.
"Escrow Account(s)"	Accounts opened with the Escrow Collection Bank(s) and in whose favour Anchor Investors will transfer money through direct credit/ NEFT/ RTGS/NACH in respect of Bid Amounts when submitting a Bid
"Escrow Collection Bank(s)"	The banks which are clearing members and registered with SEBI as Bankers to an issue under the BTI Regulations, and with whom the Escrow Account(s) will be opened, in this case being HDFC Bank Limited
"First Bidder"	The Bidder whose name appears first in the Bid cum Application Form or the Revision Form and in case of joint Bids, whose name appears as the first holder of the beneficiary account held in joint names
"Floor Price"	The lower end of the Price Band, i.e. ₹ [•] subject to any revision(s) thereto, at or above which the Offer Price and the Anchor Investor Offer Price will be finalised and below which no Bids, will be accepted
"Fresh Issue"	The fresh issue component of the Offer comprising an issuance of up to [•] Equity Shares at ₹ [•] per Equity Share (including a premium of ₹ [•] per Equity Share) aggregating up to ₹ 5,300 million by our Company
	Our Company has, in consultation with the BRLMs, undertaken the Pre-IPO Placement of 2,338,760 Equity Shares at a price of ₹ 555.85 per Equity Share (including a premium of ₹ 545.85 per Equity Share) aggregating to ₹ 1,300.00 million.
"General Information Document" or "GID"	The general information document for investing in public offers, prepared and issued by SEBI, in accordance with the SEBI circular no. SEBI/HO/CFD/DIL1/CIR/P/2020/37 dated March 17, 2020 and the UPI Circulars, as amended from time to time. The General Information Document shall be available on the websites of the Stock Exchanges and the BRLMs
"Gross Proceeds"	The Offer related proceeds from the Fresh Issue and proceeds from Pre-IPO Placement

Term	Description
"IIFL"	IIFL Securities Limited
"June 2021 Circular"	SEBI circular no. SEBI/HO/CFD/DIL2/P/CIR/2021/570 dated June 2, 2021
"March 2021 Circular"	SEBI circular no. SEBI/HO/CFD/DIL2/CIR/P/2021/2480/1/M dated March 16, 2021
"Minimum NIB	Bid amount of more than ₹ 200,000 in the specified Bid Lot size
Application Size"	
"Mobile App"	The mobile applications which may be used by RIBs to submit Bids using the UPI
	Mechanism as provided under 'Annexure A' for the SEBI circular number
	SEBI/HO/CFD/DIL2/CIR/P/2019/85 dated July 26, 2019
"Monitoring Agency"	ICRA Limited
"Monitoring Agency	The agreement dated October 18, 2022 entered into between our Company and the
Agreement"	Monitoring Agency
"Mutual Fund"	Mutual funds registered with SEBI under the Securities and Exchange Board of India (Mutual Funds) Regulations, 1996, as amended
"Mutual Fund Portion"	5% of the Net QIB Portion, or [•] Equity Shares, which shall be available for allocation to
	Mutual Funds only, on a proportionate basis, subject to valid Bids being received at or
	above the Offer Price
"Net Offer"	The Offer less the Employee Reservation Portion
"Net Proceeds"	The Gross Proceeds less Offer related expenses payable by the company. For further details
	about use of the Net Proceeds and the Offer related expenses, see "Objects of the Offer"
	on page 120
"Net QIB Portion"	QIB Portion, less the number of Equity Shares Allotted to the Anchor Investors
"Non-Institutional	All Bidders, that are not QIBs or Retail Individual Bidders and who have Bid for Equity
Investors" or "NII(s)" or	Shares for an amount of more than ₹ 200,000 (but not including NRIs other than Eligible
"Non-Institutional	NRIs)
Bidders" or "NIB(s)" "Non-Institutional	The portion of the Net Offer being not less than 15% of the Net Offer, consisting of [•]
Portion"	Equity Shares, which shall be available for allocation to Non-Institutional Investors, of
1 of tion	which one-third portion shall be available for allocation to Non-Institutional Bidders with
	Bid size of more than \gtrless 200,000 and up to \gtrless 1,000,000 and two-third portion shall be
	available for allocation to Non-Institutional Bidders with Bid size of more than ₹
	1,000,000, in accordance with the SEBI ICDR Regulations, subject to valid Bids being
	received at or above the Offer Price.
	The Equity Shares available for allocation to Non-Institutional Bidders under the Non-
	Institutional Portion, shall be subject to the following: (a) one-third portion shall be
	reserved for applicants with application Bid size of more than ₹200,000 and up to
	₹1,000,000; and (b) two-thirds portion shall be reserved for applicants with application Bid
	size of more than ₹1,000,000, provided that the unsubscribed portion in either of such sub-
	categories may be allocated to applicants in the other sub-category of Non-Institutional Bidders, subject to valid Bids being received at or above the Offer Price. For details, see
	"Offer Procedure" beginning on page 427.
"Non-Resident" or "NR"	A person resident outside India, as defined under FEMA
"Offer"	The initial public offer of up to $[\bullet]$ Equity Shares for cash at a price of $\mathfrak{F}[\bullet]$ per Equity
	Share (including a share premium of [•] per Equity Share) aggregating up to ₹ [•] million
	consisting of a Fresh issue of up to [•] Equity Shares aggregating up to ₹ 5,300 million by
	our Company and an Offer for Sale of up to 5,584,664 Equity Shares aggregating up to [•]
	million, by the Selling Shareholders. The Offer comprises the Net Offer and Employee
	Reservation Portion.
	Our Company has, in consultation with the BRLMs, undertaken the Pre-IPO Placement of
	2,338,760 Equity Shares at a price of ₹ 555.85 per Equity Share (including a premium of
	₹ 545.85 per Equity Share) aggregating to ₹ 1,300.00 million. Further, our Company has
"O () A ()	increased the Fresh Issue by ₹ 100.00 million.
"Offer Agreement"	The agreement dated April 13, 2022 amongst our Company, the Selling Shareholders and the RPL Ma purpuent to the SERLICER Regulations based on which contain error company.
	the BRLMs, pursuant to the SEBI ICDR Regulations, based on which certain arrangements
"OFS" or "Offer for Sale"	are agreed to in relation to the Offer The Offer for Sale of up to 5,584,664 Equity Shares by the Selling Shareholders at the
Ors of Otter for Sale	Offer Price aggregating up to ₹ [•] million
"Offer Price"	₹ [•] per Equity Share, being the final price within the Price Band, at which the Equity
	Shares will be Allotted to successful Bidders other than Anchor Investors. Equity Shares
L	shales will be functed to successful Didders other than Alterior investors. Equity Shales

Term	Description
	will be Allotted to Anchor Investors at the Anchor Investor Offer Price in terms of this Red
	Herring Prospectus. The Offer Price will be decided by our Company, in consultation with
	the BRLMs, in accordance with the Book Building Process on the Pricing Date and in
	terms of this Red Herring Prospectus.
"Offer Proceeds"	The proceeds of the Fresh Issue which shall be available to our Company including the
	proceeds aggregating to ₹ 1,300.00 million from the Pre-IPO Placement and the proceeds
	of the Offer for Sale which shall be available to the Selling Shareholder. For further
	information about use of the Offer Proceeds, see "Objects of the Offer" on page 120
"Offered Shares"	Up to 5,584,664 Equity Shares aggregating up to ₹ [•] million being offered for sale by
	the Selling Shareholders in the Offer for Sale
"Pre-IPO Placement"	Private placement of 2,338,760 Equity Shares by our Company, in consultation with the
	BRLMs, for cash at a price of ₹ 555.85 per Equity Share comprising of:
	(i) Private Placement of 1,439,237 Equity Shares to Acacia Banyan Partners aggregating
	to ₹ 799,999,886, pursuant to resolution of the Board dated October 12, 2022; and
	(ii) Private Placement of 899,523 Equity Shares to Volrado Venture Partners Fund II
	aggregating to ₹ 499,999,860, pursuant to resolution of the Board dated October 14,
	2022
	For further details, see "Capital Structure" on page 103.
"Pre-IPO Investors"	Acacia Banyan Partners and Volrado Venture Partners Fund II
"Price Band"	Price band of a minimum price of ₹ [•] per Equity Share (Floor Price) and the maximum
	price of ₹ [•] per Equity Share (Cap Price) and includes any revisions thereof. The Cap
	Price shall be at least 105% of the Floor Price.
	The Price Band will be decided by our Company and the Selling Shareholders in
	consultation with the BRLMs and the minimum Bid Lot for the Offer will be decided by
	our Company in consultation with the BRLMs, and will be advertised in all editions of an
	English national daily newspaper Financial Express, all editions of a Hindi national daily
	newspaper Jansatta and Mysuru edition of a Kannada daily newspaper Vijay Karnataka
	(each of which are widely circulated English, Hindi and Kannada daily newspapers,
	respectively, Kannada being the regional language of Karnataka, where our Registered and
	Corporate Office is located), at least two Working Days prior to the Bid/Offer Opening
	Date, with the relevant financial ratios calculated at the Floor Price and at the Cap Price
	and shall be made available to the Stock Exchanges for the purpose of uploading on their
	respective websites.
"Pricing Date"	The date on which our Company, in consultation with the BRLMs, will finalise the Offer
	Price
"Prospectus"	The prospectus to be filed with the RoC, in accordance with the Companies Act, 2013 and
	the SEBI ICDR Regulations containing, amongst other things, the Offer Price that is
	determined at the end of the Book Building Process, the size of the Offer and certain other
(D. 11) 0.00 ·	information, including any addenda or corrigenda thereto
"Public Offer Account	The banks which are clearing members and registered with SEBI under the BTI
Bank(s)"	Regulations, with whom the Public Offer Account(s) is opened for collection of Bid
	Amounts from Escrow Account(s) and ASBA Accounts on the Designated Date, in this
(D 11) 000 1 ()	case being ICICI Bank Limited
"Public Offer Account(s)"	Bank account opened in accordance with the provisions of the Companies Act, 2013, with
	the Public Offer Account Bank(s) to receive money from the Escrow Accounts and from
	the ASBA Accounts on the Designated Date
"QIB Portion"	The portion of the Net Offer (including the Anchor Investor Portion) being not more than
	50% of the Net Offer, consisting of [•] Equity Shares which shall be allocated to QIBs,
	including the Anchor Investors (which allocation shall be on a discretionary basis, as
	determined by our Company, in consultation with the BRLMs up to a limit of 60% of the
	determined by our Company, in consultation with the BRLMs up to a limit of 60% of the QIB Portion) subject to valid Bids being received at or above the Offer Price or Anchor
	determined by our Company, in consultation with the BRLMs up to a limit of 60% of the QIB Portion) subject to valid Bids being received at or above the Offer Price or Anchor Investor Offer Price
"Qualified Institutional	determined by our Company, in consultation with the BRLMs up to a limit of 60% of the QIB Portion) subject to valid Bids being received at or above the Offer Price or Anchor Investor Offer Price A qualified institutional buyer, as defined under Regulation 2(1)(ss) of the SEBI ICDR
Buyers" or "QIBs"	determined by our Company, in consultation with the BRLMs up to a limit of 60% of the QIB Portion) subject to valid Bids being received at or above the Offer Price or Anchor Investor Offer Price A qualified institutional buyer, as defined under Regulation 2(1)(ss) of the SEBI ICDR Regulations.
Buyers" or "QIBs" "Red Herring Prospectus"	determined by our Company, in consultation with the BRLMs up to a limit of 60% of the QIB Portion) subject to valid Bids being received at or above the Offer Price or Anchor Investor Offer Price A qualified institutional buyer, as defined under Regulation 2(1)(ss) of the SEBI ICDR Regulations. This red herring prospectus dated November 1, 2022, to be issued in accordance with
Buyers" or "QIBs"	 determined by our Company, in consultation with the BRLMs up to a limit of 60% of the QIB Portion) subject to valid Bids being received at or above the Offer Price or Anchor Investor Offer Price A qualified institutional buyer, as defined under Regulation 2(1)(ss) of the SEBI ICDR Regulations. This red herring prospectus dated November 1, 2022, to be issued in accordance with Section 32 of the Companies Act, 2013 and the provisions of SEBI ICDR Regulations,
Buyers" or "QIBs" "Red Herring Prospectus"	determined by our Company, in consultation with the BRLMs up to a limit of 60% of the QIB Portion) subject to valid Bids being received at or above the Offer Price or Anchor Investor Offer Price A qualified institutional buyer, as defined under Regulation 2(1)(ss) of the SEBI ICDR Regulations. This red herring prospectus dated November 1, 2022, to be issued in accordance with

Term	Description
	herring prospectus will be filed with the RoC at least three working days before the Bid/
	Offer Opening Date and will become the Prospectus upon filing with the RoC after the
	Pricing Date
"Refund Account(s)"	The 'no-lien' and 'non-interest bearing' account opened with the Refund Bank, from which
	refunds, if any, of the whole or part, of the Bid Amount to the Anchor Investors shall be
"D - f 1 D 1-(-)?	made
"Refund Bank(s)"	The Banker(s) to the Offer with whom the Refund Account(s) is opened, in this case being HDFC Bank Limited
"Registered Broker"	Stock brokers registered with the stock exchanges having nationwide terminals other than
Registered Broker	the members of the Syndicate, and eligible to procure Bids in terms of the circular No.
	CIR/CFD/14/2012 dated October 4, 2012 issued by SEBI
"Registrar Agreement"	The agreement dated April 13, 2022 entered amongst our Company, the Selling
	Shareholders and the Registrar to the Offer in relation to the responsibilities and obligations
	of the Registrar to the Offer pertaining to the Offer
"Registrar and Share	Registrar and share transfer agents registered with SEBI and eligible to procure Bids at the
Transfer Agents" or	Designated RTA Locations as per the lists available on the website of BSE and NSE, and
"RTAs"	the UPI Circulars
"Registrar" or "Registrar	Link Intime India Private Limited
to the Offer"	A granen antidant in India on defined under FEMA
"Resident Indian" "Retail Individual	A person resident in India, as defined under FEMA Individual Bidders (including HUFs applying through their karta and Eligible NRIs and
Bidders" or "RIB(s)" or	does not include NRIs other than Eligible NRIs) who have Bid for the Equity Shares for
"Retail Individual	an amount not more than ₹200,000 in any of the Bidding options in the Offer
Investors" or "RII(s)"	an amount not more than (200,000 in any of the Didding options in the original
"Retail Portion"	The portion of the Net Offer being not less than 35% of the Net Offer consisting of [•]
	Equity Shares which shall be available for allocation to Retail Individual Bidders in
	accordance with the SEBI ICDR Regulations, subject to valid Bids being received at or
	above the Offer Price
"Revision Form"	Form used by the Bidders to modify the quantity of the Equity Shares or the Bid Amount
	in any of their ASBA Form(s) or any previous Revision Form(s), as applicable
	QIB Bidders and Non-Institutional Bidders are not allowed to withdraw or lower their Bids
	(in terms of quantity of Equity Shares or the Bid Amount) at any stage. Retail Individual Bidders Bidding in the Retail Portion and Eligible Employees Bidding in the Employee
	Reservation Portion can revise their Bids during the Bid/Offer Period and withdraw their
	Bids until Bid/Offer Closing Date
"Self Certified Syndicate	The list of SCSBs notified by SEBI for the ASBA process is available at
Bank(s)" or "SCSB(s)"	http://www.sebi.gov.in/sebiweb/other/OtherAction.do?doRecognised=yes, or at such
	other website as may be prescribed by SEBI from time to time. A list of the Designated
	SCSB Branches with which an ASBA Bidder (other than a RII using the UPI Mechanism),
	not bidding through Syndicate/Sub Syndicate or through a Registered Broker, RTA or CDP
	may submit the Bid cum Application Forms, is available at
	https://www.sebi.gov.in/sebiweb/other/OtherAction.do?doRecognisedFpi=yes&intmId=3
	4, or at such other websites as may be prescribed by SEBI from time to time.
	In relation to Bids (other than Bids by Anchor Investor) submitted to a member of the
	Syndicate, the list of branches of the SCSBs at the Specified Locations named by the
	respective SCSBs to receive deposits of Bid cum Application Forms from the members of
	the Syndicate is available on the website of the SEBI
	(https://www.sebi.gov.in/sebiweb/other/OtherAction.do?doRecognisedFpi=yes&intmId=
	35) and updated from time to time. For more information on such branches collecting Bid
	cum Application Forms from the Syndicate at Specified Locations, see the website of the
	SEBI at
	https://www.sebi.gov.in/sebiweb/other/OtherAction.do?doRecognisedFpi=yes&intmId=3
	5 as updated from time to time.
	In accordance with SEBI Circular No. SEBI/HO/CFD/DIL2/CIR/P/2019/76 dated June 28,
	2019 and SEBI Circular No. SEBI/HO/CFD/DIL2/CIR/P/2019/70 dated Jule 28, 2019 and SEBI Circular No. SEBI/HO/CFD/DIL2/CIR/P/2019/85 dated July 26, 2019,
	Retail Individual Investors Bidding using the UPI Mechanism may apply through the

Term	Description
	SCSBs and mobile applications whose names appears on the website of the SEBI (https://www.sebi.gov.in/sebiweb/other/OtherAction.do?doRecognisedFpi=yes&intmId= 40) and
	(https://www.sebi.gov.in/sebiweb/other/OtherAction.do?doRecognisedFpi=yes&intmId= 43) respectively, as updated from time to time
"Specified Locations"	The Bidding centres where the Syndicate shall accept Bid cum Application Forms from relevant Bidders, a list of which is available on the website of SEBI (www.sebi.gov.in), and updated from time to time
"Share Escrow Agent"	Escrow agent appointed pursuant to the Share Escrow Agreement, namely, Link Intime India Private Limited
"Share Escrow Agreement"	The agreement dated October 31, 2022 entered into amongst our Company, the Selling Shareholders, and the Share Escrow Agent for deposit of the Equity Shares offered by the Selling Shareholders in escrow and credit of such Equity Shares to the demat account of the Allottees.
"Sponsor Bank(s)"	The Banker(s) to the Offer registered with SEBI which are appointed by the Company to act as a conduit between the Stock Exchanges and the National Payments Corporation of India in order to push the UPI Mandate Requests and / or payment instructions of the RIBs using the UPI Mechanism and carry out any other responsibilities in terms of the UPI Circulars, in this case being HDFC Bank Limited and ICICI Bank Limited.
"Stock Exchanges"	Collectively, BSE Limited and National Stock Exchange of India Limited
"Syndicate Agreement"	Agreement dated October 31, 2022 entered into among our Company, the Selling Shareholders, the BRLMs, Registrar and the Syndicate Members in relation to collection of Bid cum Application Forms by Syndicate
"Syndicate Members"	Intermediaries (other than BRLMs) registered with SEBI who are permitted to accept bids, applications and place orders with respect to the Offer and carry out activities as an underwriter namely, Sharekhan Limited
"Syndicate" or "members of the Syndicate"	Together, the BRLMs and the Syndicate Members
"Systemically Important Non-Banking Financial Company" or "NBFC-SI"	Systemically important non-banking financial company as defined under Regulation 2(1)(iii) of the SEBI ICDR Regulations.
"Underwriters"	[•]
"Underwriting Agreement"	The agreement to be entered into amongst the Underwriters, the Selling Shareholders and our Company on or after the Pricing Date, but prior to filing of the Prospectus
"UPI"	Unified Payments Interface, which is an instant payment mechanism developed by NPCI
"UPI Bidders"	Collectively, individual investors applying as (i) Retail Individual Bidders in the Retail Portion, (ii) Eligible Employees bidding under Employee Reservation Portion; and (iii) Non Institutional Bidders with an application size of up to ₹ 500,000 in the Non- Institutional Portion, and Bidding under the UPI Mechanism through ASBA Form(s) submitted with Syndicate Members, Registered Brokers, Collecting Depository Participants and Registrar and Share Transfer Agents.
	Pursuant to SEBI circular no. SEBI/HO/CFD/DIL2/P/CIR/P/2022/45 dated April 5, 2022 issued by SEBI, all individual investors applying in public issues where the application amount is up to ₹ 500,000 shall use UPI and shall provide their UPI ID in the bid-cumapplication form submitted with: (i) a syndicate member, (ii) a stock broker registered with a recognized stock exchange (whose name is mentioned on the website of the stock exchange as eligible for such activity), (iii) a depository participant (whose name is mentioned on the website of the stock exchange as eligible for such activity), and (iv) a registrar to an issue and share transfer agent (whose name is mentioned on the website of the stock exchange as eligible for such activity).
"UPI ID"	ID created on UPI for single-window mobile payment system developed by the NPCI
"UPI Mandate Request"	A request (intimating the UPI Bidders by way of a notification on the UPI linked mobile application as disclosed by the SCSBs on the website of SEBI and by way of an SMS directing the UPI Bidders to such UPI linked mobile application) to the UPI Bidders initiated by the Sponsor Bank(s) to authorise blocking of funds in the relevant ASBA Account through the UPI linked mobile application equivalent to Bid Amount and subsequent debit of funds in case of Allotment.

Term	Description			
	In accordance with the SEBI Circular No. SEBI/HO/CFD/DIL2/CIR/P/2019/76 dated June 28, 2019, SEBI Circular No. SEBI/HO/CFD/DIL2/CIR/P/2019/85 dated July 26, 2019 and SEBI Circular no. SEBI/HO/CFD/DIL2/P/CIR/P/2022/45 dated April 5, 2022, UPI Bidders Bidding using the UPI Mechanism may apply through the SCSBs and mobile applications whose names appears on the website of the SEBI (https://www.sebi.gov.in/sebiweb/other/OtherAction.do?doRecognisedFpi=yes∫ mId=40) and (https://www.sebi.gov.in/sebiweb/other/OtherAction.do?doRecognisedFpi=yes&intmId=43) respectively, as updated from time to time.			
"UPI Mechanism"	The Bidding mechanism that may be used by a UPI Bidders to make a Bid in the Offer in			
	accordance with the UPI Circulars			
"UPI PIN"	Password to authenticate UPI transaction			
"Wilful Defaulter or Fraudulent Borrower"	Wilful defaulter or a fraudulent borrower as defined under Regulation 2(1)(lll) of the SEBI ICDR Regulations			
"Working Day"	All days, on which commercial banks in Mumbai are open for business; provided however, with reference to (a) announcement of Price Band; and (b) Bid/Offer Period, Working Day shall mean all days except all Saturdays, Sundays and public holidays on which commercial banks in Mumbai are open for business and (c) the time period between the Bid/Offer Closing Date and the listing of the Equity Shares on the Stock Exchanges, "Working Day" shall mean all trading days of Stock Exchanges, excluding Sundays and bank holidays in Mumbai India, as per the circulars issued by SEBI.			

Technical/Industry Related Terms/Abbreviations

Term	Description
"AFTC"	Audio Frequency Track Circuits
"AI"	Artificial Intelligence
"AOI"	Automated Optical Inspection
"BGA"	Ball Grid Array
"BLDC"	Brushless Direct Current
"BOM"	Bill of Material
"CEMILAC"	Certification of Military Airworthiness and Certification
"DFA"	Design for Assembly
"DFM"	Design for Manufacturing
"DFS"	Design for Service
"DFT"	Design For Testability
"EDFC"	Eastern Dedicated Freight Corridor
"EMC"	Electronics Manufacturing Clusters
"EMS"	Electronic Manufacturing Services
"ERP"	Enterprise Resource Planning
"ESDM"	Electronics System Design and Manufacturing
"HMI"	Human Machine Interfaces
"IC"	Integrated Circuit
"ICT"	In-Circuit Tester
"IIoT"	Industrial Internet of Things
"IoT"	Internet of Things
"ISO"	International Organization for Standardization
"ISRO"	Indian Space Research Organisation
"IT"	Information Technology
"ITES"	Information Technology Enabled Services
"JTAG"	Joint Test Action Group
"LGA"	Land Grid Array
"LTB"	Last Time Buy
"MACE"	Maruti Center for Excellence
"MSME"	Micro, Small and Medium Enterprises
"M2M"	Machine-to-machine
"NADCAP"	National Aerospace and Defense Contractors Accreditation Program
"NMZ"	National Manufacturing Zones

"NPE"	National Policy on Electronics
"ODM"	Original Design Manufacturer
"OEM"	Original Equipment Manufacturer
"OEM – Box Build"	OEM – Turnkey Solutions – Box Build
"OEM – Turnkey	OEM – Turnkey Solutions – PCBAs
Solutions"	
"OHSAS"	Occupational Health and Safety Assessment Series
"PIS"	Passenger Information Systems
"PCB"	Printed Circuit Boards
"PCBA"	Printed Circuit Board Assembly
"PDLC"	Polymer-Dispersed Liquid Crystals
"PLI"	Production Linked Incentive
"QFN"	Quad Flat No-Leads
"QFP"	Quad Flat Package
"RF"	Radio Frequency
"RoHS"	Restriction of Hazardous Substances
"SMT"	Surface Mount Technology
"THD"	Through-hole Devices
"VLSI"	Very Large-Scale Integration
"WAN"	Wireless Area Network

Conventional and General Terms or Abbreviations

Term	Description
"₹" or "Rs." or "Rupees"	Indian Rupees
or "INR"	-
"AIFs"	Alternative investment funds as defined in and registered under the AIF Regulations
"AS"	Accounting standards issued by the Institute of Chartered Accountants of India, as notified
	from time to time
"BSE"	BSE Limited
"BTI Regulations"	Securities and Exchange Board of India (Bankers to an Issue) Regulations, 1994
"CAGR"	Compounded Annual Growth Rate
"Calendar Year" or "year"	Unless the context otherwise requires, shall refer to the twelve month period ending December 31
"Category I AIF"	AIFs who are registered as "Category I Alternative Investment Funds" under the SEBI AIF
	Regulations
"Category II AIF"	AIFs who are registered as "Category II Alternative Investment Funds" under the SEBI
	AIF Regulations
"Category I FPIs"	FPIs who are registered as "Category I Foreign Portfolio Investors" under the SEBI FPI
	Regulations
"Category II FPIs"	FPIs who are registered as "Category II Foreign Portfolio Investors" under the SEBI FPI
	Regulations
"Category III AIF"	AIFs who are registered as "Category III Alternative Investment Funds" under the SEBI
"CCI"	AIF Regulations Competition Commission of India
"CDSL"	*
"CIT(A)"	Central Depository Services (India) Limited
	Commissioner of Income Tax (Appeal)
"Companies Act, 1956"	Erstwhile Companies Act, 1956 along with the relevant rules made thereunder
"Companies Act" /	Companies Act, 2013, along with the relevant rules, regulations, clarifications, circulars
"Companies Act, 2013" "COVID – 19"	and notifications issued thereunder, as amended and to the extent currently in force
COVID = 19	A public health emergency of international concern as declared by the World Health
"C = D C "	Organization on January 30, 2020 and a pandemic on March 11, 2020 Code of Criminal Procedure, 1973
"Cr.P.C." "CSR"	
"Demat"	Corporate social responsibility Dematerialised
"Depositories Act"	Depositories Act, 1996
"Depository" or	NSDL and CDSL
"Depositories" "DIN"	Dinastan Islantification Number
"DIN"	Director Identification Number

Term	Description		
"DP" or "Depository	A depository participant as defined under the Depositories Act		
Participant"	A depository participant as defined under the Depositories Act		
"DP ID"	Depository Participant's Identification Number		
"EPS"	Earnings per share		
"FDI"	Foreign direct investment		
"FDI Policy"	The consolidated FDI policy, effective from October 15, 2020, issued by the Department		
TDI Foncy	for Promotion of Industry and Internal Trade, Ministry of Commerce and Industry,		
	Government of India (earlier known as the Department of Industrial Policy and Promotion)		
"FEMA"	Foreign Exchange Management Act, 1999, including the rules and regulations thereunder		
"FEMA Rules"	Foreign Exchange Management (Non-debt Instruments) Rules, 2019.		
"Financial Year",	Period of twelve months commencing on April 1 of the immediately preceding calendar		
"Fiscal", "FY" or "F.Y."	year and ending on March 31 of that particular year, unless stated otherwise		
"FIR"	First information report		
"FPI(s)"	Foreign Portfolio Investor, as defined under the FPI Regulations		
"FPI Regulations"	Securities and Exchange Board of India (Foreign Portfolio Investors) Regulations, 2019		
	A fugitive economic offender as defined under the Fugitive Economic Offenders Act, 2018		
Offender" "FVCI"	Econoign venture conital investors, respiratored with SEDI and as defined water the EVOL		
FVU	Foreign venture capital investors, registered with SEBI and as defined under the FVCI		
"EVCLD1-4'- "	Regulations		
"FVCI Regulations"	Securities and Exchange Board of India (Foreign Venture Capital Investor) Regulations,		
"CDP"	2000		
"GDP"	Gross domestic product		
"GoI" or "Government" or "Control Covernment"	Government of India		
"Central Government"			
"GST"	Goods and services tax		
"HUF"	Hindu undivided family		
"IAS Rules"	Companies (Indian Accounting Standards) Rules, 2015, as amended		
"ICAI"	The Institute of Chartered Accountants of India		
"ICSI"	The Institute of Company Secretaries of India		
"ICWAI"	The Institute of Cost & Works Accountants of India		
"ICDS"	Income Computation and Disclosure Standards		
"IFRS"	International Financial Reporting Standards of the International Accounting Standards		
	Board		
"India"	Republic of India		
"Ind AS" or "Indian	Indian Accounting Standards notified under Section 133 of the Companies Act, 2013 read		
Accounting Standards"	with IAS Rules		
"India AS 24"	Indian Accounting Standard 24, "Related Party Disclosures", notified by the Ministry of		
	Corporate Affairs under section 133 of the Companies Act, 2013 read with IAS Rules		
"IGAAP" or "Indian	Accounting standards notified under section 133 of the Companies Act, 2013, read with		
GAAP"	Companies (Accounting Standards) Rules, 2006, as amended) and the Companies		
(IDC))	(Accounts) Rules, 2014, as amended		
"IPC"	The Indian Penal Code, 1860		
"IPR"	Intellectual property rights		
"IPO"	Initial public offer		
"IST"	Indian standard time		
"IT Act"	The Income Tax Act, 1961		
"IT"	Information technology		
"ITO"	Income tax officer		
"MAT"	Minimum alternate tax		
"MCA"	Ministry of Corporate Affairs, Government of India		
"Mn" or "mn"	Million		
"N.A."	Not applicable		
"NACH"	National Automated Clearing House		
"NAV"	Net asset value		
"NBFC"	Non-Banking Financial Company		
"NEFT"	National electronic fund transfer		
"NPCI"	National Payments Corporation of India		
"NRE Account"	Non-resident external account established in accordance with the Foreign Exchange		
	Management (Deposit) Regulations, 2016		

Term	Description			
"NRI" or "Non-Resident	A person resident outside India who is a citizen of India as defined under the Foreign			
Indian"	Exchange Management (Deposit) Regulations, 2016 or is an 'Overseas Citizen of India'			
manun	cardholder within the meaning of section 7(A) of the Citizenship Act, 1955			
"NRO Account"	Non-resident ordinary account established in accordance with the Foreign Exchange			
	Management (Deposit) Regulations, 2016			
"NSDL"	National Securities Depository Limited			
"NSE"	National Stock Exchange of India Limited			
"OCB" or "Overseas	A company, partnership, society or other corporate body owned directly or indirectly to			
Corporate Body"	the extent of at least 60% by NRIs including overseas trusts in which not less than 60% of			
corporate Doug	the beneficial interest is irrevocably held by NRIs directly or indirectly and which was in			
	existence on October 3, 2003 and immediately before such date was eligible to undertake			
	transactions pursuant to the general permission granted to OCBs under the FEMA. OCBs			
	are not allowed to invest in the Offer			
"P/E Ratio"	Price/earnings ratio			
"PAN"	Permanent account number allotted under the Income Tax Act, 1961			
"RBI"	Reserve Bank of India			
"Regulation S"	Regulation S under the U.S. Securities Act			
"RTGS"	Real time gross settlement			
"SCRA"	Securities Contracts (Regulation) Act, 1956			
"SCRR"	Securities Contracts (Regulation) Rules, 1950			
"SEBI"	Securities and Exchange Board of India constituted under the SEBI Act			
"SEBI Act"	Securities and Exchange Board of India Act, 1992			
"SEBI AIF Regulations"	Securities and Exchange Board of India (Alternative Investment Funds) Regulations, 2012			
"SEBI ICDR	Securities and Exchange Board of India (Alternative Investment Funds) Regulations, 2012 Securities and Exchange Board of India (Issue of Capital and Disclosure Requirements)			
Regulations"	Regulations, 2018			
"SEBI Insider Trading	Securities and Exchange Board of India (Prohibition of Insider Trading) Regulations, 2015			
Regulations"	Securities and Exchange Board of India (Fromotion of Insider Trading) Regulations, 2015			
"SEBI Listing	Securities and Exchange Board of India (Listing Obligations and Disclosure			
Regulations" or "Listing	Requirements) Regulations, 2015			
Regulation'	Requirements) Regulations, 2015			
"SEBI Merchant Bankers	Securities and Exchange Board of India (Merchant Bankers) Regulations, 1999			
Regulations"	Securites and Exchange Board of India (Merchant Bankers) Regulations, 1999			
"SEBI SBEB Regulations	Securities and Exchange Board of India (Share Based Employee Benefits and Sweat			
2021"	Equity) Regulations, 2021			
"SEBI VCF Regulations"	The erstwhile Securities and Exchange Board of India (Venture Capital Fund) Regulations,			
	1996 as repealed pursuant to SEBI AIF Regulations			
"STT"	Securities Transaction Tax			
"State Government"	Government of a State of India			
"Takeover Regulations"	Securities and Exchange Board of India (Substantial Acquisition of Shares and Takeovers)			
Takeover Regulations	Regulations, 2011			
"U.S.A"/ "U.S."/ "United	The United States of America and its territories and possessions, including any state of the			
States"	United States of America, Puerto Rico, the U.S. Virgin Islands, Guam, American Samoa,			
	Wake Island and the Northern Mariana Islands and the District of Columbia			
"USD" or "US\$"	United States Dollars			
"U.S. GAAP"	Generally Accepted Accounting Principles in the United States of America			
"U.S. Securities Act"	United States Securities Act of 1933, as amended			
"VAT"	Value added tax			
"VCFs"	Venture capital funds as defined in and registered with the SEBI under the Securities and			
, 01 5	Exchange Board of India (Venture Capital Fund) Regulations, 1996 or the Securities and			
	Exchange Board of India (Venture Capital Fund) Regulations, 1990 of the Securities and Exchange Board of India (Alternative Investment Funds) Regulations, 2012, as the case			
	may be			
	- may co			

CERTAIN CONVENTIONS, PRESENTATION OF FINANCIAL, INDUSTRY AND MARKET DATA AND CURRENCY OF PRESENTATION

Certain Conventions

All references to "India" in this Red Herring Prospectus are to the Republic of India and its territories and possession and all references herein to the "Government", "Indian Government", "GoI", "Central Government" or the "State Government" are to the Government of India, central or state, as applicable.

All references in this Red Herring Prospectus to "India" are to the Republic of India and all references to the "US", "U.S." "USA" or "United States" are to the United States of America and its territories and possessions.

Unless stated otherwise, all references to page numbers in this Red Herring Prospectus are to the page numbers of this Red Herring Prospectus.

Time

All references to time in this Red Herring Prospectus are to Indian Standard Time.

Financial Data

Unless stated otherwise, the financial information and financial ratios in this Red Herring Prospectus have been derived from our Restated Consolidated Financial Statements. For further information, see "*Financial Information*" beginning on page 280. In this Red Herring Prospectus, figures for the three months period ended June 30, 2022, Fiscals 2022, 2021 and 2020 have been presented.

The Restated Consolidated Financial Statements of the Company and its Subsidiaries comprising the restated consolidated statement of assets and liabilities as at the three months period ended June 30, 2022 and year ended March 31, 2022, March 31, 2021 and March 31, 2020, the restated consolidated statement of profit and loss (including other comprehensive income), the restated consolidated statement of cash flows and the restated consolidated statement of changes in equity for the three months period ended June 30, 2022, and financial years ended March 31, 2022, March 31, 2021 and March 31, 2020 and the summary of significant accounting policies and explanatory notes and notes to restated consolidated financial statements prepared in terms of the Section 26 of Part I of Chapter III of the Companies Act, 2013, SEBI ICDR Regulations and the Guidance Note on Reports in Company Prospectuses (Revised 2019) issued by the Institute of Chartered Accountants of India, as amended.

Our Company's Financial Year commences on April 1 and ends on March 31 of the next year. Unless stated otherwise, all references in this Red Herring Prospectus to the terms Fiscal or Fiscal Year or Financial Year are to the 12 months ended March 31 of such year. Unless stated otherwise, or the context requires otherwise, all references to a "year" in this Red Herring Prospectus are to a calendar year.

Unless the context otherwise indicates, any percentage amounts, as set forth in "*Risk Factors*", "*Our Business*" and "*Management's Discussion and Analysis of Financial Condition and Results of Operations*" beginning on pages 37, 196 and 356, respectively, and elsewhere in this Red Herring Prospectus have been calculated on the basis of amounts derived from our Restated Consolidated Financial Statements.

The degree to which the financial information included in this Red Herring Prospectus will provide meaningful information is entirely dependent on the reader's level of familiarity with Indian accounting policies and practices, Ind AS, the Companies Act and SEBI ICDR Regulations. Any reliance by persons not familiar with the aforementioned policies and laws on the financial disclosures presented in this Red Herring Prospectus should be limited. There are significant differences between Ind AS, Indian GAAP, U.S. GAAP and IFRS. Our Company does not provide a reconciliation of its financial information with Indian GAAP, IFRS or U.S. GAAP requirements. Our Company has not attempted to explain those differences or quantify their impact on the financial data included in this Red Herring Prospectus and it is urged that you consult your own advisors regarding such differences and their impact on our financial data. For further details in connection with risks involving differences between Ind AS and other accounting principles, such as U.S. GAAP and IFRS, which investors may be more familiar with and may consider material to their assessment of our financial condition." on page 85. Further, any figures sourced from third-party industry sources may be rounded off to other than two decimal points to conform to their respective sources.

Non-GAAP Measures

Certain non-GAAP measures and certain other statistical information relating to our operations and financial measures relating to our financial performance such as EBITDA, Return on Capital Employed, Return on Equity, PAT margin, total borrowings and debt to equity ratio. Net Worth and Return on Net Worth and net asset value per equity share ("Non-GAAP Measures") presented in this Red Herring Prospectus are a supplemental measure of our performance and liquidity that are not required by, or presented in accordance with, Ind AS, Indian GAAP, or IFRS. Further, these Non-GAAP Measures are not a measurement of our financial performance or liquidity under Ind AS, Indian GAAP, or IFRS and should not be considered in isolation or construed as an alternative to cash flows, profit / (loss) for the year / period or any other measure of financial performance or as an indicator of our operating performance, liquidity, profitability or cash flows generated by operating, investing or financing activities derived in accordance with Ind AS, Indian GAAP, or IFRS. In addition, these Non-GAAP Measures are not a standardised term and, therefore, a direct comparison of similarly titled Non-GAAP Measures between companies may not be possible. Other companies may calculate the Non-GAAP Measures differently from us, limiting their usefulness as a comparative measure. Although the Non-GAAP Measures are not a measure of performance calculated in accordance with applicable accounting standards, our Company's management believes that they are useful to an investor in evaluating us because these are widely used measures to evaluate a company's operating performance. See "Risk Factors – We have in this Red Herring Prospectus included certain non-GAAP financial measures and certain other industry measures related to our operations and financial performance. These non-GAAP measures and industry measures may vary from any standard methodology that is applicable across the Indian component manufacturing industry, and therefore may not be comparable with financial or industry related statistical information of similar nomenclature computed and presented by other companies." on page 77.

In this Red Herring Prospectus, any discrepancies in any table between the total and the sums of the amounts listed are due to rounding off. Except as otherwise stated, all figures in decimals have been rounded off to the second decimal and all the percentage figures have been rounded off to two decimal places.

Currency and Units of Presentation

All references to:

- "Rupees" or "₹" or "INR" or "Rs." are to Indian Rupee, the official currency of the Republic of India;
- "USD" or "US\$" or "\$" or "U.S. Dollar" are to United States Dollar, the official currency of the United States of America;
- 'Euro' are to Europe, the official currency of the European Union;
- "GBP" or "Pound" or "£" are to British Pound, the official currency of the United Kingdom;
- "JPY" are to Japanese Yen, the official currency of Japan;

Our Company has presented certain numerical information in this Red Herring Prospectus in "million" units or in whole numbers where the numbers have been too small to represent in such units. One million represents 1,000,000, one billion represents 1,000,000,000 and one trillion represents 1,000,000,000. One lakh represents 100,000 and one crore represents 10,000,000.

Figures sourced from third-party industry sources may be expressed in denominations other than millions or may be rounded off to other than two decimal points in the respective sources, and such figures have been expressed in this Red Herring Prospectus in such denominations or rounded-off to such number of decimal points as provided in such respective sources.

Exchange Rates

This Red Herring Prospectus contains conversion of certain other currency amounts into Indian Rupees that have been presented solely to comply with the SEBI ICDR Regulations. These conversions should not be construed as a representation that these currency amounts could have been, or can be converted into Indian Rupees, at any particular rate or at all.

The following table sets forth, for the periods indicated, information with respect to the exchange rate between the Rupee and other currencies:

Cummonou	As at				
Currency	June 30, 2022	March 31, 2022	March 31, 2021	March 31, 2020	
1 USD	78.94	75.81	73.5	75.39	
1 Euro	82.58	84.66	86.10	83.05	
1 GBP	95.96	99.55	100.95	93.08	
100 JPY	57.96	62.23	66.36	69.65	

Source: www.rbi.org.in and www.fbil.org.in

Industry and Market Data

Unless stated otherwise, industry and market data used in this Red Herring Prospectus has been obtained or derived from publicly available information as well as various government & industry publication and sources. Further, the information has also been derived from the report titled "Assessment Of Electronics System Design & Manufacturing, Skill Development (ESDM) In India" dated October 21, 2022 (the "F&S Report") prepared and issued by Frost & Sullivan (India) Private Limited ("F&S") appointed by us on November 16, 2021, and exclusively commissioned by and paid for by us in connection with the Offer. Further it is clarified that Frost & Sullivan is not related to our Company, our Promoters, members of the Promoter Groups or our Directors. For risks in relation to commissioned reports, see "Risk Factors – Industry information included in this Red Herring Prospectus has been derived from an industry report prepared by Frost & Sullivan (India) Private Limited exclusively commissioned and paid for by us for such purpose" on page 55. Company Commissioned F&S Report is also available on the website of our Company at https://kaynestechnology.co.in/investors.

The extent to which the market and industry data used in this Red Herring Prospectus is meaningful depends on the reader's familiarity with and understanding of the methodologies used in compiling such data. There are no standard data gathering methodologies in the industry in which the business of our Company is conducted, and methodologies and assumptions may vary widely among different industry sources. Industry publications generally state that the information contained in such publications has been obtained from publicly available documents from various sources believed to be reliable, but their accuracy and completeness are not guaranteed, and their reliability cannot be assured. The data used in these sources may have been reclassified by us for the purposes of presentation. Data from these sources may also not be comparable. Industry sources and publications are also prepared based on information as of specific dates and may no longer be current or reflect current trends. Industry sources and publications may also base their information on estimates and assumptions that may prove to be incorrect.

Accordingly, no investment decision should be made solely on the basis of such information, although we believe that the industry and market data used in this Red Herring Prospectus is reliable. Such data involves risks, uncertainties and numerous assumptions and is subject to change based on various factors, including those disclosed in "*Risk Factors*" on page 37.

In accordance with the SEBI ICDR Regulations, "*Basis for Offer Price*" on page 144 includes information relating to our listed peer group companies. Accordingly, no investment decision should be made solely on the basis of such information.

Disclaimer of Frost & Sullivan

This Red Herring Prospectus contains certain data and statistics from the F&S Report, which is subject to the following disclaimer:

"Assessment of Electronics System Design & Manufacturing, Skill Development (ESDM) in India" has been prepared for Kaynes Technology India Limited (the "Company").

This study has been undertaken through extensive primary and secondary research, which involves discussing the status of the industry with leading market participants and experts, and compiling inputs from publicly available sources, including official publications and research reports. Estimates provided by Frost & Sullivan (India) Private Limited ("Frost & Sullivan") and its assumptions are based on varying levels of quantitative and qualitative analyses, including industry journals, company reports and information in the public domain.

Frost & Sullivan has prepared this study in an independent and objective manner, and it has taken all reasonable care to ensure its accuracy and completeness. We believe that this study presents a true and fair view of the industry within the limitations of, among others, secondary statistics and primary research, and it does not purport to be exhaustive. The results that can be or are derived from these findings are based on certain assumptions and parameters/conditions. As such, a blanket, generic use of the derived results or the methodology is not encouraged

Forecasts, estimates, predictions, and other forward-looking statements contained in this report are inherently uncertain because of changes in factors underlying their assumptions, or events or combinations of events that cannot be reasonably foreseen. Actual results and future events could differ materially from such forecasts, estimates, predictions, or such statements.

In making any decision regarding the transaction, the recipient should conduct its own investigation and analysis of all facts and information contained in the prospectus of which this report is a part and the recipient must rely on its own examination and the terms of the transaction, as and when discussed. The recipients should not construe any of the contents in this report as advice relating to business, financial, legal, taxation or investment matters and are advised to consult their own business, financial, legal, taxation, and other advisors concerning the transaction."

FORWARD-LOOKING STATEMENTS

This Red Herring Prospectus contains certain "forward-looking statements". All statements contained in this Red Herring Prospectus that are not statements of historical fact constitute "forward-looking statements". All statements regarding our expected financial condition and results of operations, business, plans and prospects are "forward-looking statements". These forward-looking statements generally can be identified by words or phrases such as "aim", "anticipate", "believe", "expect", "estimate", "intend", "are likely", "will likely", "likely to", "may", "seek to", "shall", "objective", "plan", "project", "propose", "will", "will continue", "will pursue", "will achieve", "can", "could", "goal", "should" or other words or phrases of similar import. Similarly, statements that describe our strategies, objectives, plans or goals are also forward-looking statements. However, these are not the exclusive means of identifying forward looking statements. The Company has included certain forward-looking statements in this Red Herring Prospectus to describe, among other items, its business strategies, the potential effect or outcome of certain risks which cannot be quantified, and certain significant factors that may have an impact on the operations or financial condition of the Company which are in compliance with paragraphs (10)(B)(2), (11)(I)(C)(ii) and (5)(D)(1) of Part A of Schedule VI of the SEBI ICDR Regulations.

All forward-looking statements whether made by us or any third parties in this Red Herring Prospectus are based on our current plans, estimates, presumptions and expectations and are subject to risks, uncertainties and assumptions about us that could cause actual results to differ materially from those contemplated by the relevant forward-looking statement, including but not limited to, regulatory changes pertaining to the industry in which we have businesses and our ability to respond to them, our ability to successfully implement our strategy, our growth and expansion, technological changes, our exposure to market risks, general economic and political conditions which have an impact on our business activities or investments, the monetary and fiscal policies of India, inflation, deflation, unanticipated turbulence in interest rates, foreign exchange rates, equity prices or other rates or prices, the performance of the financial markets in India and globally, changes in domestic laws, regulations and taxes and changes in competition in the industry. Important factors that could cause actual results to differ materially from our expectations include, but are not limited to, the following:

- Our business is dependent on the sale of products of our customers. Our top 10 customers accounted for 53.61%, 46.03%, 51.02% and 62.81% of our revenue from operations in Fiscal 2020, 2021 and 2022, and the three months ended June 30, 2022, respectively. Revenue contribution from our top 1, top 5 and top 10 customers has been fluctuating in the last three Fiscals. Further, there has been a decline in the proportion of new customers. The loss of one or more such customers or a reduction in demand for their products could adversely affect our business, results of operations, financial condition and cash flows.
- Increasing competition in the electronics system design and manufacturing industry may create pressures of pricing and market share that may adversely affect our business, prospects, results of operations, cash flows and financial condition.
- We rely on the continued operations of our manufacturing facilities and any slowdown, shutdown or disruption in our manufacturing facilities may be caused by natural and other disasters causing unforeseen damages which may lead to disruptions in our business and operations could have an adverse effect on our business, results of operations, financial condition and cash flows.
- We have had negative net operating cash flows in the past and may continue to have negative cash flows in the future. We had negative cash flows from operating activities of ₹ (71.13) million in the three months ended June 30, 2022. Any negative cash flows in the future would adversely affect our cash flow requirements, which may adversely affect our ability to operate our business and implement our growth plans, thereby affecting our financial condition.
- Our success depends upon our ability to formalize and operationalize effective business and growth strategy. Our inability to manage our business and growth strategy could have a material adverse effect on our business, financial condition and results of operations.

Certain information in "Industry Overview", "Our Business" and "Management's Discussion and Analysis of Financial Condition and Results of Operations on pages 156, 196 and 356, respectively, of this Red Herring Prospectus have been obtained from the report titled "Assessment Of Electronics System Design & Manufacturing, Skill Development (ESDM) In India" dated October 21, 2022 by Frost & Sullivan, which has been commissioned and paid for by our Company, exclusively for the offer.

For further discussion of factors that could cause the actual results to differ from our estimates and expectations, see "*Risk Factors*", "*Our Business*" and "*Management's Discussion and Analysis of Financial Condition and Results of Operations*" on pages 37, 196 and 356, respectively. By their nature, certain market risk disclosures are only estimates, and could be materially different from what actually occurs in the future. As a result, actual future gains or losses could materially differ from those that have been estimated and are not a guarantee of future performance.

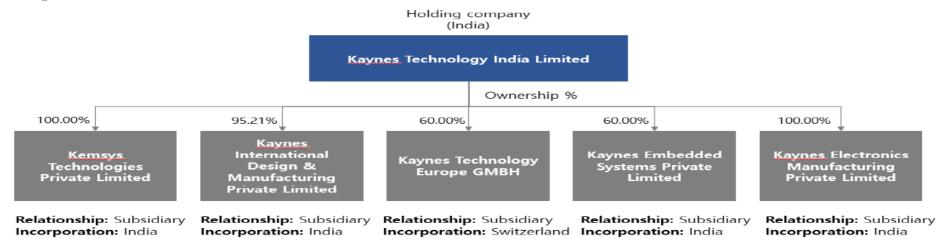
Forward-looking statements reflect current views as of the date of this Red Herring Prospectus and are not a guarantee of future performance. There can be no assurance to investors that the expectations reflected in these forward-looking statements will prove to be correct. Given these uncertainties, investors are cautioned not to place undue reliance on such forward-looking statements and not to regard such statements to be a guarantee of our future performance.

These statements are based on the belief and assumptions of the management of our Company, which in turn are based on currently available information. Although we believe the assumptions upon which these forward-looking statements are based on are reasonable, any of these assumptions could prove to be inaccurate and the forward-looking statements based on these assumptions could be incorrect. Given these uncertainties, investors are cautioned not to place undue reliance on such forward-looking statements and not to regard such statements as a guarantee of future performance. Neither our Company, our Promoters, our Directors, the Selling Shareholders, the BRLMs, the Syndicate Members nor any of their respective affiliates have any obligation to update or otherwise revise any statements reflecting circumstances arising after the date hereof or to reflect the occurrence of underlying events, even if the underlying assumptions do not come to fruition. In accordance with the requirements of SEBI, our Company shall ensure that investors in India are informed of material developments from the date of this Red Herring Prospectus in relation to the statements and undertakings made by them in this Red Herring Prospectus until the time of the grant of listing and trading permission by the Stock Exchanges for this Offer. Further, the Selling Shareholders shall ensure that investors in India are informed or confirmed by such Selling Shareholders in this Red Herring Prospectus until the time of the grant of listing and trading specifically made or confirmed by such Selling Shareholders in this Red Herring Prospectus until the time of the grant of listing and trading permission by the Stock Exchanges for this Offer.

OFFER DOCUMENT SUMMARY

The following is a general summary of the terms of the Offer and is neither exhaustive, nor does it purport to contain a summary of all the disclosures in this Red Herring Prospectus or all details relevant to prospective investors. This summary should be read in conjunction with, and is qualified in its entirety by, the more detailed information appearing elsewhere in this Red Herring Prospectus, including "Risk Factors", "Objects of the Offer", "Our Business", "Industry Overview", "Capital Structure", "The Offer", "Financial Information", "Outstanding Litigation and Other Material Developments", "Offer Procedure" and "Description of Equity Shares and Terms of Articles of Association" on pages 37, 120, 196, 156, 103, 87, 280, 395, 427 and 447, respectively. Unless otherwise indicated or the context otherwise requires, in this section, references to "the Company" are to Kaynes Technology India Limited on a standalone basis, and references to "the Group", "we", "us", "our", are to Kaynes Technology India Limited on a consolidated basis.

Our Organisational Structure:



The below table shows details of operations of our Subsidiaries and the revenue from operations generated by such Subsidiaries for the periods indicated:

(in ₹ *million)*

Name of the Subsidiary	Operations	Revenue from operations			
		Fiscal 2020	Fiscal 2021	Fiscal 2022	For the three months ended June 30, 2022
Kemsys Technologies Priv Limited	te It provides IOT solutions such as sensors and IO, edge processing, connectivity and monitoring solutions through device engineering, digital engineering, manufacturing and firmware engineering		43.43	48.23	6.10
Kaynes International Design Manufacturing Private Limited	& It is involved in end-to-end procurement, assembly, manufacturing and testing of HVAC controllers.	112.66	317.63	334.98	69.57

Kaynes Technology Europe GMBH	It is engaged in consultancy and sales of manufacturing services and related technical services for the electronic	8.98	16.01	15.37	3.97
	manufacturing services industry.				
Kaynes Embedded Systems Private	Currently there are no business operations.	-	-	-	-
Limited					
	However, it was incorporated for dealing in embedded				
	computer software technology allied equipment				
	including for computer aided design, manufacturing and				
	telecommunications and to install or hire computer and				
	allied equipment and to run and conduct bureau of				
	computer service and in particular develop, design,				
	programme, conduct feasibility studies and act as				
	advisors in matters relating to management, marketing,				
	and manufacturing				
Kaynes Electronics Manufacturing	Our Company intends to set up a new facility at	-	-	-	-
Private Limited	Chamarajanagar, Karnataka under this Subsidiary as				
	disclosed in the section "Objects of the Offer" on page				
	120.				

Summary of the primary business of the Company	manufacturing services. We have experience in providing in the automotive, industrial, aerospace and defence, or	ted electronics manufacturing player, having capabilities across the spectrum of electronics system design and ng conceptual design, process engineering, integrated manufacturing and life-cycle support for major players uter-space, nuclear, medical, railways, Internet of Things, Information Technology and other segments. Our lertake a high mix and high value addition of products across industry verticals with the ability to produce such
Summary of the Industry	billion in 2025 at a growth rate of 4.5%. The global ESD from original equipment manufacturers ("OEM") and i However, there is a strong push from the Government to Unless otherwise indicated, industry and market data us <i>Electronics System Design & Manufacturing, Skill Dev</i>	g services market ("ESDM") was estimated at USD 804 billion in 2020 and is expected to reach USD 1,002 M market witnessed a period of steady growth till 2018, riding on the wave of increased outsourcing activities ncreasing electronics content. India contributes to approximately 1.8% of the global ESDM market in 2020. In make India an ideal location for electronics manufacturing in the region. (<i>Source: F&S Report</i>) ed in this RHP has been derived from the industry publications, in particular, the report titled "Assessment Of velopment (ESDM) In India" dated October 21, 2022 (the "F&S Report") prepared and issued by Frost & us on November 16, 2021, and exclusively commissioned by and paid for by us in connection with the Offer."
Name of Promoters	Ramesh Kunhikannan, Savitha Ramesh and RK Family	Trust. For further details, see "Our Promoters and Promoter Group" on page 272.
Offer size	The following table summarizes the details of the Offer	size:
	Offer ^{(1)(2)#}	Up to [•] Equity Shares for cash at a price of ₹ [•] per Equity Share (including a premium of ₹ [•] per Equity Share) aggregating up to ₹ [•] million
	of which:	
	(i) Fresh Issue ⁽¹⁾	Up to [•] Equity Shares aggregating up to ₹ 5,300 million
	(ii) Offer for Sale ⁽²⁾	Up to 5,584,664 Equity Shares aggregating up to ₹ [•] million

	Employee Reservation Portion ⁽³⁾ Up to [•] Equi	ity Shares aggregating up to ₹ 15 million
		ity Shares aggregating up to ₹ [•] million
		re-IPO Placement of 2,338,760 Equity Shares aggregating to \gtrless 1,300.00 million.
	 (1) The Offer has been authorised by our Board pursuant to resolution pursuant to a resolution passed on April 1, 2022. (2) Each of the Selling Shareholders has specifically confirmed that its reswith the Regulation 8 of the SEBI ICDR Regulations. For details on the aregulatory and Statutory Disclosures" beginning on page 404. (3) In the event of under-subscription in the Employee Reservation Portion of all Eligible Employees who have Bid in excess of ₹ 200,000, subject to The unsubscribed portion, if any, in the Employee Reservation Portion, second for Company may, in consultation with the BRLMs, allocate up to accordingly be reduced for the Equity Shares allocated to Anchor Invest subject to valid Bids being received from domestic Mutual Funds at or a Investor Portion, the remaining Equity Shares shall be added to the Net basis to Mutual Funds only, and the remainder of the Net QIB Portion sh Funds, subject to valid Bids being received at or above the Offer Price. 	n passed on March 31, 2022 and the Fresh Issue has been authorised by our Shareholde spective portion of the Offered Shares are eligible to be part of the Offer for Sale in accordan authorisation of each of the Selling Shareholders in relation to the Offered Shares, see "Oth tion, the unsubscribed portion will be available for allocation and Allotment, proportionate to the maximum value of Allotment made to such Eligible Employee not exceeding ₹500,00 shall be added to the Net Offer. 60% of the QIB Portion to Anchor Investors on a discretionary basis. The QIB Portion w stors. One-third of the Anchor Investor Portion shall be reserved for domestic Mutual Fund above the Anchor Investor Allocation Price. In the event of under-subscription in the Anch QIB Portion. 5% of the Net QIB Portion shall be available for allocation on a proportionate hall be available for allocation on a proportionate basis to all QIB Bidders, including Mutu e. In the event the aggregate demand from Mutual Funds is less than as specified above, t ion will be added to the Net QIB Portion and allocated proportionately to the QIB Bidders page 427
	For further details, see "Offer Structure" and "The Offer" beginning on	n pages 423 and 87 respectively.
Objects of the Offer	The objects for which the Net Proceeds shall be utilised are as follows:	
	Deutinslaur	$A = \operatorname{const} (\operatorname{in} \overline{\mathbf{x}} \operatorname{const})(2)$
	Particulars	Amount (in ₹ million) ⁽²⁾
	Repayment/ prepayment, in full or part, of certain borrowings availed b	
	Funding capital expenditure towards expansion of our existing manufac	cturing facility at Mysuru, Karnataka, and near 989.3
	our existing manufacturing facility at Manesar, Haryana	<u> </u>
	Investment in our wholly owned Subsidiary, Kaynes Electronics Manuf	facturing Private Limited, for setting up a new 1,493.0
	facility at Chamarajanagar, Karnataka	1,147.4
	Funding working capital requirements of our Company	
	General corporate purposes ⁽¹⁾	[•
	Net Proceeds	spectus prior to filing with the RoC. The amount utilised for general corporate purposes shall not exce
	25% of the Gross Proceeds.	specius prior to juing with the RoC. The amount utilised for general corporate purposes shall not exce
) Placement of 2,338,760 Equity Shares aggregating to ₹ 1,300.00 million. For details, see "Definitio
	and Abbreviations", "Capital Structure – History of Equity Share capital" and	d "Offer Document Summary – Size of the pre-IPO placement and allottees, upon completion of t

Aggregatepre-Offershareholdingof	The aggregate pre-Offer shareholding of o	our Promoters as a percentage of the pre-Offer paid-up Equi	ty Share capital of our Company is set out below:				
Promoters and Promoter Group, and Selling Shareholders as a percentage	Name	Pre-Offer equity share capital					
of our paid-up Equity Share capital		No. of pre-Offer Equity Shares held	Percentage of the pre-Offer paid-up Equity Share Capital (%)				
	Promoters						
	Ramesh Kunhikannan	39,164,584	79.74				
	Savitha Ramesh	19,800	0.04				
	RK Family Trust	100	Negligible				
	Total (A)	39,184,484	79.78				
	Name	Pre-Offer	equity share capital				
	ivaine	Pre-Offer No. of pre- Offer Equity Shares held	equity share capital Percentage of the pre-Offer Equity Share Capital (%)				
	Selling Shareholders						
		No. of pre- Offer Equity Shares held 39,164,584					
	Selling Shareholders Ramesh Kunhikannan Freny Firoze Irani	No. of pre- Offer Equity Shares held 39,164,584 5,298,924	Percentage of the pre-Offer Equity Share Capital (%) 79.74 10.79				
	Selling Shareholders Ramesh Kunhikannan	No. of pre- Offer Equity Shares held 39,164,584	Percentage of the pre-Offer Equity Share Capital (%) 79.74				
	Selling Shareholders Ramesh Kunhikannan Freny Firoze Irani Total	No. of pre- Offer Equity Shares held 39,164,584 5,298,924	Percentage of the pre-Offer Equity Share Capital (%) 79.74 10.79				

	Pa	rticulars	As at and for the	three	As	at March 31,	
			months ended . 30, 2022	June 20	22 2)21	2020
	(A) Equity share capit	tal	461.58	461	.58	68.00	68.00
	(B) Total Equity		2,140.08	2,03		1,395.63	1,032.47
	(C) Net asset value pe	er Equity Share*	45.30	43.	12	29.57	23.47
	(D) Total Borrowings	* *	1,863.76	1,69	5.46	1,394.67	1,438.27
	(E) Total Income		1,999.77	7,10	3.54	4,246.63	3,701.66
	(F) Profit for the peri	bd	100.46	416	.75	97.33	93.55
	(G) Earnings per share	e					
	- Basic**		2.14#	9.7	70	2.28	2.32
	- Diluted***		2.11#	8.9	93	2.15	2.32
	[#] Not annualized				idering conversion of CCPS)	
Auditor's qualifications which have not been given effect to in the Restated Consolidated Financial Statements Summary table of outstanding litigations	For details, see " <i>Finance</i> There are no auditor qu A summary of outstand	alifications which hav	age 280. ve not been given effect to lings involving our Compa- ns of the SEBI ICDR Regu	ny, Promoters, Subs	solidated Financial State	nents. s disclosed in " <i>Outstand</i>	ing Litigation and Other
which have not been given effect to in the Restated Consolidated Financial Statements Summary table of	For details, see " <i>Finance</i> There are no auditor qu A summary of outstand	alifications which hav	ve not been given effect to a	ny, Promoters, Subs	solidated Financial State	nents. s disclosed in " <i>Outstand</i> l below: s Number of Material Civil ck Litigations	ing Litigation and Other Aggregate amount involved (₹ million)*
which have not been given effect to in the Restated Consolidated Financial Statements Summary table of	For details, see " <i>Finance</i> There are no auditor qu A summary of outstand <i>Material Developments</i>	alifications which hav ing litigation proceed " on page 395, in tern Number of Criminal	ings involving our Compans of the SEBI ICDR Regu	ny, Promoters, Subs lations and the Mate Number of Statutory or Regulatory	idiaries, and Directors, a eriality Policy is provided Number of Disciplinary action by the SEBI or Stor Exchanges agains	nents. s disclosed in " <i>Outstand</i> l below: s Number of Material Civil ck Litigations	Aggregate amount involved
which have not been given effect to in the Restated Consolidated Financial Statements Summary table of	For details, see "Finance" There are no auditor que A summary of outstand Material Developments	alifications which hav ing litigation proceed " on page 395, in tern Number of Criminal	ings involving our Compans of the SEBI ICDR Regu	ny, Promoters, Subs lations and the Mate Number of Statutory or Regulatory	idiaries, and Directors, a eriality Policy is provided Number of Disciplinary action by the SEBI or Stor Exchanges agains	nents. s disclosed in " <i>Outstand</i> l below: s Number of Material Civil ck Litigations	Aggregate amount involved
which have not been given effect to in the Restated Consolidated Financial StatementsSummarytabletableof	For details, see "Finance There are no auditor quant A summary of outstand Material Developments Name of Entity Company Against our	alifications which hav ing litigation proceed " on page 395, in term Number of Criminal Proceedings	ings involving our Compares of the SEBI ICDR Regunder of Tax Proceedings	ny, Promoters, Subs lations and the Mate Number of Statutory or Regulatory Proceedings	idiaries, and Directors, a eriality Policy is provided Number of Disciplinary action by the SEBI or Stor Exchanges agains our Promoters	nents. s disclosed in " <i>Outstand</i> l below: s Number of Material Civil Litigations	Aggregate amount involved (₹ million)*

	By Subsidiaries	Nil	Nil	Nil	Nil	Nil	Nil
	Against Subsidiary	Nil	2	Nil	Nil	Nil	0.58
	Directors (Other						
	than Promoters)						
	By our Directors	Nil	Nil	Nil	Nil	Nil	Nil
	Against the Directors	Nil	Nil	Nil	Nil	Nil	Nil
	Promoters						
	By our Promoters	Nil	Nil	Nil	Nil	Nil	Nil
	Against Our Promoters	Nil	Nil	Nil	Nil	Nil	Nil
	* To the extent quantifiab	le					
	 from operations in customers has been Fiscals. In addition products could ad Increasing compendent our business, prossible our busines, prossible our busin	n Fiscal 2020, 2021 ar en fluctuating in the 1 n, we do not have firm versely affect our busi- tition in the electronic spects, results of opera- ntinued operations of disasters causing unfor- ons, financial condition ative net operating cash .13) million in the three sely affect our ability to we a material adverse e we any proceeds from the undertakings may be	and 2022, and the three fiscals. Further a commitment agreeme iness, results of operations, cash flows and flour manufacturing facions and research and cash flows. In flows in the past and the months ended June 3 to operate our business to formalize and operate during fact of the operate our business, the offect on our business, the offect on sale. The ments, joint ventures of the unsuccessful.	months ended June 30, 2 her, there has been a dec onts with our customers. To ons, financial condition a hanufacturing industry m inancial condition. lities and any slowdown, nay lead to disruptions in may continue to have neg 0, 2022. Any negative ca and implement our grow itonalize effective busines financial condition and re Selling Shareholders wi r other strategic alliances	2022, respectively. R cline in the proportio The loss of one or me and cash flows. hay create pressures of a, shutdown or disrup n our business and op gative cash flows in t ash flows in the futur wth plans, thereby aff ess and growth strates results of operations. ill receive the net pro	Revenue contribution from on of new customers we have of pricing and market sha otion in our manufacturing perations could have an ad the future. We had negative re would adversely affect fecting our financial conder gy. Our inability to mana occeeds from the Offer for	ge our business and growth
Summary table of contingent	For details of the risks The following is a sum						
liabilities	ŭ	•	<u> </u>				(₹ in million)
		Particulars					

	As on June 30, 2022			
Contingent Liabilities				
A. Claims against the company not acknowledged as debt				
Disputed Income Tax Demand ⁽¹⁾	1.74	1.74	1.74	1.74
Disputed Income Tax Demand – CPC Demand ⁽²⁾	6.05	6.05	7.56	7.56
Disputed Income Tax Demand – CPC Demand ⁽³⁾	3.32	3.32	12.98	5.48
Disputed Income Tax Demand – CPC Demand ⁽⁴⁾	1.65	4.00	4.48	-
Disputed Sales tax Demands ⁽⁵⁾	50.55	56.92	-	154.86
B. Bank Guarantees for contractual performance	37.89	68.74	19.69	15.87
C. Letter of Credit issued by bank	7.44	3.27	5.95	13.48
D. Bond Executed for Customs/Central Excise. (covered by Bank guarantee to the extent of ₹ 5.5 Millions)	353.21	323.21	248.21	288.21
E. On account of Bills Discounted with Banks setted off against Trade Receivable	450.97	471.00	171.48	-
F. Corporate Guarantee to Subsidiary Company	44.00	44.00	24.00	20.00
G. Other sums for which company is contingently liable	13.27	11.24	11.24	-
Commitments				
• Estimated amount of contracts remaining to be executed on capital account and not provided for, net of advances	28.18	9.18	33.03	30.19
Cumulative dividend on Preference shares	0.00	0.15	0.11	-
• Approval for Land Conversion from Lease to Sale of Plot no 20 & Plot no 119 from Karnataka Industrial Area Development Board (KIADB) is in progress. Estimated Conversion cost is considered as a Capital commitment remaining unexecuted	12.14	12.14	-	-

Income tax authorities disallowed R&D expenditure and raised a demand for non-submission of certificate from DSIR, Delhi. We requested for extension of time and in the process
of obtaining the certificate to substantiate the claim.

3. The disallowance on account of delay in payment of employer's contribution to EPF & ESI. Filed appeal against the order and submitted the relevant documentation. Assessing officer is in the process of reviewing supporting provided by us to substantiate our claim.

4. Commissioner of Income tax, Bangalore has issued a notice on Short deduction of TDS for various years commencing from Fiscal 2010 to Fiscal 2022 and imposed an interest and penalty. Demand appearing in the TDS Portal amounts to ₹ 1.65 million. We are in the process of adjusting the demand against the unconsumed challans available. We have already submitted a request to the commissioner for extension of time for reconciliation of TDS.

5. There are 16 cases relating to excise, VAT, Customs and CST amounting to ₹ 50.60 million covering a period commencing from Fiscal 2013 to Fiscal 2019 pertaining to units located in various states in Karnataka, Uttarakhand, Haryana, Tamil Nadu and Maharashtra. Many of the cases required information provided to the concerned authorities and are in progress.

There have been delays in the monthly payments of TDS, though subsequently all amounts have been duly paid. In the last three Fiscals, the Company had received certain TRACES intimations regarding the same and have paid the amounts due along with the applicable interest and relevant late fees, except in few instances which are appearing in contingent liabilities amounting to ₹ 1.65 million

	All the amounts payab of date. Further, any de The table below sets for	elay in payment of our of our	f GST by the Compa contingent liabilities	ny has been ro	emitted as on date	gent liabilities	of the net	worth as of	the dates indica	ated:
	Particulars	As at June 30, 2022	Percentage of Net worth for the three months ended June 30, 2022	As at March 31, 2022	Percentage of Net worth as of March 31, 2022	As at March 31, 2021	Net wo March 2021		As at March 31, 2020	Percentage of Net worth as of March 31, 2020
	Contingent Liability (₹ million)	970.09	45.76%	993.48	49.23%	507.33	3	37.16%	507.20	52.97%
	For details relating to a							ent Liabilit	ies and Commit	ments" on page 326.
Summary of related party transactions	Summary of the relate	d party transaction	is derived from the I	Restated Cons	olidated Financial S	tatements, is a	s follows:			(₹ in million)
	Nature of the relate				Three months p ended June 30, 2	022 Fisc	al 2022	Fiscal 2		scal 2020
	Transactions elimina	<u> </u>			ars ended March 3	1, 2022, Marc	h 31, 2021	and Marci	h 31, 2020	
	Kaynes Internationa	0	0				22.45		- 40	24.00
	Received towards ma	0	ion, administration,	management	-		22.45	43	5.49	24.88
	& other support server Sale of material	ices			0.97		5.56	1().86	68.22
	Purchases				-		2.62		-	-
	Kemsys Technologie	s Private Limited					2.02			_
	Loans and advances				6.20		90.47	64	4.68	_
	Loans and advances	-			-		27.72		0.90	-
	Services received fro	A 7			-		3.73		.50	-
	Interest on loan adva	nces			3.11		8.50	5	.93	3.14
	Purchases				-		0.03	0	.69	2.17
	Sale of material				-		8.89	10).66	6.94
	Kaynes Embedded S		mited							
	Loans and advances	0			-		-		-	0.09
	Kaynes Technology	-								
	Loans and advances	repaid by			-		-	-	.59	-
	Commission paid		• • • • •		3.68		14.10	17	7.11	13.13
	Kaynes Electronics	Manufacturing P	rivate Limited		0.10					
	Investments				0.10		-		-	-

Loans and Advances given to	0.20	-	-	-
		1		
Transactions with related parties other than Subsidiaries and Associ	iates			
Kaynes Interconnection Systems India Private Limited				
Sale of material	0.58	9.33	16.26	4.15
Services Received	-	0.07	3.53	0.14
Purchase of Material	13.90	18.89	16.51	10.21
Kaynes Technology Inc.				
Services Rendered	11.13	16.30	11.84	-
Kemsys Technologies Inc.				
Services	-	2.73	0.25	-
Transactions with KMPs				
(i) Purchase of property				
Savitha Ramesh	-	-	-	13.63
(ii) Remuneration, commission and sitting fees				
Ramesh Kunhikannan	4.50	13.14	14.55	6.82
Savitha Ramesh	4.50	11.54	14.55	6.82
Jairam Paravasthu Sampath	1.20	4.80	4.38	4.80
Satheesh Kumar Gopa Kumar	-	2.00	1.68	-
Premita Ramesh	1.35	3.55	1.60	1.95
Govind Shasiprasad Menokee	1.65	4.95	3.20	3.00
Sai Kamalesh	-	-	1.67	4.10
Manoj Rajnarain Pandey	2.20	8.61	8.61	-
Sajan Anandaraman	0.53	2.00	1.50	0.13
Venkata Ramana Mannapragada	0.56	2.24	-	-
Srividhya Narayanan	0.38	0.85	0.70	0.70
Rajesh Sharma	2.00	3.35	-	-
Reimbursement of expenses				
Sai Kamalesh	-	-	0.26	0.09
Manoj Rajnarain Pandey	-	0.15	0.09	-
Venkata Ramana Mannapragada	-	-	-	-
Rajesh Sharma	0.06	0.04	-	-
Anup Kumar Bhat	0.10	-	-	-
Vivekandh Ramaswamy	0.10	-	-	-
Seeplaputhur Ganapathiramaswamy Murali	0.12	-	-	-
Alexander Koshy	0.12	_	_	-

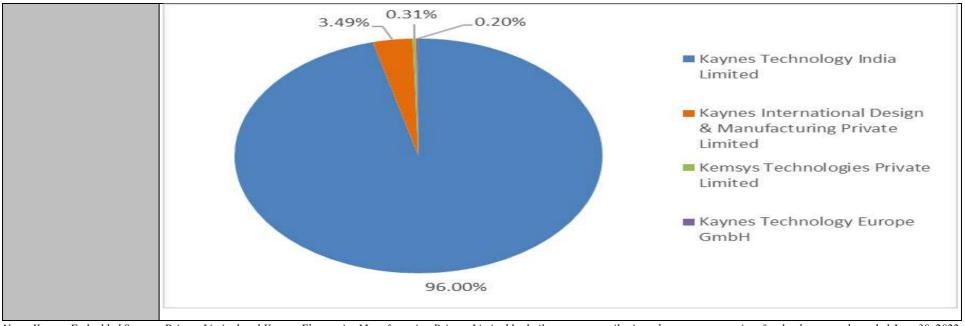
	Poornima Ranga	nath	0.12	-	-	-
	Narayanan Srivi		-	-	_	
		in current account (net)				
	Ramesh Kunhika	,		3.56	3.56	(3.37)
	Savitha Ramesh			4.18	4.18	(6.24)
	Premita Ramesh		0.40	(1.13)	-	-
	Jairam Paravasth		(1.19)	(1.29)	-	
	Govind Shasipra		-	0.08	_	
			per the requirements under Ind AS 24		' see "Rolato	d Party Transactions" on page
	355.	of the related party transactions, as p	per the requirements under ind A5 24	Related Farty Disclosures	, see Retuted	i Turiy Transactions on page
Details of all financing		embers of our Promoter Group, our D	Directors, and their relatives (as defined	l in Companies Act. 2013) h	nave not financ	ed the purchase by any person
			ourse of the business of the financing			
		ring Prospectus and this Red Herring		F 8 F 8 F		······································
Promoter Group, our			1			
Directors and their relatives						
have financed the purchase						
by any other person of						
securities of the Company						
other than in the normal						
course of the business of the						
course of the business of the						
financing entity during the						
financing entity during the period of six months						
financing entity during the period of six months immediately preceding the						
financing entity during the period of six months immediately preceding the date of this Red Herring						
financing entity during the period of six months immediately preceding the date of this Red Herring Prospectus						
financing entity during the period of six months immediately preceding the date of this Red Herring Prospectus Details of price at which the	Except as disclose		e been acquired by our Promoters, Pro			and Shareholders entitled with
financing entity during the period of six months immediately preceding the date of this Red Herring Prospectus Details of price at which the specified securities were	Except as disclose right to nominate of		e been acquired by our Promoters, Prost three years immediately preceding the			and Shareholders entitled with
financing entity during the period of six months immediately preceding the date of this Red Herring Prospectus Details of price at which the specified securities were acquired by each of our	Except as disclose right to nominate of	directors or any other rights, in the las	st three years immediately preceding the	he date of this Red Herring	Prospectus:	
financing entity during the period of six months immediately preceding the date of this Red Herring Prospectus Details of price at which the specified securities were acquired by each of our Promoters, Promoter Group,	Except as disclose right to nominate of			he date of this Red Herring Acquisition cost	Prospectus:	and Shareholders entitled with umber of shares acquired
financing entity during the period of six months immediately preceding the date of this Red Herring Prospectus Details of price at which the specified securities were acquired by each of our Promoters, Promoter Group, the	Except as disclose right to nominate of Sr. No.	directors or any other rights, in the las	st three years immediately preceding the Name of the acquirer	he date of this Red Herring	Prospectus: t per N s^	umber of shares acquired
financing entity during the period of six months immediately preceding the date of this Red Herring Prospectus Details of price at which the specified securities were acquired by each of our Promoters, Promoter Group, the Selling Shareholders and	Except as disclose right to nominate of Sr. No.	Date of acquisition June 24, 2020	st three years immediately preceding th Name of the acquirer Freny Firoze Irani	he date of this Red Herring Acquisition cost	Prospectus: t per N s^ 249.99	umber of shares acquired
financing entity during the period of six months immediately preceding the date of this Red Herring Prospectus Details of price at which the specified securities were acquired by each of our Promoters, Promoter Group, the Selling Shareholders and Shareholders entitled with	Except as disclose right to nominate of Sr. No.	directors or any other rights, in the las	st three years immediately preceding th Name of the acquirer Freny Firoze Irani Ganesh Cherapuram	he date of this Red Herring Acquisition cost	Prospectus: t per N s^	umber of shares acquired
financing entity during the period of six months immediately preceding the date of this Red Herring Prospectus Details of price at which the specified securities were acquired by each of our Promoters, Promoter Group, the Selling Shareholders and Shareholders entitled with right to nominate directors	Except as disclose right to nominate of Sr. No. 1. 2.	Date of acquisition June 24, 2020 October 22, 2021	st three years immediately preceding th Name of the acquirer Freny Firoze Irani Ganesh Cherapuram Balasubramanian	he date of this Red Herring Acquisition cost	Prospectus: t per N 249.99 600.00	umber of shares acquired 10 10
financing entity during the period of six months immediately preceding the date of this Red Herring Prospectus Details of price at which the specified securities were acquired by each of our Promoters, Promoter Group, the Selling Shareholders and Shareholders entitled with right to nominate directors or any other rights, in the	Except as disclose right to nominate of Sr. No. 1. 2. 3.	Date of acquisition June 24, 2020 October 22, 2021 December 25, 2021	st three years immediately preceding th Name of the acquirer Freny Firoze Irani Ganesh Cherapuram Balasubramanian Bharadwaj Turlapati	he date of this Red Herring Acquisition cost	Prospectus: t per N 249.99 0 600.00 0	umber of shares acquired 10 10 10
financing entity during the period of six months immediately preceding the date of this Red Herring Prospectus Details of price at which the specified securities were acquired by each of our Promoters, Promoter Group, the Selling Shareholders and Shareholders entitled with right to nominate directors or any other rights, in the last three years immediately	Except as disclose right to nominate of Sr. No. 1. 2. 3. 4.	Date of acquisition June 24, 2020 October 22, 2021 December 25, 2021 December 25, 2021	Name of the acquirer Freny Firoze Irani Ganesh Cherapuram Balasubramanian Bharadwaj Turlapati Freny Firoze Irani ⁽³⁾	he date of this Red Herring Acquisition cost	Prospectus: t per N 249.99 600.00 600.00 NA	umber of shares acquired 10 10 10 55,605
financing entity during the period of six months immediately preceding the date of this Red Herring <u>Prospectus</u> Details of price at which the specified securities were acquired by each of our Promoters, Promoter Group, the Selling Shareholders and Shareholders entitled with right to nominate directors or any other rights, in the last three years immediately preceding the date of this	Except as disclose right to nominate of Sr. No. 1. 2. 3. 4. 5.	directors or any other rights, in the lassDate of acquisitionJune 24, 2020October 22, 2021December 25, 2021December 25, 2021December 25, 2021	Name of the acquirer Freny Firoze Irani Ganesh Cherapuram Balasubramanian Bharadwaj Turlapati Freny Firoze Irani ⁽³⁾ Freny Firoze Irani ⁽³⁾	he date of this Red Herring Acquisition cost	Prospectus: t per N s^ 249.99 600.00 600.00 NA NA NA	umber of shares acquired 10 10 10 55,605 69,508
financing entity during the period of six months immediately preceding the date of this Red Herring Prospectus Details of price at which the specified securities were acquired by each of our Promoters, Promoter Group, the Selling Shareholders and Shareholders entitled with right to nominate directors or any other rights, in the last three years immediately	Except as disclose right to nominate of Sr. No. 1. 2. 3. 4.	Date of acquisition June 24, 2020 October 22, 2021 December 25, 2021 December 25, 2021	Name of the acquirer Freny Firoze Irani Ganesh Cherapuram Balasubramanian Bharadwaj Turlapati Freny Firoze Irani ⁽³⁾	he date of this Red Herring Acquisition cost	Prospectus: t per N 249.99 600.00 600.00 NA	umber of shares acquired 10 10 10 55,605

	9.	February 25, 2022	Ganesh Cherapuram Balasubramanian ⁽³⁾	NA	50
	10.	February 25, 2022	Bharadwaj Turlapati ⁽³⁾	NA	50
	11.	February 25, 2022	Ramesh Kunhikannan ⁽³⁾	NA	3,39,83,350
	12.	February 25, 2022	Savitha Ramesh ⁽³⁾	NA	16,500
	13.	February 25, 2022	RK Family Trust ⁽³⁾	NA	100
	14.	October 12, 2022	Freny Firoze Irani	366.15	409,668
	15.	October 12, 2022	Ganesh Cherapuram	366.11	136,554
	15.	000000112,2022	Balasubramanian	500.11	130,334
	16.	October 12, 2022	Bharadwaj Turlapati	389.72	70,548
	17.	October 12, 2022	Acacia Banyan Partners	555.85	1,439,237
	18.	October 14, 2022	Volrado Venture Partners Fund II	555.85	899,523
			by K.P. Rao & Co, Chartered Accountants		<i>。</i> ,,,,,,,,,,,,,,,,,,,,,,,,,,,,,,,,,,,,
	Notes:				
	1. Conversion price of	of preference shares into Equity Sha	ares is considered as purchase or acquisition of shares.		
	2. Transfer of shares	by Promoter, Selling shareholders	and other shareholders with special rights to other is no	t considered.	
			l acquisition price is mentioned as NA above.		
		age price at which the Equity Sh	ares were acquired by our Promoters and Selling S	hareholders in the one year pre-	eceding the date of this Red Herring
which the specified securities	Prospectus is:				
were acquired by our					
Promoters and Selling	Nom	e of the Promoter(s)	Normh en of Farrite Change a series d'an a	TT7 • 1 / 1	
	Ivaiii	e of the Promoter(s)	Number of Equity Shares acquired one y		price per Equity Share^ (in ₹)
Shareholders, in the last one		e of the Promoter(s)	preceding the date of this Red Herring Pros		price per Equity Share^ (in ₹)
0		e of the Promoter(s)			price per Equity Share^ (in ₹)
Shareholders, in the last one			preceding the date of this Red Herring Pros	spectus	
Shareholders, in the last one	Ramesh Kunhika		preceding the date of this Red Herring Pros	983,350	Nil ⁽¹⁾
Shareholders, in the last one	Ramesh Kunhika Savitha Ramesh		preceding the date of this Red Herring Pros	spectus 983,350 16,500	<u>Nil⁽¹⁾</u> Nil ⁽²⁾
Shareholders, in the last one	Ramesh Kunhika Savitha Ramesh RK Family Trust	nnan*	preceding the date of this Red Herring Pros	983,350	Nil ⁽¹⁾
Shareholders, in the last one	Ramesh Kunhika Savitha Ramesh RK Family Trust Investor Selling	nnan* Shareholder	preceding the date of this Red Herring Pros	spectus 283,350 16,500 100	Nil ⁽¹⁾ Nil ⁽²⁾ Nil ⁽³⁾
Shareholders, in the last one	Ramesh Kunhika Savitha Ramesh RK Family Trust Investor Selling Freny Firoze Iran	nnan* Shareholder	preceding the date of this Red Herring Pros	spectus 983,350 16,500	Nil ⁽¹⁾ Nil ⁽²⁾
Shareholders, in the last one	Ramesh Kunhika Savitha Ramesh RK Family Trust Investor Selling Freny Firoze Iran * Also Promoter Se	nnan* Shareholder i illing Shareholder.	preceding the date of this Red Herring Pros	spectus 283,350 16,500 100	Nil ⁽¹⁾ Nil ⁽²⁾ Nil ⁽³⁾
Shareholders, in the last one	Ramesh Kunhika Savitha Ramesh RK Family Trust Investor Selling Freny Firoze Iran * Also Promoter Se ^ As per the certific	nnan* Shareholder i elling Shareholder. vate dated November 1, 2022, issued	preceding the date of this Red Herring Pros 33,9 33,9 4,6 1 by K.P. Rao & Co, Chartered Accountants.	spectus 283,350 16,500 100	Nil ⁽¹⁾ Nil ⁽²⁾ Nil ⁽³⁾
Shareholders, in the last one	Ramesh Kunhika Savitha Ramesh RK Family Trust Investor Selling Freny Firoze Iran * Also Promoter Se ^ As per the certific (1) 33,983,350 Equit	nnan* Shareholder i Elling Shareholder. vate dated November 1, 2022, issued ty Shares were allotted to Ramesh K	preceding the date of this Red Herring Pros 33,9 33,9 4,6 1 by K.P. Rao & Co, Chartered Accountants. Cunhikannan pursuant to bonus issue in the ratio 5:1	spectus 283,350 16,500 100	Nil ⁽¹⁾ Nil ⁽²⁾ Nil ⁽³⁾
Shareholders, in the last one	Ramesh Kunhika Savitha Ramesh RK Family Trust Investor Selling Freny Firoze Iran * Also Promoter Se ^ As per the certific (1) 33,983,350 Equit (2) 16,500 Equity Sh	nnan* Shareholder i Elling Shareholder. vate dated November 1, 2022, issued ty Shares were allotted to Ramesh K mares were allotted to Savitha Rames	preceding the date of this Red Herring Pros 33,9 33,9 4,6 1 by K.P. Rao & Co, Chartered Accountants. Cunhikannan pursuant to bonus issue in the ratio 5:1 sh pursuant to bonus issue in the Ratio 5:1.	spectus 283,350 16,500 100	Nil ⁽¹⁾ Nil ⁽²⁾ Nil ⁽³⁾
Shareholders, in the last one	Ramesh Kunhika Savitha Ramesh RK Family Trust Investor Selling Freny Firoze Iran * Also Promoter Se ^ As per the certific (1) 33,983,350 Equit (2) 16,500 Equity Share	nnan* Shareholder i illing Shareholder. ate dated November 1, 2022, issued ty Shares were allotted to Ramesh K bares were allotted to Savitha Rames es were transferred to RK Family Tr	preceding the date of this Red Herring Pros 33,9 33,9 4,6 1 by K.P. Rao & Co, Chartered Accountants. Cunhikannan pursuant to bonus issue in the ratio 5:1 sh pursuant to bonus issue in the Ratio 5:1. ust from Ramesh Kunhikannan as a gift	spectus 283,350 16,500 100	Nil ⁽¹⁾ Nil ⁽²⁾ Nil ⁽³⁾
Shareholders, in the last one	Ramesh Kunhika Savitha Ramesh RK Family Trust Investor Selling Freny Firoze Iran * Also Promoter Se ^ As per the certific (1) 33,983,350 Equit (2) 16,500 Equity Share (4) Out of 4,609,161	nnan* Shareholder i illing Shareholder. ate dated November 1, 2022, issued ty Shares were allotted to Ramesh K ares were allotted to Savitha Rames es were transferred to RK Family Tr Equity Shares allotted to Freny Fir	preceding the date of this Red Herring Pros 33,9 33,9 4,6 by K.P. Rao & Co, Chartered Accountants. Cunhikannan pursuant to bonus issue in the ratio 5:1 sh pursuant to bonus issue in the Ratio 5:1. ust from Ramesh Kunhikannan as a gift toze Irani:	spectus 983,350 16,500 100 509,161 509,161	Nil ⁽¹⁾ Nil ⁽²⁾ Nil ⁽³⁾
Shareholders, in the last one	Ramesh Kunhika Savitha Ramesh RK Family Trust Investor Selling Freny Firoze Iran * Also Promoter Se ^ As per the certific (1) 33,983,350 Equit (2) 16,500 Equity Share (4) Out of 4,609,161 (i) 55,605 Eq	nnan* Shareholder i illing Shareholder. ate dated November 1, 2022, issued ty Shares were allotted to Ramesh K ares were allotted to Rawitha Rames es were transferred to RK Family Tr Equity Shares allotted to Freny Fir uity Shares were allotted pursuant t	preceding the date of this Red Herring Pros 33,9 33,9 4,6 1 by K.P. Rao & Co, Chartered Accountants. Cunhikannan pursuant to bonus issue in the ratio 5:1 sh pursuant to bonus issue in the Ratio 5:1. ust from Ramesh Kunhikannan as a gift	spectus 983,350 16,500 100 509,161 509,161 995,998 CCPS held	Nil ⁽¹⁾ Nil ⁽²⁾ Nil ⁽³⁾
Shareholders, in the last one	Ramesh Kunhika Savitha Ramesh RK Family Trust Investor Selling Freny Firoze Iran * Also Promoter Se ^ As per the certific (1) 33,983,350 Equit (2) 16,500 Equity Share (4) Out of 4,609,161 (1) 55,605 Eq (11) 69,508 Eq (11) 4,074,380	nnan* Shareholder i illing Shareholder. cate dated November 1, 2022, issued ty Shares were allotted to Ramesh K ares were allotted to Ramesh K ares were allotted to Ramesh K swere transferred to RK Family Tr Equity Shares allotted to Freny Fir uity Shares were allotted pursuant t ill Shares were allotted pursuant t Dequity Shares were allotted pursuant t	preceding the date of this Red Herring Pros 33,9 33,9 33,9 4,6 1 by K.P. Rao & Co, Chartered Accountants. Cunhikannan pursuant to bonus issue in the ratio 5:1 sh pursuant to bonus issue in the Ratio 5:1. ust from Ramesh Kunhikannan as a gift to ze Irani: o bonus issue in the ratio 11,121 Equity Shares for every o bonus issue in the ratio 17,377 Equity Shares for every int to bonus issue in the ratio of 5:1	spectus 283,350 16,500 100 509,161 509,161 509,161 509,161 509,161 509,161 509,161 509,161 509,161 500 500 500 500 500 500 500 50	Nil ⁽¹⁾ Nil ⁽²⁾ Nil ⁽³⁾ 32.54 ⁽⁴⁾
Shareholders, in the last one	Ramesh Kunhika Savitha Ramesh RK Family Trust Investor Selling Freny Firoze Iran * Also Promoter Se ^ As per the certific (1) 33,983,350 Equit (2) 16,500 Equity Share (4) Out of 4,609,161 (1) 55,605 Eq (11) 69,508 Eq (11) 4,074,380	nnan* Shareholder i illing Shareholder. cate dated November 1, 2022, issued ty Shares were allotted to Ramesh K ares were allotted to Ramesh K ares were allotted to Ramesh K swere transferred to RK Family Tr Equity Shares allotted to Freny Fir uity Shares were allotted pursuant t ill Shares were allotted pursuant t Dequity Shares were allotted pursuant t	preceding the date of this Red Herring Pros 33,9 33,9 4,6 by K.P. Rao & Co, Chartered Accountants. Cunhikannan pursuant to bonus issue in the ratio 5:1 sh pursuant to bonus issue in the Ratio 5:1. ust from Ramesh Kunhikannan as a gift toze Irani: o bonus issue in the ratio 11,121 Equity Shares for every o bonus issue in the ratio 17,377 Equity Shares for every	spectus 283,350 16,500 100 509,161 509,161 509,161 509,161 509,161 509,161 509,161 509,161 509,161 500 500 500 500 500 500 500 50	Nil ⁽¹⁾ Nil ⁽²⁾ Nil ⁽³⁾ 32.54 ⁽⁴⁾
Shareholders, in the last one	Ramesh Kunhika Savitha Ramesh RK Family Trust Investor Selling Freny Firoze Iran * Also Promoter Se ^ As per the certific (1) 33,983,350 Equit (2) 16,500 Equity Share (4) Out of 4,609,161 (1) 55,605 Eq (11) 69,508 Eq (11) 4,074,380	nnan* Shareholder i illing Shareholder. cate dated November 1, 2022, issued ty Shares were allotted to Ramesh K ares were allotted to Ramesh K ares were allotted to Ramesh K swere transferred to RK Family Tr Equity Shares allotted to Freny Fir uity Shares were allotted pursuant t ill Shares were allotted pursuant t Dequity Shares were allotted pursuant t	preceding the date of this Red Herring Pros 33,9 33,9 33,9 4,6 1 by K.P. Rao & Co, Chartered Accountants. Cunhikannan pursuant to bonus issue in the ratio 5:1 sh pursuant to bonus issue in the Ratio 5:1. ust from Ramesh Kunhikannan as a gift to ze Irani: o bonus issue in the ratio 11,121 Equity Shares for every o bonus issue in the ratio 17,377 Equity Shares for every int to bonus issue in the ratio of 5:1	spectus 283,350 16,500 100 509,161 509,161 509,161 509,161 509,161 509,161 509,161 509,161 509,161 500 500 500 500 500 500 500 50	Nil ⁽¹⁾ Nil ⁽²⁾ Nil ⁽³⁾ 32.54 ⁽⁴⁾
Shareholders, in the last one	Ramesh Kunhika Savitha Ramesh RK Family Trust Investor Selling Freny Firoze Iran * Also Promoter Se ^ As per the certific (1) 33,983,350 Equit (2) 16,500 Equity Share (4) Out of 4,609,161 (1) 55,605 Eq (11) 69,508 Eq (11) 4,074,380	nnan* Shareholder i illing Shareholder. cate dated November 1, 2022, issued ty Shares were allotted to Ramesh K ares were allotted to Ramesh K ares were allotted to Ramesh K swere transferred to RK Family Tr Equity Shares allotted to Freny Fir uity Shares were allotted pursuant t ill Shares were allotted pursuant t Dequity Shares were allotted pursuant t	preceding the date of this Red Herring Pros 33,9 33,9 33,9 4,6 1 by K.P. Rao & Co, Chartered Accountants. Cunhikannan pursuant to bonus issue in the ratio 5:1 sh pursuant to bonus issue in the Ratio 5:1. ust from Ramesh Kunhikannan as a gift to ze Irani: o bonus issue in the ratio 11,121 Equity Shares for every o bonus issue in the ratio 17,377 Equity Shares for every int to bonus issue in the ratio of 5:1	spectus 283,350 16,500 100 509,161 509,161 509,161 509,161 509,161 509,161 509,161 509,161 509,161 500 500 500 500 500 500 500 50	Nil ⁽¹⁾ Nil ⁽²⁾ Nil ⁽³⁾ 32.54 ⁽⁴⁾
Shareholders, in the last one	Ramesh Kunhika Savitha Ramesh RK Family Trust Investor Selling Freny Firoze Iran * Also Promoter Se ^ As per the certific (1) 33,983,350 Equit (2) 16,500 Equity Share (4) Out of 4,609,161 (1) 55,605 Eq (11) 69,508 Eq (11) 4,074,380	nnan* Shareholder i illing Shareholder. cate dated November 1, 2022, issued ty Shares were allotted to Ramesh K ares were allotted to Ramesh K ares were allotted to Ramesh K swere transferred to RK Family Tr Equity Shares allotted to Freny Fir uity Shares were allotted pursuant t ill Shares were allotted pursuant t Dequity Shares were allotted pursuant t	preceding the date of this Red Herring Pros 33,9 33,9 33,9 4,6 1 by K.P. Rao & Co, Chartered Accountants. Cunhikannan pursuant to bonus issue in the ratio 5:1 sh pursuant to bonus issue in the Ratio 5:1. ust from Ramesh Kunhikannan as a gift to ze Irani: o bonus issue in the ratio 11,121 Equity Shares for every o bonus issue in the ratio 17,377 Equity Shares for every int to bonus issue in the ratio of 5:1	spectus 283,350 16,500 100 509,161 509,161 509,161 509,161 509,161 509,161 509,161 509,161 509,161 500 500 500 500 500 500 500 50	Nil ⁽¹⁾ Nil ⁽²⁾ Nil ⁽³⁾ 32.54 ⁽⁴⁾

	 holding. Transfer of shares from Promoters Bonus equity shares are considered 	and Selling Shareholders to other 1 as acquisition	s is not	considered.		conversion, for ascertaining the period of
		nity Shares were acquired by the S	harehol	ders in the three years, one yea	r and eight	een months, preceding the date of this Red
one year and eighteen months preceding the date of	Period	Weighted average cost of acquisition (in ₹)**		Cap price is 'X' times the weighted Average Cost of Acquisitions**		Range of acquisition price: lowest price – highest price (in ₹)**
this Red Herring Prospectus	Last one year preceding the date of the Red Herring Prospectus	35.68		[•]		0.00*-619.07
	Last eighteen months preceding the date of the Red Herring Prospectus	36.77		[•]		0.00*-619.07
	Last three years preceding the date of the Red Herring Prospectus	42.48		[•]		0.00*-619.07
Average cost of acquisition of shares of our Promoters and	*Acquisition price of ₹ 0.00 per Equity Share **As per the certificate issued by K.P. Rao & The average cost of acquisition of Equity	Co., Chartered Accountants dated No	vember .	1, 2022		
the Selling Shareholders	Name of the Promoter(s)	Number of Equity Shares Held	Perce	entage of shareholding (%)	Average	cost of acquisition per Equity Share (in ₹)*
	Ramesh Kunhikannan	39,164,584		79.74		0.38
	Savitha Ramesh	19,800		0.04		0.25
	RK Family Trust	100		Negligible		-
	* As per the certificate issued by K.P. Rao & The average cost of acquisition of Equity Name of Selling Shareholder(s)		nolders		A. 11010-77	cost of acquisition per share (in ₹)*
			rero	(%)	Average	
	Ramesh Kunhikannan	39,164,584		79.74		0.38
	Freny Firoze Irani	5,298,924		10.79		73.94
	*As per the certificate issued by K.P. Rao & C	Co, Chartered Accountants dated Nove	mber 1,	2022		

Any issuance of Equity	Our Company has not issued any E	Equity Shares in the last one year	from the date of this Red Herring	Prospectus, for considerati	ion other than cash.						
Shares in the last one year for											
cash	However, our Company has allotted		_								
	Our Company has not undertaken a	any split/consolidation of its Equ	ity Shares in the last one year from	n the date of this Red Herri	ng Prospectus.						
Equity Shares in the last one year											
Size of the pre-IPO	Our Company, in consultation with	the BRLMS, has undertaken a	Pre-IPO Placement of 2,338,760 Ec	quity Shares at a price of ₹	555.85 per Equity Share (including a						
placement and allottees,			nillion. For further details, includin	ng the names of the allottee	es, see "Capital Structure – History of						
	Equity Share Capital" on page 103	y Share Capital" on page 103									
placement			4 1114 14 51								
			o the proposed allottees in the Pre-I	IPO Placement that the Of	fer may or may not be successful and						
Examplian from complying	the Equity Shares may or may not g		not made any application under Pa	agulation $300(1)(c)$ of the	SEBI ICDR Regulations for seeking						
with any provisions of			not made any application under Re		SEDITION Regulations for seeking						
securities laws, if any,		5 P									
granted by SEBI											
Details of key performance	The below table sets forth certain in	nformation relating to certain ke	y financial performance metrics as	on the date of this Red He	erring Prospectus:						
indicators (KPIs)					(₹ in million)						
	Particulars	Asofo	nd for the year and ad March 21		1						
		As of and for the year ended March 31, ended June 30, 2022									
	ratuculars	AS OF a	nu for the year ended March 51,		ended June 30, 2022						
		2020	2021	2022							
			• · · · ·	2022							
	Revenue from Operations	2020 3,682.38	2021 (₹ million, except 4,206.27	2022 percentages) 7,062.49	ended June 30, 2022 1,992.67						
	Revenue from Operations Gross Margins ⁽¹⁾	2020 3,682.38 34.37%	2021 (₹ million, except 4,206.27 31.98%	2022 percentages) 7,062.49 30.70%	ended June 30, 2022 1,992.67 29.48%						
	Revenue from Operations Gross Margins ⁽¹⁾ EBITDA ⁽²⁾	2020 3,682.38 34.37% 413.33	2021 (₹ million, except 4,206.27 31.98% 408.91	2022 percentages) 7,062.49 30.70% 936.71	ended June 30, 2022 1,992.67 29.48% 245.66						
	Revenue from Operations Gross Margins ⁽¹⁾ EBITDA ⁽²⁾ EBITDA Margin ⁽³⁾	2020 3,682.38 34.37% 413.33 11.22%	2021 (₹ million, except 4,206.27 31.98% 408.91 9.72%	2022 percentages) 7,062.49 30.70% 936.71 13.26%	ended June 30, 2022 1,992.67 29.48% 245.66 12.33%						
	Revenue from Operations Gross Margins ⁽¹⁾ EBITDA ⁽²⁾ EBITDA Margin ⁽³⁾ Restated Profit After Tax	2020 3,682.38 34.37% 413.33 11.22% 93.55	2021 (₹ million, except 4,206.27 31.98% 408.91 9.72% 97.33	2022 percentages) 7,062.49 30.70% 936.71 13.26% 416.75	ended June 30, 2022 1,992.67 29.48% 245.66 12.33% 100.46						
	Revenue from Operations Gross Margins ⁽¹⁾ EBITDA ⁽²⁾ EBITDA Margin ⁽³⁾ Restated Profit After Tax Restated Profit After Tax	2020 3,682.38 34.37% 413.33 11.22%	2021 (₹ million, except 4,206.27 31.98% 408.91 9.72%	2022 percentages) 7,062.49 30.70% 936.71 13.26%	ended June 30, 2022 1,992.67 29.48% 245.66 12.33%						
	Revenue from Operations Gross Margins ⁽¹⁾ EBITDA ⁽²⁾ EBITDA Margin ⁽³⁾ Restated Profit After Tax Restated Profit After Tax Margin ⁽⁴⁾	2020 3,682.38 34.37% 413.33 11.22% 93.55	2021 (₹ million, except 4,206.27 31.98% 408.91 9.72% 97.33	2022 percentages) 7,062.49 30.70% 936.71 13.26% 416.75	ended June 30, 2022 1,992.67 29.48% 245.66 12.33% 100.46						
	Revenue from Operations Gross Margins ⁽¹⁾ EBITDA ⁽²⁾ EBITDA Margin ⁽³⁾ Restated Profit After Tax Restated Profit After Tax Margin ⁽⁴⁾ Return on Equity ("ROE") ⁽⁵⁾ Return on Capital Employed	2020 3,682.38 34.37% 413.33 11.22% 93.55 2.54%	2021 (₹ million, except 4,206.27 31.98% 408.91 9.72% 97.33 2.31%	2022 percentages) 7,062.49 30.70% 936.71 13.26% 416.75 5.90%	ended June 30, 2022 1,992.67 29.48% 245.66 12.33% 100.46 5.04%						
	Revenue from Operations Gross Margins ⁽¹⁾ EBITDA ⁽²⁾ EBITDA Margin ⁽³⁾ Restated Profit After Tax Restated Profit After Tax Margin ⁽⁴⁾ Return on Equity ("ROE") ⁽⁵⁾ Return on Capital Employed ("ROCE") ⁽⁶⁾ Net Worth ⁽⁷⁾	2020 3,682.38 34.37% 413.33 11.22% 93.55 2.54% 10.51%	2021 (₹ million, except 4,206.27 31.98% 408.91 9.72% 97.33 2.31% 8.08% 1000000000000000000000000000000000000	2022 percentages) 7,062.49 30.70% 936.71 13.26% 416.75 5.90% 24.50%	ended June 30, 2022						
	Revenue from Operations Gross Margins ⁽¹⁾ EBITDA ⁽²⁾ EBITDA Margin ⁽³⁾ Restated Profit After Tax Restated Profit After Tax Restated Profit After Tax Return on Equity ("ROE") ⁽⁵⁾ Return on Capital Employed ("ROCE") ⁽⁶⁾ Net Worth ⁽⁷⁾ Asset Turnover Ratio ⁽⁸⁾	2020 3,682.38 34.37% 413.33 11.22% 93.55 2.54% 10.51% 14.42%	2021 (₹ million, except 4,206.27 31.98% 408.91 97.33 2.31% 8.08% 13.47% 1,365.10 3.68	2022 percentages) 7,062.49 30.70% 936.71 13.26% 416.75 5.90% 24.50% 24.44%	ended June 30, 2022						
	Revenue from Operations Gross Margins ⁽¹⁾ EBITDA ⁽²⁾ EBITDA Margin ⁽³⁾ Restated Profit After Tax Restated Profit After Tax Restated Profit After Tax Return on Equity ("ROE") ⁽⁵⁾ Return on Capital Employed ("ROCE") ⁽⁶⁾ Net Worth ⁽⁷⁾ Asset Turnover Ratio ⁽⁸⁾ Net Working Capital Days ⁽⁹⁾	2020 3,682.38 34.37% 413.33 11.22% 93.55 2.54% 10.51% 14.42% 957.58	2021 (₹ million, except 4,206.27 31.98% 408.91 97.33 2.31% 8.08% 13.47% 1,365.10	2022 percentages) 7,062.49 30.70% 936.71 13.26% 416.75 5.90% 24.50% 24.44% 2,018.18	ended June 30, 2022						
	Revenue from Operations Gross Margins ⁽¹⁾ EBITDA ⁽²⁾ EBITDA Margin ⁽³⁾ Restated Profit After Tax Restated Profit After Tax Restated Profit After Tax Return on Equity ("ROE") ⁽⁵⁾ Return on Capital Employed ("ROCE") ⁽⁶⁾ Net Worth ⁽⁷⁾ Asset Turnover Ratio ⁽⁸⁾ Net Working Capital Days ⁽⁹⁾ Debt to Equity Ratio ⁽¹⁰⁾	2020 3,682.38 34.37% 413.33 11.22% 93.55 2.54% 10.51% 14.42% 957.58 4.02	2021 (₹ million, except 4,206.27 31.98% 408.91 97.33 2.31% 8.08% 13.47% 1,365.10 3.68	2022 percentages) 7,062.49 30.70% 936.71 13.26% 416.75 5.90% 24.50% 24.44% 24.44% 2,018.18 4.79	ended June 30, 2022						
	Revenue from Operations Gross Margins ⁽¹⁾ EBITDA ⁽²⁾ EBITDA Margin ⁽³⁾ Restated Profit After Tax Restated Profit After Tax Restated Profit After Tax Return on Equity ("ROE") ⁽⁵⁾ Return on Capital Employed ("ROCE") ⁽⁶⁾ Net Worth ⁽⁷⁾ Asset Turnover Ratio ⁽⁸⁾ Net Working Capital Days ⁽⁹⁾	2020 3,682.38 34.37% 413.33 11.22% 93.55 2.54% 10.51% 14.42% 957.58 4.02 121	2021 (₹ million, except 4,206.27 31.98% 408.91 97.33 2.31% 8.08% 13.47% 1,365.10 3.68 117	2022 percentages) 7,062.49 30.70% 936.71 13.26% 416.75 5.90% 24.50% 24.50% 24.44% 2,018.18 4.79 98	ended June 30, 2022						

Details of revenue, total borrowings and PAT/Loss for all the Subsidiaries	 operations. (2) EBITDA is of (3) EBITDA mail (4) Restated Pri (5) ROE is calc as of the firs. (6) ROCE is calc alpha non-cul tax liabilitie (7) Net Worth i account, aften not include (8) Asset Turno (9) Net Working (10) Debt to Equi For further 	calculated d rgin is cald ofit After Tr ulated as r t day of the lculated as rrent borro ts), total cu is the aggre er deductin reserves cr ver Ratio is g Capital D ity Ratio is t details on	as profit before tax vulated as EBITDA ux Margin is calcu estated profit after e relevant period a EBIT divided by c wings plus current trent liabilities (ex gate value of the g the aggregate va eated out of revalu c calculated as rev ays is calculated a c calculated as tota h key performane	plus depreciation divided by reven- dated as restated tax less share og ind as of the last apital employed. borrowings. Tar coept current leas paid-up share ca- lue of the accum lation of assets, w enue from opera- as average invent l debt divided by ce indicators, s	n and amor nue from op profit after f profit / (lo. day of the ra EBIT is cal gible net wi the liabilities upital and a ulated losse write-back of tions divided tory days plu Net Worth.	tization expense pl erations. tax divided by rev ss) of minority inte elevant period. culated as restated orth is calculated a), intangible assets ll reserves created	us finance cost le enue from opera. rest divided by a l profit before ta: s total assets les. , intangible asset tout of the profit iture and miscell amalgamation, a cassets. ble days less ave ilated as non-cur pation" on page	ess finance in tions. twerage Net x plus finance ts under dev ts, securities aneous expe debenture re rage payabl trent borrow	ncome and other i Worth. Average N we cost. Total capi urrent liabilities (elopment, goodwa premium accour nditure not writte demption reserve e days.	ncome. Net Worth is calc ital employed is a except non-curr ill and right of u: and debit or c n off, as per the and foreign cur	ulated as av calculated as ent lease lial se asset. redit balanc restated bala	ed by revenue from erage of Net Worth stangible net worth ilities and deferred e of profit and loss unce sheet, but does ution reserve.
for all the Subsidiaries				As of and for	the year	ended March 3	,			_	•	ree months
		2020	1		2021			2022	1		ed June 30	
	Revenue	Profit	Total	Revenue	Profit	Total	Revenue	Profit	Total	Revenue	Profit	Total
	from operations	after tax	borrowings	from operations	after tax	borrowings	from operations	after tax	borrowings	from operations	after tax	borrowings
	-		Design & Manuf				operations	шл		operations	шл	
	112.66	7.45	20.00	317.63	33.14	23.99	334.98	21.20	43.40	69.57	1.38	42.77
	Kemsys Tec	hnologies	Private Limited			•	•		•	•		
	68.53	0.23	39.21	43.43	(19.53)	92.99	48.23	(23.77)	148.11	6.10	(15.34)	155.39
	Kaynes Emb		stems Private Li	mited			•					
	-	(4.78)	-	-	-	-	-	-	-	-	-	-
			Europe GMBH	1	1	ſ	1	1	1	1	1	
	8.98	(0.80)	3.71	16.01	5.09	-	15.37	3.11	-	3.97	3.68	-
	Kaynes Elec	tronics M	anufacturing Pri	vate Limited	1	1		1		T	1	
	-	-	-	-	-	-	-	-	-	-	-	-
Pie-chart for sources of revenue contribution	Set forth belo	ow is the p	ie-chart for reve	nue contributio	on amongst	our Company a	nd its Subsidia	ries, for the	e three months e	ended June 30,	2022:	



Note: Kaynes Embedded Systems Private Limited and Kaynes Electronics Manufacturing Private Limited had nil revenue contributions due to non-operation, for the three months ended June 30, 2022.

SECTION II – RISK FACTORS

An investment in equity shares involves a high degree of risk. Investors should carefully consider all the information in the Red Herring Prospectus, including the risks and uncertainties described below, before making an investment in the Equity Shares. The risks described below are not the only ones relevant to us or our Equity Shares, the industry in which we operate or to India and other jurisdictions we operate in. Additional risks and uncertainties, not currently known to us or that we currently do not deem material may also adversely affect our business, results of operations, cash flows and financial condition. If any of the following risks, or other risks that are not currently known or are not currently deemed material, actually occur, our business, results of operations, cash flows and financial condition could be adversely affected, the price of our Equity Shares could decline, and investors may lose all or part of their investment. To the extent the novel coronavirus ("COVID-19") pandemic adversely affects our business and financial results, it may also have the effect of heightening many of the other risks described in this section. In order to obtain a complete understanding of our Company and our business, prospective investors should read this section in conjunction with "Our Business", "Industry Overview", "Management's Discussion and Analysis of Financial Condition and Results of Operations" and "Financial Statements" on pages 196, 156, 356 and 280, respectively, as well as the other financial and statistical information contained in this Red Herring Prospectus. In making an investment decision, prospective investors must rely on their own examination of us and our business and the terms of the Offer including the merits and risks involved.

Prospective investors should consult their tax, financial and legal advisors about the particular consequences of investing in the Offer. Unless specified or quantified in the relevant risk factors below, we are unable to quantify the financial or other impact of any of the risks described in this section. Prospective investors should pay particular attention to the fact that our Company is incorporated under the laws of India and is subject to a legal and regulatory environment, which may differ in certain respects from that of other countries.

Some of the information in this section, including information with respect to our plans and strategies, contain forward-looking statements that involve risks and uncertainties. You should read "Forward-Looking Statements" on page 20 for a discussion of the risks and uncertainties related to those statements and also "Risk Factors", "Financial Information" and "Management's Discussion and Analysis of Financial Condition and Results of Operations" on pages 37, 280 and 356, respectively, for a discussion of certain factors that may affect our business, financial condition or results of operations. Our actual results may differ materially from those expressed in or implied by these forward-looking statements.

Unless otherwise indicated or the context otherwise requires, in this section, references to "the Company" or "our Company" are to Kaynes Technology India Limited on a standalone basis, and references to "the Group", "we", "us", "our", are to Kaynes Technology India Limited on a consolidated basis.

Unless otherwise indicated, industry and market data used in this section has been derived from industry publications, in particular, the report titled "Assessment of Electronics System Design & Manufacturing, Skill Development (ESDM) In India" dated October 21, 2022 (the "**F&S Report**"), prepared and issued by Frost & Sullivan (India) Private Limited appointed on November 16, 2021, and exclusively commissioned by and paid for by us in connection with the Offer. A copy of the F&S Report is available on the website of our Company at https://kaynestechnology.co.in/investors. There are no parts, data or information (which may be relevant for the proposed issue), that has been left out or changed in any manner. Unless otherwise indicated, financial, operational, industry and other related information derived from the F&S Report and included herein with respect to any particular year refers to such information for the relevant calendar year. Also see, "Certain Conventions, Presentation of Financial, Industry and Market Data and Currency of Presentation – Industry and Market Data" on page 16.

Internal Risk Factors

1. Our business is dependent on the sale of products of our customers. Our top 10 customers accounted for 53.61%, 46.03%, 51.02% and 62.81% of our revenue from operations in Fiscal 2020, 2021 and 2022, and the three months ended June 30, 2022, respectively. Revenue contribution from our top 1, top 5 and top 10 customers has fluctuated in the last three Fiscals. Further, there has been a decline in the proportion of new customers we have added in the last three Fiscals. In addition, we do not have firm commitment agreements with our customers. The loss of one or more such customers or a reduction in demand for their products could adversely affect our business, results of operations, financial condition and cash flows.

We have, through our experience in business operations, established long-term relationships with our customers across industries. We have a diversified customer base and we served 229 customers in 21 countries across three continents including countries such as the United Kingdom, United States, Saudi Arabia and Germany, as of June 30, 2022. The table below details our customers across various business verticals for the periods indicated:

Services			Fi	scal			Three mor	nths ended	
	202	0	20	21	20	22	June 30, 2022		
				Number	of customers				
	Domestic	Inter-	Domestic	Inter-	Domestic	Inter-	Domestic	Inter-	
		national		national		national		national	
OEM –	76	20	58	14	57	16	27	7	
Turnkey									
Solutions -									
Box Build									
OEM –	210	34	225	25	262	38	157	26	
Turnkey									
Solutions -									
Printed									
Circuit									
Board									
Assemblies									
ODM	16	2	15	2	20	2	7	0	
Product	7	2	8	2	10	4	6	5	
Engineering									
and IoT									
solutions									

Note: Customers are common across our business verticals.

Our customers span multiple sectors, ranging from electronics, to automotive, to healthcare, industrial and IoT. We have a balanced mix of domestic and international customers including certain Fortune 500 companies, multinational corporations and start-ups. Certain of our customers include companies such as Agappe Diagnostics Limited, Canyon Aero (*formerly* Cobham Aerospace Communications), Frauscher Sensor Technology India Private Limited, Hitachi Rail STS India Private Limited, India Japan Lighting Private Limited, Siemens Rail Automation Private Limited, Iskraemeco India Private Limited.

The table below sets forth details of revenues generated from our single largest customer, top 5 customers and our top 10 customers for the periods indicated.

				Fiscal			Three months ended June 30, 2022		
	2	2020	2	2021	20)22			
Customer	Amount (₹ million)	Percentage of Revenue from Operations (%)	Amount (₹ million)	Percentage of Revenue from Operations (%)	Amount (₹ million)	Percentage of Revenue from Operations (%)	Amount (₹ million)	Percentage of Revenue from Operations (%)	
Top 1	455.87	12.38%	498.69	11.86%	728.06	10.31%	279.20	14.01%	
Top 5	1,441.67	39.15%	1,349.41	32.08%	2,629.57	37.23%	888.74	44.60%	
Top 10	1,974.20	53.61%	1,936.20	46.03%	3,603.07	51.02%	1,251.52	62.81%	

Of the customers contributing 80.00% of our revenue from operations in the three months ended June 30, 2022, over 37.50% of our customers (by value) have been associated with us for over seven years and accounted for 31.45%, 33.95%, 30.17% and 27.66%, respectively, of our revenue from operations in Fiscal 2020, 2021, 2022 and in the three months ended June 30, 2022. For further information, see "*Our Business - Customers*" on page 224.

The deterioration of the financial condition or business prospects of these customers could result in a significant decrease in the revenues we derive from these customers. The reduction in the amount of business we obtain from our customers whether due to circumstances specific to such customer, such as pricing pressures, inability on our part to manufacture the products in a timely manner, not matching the quality and quantity standards expected from us by our customers or adverse market conditions affecting our supply chain or the economic environment generally, such as the COVID-19 pandemic, could have an adverse effect on our business, results of operations, financial condition and cash flows. Further, in the event of loss of one or more set of customers on whom we are dependent for our business, we cannot assure you that we may be able to offset such loss of business by entering into contracts with new customers or our existing customers.

We do not have firm commitment long-term supply agreements with our customers and instead rely on purchase orders and forecasts to govern the volume and other terms of our sales of products. Many of the purchase orders we receive from our customers specify a price per unit and delivery schedule, and the quantities to be delivered are determined closer to the date of delivery. However, such orders may be amended or cancelled prior to finalisation, and should such an amendment or cancellation take place, it may adversely impact our production schedules and inventories. Further, we do not typically have exclusivity arrangements with our customers. Consequently, there is no commitment on the part of the customers to continue to place new work orders with us and as a result, our sales from period to period may fluctuate significantly as a result of changes in our customers' vendor preferences and we may be unable to procure repeat orders from our customers. The short-term nature of our customers' commitments and the possibility of rapid changes in demand for their products affect our ability to accurately estimate their future requirements.

Cancellation by customers or delay or reduction in their orders or instances where anticipated orders fail to materialize can result in mismatch between our inventories of raw materials and of manufactured products, thereby increasing our costs relating to maintaining our inventory and reduction of our margins, which may adversely affect our profitability and liquidity. The table below sets forth certain details of our purchase orders for the periods indicated.

Purchase order cancellation	Fiscal 2020		Fiscal 2021		Fisca	1 2022	Three months ended June 30, 2022		
		Number		Number		Number		Number	
	Total	of	Total	of	Total	of	Total	of	
	Purchase	Purchase	Purchase	Purchase	Purchase	Purchase	Purchase	Purchase	
	Orders	Orders	Orders	Orders	Orders	Orders	Orders	Orders	
		Cancelled		Cancelled		Cancelled		Cancelled	
Number of Orders	27,967	1,887*	26,888	820*	31,807	475*	9,505	117*	

* Purchase orders cancelled and no subsequent order received within six months.

The table below sets forth details of our existing customers and new customers for the periods indicated:

Customers	Fiscal 2020	Fiscal 2021	Fiscal 2022	Three months ended June 30, 2022
			Customer Count	
New	99	96	113	53
Existing*	184	196	233	176
Total	283	292	346	229

*Existing customers refer to customers who are continuing customers from the previous period.

Further, we may not find any customers or purchasers for the surplus or excess capacity, in which case we would be forced to incur a loss. Further, our inability to find customers for surplus products may result in excessive inventories which may become obsolete and may be required to be written off in the future. While such instances have not occurred in the past, there can be no assurance that we will not face such instances in future.

Additionally, our customers have high and stringent standards for product quality and quantity as well as delivery schedules. Any failure to meet our customers' expectations could result in the cancellation or non-renewal of contracts or purchase orders. There are also a number of factors, other than our performance that could cause the loss of a customer. Customers may demand price reductions, set-off any payment obligations, require indemnification for themselves or their affiliates, or replace their existing products with alternative products, any of which may have an adverse effect on our business, financial condition, results of operations and future prospects.

2. Increasing competition in the electronics system design and manufacturing industry may create pressures of pricing and market share that may adversely affect our business, prospects, results of operations, cash flows and financial condition.

We operate in the ESDM industry, which is highly competitive.

As per the F&S Report, Key ESDM Companies in India are Bharat FIH, Dixon Technologies India Limited, Amber Enterprises India Limited, SFO Technologies Private Limited, Elin Electronics Limited, Syrma SGS Technology Limited, Avalon Technologies Private Limited, VVDN Technologies Private Limited and Sanmina – SCI Technology India Private Limited.

The following tables sets forth the comparative analysis of key listed ESDM Companies in India for certain parameters for the periods indicated.

Name of Key Listed		Revenues			EBITDA	•	EBITDA Margin (%) Fiscal			
ESDM Company		Fiscal			Fiscal					
	2020	2020	2021	2022	2020	2021	2022			
			(*	₹ million, e	except perc	entages)				
Kaynes Technology	3,682.38	4,206.27	7,062.49	413.33	408.91	936.71	11.22 %	9.72%	13.26%	
India Limited [#]										
Dixon Technologies	44,001.2	64,481.7	1,06,970.8	2,230.6	2,865.9	3,791.1	5.1%	4.4%	3.5%	
India Limited										
Amber Enterprises India	39,627.9	30,305.2	42,064.0	3,092.7	2,202.9	2,753.8	7.8%	7.3%	6.5%	
Limited										
Syrma SGS Technology	8,656.5	8,874.0	12,666.5	1,365.6	999.1	1,259.8	15.8%	11.3%	9.9%	
Limited										

EBIDTA is calculated for companies (other than our Company) as profit before exceptional items and tax plus finance cost and depreciation and amortization less other income.

(Source: F&S Report)

Information for our Company is based on the Restated Consolidated Financial Statements.

For further information on unlisted peer companies, see "Industry Overview – Comparative Analysis – Revenue, EBITDA and EBITDA %, India, Fiscal 2020 to Fiscal 2022" on page 192

	PAT (%)			Export Sales (%)			ROCE (%)		
Name of Key Listed ESDM Company	Fiscal			Fiscal			Fiscal		
	2020	2021	2022	2020	2021	2022	2020	2021	2022
Kaynes Technology India Limited [#]	2.54%	2.31%	5.90%	20.51%	25.64%	19.99	14.42%	13.47%	24.44%
Dixon Technologies India Limited	2.7%	2.5%	1.8%	0.1%	0.1%	0.1%	30.5%	27.4%	20.5%
Amber Enterprises India Limited	4.1%	2.7%	2.6%	0.9%	0.7%	0.8%	15.2%	8.0%	7.0%
Syrma SGS Technology Limited	10.6%	7.4%	6.0%	57.6%	53.3%	43.6%	23.1%	14.8%	15.3%

ROCE is calculated for companies (other than our Company) as EBIT divided by capital employed. EBIT is calculated as profit before exceptional items and tax plus finance cost. Total capital employed is calculated as non-current borrowings plus current borrowings and total equity.

(Source: F&S Report)

[#] Information for our Company is based on the Restated Consolidated Financial Statements.

For further information on unlisted peer companies, see "Industry Overview – Comparative Analysis – PAT, PAT% and Export Sales, India, Fiscal 2020 to Fiscal 2022" and "Industry Overview – Comparative Analysis – Assets, Debt and RoCE, India, Fiscal 2020 to Fiscal 2022" on page 191.

The following table sets forth the comparison of accounting ratios with listed industry peers:

Name of the company	Total income for Fiscal 2022 (₹ in million)	Face value per equity share (₹)	Closing price on October 27, 2022 (₹)	P/E	EPS (Basic) (₹)	EPS (Dilut ed) (₹)	Market Cap/Rev enue	EV/EBI TDA	ROE (%)	ROCE (%)	RoNW (%)	NAV (₹ per share)
Kaynes Technology India Limited	7,103.54	10	N.A.	N.A.	9.70	8.93	N.A.	N.A.	24.5	24.44	20.54	43.12
Syrma SGS Technology Limited	12,843.68	10	275.75	63.56	5.25	5.17	3.78	34.91	12.6	15.3	13.58	51.2
Dixon Technologies Limited	107,008.90	2	4,409.15	137.49	32.31	32.00	2.45	69.77	19.1	20.5	21.90	169.3
Amber Enterprises India Limited	42,396.30	10	2,039.35	61.72	32.41	32.41	1.62	26.72	6.3	7.0	6.42	526.2

Source for industry peer information included above:

i. Closing NSE price of these equity shares as on October 27, 2022 obtained from NSE website.

ii. All the financial information for listed industry peers mentioned above is on a consolidated basis (unless otherwise available only on standalone basis) and is sourced from the annual results of the company for the year ended March 31, 2022, except for Syrma SGS Technology Limited for which the information is on Proforma Condensed Combined Financial Information as disclosed in the prospectus dated August 19, 2022.

- *iii. P/E Ratio multiple figures for the peers are computed based on closing market capitalisation as on October 27, 2022 on NSE, divided by PAT for the Fiscal 2022.*
- *iv.* All the financial information for Kaynes Technology India Limited mentioned above is on a consolidated basis from the Restated Consolidated Financial Statements for the year ended March 31, 2022.

For further details on key performance indicators, see "Other Financial Information" beginning on page 352.

Our competition varies by market, geographic areas and type of products manufactured. As a result, to remain competitive in our markets, we must continuously strive to reduce our costs of production, transportation and distribution and improve our operating efficiencies. We compete with a variety of independent suppliers and distributors, as well as the in-house operations of certain OEMs. We compete primarily on the basis of product quality, technology, cost, delivery and service, as well as quality and depth of senior level relationships as well as the operating level relationships.

We may face competition from larger competitors with significant resources and which benefit from economies of scale and scope. If our competitors develop and implement methodologies that yield greater efficiency and productivity, they may be able to offer services and solutions similar to ours at lower prices without adversely affecting their profit margins. Even if our offerings address industry and customer needs, our competitors may be more successful at selling their services and solutions. If we are unable to provide our customers with superior services and solutions at competitive prices or successfully market those services to current and prospective customers, our business, results of operations and financial condition may suffer. We may face competition in countries where we currently operate, as well as in countries in which we expect to expand our operations and may have limited or no experience. We also expect additional competition from ESDM companies with operations in other countries and regions, such as China and Vietnam. Additionally, we believe that our ability to compete also depends in part on factors outside of our control, such as the price at which our competitors offer comparable services, and the extent of our competitors' responsiveness to their customers' needs.

Our inability to compete adequately and effectively may have a material adverse effect on our business prospects, financial condition and results of operations. We cannot assure that our Company will be able to successfully compete within this increasingly competitive industry.

3. We rely on the continued operations of our manufacturing facilities and any slowdown, shutdown or disruption in our manufacturing facilities may be caused by natural and other disasters causing unforeseen damages which may lead to disruptions in our business and operations could have an adverse effect on our business, results of operations, financial condition and cash flows.

We currently operate eight manufacturing facilities located at Parwanoo, Himachal Pradesh; Selaqui, Uttarakhand, Manesar, Haryana; Mysuru, Karnataka; Bengaluru, Karnataka; and Chennai, Tamil Nadu, one design facility located at Bengaluru, Karnataka, two service centres located at Kochi, Kerala and Navi Mumbai, Maharashtra and one packing and dispatch facility at Mysuru, Karnataka. For further information, see "*Our Business – Manufacturing Facilities*" on page 219. We provide services to our customers which are as follows: (i) OEM – Turnkey Solutions – Box Build; (ii) OEM – Turnkey Solutions – Printed Circuit Board Assemblies; (iii) ODM; and (iv) Product Engineering and IoT Solutions. While providing the products under the above services, we use different manufacturing processes such as surface mount technology and through hold technology.

The table below sets forth details of the revenue contribution from each of our facilities for the periods indicated:

Facility			Fis	scal			Three months ended			
	2	2020	2	2021	20	22	June 30, 2022			
	Amount	Percentage of	Amount	Percentage of		Percentage	Amount	Percentage of		
	(₹ million)	Revenue from	(₹ million)	Revenue from	(₹ million)	of Revenue	(₹ million)	Revenue from		
		Operations (%)		Operations (%)		from Operations		Operations (%)		
		(70)		(70)		(%)		(70)		
Mysuru, Karnataka – Unit	2,535.50	68.86%	2,808.81	66.78%	4,567.59	64.67%	1,191.05	59.77%		
I and Unit II										
Parwanoo, Himachal	211.37	5.74%	183.22	4.36%	288.22	4.08%	75.46	3.79%		
Pradesh										
Selaqui, Uttarakhand	13.37	0.36%	4.92	0.12%	5.71	0.08%	1.09	0.05%		
Bengaluru, Karnataka –	157.33	4.27%	88.55	2.11%	190.14	2.69%	26.90	1.35%		
Unit I										
Bengaluru, Karnataka –	-	0.00%	21.51	0.51%	50.56	0.72%	14.73	0.74%		
Unit II										
Chennai, Tamil Nadu	105.19	2.86%	159.64	3.80%	418.61	5.93%	142.18	7.13%		
Manesar, Haryana	580.70	15.77%	661.60	15.73%	1,190.89	16.86%	465.10	23.34%		

TotalRevenuefromOperationsfromFacilities	3,603.45	97.86%	3,928.25	93.39%	6,711.73	95.03%	1,916.51	96.18%
Less: Inter-Company and Inter-facility Revenues	(111.24)	(3.02)%	(99.05)	(2.36)%	(47.81)	(0.68)%	(3.48)	(0.17)%
NetRevenuefromOperationsfromFacilities	3,492.21	94.84%	3,829.20	91.03%	6,663.92	94.36%	1,913.03	96.00%
Add: Kaynes Technology Europe GMBH revenue from operations	8.98	0.24%	16.01	0.38%	15.37	0.22%	3.97	0.20%
Add: Kaynes International Design & Manufacturing Private Limited revenue from operations	112.66	3.06%	317.63	7.54%	334.98	4.74%	69.57	3.49%
Add: Kemsys Technologies Private Limited revenue from operations	68.53	1.86%	43.43	1.03%	48.23	0.68%	6.10	0.31%
Total Revenue from Operations	3,682.38	100.00%	4,206.27	100.00%	7,062.49	100.00%	1,992.67	100%

Our top 3 manufacturing facilities accounted for 81.53% of our revenue from operations in Fiscal 2022. Our business is dependent upon our ability to manage our manufacturing facilities since almost majority of our revenues are generated from these facilities, which are subject to various operating risks, including political instability, productivity of our workforce, compliance with regulatory requirements, difficulties with production costs and yields, product quality and those beyond our control, such as the breakdown and failure of equipment or industrial accidents, disruption in electrical power or water resources, severe weather conditions, natural disasters and an outbreak of infectious disease such as COVID-19. Any significant social, political or economic disruption or natural calamities or civil disruptions or changes in the policies of the state government could require us to incur significant capital expenditure, change our business strategy and may have a material effect on our business, results of operations, financial condition and cash flows. Also see " – *The current and continuing impact of the COVID-19 pandemic on our business and operations, including its impact on the ability or desire of customers to outsource manufacturing of their products, may have an adverse effect on our business, results of operations, financial condition and cash flows."* on page 64.

Our business requires individuals to work under potentially dangerous circumstances or with flammable materials. Despite compliance with requisite safety requirements and standards, our operations are subject to significant hazards, including:

- fire;
- mechanical failures and other operational problems;
- discharges or releases of hazardous substances, chemicals or gases; and
- other environmental risks.

Operating certain machinery and processes in our manufacturing facilities involve risk of accidents and personal injuries. While we employ safety procedures in the operation of our manufacturing facilities, these hazards can cause personal injury and loss of life, catastrophic damage or destruction of property and equipment as well as environmental damage, which could result in a suspension of operations and the imposition of civil or criminal liabilities. The loss or shutting down of our facilities could disrupt our business operations and adversely affect our results of operations, financial condition and reputation.

The following tables sets forth certain information relating to the installed capacity and capacity utilisation (on the basis of total installed capacity and actual production) of SMT components and PCB assemblies at our manufacturing facilities located at (i) Mysuru, Karnataka – Unit I and Mysuru, Karnataka – Unit II; (ii) Parwanoo, Himachal Pradesh; and (iii) Manesar, Haryana. The two facilities at Mysuru, Karnataka are used interchangeably for the placement/assembly of SMT components. Accordingly, the facility-wise data cannot be determined for individual capacity utilization calculations and have been clubbed for the purpose of determination of capacity utilization.

The installed and utilized capacity of our facilities located at: (i) Selaqui, Uttarakhand; (ii) Bengaluru, Karnataka – Unit I; (iii) Bengaluru, Karnataka – Unit II; and (iv) Chennai, Tamil Nadu cannot be specified as these facilities are engaged in ancillary assembly activities. Since these facilities are not involved in SMT component assembly and PCB assemblies, an estimate with respect to installed or utilised capacity cannot be specified. The capacity of the manufacturing operations varies significantly depending on products manufactured and hence an estimate of the installed / utilized capacity cannot be provided accurately. Further, our service centres and design and packaging facilities are not engaged in the core work.

SMT Components Placement/ Assembly

Facility			As of a	nd for the	financial ye	ar ended N	Aarch 31,			As of and	for the thre	e months
· ·		2020			2021			2022		ende	d June 30, 2	2022
	Installed	Actual	Utilisat	Installed	Actual	Utilisat	Installed	Actual	Utilisat	Installe	Actual	Utilisat
	Capacity	Produ		Capacity	Product	ion	Capacity	Product	ion	d	Product	ion
	(1)	ction	(%) ⁽²⁾	*(1)	ion	(%)* ⁽²⁾	*(1)	ion	(%)* ⁽²⁾	Capacit y ^{*(1)}	ion	(%)* ⁽²⁾
										SMT Cor Placer Asseml	nent/	
	(SN	ЛТ		(SI	МТ		(S)	МТ		Annum) (Million)		
	Comp			-	onents		Components					
	Place				ement/		Placement/ Assembly per					
	Assem	• •			bly per (Million)			(Million)				
	(Mil	~ /			(Minion)			(minon)				
Mysuru, Karnatak a – Unit I and	464.94	360.87	77.62%	458.26	377.78	82.44%	652.55	587.76	90.07%	240.12	175.90	73.25%
Unit II	72.64	20.00	12 1001	50.50	25.12	15.0004	72.64	26.02		10.14	0.41	17 1001
Parwano o, Himacha 1 Pradesh	72.64	30.80	42.40%	60.53	27.43	45.32%	72.64	26.82	36.92%	18.16	8.61	47.40%
Manesar, Haryana	178.40	100.76	56.48%	148.67	102.44	68.91%	196.24	184.01	93.76%	119.15	83.53	70.10%

PCB Assembly

Facility			As of	f and for th	e financial	year ended	March 31,	,			f and for th ths ended J	
		2020			2021			2022		2022		
	Installe d Capaci ty* ⁽¹⁾	Actual Product ion	Utilisat ion (%)* ⁽²⁾	Installed Capacity * ⁽¹⁾	Actual Product ion	Utilisat ion (%)* ⁽²⁾	Installed Capacity * ⁽¹⁾	Actual Product ion	Utilisation (%)* ⁽²⁾			
	per A	Assemblies Annum) illion)		per A	ssemblies nnum) llion)		(PCB Assemblies per Annum) (Million)			Insta lled Capa city*(1)	Actual Product ion	Utilisat ion (%)* ⁽²⁾
										Assen An	PCB iblies per inum) illion)	
Mysuru, Karnatak a – Unit I and Unit II	14.34	11.13	77.62%	29.24	24.10	82.44%	37.12	33.44	90.07%	10.37	7.59	73.25%
Parwano o, Himacha l Pradesh	1.75	0.74	42.40%	1.96	0.89	45.32%	3.21	1.19	36.92%	0.41	0.19	47.40%
Manesar, Haryana	3.00	1.69	56.48%	3.30	2.28	68.91%	4.94	4.64	93.76%	2.90	2.03	70.10%

*As certified by K. L. Arun, Independent Chartered Engineer, by certificate dated October 19, 2022. Notes:

⁽¹⁾ The information relating to the existing installed capacity of our manufacturing facilities as of dates indicated above are based on various assumptions and estimates that have been taken into account for calculation of the installed capacity. These assumptions and estimates include the standard capacity calculation practice of the component manufacturing industry after examining the calculations and explanations provided by our Company and the capacities and other ancillary equipment installed at the manufacturing facilities. ⁽²⁾ Capacity utilization has been calculated on the basis of actual production during the relevant period divided by the aggregate installed capacity of

⁽²⁾ Capacity utilization has been calculated on the basis of actual production during the relevant period divided by the aggregate installed capacity of relevant manufacturing plant as of at the end of the relevant period. In the case of capacity utilization for the period ending June 30, 2022, the capacity utilization has been calculated by dividing the actual production for the period with the proportionate installed capacity for the relevant period. ⁽³⁾ The assumptions and estimates taken specifically into account include the following:

a. Number of working hours per day taken at 22 hours per day; Number of working days per month taken at 25 days per month; and Number of months in a year taken at 12 months per year; and

b. The SMT machines have a rated capacity in terms of number of components placements per hour ("CPH") and based upon 3(a) above, the rated CPH for the year was determined for each of the machines in terms of total number of component placements in a year which is the rated theoretical

capacity for each machine.

c. Due to COVID-19 lock down, all facilities were operations only for 10 months out of 12 months. Accordingly, the effective Installed Capacity for Fiscal 2021 was 10/12th of the annual capacity for Fiscal 2021.

⁽⁴⁾ Actual production levels and utilization rates may vary significantly from the capacity information of our manufacturing facilities included in this Red Herring Prospectus and undue reliance should not be placed on such information.

We could also face claims and litigation, filed on behalf of persons alleging injury predominantly as a result of occupational exposure to hazards at our facilities. The outcome of which is difficult to assess or quantify, and the cost to defend such litigation can be significant. As a result, the costs to defend any action or the potential liability resulting from any such accident or death or arising out of any other litigation, and any negative publicity associated therewith, may have a negative effect on our business, financial condition, results of operations, cash flows and prospects.

An accident may result in personal injury to our employees or the labour deployed at our facilities, destruction of property or equipment, manufacturing or delivery delays, environmental damage, or may lead to suspension of our operations and/or imposition of liabilities and bring negative publicity to us. Any such accident may result in litigation, the outcome of which is difficult to assess or quantify, and the cost to defend such litigation can be significant. If these claims and lawsuits, individually or in the aggregate, are resolved against us, our business, results of operations and financial condition could be adversely affected.

In addition, we depend on our suppliers and other partners to provide the necessary equipment and services that we will need for our continuing operations. Our inability to continue to obtain equipment and enter into contracts with our suppliers in a timely manner, or at all, could adversely affect our business and results of operations. Any significant malfunction or breakdown of our machinery may entail significant repair and maintenance costs and cause delays in our operations. Our inability to effectively respond to any shutdown or slowdown and rectify any disruption, in a timely manner and at an acceptable cost, could lead to delays in the entire production cycle and an inability to comply with our customers' requirements and lead to loss of revenue to us and our customers.

4. We have had negative net operating cash flows in the past and may continue to have negative cash flows in the future. We had negative cash flows from operating activities of ₹ (71.13) million in the three months ended June 30, 2022. Any negative cash flows in the future would adversely affect our cash flow requirements, which may adversely affect our ability to operate our business and implement our growth plans, thereby affecting our financial condition.

Particulars	Fiscal 2020	Fiscal 2021	Fiscal 2022	Three months ended June 30, 2022
Net cash from / (used in) operating activities	452.47	277.30	211.09	(71.13)
Net cash used in investing activities	(99.26)	(240.84)	(445.27)	(70.13)
Net cash from/ (used in) financing activities	(354.13)	(13.39)	272.42	95.63

The following table sets forth certain information relating to our cash flows on a consolidated basis for the periods indicated.

We experienced negative cash flows in the three months ended June 30, 2022 on account of increase in working capital and fixed overheads such as employee and contract labour charges, power and fuel, and repair and maintenance, which may be expected to be amortised over the remaining period of this Fiscal 2022. Negative cash flows over extended periods, or significant negative cash flows in the short term, could materially impact our ability to operate our business and implement our growth plans. As a result, our cash flows, business, future financial performance and results of operations could be materially and adversely affected. While negative cash flows used in our operating activities in the three months ended June 30, 2022 did not have any material impact on our operations, there can be no assurance that negative cash flows used in our operating activities in future periods will not have an adverse impact on our operations. For further information, see "*Management's Discussion and Analysis of Financial Condition and Results of Operations – Cash Flows*" on page 383.

5. Our success depends upon our ability to formalize and operationalize effective business and growth strategy. Our inability to manage our business and growth strategy could have a material adverse effect on our business, financial condition and results of operations.

We have experienced significant growth over the past three years. The following table sets forth details of our EBITDA / EBTIDA Margin and restated profit after tax for the periods indicated:

Particulars	Fiscal 2020	Fiscal 2021	Fiscal 2022	Three months ended June 30, 2022
	(₹1	million, except percentag	ges)	
EBITDA ⁽¹⁾	413.33	408.91	936.71	245.66
EBITDA Margin ⁽²⁾	11.22%	9.72%	13.26%	12.33%
Restated Profit After Tax	93.55	97.33	416.75	100.46
Restated Profit After Tax Margin ⁽³⁾	2.54%	2.31%	5.90%	5.04%

Notes:

(1) EBITDA is calculated as profit before tax plus depreciation and amortization expense plus finance cost less finance income and other income.

(2) EBITDA margin is calculated as EBITDA divided by revenue from operations.

(3) Restated Profit After Tax Margin is calculated as restated profit after tax divided by revenue from operations.

Our revenue from operations increased by 67.90% from ₹ 4,206.27 million in Fiscal 2021 to ₹ 7,062.49 million in Fiscal 2022 primarily due to increase in sale of goods (net) by 71.53% from ₹ 3,983.64 million in Fiscal 2021 to ₹ 6,833.00 million in Fiscal 2022 resulting an increase in our restated profit after tax of ₹ 416.75 million in Fiscal 2022 compared to restated profit after tax for the year of ₹ 97.32 million in Fiscal 2021. We cannot assure you that our growth strategy will continue to be successful or that we will be able to continue to expand further, or at the same rate. Further, our Restated Profit After Tax Margin decreased from 2.54% in Fiscal 2020 to 2.31% in Fiscal 2021 on account of limited operations of our manufacturing facilities and increase in transportation and freight charges incurred for import of raw materials in Fiscal 2021 due to COVID-19. For further details, see – "Management's Discussion and Analysis of Financial Condition and Result of operations – Fiscal 2021 Compared to Fiscal 2020" on page 381.

The following table sets forth details of profit after tax margin for our Subsidiaries for the periods indicated:

Name of the Subsidiary	Fiscal 2020	Fiscal 2021	Fiscal 2022	Three months ended June 30, 2022
Subsidiary		(Profit Af	fter Tax Margin) ⁽¹⁾	50, 2022
Kaynes International	6.61%	10.43%	6.33%	2.00%
Design &				
Manufacturing Private				
Limited				
Kemsys Technologies	0.34%	(44.93)%	(49.28)%	(251.48)%
Private Limited				
Kaynes Embedded	-	-	-	-
Systems Private Limited				
Kaynes Technology	(9.29)%	32.62%	20.23%	9.07%
Europe GMBH				
Kaynes Electronics	-	-	-	-
Manufacturing Private				
Limited				

(1) Profit after tax margin is calculated as profit after tax divided by revenue from operations.

Further, for the comparative analysis of Key ESDM Companies in India on the parameter of profit margin, see –"-Increasing competition in the electronics system design and manufacturing industry may create pressures of pricing and market share that may adversely affect our business, prospects, results of operations, cash flows and financial condition" on page 39.

The success of our business will depend greatly on our ability to effectively implement our business and growth strategy. Our growth depends, amongst other factors, on increasing / expanding customer base across India and internationally, establishing new facilities, increasing manufacturing capacity, optimizing capacity utilization levels, increasing sales of our products and improving operational efficiency. Our ability to achieve growth will be subject to a range of factors, including, ability to identify trends and demands in the industry; competing with existing companies in our markets; continuing to exercise effective quality control; recognition of our brand in the new regions; hiring and training qualified personnel; and ability to transport our finished products efficiently. Many of these factors are beyond our control, such as, operating restrictions/ lockdown consequent to outbreak of infectious diseases, such as the COVID-19 pandemic, and there can be no assurance that we will succeed in implementing our strategy. We face increased risks when we enter new markets in India and in geographies outside India. We may find it more difficult to hire, train and retain qualified employees. In addition, we may have difficulty in finding reliable suppliers with adequate supplies of raw materials meeting our quality standards and distributors with efficient distribution networks. As a result, the products that we design and/ or manufacture

for our clients, in new markets may be more expensive to produce and/or distribute and may take longer to reach expected sales and profit levels than in our existing markets, which could affect the viability of these operations or our overall profitability.

Our ability to manage future growth will depend on our ability to continue to implement and improve operational, technological, financial and management information systems on a timely basis and to expand, train, motivate and manage our workforce. We cannot assure you that our personnel, systems, procedures and controls will be adequate to support our future growth. Failure to effectively manage our expansion may lead to increased costs and reduced profitability and may adversely affect our growth prospects. Our inability to manage our business and implement our growth strategy could have a material adverse effect on our business, financial condition and profitability.

6. We will not receive any proceeds from the Offer for Sale. The Selling Shareholders will receive the net proceeds from the Offer for Sale.

The Offer consists of a Fresh Issue and an Offer for Sale. The Selling Shareholders shall be entitled to the net proceeds from the Offer for Sale, which comprise proceeds from the Offer for Sale net of Offer expenses shared by the Selling Shareholders, and our Company will not receive any proceeds from the Offer for Sale. Other than the listing fees (which shall be borne by our Company), the Offer related expenses shall be shared amongst our Company and the Selling Shareholders in the proportion with the amount pertaining to Fresh Issue and Offer for Sale in the Offer. In case our Company withdraws the Offer in the future, the said expenses shall be shared between the Selling Shareholders and our Company in proportion with the respective amount proposed to be raised.

The Offer for Sale is [•] times of the Fresh Issue. Further, the below are certain details regarding the Selling Shareholders:

Name of the Selling	Selling		Average cost of acquisition per	Number of Equity Shares Offered	Post-offer equity share capital*		
Shareholder	No. of pre-Offer Equity Shares held	Percentage of the pre- Offer equity share capital (%)	Equity Share (in ₹)		No. of post- Offer Equity Shares held	Percentage of the post- Offer equity share capital (%)	
Ramesh Kunhikannan	39,164,584	79.74%	0.38	Up to 2,084,664 Equity Shares	[•]	[•]	
Freny Firoze Irani	5,298,924	10.79%	73.94	Up to 3,500,000 Equity Shares	[•]	[•]	

7. We may undertake acquisitions, investments, joint ventures or other strategic alliances, which may have a material adverse effect on our ability to manage our business, and such undertakings may be unsuccessful.

We have in the past and will continue to enter into joint ventures and/or strategic investments in India as well as geographies outside India. For example, in 2008 we incorporated our subsidiary, Kaynes Technology Europe GMBH in Germany which, *inter-alia*, provides onsite support and to our customers in Germany; and entered into an agreement with Mohlenhoff GMBH and Business Guardian in 2018 and incorporated our subsidiary, Kaynes International Design & Manufacturing Private Limited in India, which is, *inter-alia*, engaged in the business of exporting of mechanical, electrical, electromechanical, semi-conductor, and/or hybrid technology equipments. Further, pursuant to a joint venture agreement dated May 17, 2018 entered into between our Company and with Radha Madhav Inc., a company based in the United States and engaged in IT staffing, SAP implementation and consultation and product development, we have incorporated an entity, Kaynes Technology Inc., in the United States.

Further, certain of our Subsidiaries are not profit making. The table below sets forth certain information of our Subsidiaries for the periods indicated:

	As of and for the year ended March 31,									(in ₹ million) As of and for the three months			
2020 2021					202	2	ended June 30, 2022						
Revenue from operations	Profit after tax	Total borrowi ngs	Reven ue from operat ions	Profit after tax	Total borrowi ngs	Revenue from operatio ns	Profit after tax	Total borrowi ngs	Revenue from operations	Profit after tax	Total borrowing s		
Kaynes Intern	ational Des	ign & Manu	facturing	Private Lir	nited		•						
112.66	7.45	20.00	317.63	33.14	23.99	334.98	21.20	43.40	69.57	1.39	42.77		
Kemsys Techr	Kemsys Technologies Private Limited												
68.53	0.23	39.21	43.43	(19.53)	92.99	48.23	(23.77)	148.11	6.10	(15.34)	155.29		

Kaynes Embe	Kaynes Embedded Systems Private Limited										
-	(4.78)	-	-	-	-	-	-	-	-	-	-
Kaynes Techn	Kaynes Technologies Europe GMBH										
8.98	(0.80)	3.71	16.01	5.09	-	15.37	3.11	-	3.97	3.68	-
Kaynes Electr	Kaynes Electronics Manufacturing Private Limited										
-	-	-	-	-	-	-	-	-	-	-	-

Further, our Subsidiaries have contributed marginally to our revenue from operations during the last three Fiscal Years and in the three months ended June 30, 2022. See " - *Our Subsidiaries have contributed marginally to our revenue from operations during the Fiscal 2020, 2021 and 2022 and in the three months ended June 30, 2022*" on page 60.

These strategic investments and joint venture may expose us to new operational, regulatory, market and geographic risks as well as risks associated with additional capital requirements as well as other considerable risks, including:

- our inability to integrate new operations, personnel, products, services and technologies;
- the diversion of resources from our existing businesses;
- failure to comply with laws and regulations as well as industry or technical standards of the overseas markets into which we expand;
- our inability to generate sufficient revenues to offset the costs and expenses of such acquisitions or strategic investment; and
- potential loss of, or harm to employees or customer relationships.

Any of these events could disrupt our ability to manage our business, which in turn could have a material adverse effect on our financial condition and results of operations. While we have not encountered such instances in the past three Fiscals there can be no assurance that there we will not face such instances going forward. Such risks could also result in our failure to derive the intended benefits of the acquisitions, and we may be unable to recover our investment in such initiatives.

8. We intend to utilise a portion of the Net Proceeds towards funding the capital expenditure of our Subsidiary, Kaynes Electronics Manufacturing Private Limited ("KEMPL") and we cannot assure you that we will be able to derive the benefits from the proposed object.

Our Company proposes to utilise ₹ 1.493.00 million towards funding the capital expenditure of our wholly owned Subsidiary, Kaynes Electronics Manufacturing Private Limited ("KEMPL"), in order to set up a new manufacturing facility at Chamarajanagar, Karnataka, which is currently estimated to start commercial production / operations of by March 2024. The proposed investment by our Company will be undertaken to set -up a new manufacturing facility for carrying out Electronic Manufacturing Services. This will also allow us to better serve our existing customers, assist us in better addressing the business requirements of customers, and allow us to expand into new business verticals, in particular, to address the growing consumer electronics and smart meters. Our Company has experienced significant growth in the demand for its services, evidenced by the growth in order book of ₹ 22,662.64 million as of June 30, 2022 as against full year revenues of ₹ 7,062.49 million during the Fiscal 2022. Hence, the Company has to maintain adequate capacity to meet the growing demand. In order to provide focussed services to our customers, the Company has set-up a new Subsidiary and proposes to invest in the Subsidiary towards setting of a new production capacity. Our Company believes that setting up the new facility would enable focussed services to certain customers / industry verticals, provide operational ease and hence be beneficial for our Company and its shareholders. For details, see "Risk Factors - Our proposed capacity expansion plans relating to our manufacturing facilities are subject to the risk of unanticipated delays in implementation and cost overruns. Further, the installed capacities at our manufacturing facilities were not fully utilised in Fiscal 2020, 2021 and 2022 and in the three months ended June 30, 2022" on page 50. The land on which the new facility, with a total built-up area measuring 200,000 sq ft., will be set up is located at Plot no. 27 at Badanguppe Kellamballi Industrial Area in SY No. 388, 387, 118, 241 & 517 of Kellamballi Village, Kasaba hobli, Chamarajanagar Taluka, Chamarajanagar district -571313, Karnataka, India. This property, measuring 7 acres, was originally allotted to our Company by Karnataka Industrial Area Development Board ("KIADB") which was funded through our internal accruals. Our Company has now applied to KIADB for transfer of this lease to KEMPL for setting up the new facility and has also entered into a memorandum of understanding dated October 13, 2022 with KEMPL in case the transfer process is delayed. For details, see "History and Certain Corporate Matters - Other material agreements" and "Objects of the Offer" on pages 247 and 120.

The table sets forth the capital expenditure incurred by the Company and its Subsidiaries

(Value in ₹ in Million)		,	As of June 30,	
	2020	2021	2022	2022
Kaynes Technology India Limited	248.68	486.02	586.05	70.43
Kaynes International Design & Manufacturing Private Limited	-	0.69	0.09	0.01

(Value in 7 in Million)	As of March 31,				
(Value in ₹ in Million)	2020	2021	2022	2022	
Kemsys Technologies Private Limited	26.55	55.41	47.24	10.66	
Kaynes Technology Europe GMBH	-	0.00	0.06	-	
Kaynes Embedded Systems Private Limited	-	-	-	-	
Total capital expenditure	275.23	542.12	633.44	81.10	

Further, since KEMPL was incorporated on March 30, 2022, KEMPL has not generated any revenue from operations during the Fiscal 2020, 2021 and 2022 and in the three months ended June 30, 2022. We have procured a detailed project report dated October 15, 2022, prepared for PCB, Electronics System & Design Services Space for our Company and issued by Resurgent India Limited, an independent consultant ("DPR"), for the proposed object of the Offer, which is based on certain estimates and assumptions. Our Company has also relied on management estimates. These estimates are dependent on current conditions and are subject to change in light of changes in external circumstances, costs, other financial conditions or business strategies and the passage of time. We cannot assure that we will be able to derive the benefits from the proposed object, or derive the synergies of the proposed project with existing business and operations of the Company. Our management will have broad discretion to use the Net Proceeds and the Company will be relying on the judgment of our management regarding the application of these Net Proceeds. Subject to applicable laws, we may have to revise our funding requirements, including increasing or decreasing expenditure for expansion programme on account of a variety of factors. Our capital expenditure plans are subject to potential uncertainties including cost overruns or delays. Problems that could adversely affect our expansion plans include increased costs of equipment or machineries, inadequate performance of the equipment and machineries installed, delays in completion of building and enhancements, defects in design or construction, the possibility of unanticipated future regulatory restrictions, labour shortages, delays in receiving governmental and other approvals, unforeseen taxes and duties, interest and finance charges, environment and ecology costs and other external factors which may not be within the control of our Company. There can be no assurance that the proposed expansion will be completed as planned or on schedule, and if they are not completed in a timely manner, or at all, our budgeted costs may be insufficient to meet our proposed capital expenditure requirements. If our actual capital expenditures significantly exceed our budgets, or even if our budgets were sufficient to cover these projects, we may not be able to achieve the intended economic benefits of this expansion, which in turn may materially and adversely affect our financial condition, results of operations, cash flows, and prospects. There can be no assurance that we will be able to complete the aforementioned expansion in accordance with the proposed schedule of implementation and any delay could have an adverse impact on our growth, prospects, cash flows and financial condition.

With respect to the utilities, equipment and machinery, construction and other expenses, we have not entered into definitive agreements with any of these vendors and there can be no assurance that the same vendors would be engaged to eventually supply the equipment and machinery and other items or at the same costs. Further, the costs of such equipment and machinery may escalate or vary based on external factors which may not be in our control. Additionally, in the event of any delay in placement of such orders, the proposed schedule of implementation and deployment of the Net Proceeds may be extended or may vary accordingly. The actual costs of such plant and machinery may be subject to change due to factors beyond our control. Further, any deviation on the costs provided in the quotations will be subject to applicable law. However, we may have to revise our funding requirements and deployment on account of a variety of factors such as our business and financial condition and market conditions, business and strategy, competition, negotiation with vendors, variation in cost estimates on account of factors, including changes in design or configuration agreed and other external factors such as any changes in the business environment and interest or exchange rate fluctuations, which may not be within our control. We cannot assure you that we will be able to obtain the approvals from the regulatory authorities in a timely manner or at all and any delays in getting the required approvals could give rise to cost overruns and delays in our implementation schedules. Further, there could be delays in setting up proposed facility through KEMPL, as a result of, among other things, contractors' failing to perform, unforeseen engineering problems, disputes with workers, or force majeure events or other factors beyond control of the Company, any of which could give rise to cost overruns and delays in our implementation schedule. If the proposed project is subject to time and/or cost overruns, it could have an adverse effect on our business, results of operations, financial condition and growth prospects. We cannot assure you that we will be able to undertake such capital expenditure within the cost indicated by such quotations or that there will not be cost escalations. For further information, see "Objects of the Offer - Details of the Objects of the Net Proceeds" on page 122.

9. Improper storage, processing and handling of materials and products may cause damage to our inventory. As of March 31, 2020, 2021 and 2022, and as of June 30, 2022, our inventory write-off was ₹ 3.29 million, ₹ 12.10 million, ₹ nil and ₹ nil, respectively. Write-off our damaged inventory could have an adverse effect on our business, results of operations and cash flows.

Our inventory primarily consists of materials and components used in our manufacturing operations, and finished products. Our materials, manufacturing processes and finished products are susceptible to damage or contamination if not appropriately stored, handled and processed, which may affect the quality of the finished product.

The table sets forth the details of components manufactured and the nature of damage that can occur:

Type of Components	Nature of Damage					
Electronic components	Lead tarnish possibilities					
Active electronic components	These components are sensitive to Electro-Static Discharge damages					
MSDS components	These components are sensitive to moisture damages					
Other mechanical components	Possible mechanical damages					

The table below sets for details of our inventory written-off for the dates indicated:

		As of March 31,					
Inventory write-off	2020	2021	2022				
	(₹ million)						
Inventory							
- Raw Materials	-	1.16	-	-			
- Work-in-Progress	2.55	6.39	-	-			
- Finished Goods	0.74	4.55	-	-			
Total	3.29	12.10	-	-			

The table below sets details of our inventory written-off as percentage of our Profit after Tax:

Fiscal/Period	Inventory written off (₹ million)	Percentage of profit after tax
Fiscal 2020	3.29	3.52%
Fiscal 2021	12.10	12.43%
Fiscal 2022	-	-
For the three months ended June 30, 2022	-	-

In the event such damage or contamination is detected at the manufacturing facility during quality checks, we may have to suspend manufacturing activities, and lower capacity utilizations, which could materially and adversely affect our business prospects and financial performance. In the past, although we have not faced any damage or contamination, however, we cannot assure you that we will not face any such damage or contamination in future. Further, improper storage may also result in higher than usual damage to our inventory due to adverse weather conditions or longer than usual storage periods, which may also require us to incur additional expenses in replacing that portion of the inventory and/ or incur additional expenses in maintenance and improvement of our storage infrastructure, which may adversely affect our profit margin.

10. We rely on the constant supply of semiconductors from overseas market for manufacturing of our products. The imported raw materials accounted for 64.46% of our total purchases of raw materials in Fiscal 2022. Any shortage or issues in timely availability of semiconductors or any particular semiconductor components required for the manufacturing of our products or fluctuations in the exchange rate between the Rupee and other currencies, could affect our business, financial condition, results of operations and prospects.

We rely on the constant supply of semiconductors from overseas market for manufacturing our products. The imported raw materials accounted for 64.46% of our total purchases of raw materials in Fiscal 2022. The availability of semiconductors is dependent on the global supply chain and shortages of semiconductors can be caused by, among other things, variations in the supply of semiconductor material, import duties, currency exchange rates, natural disasters, changing economic conditions, or other geographic and political events. For instance, the shortage of labour, local restrictions impacting the transport and logistics arising due to COVID-19 contributed to a bottleneck in supply for the semiconductor industry which is expected to continue in near future. Further, the majority of semiconductor demand is now fulfilled by imports from the United States, Japan, and Taiwan (*Source: F&S Report*) and any potential conflict between China and Taiwan may result in disruption in the supply chain of semiconductors and lead to shortages of the same. While we have not experienced any significant shortage of semiconductors in the last three Fiscals, we cannot assure timely availability of semiconductors or any particular semiconductor components required for the manufacturing of our products to meet the purchase orders from our customers and any shortage in the supply for semiconductors, could affect our business, financial condition, results of operations and prospect

11. Our Company, Subsidiaries, Promoters and Directors are or may be involved in certain legal and regulatory proceedings. Any adverse decision in such proceedings may have a material adverse effect on our business, financial condition, cash flows and results of operations.

There are outstanding legal and regulatory proceedings involving our Company, Subsidiaries, Promoters and Directors which are pending at different levels of adjudication before various courts, tribunals and other authorities. Such proceedings could divert the management's time and attention and consume financial resources in their defence or prosecution. The amounts claimed in these proceedings have been disclosed to the extent that such amounts are ascertainable and quantifiable and include amounts claimed jointly and severally, as applicable. Any unfavourable decision in connection with such proceedings, individually or in the aggregate, could adversely affect our reputation, business, financial condition and results of operations. The summary of such outstanding material legal and regulatory proceedings and its aggregate amount involved as on the date of this Red Herring Prospectus is set out below:

Name of Entity	Number of Criminal Proceedings	Number of Tax Proceedings	Number of Statutory or Regulatory Proceedings	Number of Disciplinary actions by the SEBI or Stock Exchanges against our Promoters	Number of Material Civil Litigations	Aggregate amount involved (₹ million)*
Company						
Against our Company	Nil	17	Nil	Nil	Nil	76.35
By our Company	Nil	Nil	Nil	Nil	Nil	Nil
Subsidiaries		1 1				I
By Subsidiaries	Nil	Nil	Nil	Nil	Nil	Nil
Against Subsidiary	Nil	2	Nil	Nil	Nil	0.58
Directors (Other than Promoters)						
By our Directors	Nil	Nil	Nil	Nil	Nil	Nil
Against the Directors	Nil	Nil	Nil	Nil	Nil	Nil
Promoters						
By our Promoters	Nil	Nil	Nil	Nil	Nil	Nil
Against Our Promoters	Nil	Nil	Nil	Nil	Nil	Nil

* To the extent quantifiable

For details, see "- We have certain contingent liabilities, which, if they materialize, may affect our results of operations, financial condition and cash flows" on page 61.

As on the date of this Red Herring Prospectus, there are no litigations involving our Group Companies which has a material impact on our Company.

We cannot assure you that any of these matters will be settled in favour of our Company, Subsidiaries, Promoters or Directors, respectively, or that no additional liability will arise out of these proceedings. An adverse outcome in any of these proceedings may have an adverse effect on our business, financial position, prospects, results of operations and our reputation. For further information, see "*Outstanding Litigation and Material Developments*" on page 395.

12. Our proposed capacity expansion plans relating to our manufacturing facilities are subject to the risk of unanticipated delays in implementation and cost overruns. Further, the installed capacities at our manufacturing facilities were not fully utilised in Fiscal 2020, 2021 and 2022 and in the three months ended June 30, 2022

Based on the expected potential growth in the global electronics system design and manufacturing services market and the increase in demand for our products in the recent years, we anticipate an increase in the production capacity. In order to support our growth strategy across India, we intend to set up an additional manufacturing facility at Chamarajanagar, Karnataka and undertake significant expansion at our current facility at Mysuru, Karnataka – Unit - I and near our existing facility at Manesar, Haryana. For further information, see – "*Our Business – Strategies – Expand manufacturing capacity at our existing facilities and set-up additional strategically located facilities*" on page 209. Our Company has experienced significant growth in the demand for its services, evidenced by the growth in order book of ₹ 22,662.64 million as of June 30, 2022 as against full year revenues of ₹ 7,062.49 million during the fiscal 2022. Hence, the Company has to maintain adequate capacity to meet the growing demand. In order to provide focussed services to our customers, the Company has proposed to expand certain of its existing facilities. Our Company believes that expansion of current facilities would be beneficial for our Company and its shareholders.

The following table sets forth further information relating to our proposed manufacturing facilities.

Locations	Verticals	Area (sq. ft.)	Proposed Capacity (PCB Assemblies per annum)*			
Mysuru, Karnataka – Unit I	Defence, Railways, Medical and Industrial	98,243	13.74 million			
Manesar, Haryana	Automotive and Industrial	88,000	7.74 million			
Chamarajnagar, Karnataka	Consumer electronics and Smart Meters	200,000	12.55 million			
	Total Additional Capacity					

*As certified by K. L. Arun, Independent Chartered Engineer, by certificate dated October 19, 2022.

As we continue our growth by constructing new manufacturing facilities, we may encounter regulatory, personnel and other difficulties that may increase our expenses, which could delay our plans or impair our ability to become profitable in these areas. Problems that could adversely affect our expansion plans include labour shortages, issues with procurement of equipment or machinery, increased costs of equipment or manpower, inadequate performance of the equipment and machinery installed in our manufacturing facilities, delays in completion, defects in design or construction of our future manufacturing facilities, the possibility of unanticipated future regulatory restrictions, delays in receiving governmental, statutory and other regulatory approvals, incremental pre-operating expenses, taxes and duties, interest and finance charges, working capital margin, environment and ecology costs and other external factors which may not be within the control of our management. There can be no assurance that the proposed capacity additions and expansions will be completed as planned or on schedule, and if they are not completed in a timely manner, or at all, our budgeted costs and investments may be insufficient to meet our proposed capital expenditure requirements. Further, the estimated schedule completion dates are based on estimates and we cannot assure you that such proposed manufacturing facilities will start production on schedule. If our actual capital expenditures significantly exceed our budgets, or even if our budgets were sufficient to cover these projects, we may not be able to achieve the intended economic benefits of these projects, which in turn may materially and adversely affect our financial condition, results of operations, cash flows, and prospects. Although we have not experienced any cost overruns in the past, we cannot assure you that we will not experience cost overruns in relation to our proposed manufacturing facilities in the future. There can be no assurance that such plans will be successfully implemented or completed or that if completed, they will result in the anticipated growth in our revenues or improvement in the results of operations we anticipate from the implementation of such initiatives. In addition, the installed capacities at our manufacturing facilities were not fully utilised in Fiscal 2020, 2021 and 2022, and in the three months ended June 30, 2022. For further information, see "Our Business - Aggregate Installed Capacity and Capacity Utilization" on page 221. We cannot assure you that we will be able to completely utilize, in part or full, the proposed expansion of the installed capacities of our manufacturing facilities. Our projected requirements for infrastructure investments may also vary from actual levels if anticipated sales growth does not materialize or varies significantly from our projections. Such investments are generally long term in nature and it is possible that investments may not generate the returns we expect. Significant changes from our expected returns on manufacturing facility equipment, technology support systems and supply chain infrastructure investments could have an adverse effect our results of operations, cash flows and financial condition.

13. We have issued Equity Shares during the preceding 12 months at prices that may be lower than the Offer Price.

We have, in the 12 months preceding the filing of this Red Herring Prospectus, issued Equity Shares at prices that may be lower than the Offer Price. The price at which Equity Shares have been issued by our Company in the preceding 12 months is not indicative of the price at which they will be issued or traded. See "*Capital Structure – Notes to the Capital Structure – Issue of Shares at a price lower than the Offer Price in preceding one year from date of the Red Herring Prospectus*" on page 108. The price at which our Company has issued the Equity Shares in the past is not indicative of the price at which they will be issued the Equity Shares in the past is not indicative of the price at which they will be issued the Equity Shares in the past is not indicative of the price at which they will be issued or traded.

Date of allotment	t	Number of Equity Shares allotted	Face value per Equity Share (₹)	Issue price per Equity Share (₹)	Nature of Consideration	Nature of allotment
October 2021	22,	10	10	600	Cash	Private Placement
December 2021	25,	10	10	600	Cash	Private Placement

Date of allotment	t	Number of Equity Shares allotted	Face value per Equity Share (₹)	Issue price per Equity Share (₹)	Nature of Consideration	Nature of allotment
December 2021	27,	332,415	10	Not Applicable	Cash (₹ 250 paid for each CCPS at the time of subscription)	Allotment pursuant to conversion of 479,990 CCPS
December 2021	27,	435,451	10	Not Applicable	Cash (₹ 250 paid for each CCPS Series A the time of subscription)	Allotment pursuant to conversion of 600,000 CCPS Series A
October 2022	12,	409,668	10	Not Applicable	Cash (₹ 600 paid for each CCPS Series B the time of subscription)	Allotment pursuant to conversion of 2,50,000 CCPS Series B
October 2022	12,	136,554	10	Not Applicable	Cash (₹ 600 paid for each CCPS Series B the time of subscription)	Allotment pursuant to conversion of 83,323 CCPS Series B
October 2022	12,	70,548	10	Not Applicable	Cash (₹ 600 paid for each CCPS Series C the time of subscription)	Allotment pursuant to conversion of 45,823 CCPS Series C
October 2022	12,	1,439,237	10	555.85	Cash	Private placement (Pre-IPO Placement)
October 2022	14,	899,523	10	555.85	Cash	Private placement (Pre-IPO Placement)

14. We may be liable to pay a prepayment penalty of up to 2% in each of the proposed loans that we intend to repay / prepay, in full or in part, as part of the Objects of the Offer.

Our Company proposes to utilise an estimated amount of ₹1,300.00 million from the Net Proceeds towards full or partial repayment or pre-payment of certain borrowings availed by our Company. Our Company may avail further loans and/or draw down further funds under existing loans from time to time.

The following table provides the details of borrowings availed by our Company as of August 31, 2022, which we have identified to repay or prepay, in full or in part, from the Net Proceeds:

S. No	Name of the Lender/ Trustee	Nature of borrowin gs	Purpose*	Amount sanctioned as on August 31, 2022* (₹ in million)	Principal amount outstanding as on August 31, 2022 (₹ in million)*	Repayme nt Date / Schedule/ Tenor	Interest Rate (% p.a.)	Pre- payment conditions/ penalty	Original sanction letter	Latest renewal of sanction letter
1.	Canara Bank	Cash Credit	Working Capital	360.00	357.77	Revolving Credit	1 Year MCLR (7.25%) + 3.70% EFR@ 10.95%	2% prepayment (loans prepaid from Company's own sources will not attract penalty)	December 1, 2008	December 22, 2021
2.	Canara Bank	Packing Credit	Working Capital	100.00	100.01 ⁽¹⁾	Revolving Credit	1 Year MCLR (7.25%) + 0.75% EFR@8% LIBOR+200 BPS (for PCFC)	2% prepayment (loans prepaid from Company's own sources will not attract penalty)	December 1, 2008	December 22, 2021
3.	Canara Bank	Customer Bill Discounti ng	Working Capital	100.00	100.00	Revolving Credit	1 Year MCLR (7.25%) + 3.70% EFR @ 10.95%	2% prepayment (loans prepaid from Company's own sources	March 14, 2019	December 22, 2021

								will not attract penalty)		
4.	Canara Bank	Covid Term Loan	To meet the fund exigencies arising due to the COVID- 19	112.00	98.42	60 Months	1 Year MCLR (7.35%) + 0.60% subject to max of 9.25% EFR @ 7.95%	2% prepayment (loans prepaid from Company's own sources will not attract penalty)	February 12, 2021	Not applicable
5.	Canara Bank	Covid Term Loan	To meet the working capital requireme nts of the Company under ECLGS 2.0 Ext	45.00	45.10 ⁽¹⁾	72 Months	1 Year MCLR (7.25%) + 0.60% subject to max of 9.25% EFR@7.85 %	2% prepayment (loans prepaid from Company's own sources will not attract penalty)	December 22, 2021	Not applicable
6.	State Bank of India	Cash Credit	Working Capital	170.00	159.94	Revolving Credit	6M MCLR (6.95%) + 4% EFR@10.95 %	2% prepayment	February 5, 2020	February 8, 2022
7.	State Bank of India	Covid Term Loan	Working Capital to meet the fund exigencies due to Covid-19	33.40	30.38	60 Months	% 6M MCLR (6.95%) + 1% EFR @7.95 %	2% prepayment	April 23, 2021	Not applicable
8.	State Bank of India	Covid Term Loan	Working Capital to meet the fund exigencies under ECLGS 2.0 Ext Scheme	16.80	16.80	72 Months	6M MCLR (6.95%) + 1% EFR@7.95 %	2% prepayment	February 8, 2022	Not applicable
9.	Infrastruct ure Leasing & Financial Services Limited (Vistra ITCL (India) Limited as trustee)	Non- Convertibl e Debenture s	To extend the working capital support to the company	170.00	22.31^	56 Months repayable quarterly	16%	No specific clause as per the agreement and sanction.	July 12, 2018	Not applicable
10.	HDFC Bank Limited	Cash credit	To take over the Saraswat Co- Operative Bank	900.00	360.07	Revolving Credit	8.75% linked to 3 months MCLR	No specific clause as per the agreement and sanction.	June 18, 2022	Not Applicabl e
11.	HDFC Bank Limited	Working Capital Demand Loan	Working Capital ⁽²⁾		539.98	Revolving Credit	8.25% linked to 3 months T- Bill	No specific clause as per the agreement and sanction.	June 18,2022	Not Applicabl e

*In accordance with Clause 9(A)(2)(b) of Part A of Schedule VI of the SEBI ICDR Regulations which requires a certificate from the statutory auditor certifying the utilization of loan for the purpose availed, our Company has obtained a certificate dated November 1, 2022 from the Statutory Auditor.

⁽¹⁾ The utilized amount includes the accrued Interest but not due charged to the principal on the month end and realized subsequently. ⁽²⁾ Sanction of ₹ 900 million includes the following: (a) cash credit of ₹ 900 million and (b) working capital demand loan (as a sub-limit to cash credit of ₹ 900 million. ^ This loan has now been repaid and the process for satisfaction of charge is under process.

For further information, see "Objects of the Offer - Repayment/ prepayment, in full or part, of certain borrowings availed by our Company" on page 122.

We are liable to pay a prepayment / repayment penalty of up to 2% on majority of the loans that we intend to repay in their entirety. If the Net Proceeds are insufficient to the extent required for making payments for such prepayment penalties or premiums, such excessive amount shall be met from our internal accruals. There can be no assurance that we will be able to pay such repayment / repayment penalty for all our facilities should we decide to repay / prepay these loans in their entirety, which in turn could have an adverse impact on our financial condition and results of operations.

15. Our business is manpower intensive. Our business may be adversely affected by work stoppages, increased wage demands by our employees, or increase in minimum wages across various states, and if we are unable to engage new employees at commercially attractive terms. We have experienced high attrition rates and an increase in our employee benefit expenses. In addition, our Statutory Auditor, in their audit reports, have included observations in relation to outstanding dues towards provident fund and employee state insurance due to error/ omission.

The success of our operations depends on availability of labour and maintaining a good relationship with our workforce. Our success also depends on our ability to attract, hire, train and retain skilled workers. As of June 30, 2022, we have 1,651 permanent employees and 65 persons employed as contract employees. For further information, see "Our Business -Human Resources" on page 230. Although we have not experienced any major interruption to our operations as a result of labour disputes in the recent past, there can be no assurance that we will not experience any such disruption in the future as a result of disputes or disagreements with our work force, which may adversely affect our ability to continue our business operations. Further, a significant increase in our employee attrition rate could also result in decreased operational efficiencies and productivity, loss of market knowledge and customer relationships, and an increase in recruitment and training costs, thereby materially and adversely affecting our business, results of operations and financial condition. In Fiscal 2020, 2021 and 2022, and in the three months ended June 30, 2022, the attrition rate of our permanent employees was 16.98%, 18.05%, 28.57% and 3.19% (not annualised), respectively. Any labour unrest experienced by us could directly or indirectly prevent or hinder our normal operating activities, and, if not resolved in a timely manner, could lead to disruptions in our operations. In the event of any prolonged delay or disruption our business, results of operations and financial condition could be materially and adversely affected. Further, the minimum wage laws in India may be amended leading to upward revisions in the minimum wages payable in one or more states in which we currently operate or are planning to expand to. We may need to increase compensation and other benefits in order to attract and retain key personnel in the future and that may materially affect our costs and profitability.

The table below sets forth details of our employee benefit expenses and as a percentage of our total expenses for the periods indicated:

Particulars	Fiscal 2020	Fiscal 2021	Fiscal 2022	ThreemonthsendedJune30,2022
	(₹ million, except percen			
Employee Benefit Expenses	424.31	458.99	602.35	183.94
Total Expenses	3,588.86	4,137.91	6,513.27	1,865.38
Employee Benefit Expenses as a	11.82%	11.09%	9.25%	9.86%
percentage of Total Expenses				

We cannot assure you that as we continue to grow our business in the future, our employee costs coupled with operating expenses will not significantly increase.

Our Statutory Auditor's has included observations in the audit reports on our audited financial statements for Fiscal 2021, in relation to statutory dues outstanding over six months, as at March 31, 2021 aggregating to \gtrless 0.89 million have not been deposited on account of error/omission. Such statutory dues pertain to provident fund dues under the Employees Provident Funds and Miscellaneous Provisions Act, 1952 and employee state insurance under Employee State Insurance, 1948 for the Fiscal 2020 and Fiscal 2021. Further, there have been delays with respect to payment made towards advance income tax for the Fiscal 2021, tax deducted at source for Fiscal 2019, 2020 and 2021 and in filing of Goods and Services Tax returns. These dues along with relevant late fees were subsequently paid.

Our Company has filed a compounding application along with the applicable fee before Regional Director ("RD"), South East Region, Hyderabad dated April 13, 2022 in relation to non- compliance of Section 63 of the Companies Act, 2013 as amended, read with rules made thereunder. Our Company had allotted 1,699,992 Equity Shares on September 21, 2017 pursuant to bonus issue while being in default of the payment of statutory dues of the employees, inter-alia contribution to provident fund, gratuity and bonus, which is specified to be one of the eligibility criteria under Section 63(2)(d) of the

Companies Act, 2013 in relation to issuance of bonus shares. Subsequently, the RD has pursuant to its order dated September 15, 2022, compounded the matter upon payment of compounding fees levied on, (i) our Company for an amount of ₹ 36,500, and (ii) our Promoter Directors for an amount ₹ 25,000 each, with total compounding fees aggregating to ₹ 86,500 (the "Fees"). Our Company, and our Promoter Directors have duly submitted the Fees, and made the relevant filings for the compounding order with the Registrar of Companies, Karnataka at Bangalore. Accordingly, the matter is closed.

16. We are reliant on the demand from various industries such as automotive, railways, industrial, medical, information technology, Internet of Things, aerospace and defense, of which automotive and industrial industries accounted for 63.36% of our revenue from operations in Fiscal 2022. Any downturn in these industries could have an adverse impact on our business, growth and results of operations.

The ESDM companies are heavily reliant on demand from automotive, railways, industrial, medical, information technology, IoT, aerospace and defense. These industries are, in turn, affected by macro-economic factors and the general Indian economy. While growth of consumer and industrial demands will drive the growth of the components produced by ESDM companies (*Source: F&S Report*), there can be no assurance that these expectations will be met.

The table below sets forth our revenue from operations across the various end-use industry verticals we serve for the periods indicated:

Industry			F	iscal			Three m	onths ended
	2	2020	2021 2022		2022	June	30, 2022	
	Amount	Percentage	Amount	Percentage	Amount	Percentage	Amount	Percentage
	(₹	of Revenue	(₹	of Revenue	(₹	of Revenue	(₹	of Revenue
	million)	from Operations	million)	from Operations	million)	from Operations	million)	from Operations
		(%)		(%)		(%)		(%)
Automotive	747.41	20.30%	1,003.59	23.86%	2,370.38	33.56%	822.99	41.30%
Industrial	1,178.06	31.99%	1,393.84	33.14%	2,104.78	29.80%	531.73	26.68%
Aerospace,								
Defence,	200.02	5.43%	135.53	3.22%	177.71	2.52%	6.78	0.34%
Outer-space	200.02	5.1570	155.55	3.2270	177.71	2.3270	0.70	0.5170
and Nuclear								
Medical	229.66	6.24%	462.17	10.99%	711.74	10.08%	110.82	5.56%
Railways	630.86	17.13%	596.03	14.17%	731.12	10.35%	202.08	10.14%
IoT / IT and Others	403.13	10.95%	247.33	5.88%	375.38	5.32%	98.84	4.96%
Consumer	293.24	7.96%	367.78	8.74%	591.38	8.37%	219.44	11.01%
Total	3,682.38	100.00%	4,206.27	100.00%	7,062.49	100.00%	1,992.67	100.00%

Any such downturn in demand of our products could have an adverse effect on our business, results of operations and financial condition.

17. Our business is subject to seasonality.

A few customer businesses in our industrial segment are subject to seasonality. Our sales are generally highest in the fourth quarter. Certain our products used in fans such as BLDC motor controllers and switch gear electronics are typically sold in the peak summer months in India which is quarter of the Fiscal and which maps with the fourth quarter manufacturing of previous year. While certain end-use industry verticals we serve witness seasonality which in turn impacts our sales, however, no fixed trend of seasonality is ascertainable for our operations on an overall basis. Therefore, our results of operations and cash flows across quarters in a Fiscal may not be comparable and any such comparisons may not be meaningful, or may not be indicative of our annual financial results or our results in any future quarters or periods.

18. Industry information included in this Red Herring Prospectus has been derived from an industry report prepared by Frost & Sullivan (India) Private Limited exclusively commissioned and paid for by us for such purpose.

We have used the report titled "Assessment of Electronics System Design & Manufacturing, Skill Development (ESDM) In India" dated October 21, 2022 ("F&S Report") by Frost & Sullivan (India) Private Limited appointed on November 16, 2021, for purposes of inclusion of such information in this Red Herring Prospectus, and exclusively commissioned by our Company for purposes of inclusion of such information in the offer documents at an agreed fees to be paid by our Company. Given the scope and extent of the F&S Report, disclosures are limited to certain excerpts and the F&S Report has not been reproduced in its entirety in this Red Herring Prospectus. There are no parts, data or information (which may be relevant for the proposed issue), that has been left out or changed in any manner. The report is a paid report and is subject to various

limitations and based upon certain assumptions that are subjective in nature. Further, there is no assurance that such information are stated or compiled on the same basis or with the same degree of accuracy as may be the case elsewhere. In addition, statements from third parties that involve estimates are subject to change, and actual amounts may differ materially from those included in this Red Herring Prospectus. Also see, "*Certain Conventions, Presentation of Financial, Industry and Market Data and Currency of Presentation – Industry and Market Data*" on page 18.

19. Our Promoters will continue to collectively hold majority of the shareholding in our Company, which will allow them to influence the outcome of matters requiring shareholder approval.

As on the date of this Red Herring Prospectus, our Promoters collectively held 79.78% of the share capital of our Company on a fully-diluted basis. For further information of their shareholding pre and post-offer, see "*Capital Structure - History of the share capital held by our Promoters and Selling Shareholders*" on page 108. After the completion of the Offer, our Promoters will continue to collectively hold substantial shareholding in our Company, and will continue to exercise significant influence over our business policies and affairs and all matters requiring Shareholders' approval, including the composition of our Board, the adoption of amendments to our certificate of incorporation, the approval of mergers, strategic acquisitions or joint ventures or the sales of substantially all of our assets, and the policies for dividends, lending, investments and capital expenditures. This concentration of ownership also may delay, defer or even prevent a change in control of our Company and may make some transactions more difficult or impossible without the support of these stockholders. In addition, the trading price of the Equity Shares could be materially adversely affected if potential new investors are disinclined to invest in us because they perceive disadvantages to a large shareholding being concentrated in the hands of our Promoter. For further information in relation to the interests of our Promoters in the Company, see "Our *Promoter and Promoter Group*" on page 272. Post listing, our Promoters will continue to exercise significant influence over us through their shareholding after the Offer. In accordance with applicable laws and regulations, our Promoters will have the ability to exercise, directly or indirectly, a significant influence over our business.

20. We have trade payables that are owed to various parties. Our trade payables were ₹ 920.81 million, ₹ 954.32 million, ₹ 1,640.56 million and ₹ 2,706.89 million, as of March 31, 2020, 2021 and 2022, and as of June 30, 2022, respectively. A majority of such trade payables are due within one year. Any inability to repay such trade payables could have an adverse impact on our financial condition and results of operations.

We have a number of trade payables owed to third parties. These include trade payables to micro enterprises and small enterprises and dues to other third parties. Our trade payables were \gtrless 920.81 million, \gtrless 954.32 million, \gtrless 1,640.56 million and \gtrless 2,706.89 million, as of March 31, 2020, 2021 and 2022, and as of June 30, 2022, respectively.

The following tables set forth details of our trade payables and the period by which such trade payables are due.

Particulars	Less than One Year	1 – 2 Years	2 – 3 Years	More than 3 Years	Total
			(₹ million)		
Micro, small and medium enterprises	51.88	0.74	0.05	0.22	52.90
Others*	852.18	8.44	3.89	3.39	867.91

*Others includes include sole proprietary firms, partnership firms, private limited companies, public limited companies and entities other than micro, small and medium enterprises.

March 31, 2021

Particulars	Less than One Year	1 – 2 Years	2 – 3 Years	More than 3 Years	Total
			(₹ million)		
Micro, small and medium enterprises	64.63	1.19	0.37	0.15	66.34
Others*	856.69	21.27	4.95	5.07	887.98

^{*}Others includes include sole proprietary firms, partnership firms, private limited companies, public limited companies and entities other than micro, small and medium enterprises.

March 31, 2022

Particulars	Less than One Year	1 – 2 Years	2 – 3 Years	More than 3 Years	Total				
	(₹ million)								
Micro, small and medium enterprises	47.20	0.73	-	-	47.92				
Others*	1,478.35	84.73	12.23	17.34	1,592.64				

*Others includes include sole proprietary firms, partnership firms, private limited companies, public limited companies and entities other than micro, small and medium enterprises.

As of June 30, 2022

Particulars	Less than One Year	1 – 2 Years	2 – 3 Years	More than 3 Years	Total			
	(₹ million)							
Micro, small and medium enterprises	72.77	0.50	1.03	-	74.30			
Others*	2,601.53	15.95	6.99	8.12	2,632.59			

*Others includes include sole proprietary firms, partnership firms, private limited companies, public limited companies and entities other than micro, small and medium enterprises.

There can be no assurance that we will be able to repay such debts as they become due. In the event we are unable to repay such debts, our financial condition and results of operation could be adversely impacted.

21. Our Promoter has pledged certain of his Equity Shares and entered into agreement for the pledge of shares with certain lenders. Any exercise of such pledge by the lender or enforcement of such pledge could dilute the shareholding of these Promoters, which may adversely affect our business and future prospects.

As on the date of this Red Herring Prospectus, 1,019,999 Equity Shares held by Ramesh Kunhikannan, our Promoter, is pledged in favour of Canara Bank Limited, pursuant to its sanction letter dated December 22, 2021, to secure the borrowing obligations of our Company with them. As on the date of this Red Herring Prospectus, none of our lenders have invoked any pledge on our Equity Shares in the past. The total pledged Equity Shares shall constitute 2.08 % of the pre-Offer Equity Share capital of the Company and 2.60% of the pre-Offer shareholding of Ramesh Kunhikannan, our Promoter. The Company confirms that 20% of the post-Offer Equity Share capital of our Company shall be available for the promoter contribution.

Any default under the agreements pursuant to which these Equity Shares have been pledged will entitle the pledgee to enforce the pledge over these Equity Shares. Till the date of the Red Herring Prospectus, none of our lenders have invoked any pledged Equity Shares of our Company in the past. Further, any default under the loan agreements following the creation of a pledge on the Equity Shares of our Company may result in, inter alia, reduction on the aggregate shareholding of our Promoter, the lender taking ownership of the pledged shares, selling the pledged shares to any third party purchaser, and attending and exercising voting rights in respect of the pledged shares on any matter at any meeting of the members of our Company. For further information in respect of encumbrances created on the Promoters' shareholding, see "*Capital Structure – Build-up of the shareholding of our Promoters in our Company*" on page 108.

22. We have significant working capital requirements. Our net working capital requirements as of March 31, 2020, 2021 and 2022, and June 30, 2022, was ₹ 1,790.49 million, ₹ 1,937.36 million, ₹ 2,644.93 million and ₹ 2,910.26 million, respectively. If we experience insufficient cash flows to fund our working capital requirements or if we are not able to provide collateral to obtain letters of credit and bank guarantees in sufficient quantities, there may be an adverse effect on our business, cash flows and results of operation.

Our business requires significant working capital including in connection with our manufacturing operations and our development of new products. The actual amount of our future capital requirements may differ from estimates as a result of, among other factors, unforeseen delays or cost overruns, unanticipated expenses, regulatory changes, economic conditions, technological changes and additional market developments.

Our sources of additional financing, where required to meet our working capital needs, may include the incurrence of debt, the issue of equity or debt securities or a combination of both. If we decide to raise additional funds through the incurrence of debt and increase in rate of interest for any reason whatsoever, our interest and debt repayment obligations will increase, which may have a significant effect on our profitability and cash flows. We may also become subject to additional covenants, which could limit our ability to access cash flows from operations and undertake certain types of transactions. Any issuance of equity, on the other hand, would result in a dilution of the shareholding of existing shareholders. The table below sets forth details of our working capital as at March 31, 2020, 2021 and 2022, and as at June 30, 2022, and the source of funding:

S. No.	Particulars	As at March 31, 2020	As at March 31, 2021	As at March 31, 2022	As at June 30, 2022
			(₹ mi	llion)	
1.	Current Assets (A)	2,904.53	3,191.95	4,863.65	6,215.22
2.	Current Liabilities (B)	1,114.04	1,254.59	2,218.72	3,304.96
	Net working capital requirements (A-B)	1,790.49	1,937.36	2,644.93	2,910.26
Existing fu	inding pattern				
	Borrowings from banks, financial institutions and non-banking financial companies (including bill	1,125.40	1,080.56	1,319.07	1,462.59
1.	discounting)				
2.	Internal accruals and equity	665.09	856.80	1,325.86	1,447.67
Total Mea	ns of Finance	1,790.49	1,937.36	2,644.93	2,910.26

Our net working capital days for March 31, 2022 and as of June 30, 2022 was 98 days and 122 days, respectively. Further, our net working capital as percentage to revenue from operations for the financial year ended March 31, 2022, 2021 and 2020 was 37.45%, 46.06% and 48.62%, respectively.

In many cases, a significant amount of our working capital is required to finance the purchase of raw materials and the development and manufacturing of products before payment is received from customers. Our working capital requirements may increase if the payment terms in our agreements with our customers include reduced advance payments or longer payment schedules. These factors may result in increases in the amount of our receivables and may result in increases in any future short-term borrowings. Continued increases in our working capital requirements may have an adverse effect on our results of operations, cash flows and financial condition. Further, in the past, we have made interest payment to our vendors to extend the credit term beyond the standard credit terms and have also made interest payment to suppliers on account of delays beyond specified days as per governmental regulations on MSME suppliers. In Fiscal 2020, 2021 and 2022, and in the three months ended June 30, 2022, such interest were ₹ 1.12 million, ₹ 2.92 million, ₹ 2.08 million and ₹ 1.30 million, respectively representing 0.00%, 0.00%, 0.00% and 0.00% of our revenue from operations, respectively.

Further, for details regarding inventory, see "- We maintain significant inventory and have low inventory turnover ratio. Our inability to accurately forecast demand for products that we manufacture and supply to our customers and manage our inventory may have an adverse effect on our business, results of operations, financial condition and cash flows."

23. Our Company is dependent on factors affecting the product costs, in particular the cost of the inputs including materials, power and fuel, packing and forwarding. Any increase in the cost of inputs may affect our business, financial condition, results of operations and prospect.

Our operations and performance are directly related to and affected by the cost of various inputs including semi-conductors, metals such as copper, aluminium, steel, plastics and other commodities. The cost of these inputs especially the cost of raw materials and power and fuel constitute a significant percentage of our product costs. Our cost of materials consumed constituted a significant component of our expenditure and in Fiscal 2020, 2021 and 2022, and in the three months ended June 30, 2022, was ₹ 2,603.38 million, ₹ 2,822.99 million, ₹ 4,931.07 million and ₹ 1,585.27 million, respectively, and constituted 72.54%, 68.22%, 75.71% and 84.98%, respectively, of our total expenses. For more information see "Management's Discussion and Analysis of Financial Conditions and Results of Operations – Significant Factors Affecting our Results of Operations and Financial Condition – Availability and cost of raw materials" on page 360.

Our results of operations depend upon our ability to obtain the products and other inputs regularly, at low prices and favorable terms. For the timely supply of raw materials, we have to depend on certain limited third-party suppliers. We procure the raw materials for our business from local suppliers as well from overseas suppliers. Moreover, we do not rely on a single source or vendor for components, instead, have alternative sources for vendors for each component category.

The details of the purchases made in Fiscal 2020, 2021 and 2022, and in the three months ended June 30, 2022, are set out below:

	Fisca	1 2020	Fiscal 2021		Fiscal	2022	Three months ended June 30, 2022		
Region	Purchases (₹ million)	Percentage of Total Purchases (%)	Purchases (₹ million)	Percentage of Total Purchases (%)	Purchases (₹ million)	Percentage of Total Purchases (%)	Purchases (₹ million)	Percentage of Total Purchases (%)	
Domestic	1,114.84	40.82%	1,090.46	35.98%	1,960.84	35.54%	923.33	44.00%	
Import	1,616.45	59.18%	1,940.05	64.02%	3,556.87	64.46%	1,175.25	56.00%	
Total	2,731.29	100.00%	3,030.51	100.00%	5,517.71	100.00%	2,098.58	100.00%	

The details of the countries from where the raw materials were imported in Fiscal 2020, 2021 and 2022, and in the three months ended June 30, 2022, are set out below:

Name of the country	Fisc	al 2020	Fisc	al 2021	Fisc	al 2022	As of three months period ended June 30, 2022		
	Purchase	Percentage	Purchase	Percentage	Purchase	Percentage	Purchase	Percentage	
	Amount (₹ in	of Total Purchases	Amount (₹ in	of Total Purchases	Amount (₹ in	of Total Purchases	Amount (₹ in	of Total Purchases	
	million)		million)		million)		million)		
Singapore	961.89	35.22%	1,074.50	35.46%	1,994.62	36.15%	726.34	34.61%	
China	90.35	3.31%	122.78	4.05%	358.00	6.49%	126.10	6.01%	
USA	124.41	4.55%	138.80	4.58%	304.86	5.53%	54.76	2.61%	
Hong Kong	79.65	2.92%	101.35	3.34%	179.92	3.26%	58.90	2.81%	
United Kingdom	79.97	2.93%	94.17	3.11%	117.80	2.13%	47.27	2.25%	
Others	280.18	10.26%	408.45	13.48%	601.67	10.90%	161.88	7.71%	
Total import purchases	1,616.45	59.18%	1,940.05	64.02%	3,556.87	64.46%	1,175.25	56.00%	

Our inability to procure these raw materials on terms more favourable, or at all, may constrain our raw material supply, resulting in an adverse effect on our business, financial condition and results of operations. Any increase in price of cost of inputs as well as limitations and/ or disruptions in the supply of such inputs, will adversely affect our business and financial condition. We cannot assure that we shall be able to timely and adequately effect any prices increases corresponding to the input costs escalation. Further, we rely on the constant supply of semiconductors which relies on a global supply chain to manufacture our products. Due to shortage of labour, local restrictions impacting the transport and logistics arising due to COVID-19 has contributed to a bottleneck in supply for the semiconductor industry which is expected to continue in near future. Our inability to do so, may affect our business, financial condition, results of operations and prospect. In addition, the ongoing conflict in Ukraine may impact the supply chain for certain of the raw materials that are used in our products. As on the date of this Red Herring Prospectus, though we have not seen any such impact on the supply of raw materials from our vendors, however, there can be no assurance that any such disruption will not occur in the future and that such disruptions will not be material.

Further, we do not have long term contractual arrangements with our suppliers for raw materials, which may limit our ability to source such raw materials timely and adequately and on competitive or more favourable terms. In addition, some of our purchase agreements for raw materials and other input items are short-term in nature and our inability to renew these agreements on terms more favourable, or at all, may constrain our raw material supply, resulting in an adverse effect on our business, financial condition and results of operations. Further, any substantial delay in supply or non-conformance to quality requirements by our suppliers can impact our ability to meet our customer requirements and thus impact our business and results of operations. In case we fail to correctly analyze our product requirement or non-availability of required raw materials or any other item of production in desired quantity and quality at the right time, it may impact our sales commitments, which consequently will have an adverse effect on our business and results of operations.

24. We are subject to strict quality requirements, customer inspections and audits, and any failure to comply with quality standards may lead to cancellation of existing and future orders and could negatively impact our reputation and our business and results of operations and future prospects.

We manufacture diverse range of products, that cater to various industry verticals. For further information, see "*Our Business – Business Verticals – Products*" on page 216. We provide standard warranties for certain specified period of time on our products. During the warranty period, the customer may reject or return the products due to defects or deficiency.

Given our expertise in the products manufactured and designed by us, our customers typically have high standards for product quality and delivery schedules. Adherence to quality standards is a critical factor as a defect in products and solutions manufactured by our Company or failure to comply with the specifications of our customers may, in turn, lead to the manufacture of faulty end-products by our customers. This may lead to cancellation of supply orders or non-renewal of agreements by our customers and at certain instances may impose additional costs in the form of product liability and/or product recall. Further, any failure to make timely deliveries of products and solutions as per our customers' requirements could result in cancellation or non-renewal of purchase orders and at certain instances may also result in us bearing additional financial exposure. While there have not been any instances in past three Fiscals where we have been unable to comply with quality standards and that has resulted in a cancellation of supply orders or non-renewal of agreements by our customers, there can be no assurance that there will not be any such instances in future.

Our quality policy is focused on fulfilling customer requirements through reliable products and services aimed at meeting all regulatory requirements and through continual improvement of our quality management systems. Our products undergo a qualification process throughout the entire value chain to ensure that quality products are being provided to customers. Our quality control programs at most of our manufacturing facilities involve subjecting the manufacturing processes and quality management systems to periodic reviews and observations for various periods.

Further, our customers generally have the right to inspect and audit our facilities, processes and products after reasonable notice to ensure that our services are meeting their internal standards. Most of our customers routinely inspect and audit our facilities. Further, we also monitor the customer satisfaction ratings of our products and customer complaints on a regular basis. In the past we have received certain customer complaints in relation to our products, however, such complaints had no material impact on our business and financial condition. If we fail to perform our services in accordance with best practices stipulated by our customers and/or our customers are dissatisfied with the quality of our facilities in any manner, our reputation could be harmed and our customers may terminate/modify their contractual arrangements and/ or refuse to renew their contractual arrangements or purchase orders. This may have an adverse impact on our business, financial condition, results of operations and future prospects. In future, we will continue to spend a portion of our revenues to manage our product quality and to maintain our quality control, a failure of which may negatively impact our profitability.

25. Our Subsidiaries have contributed marginally to our revenue from operations during the Fiscal 2020, 2021 and 2022 and in the three months ended June 30, 2022.

Our Subsidiaries have contributed marginally to our revenue from operations during the Fiscal 2020, 2021 and 2022 and in the three months ended June 30, 2022 and set forth are the details regarding the revenue from operations, total expenses and profit after tax of our Subsidiaries for the periods indicated:

Name of the Subsidiary	As of and fo				e year ende 2021	ed March	<u>ch 31,</u> 2022			As of and for the three months ended June 30, 2022		
	Revenue from operations	Total expense s	Profi t after tax	Revenue from operatio ns	Total expens es	Profit after tax	Revenu e from operati ons	Total expens es	Profit after tax	Reven ue from operati ons	Total expens es	Profit after tax
Kaynes International Design & Manufacturing Private Limited	112.66	102.23	7.45	317.63	278.48	33.14	334.98	306.68	21.20	69.57	67.92	1.39

Name of the			As o	of and for th	e year end	ed March	31,			As of and for the three		
Subsidiary	Subsidiary 2020				2021	2022				months ended June 30, 2022		
	Revenue from operations	Total expense s	Profi t after tax	Revenue from operatio ns	Total expens es	Profit after tax	Revenu e from operati ons	Total expens es	Profit after tax	Reven ue from operati ons	Total expens es	Profit after tax
Kemsys Technologies Private Limited	68.53	69.08	0.23	43.43	62.19	(19.53)	48.23	72.42	(23.77)	6.10	21.53	(15.34)
Kaynes Embedded Systems Private Limited	-	8.57	(4.78)	-	0.03	-	-	0.03	-	-	0.03	-
Kaynes Technologies Europe GMBH	8.98	10.00	(0.80)	16.01	11.19	5.09	15.37	12.56	3.11	3.97	0.37	3.68
Kaynes Electronics Manufacturing Private Limited	-	-	-	-	-	-	-	-	-	-	-	-

Our Subsidiaries have contributed less than 10% to our revenue from operations during Fiscal 2020, 2021 and 2022 and in the three months ended June 30, 2022. There can be no assurance that our Subsidiaries will contribute meaningfully to our consolidated revenue from operations in future periods.

26. Post-filing of the DRHP, our Company and the Book Running Lead Managers received complaints in relation to the operations of our Company.

Post filing of the DRHP, our Company and the Book Running Lead Managers received two complaints alleging, *inter-alia*, discrepancies in relation to profit as disclosed in the restated financial information included in the DRHP, siphoning of funds by the management, lack of competencies with respect to our senior level management, wilful delay in payments of advance income tax, TDS and GST returns, and manipulation of annual financial reports. We have responded to such complaints pursuant to our letters dated April 27, 2022 and June 28, 2022.

27. We have certain contingent liabilities, which, if they materialize, may affect our results of operations, financial condition and cash flows.

As of June 30, 2022, our contingent liabilities that have not been accounted for in the Restated Consolidated Financial Statements, were as follows:

Particulars	Amount (million)					
Contingent liability towards pending litigations related to disputed dues of:						
Claims against the company not acknowledged as debt						
- Disputed income tax demand ⁽¹⁾	1.74					
- Disputed income tax demand ⁽²⁾	6.05					
- Disputed income tax demand ⁽³⁾	3.32					
- Disputed income tax demand ⁽⁴⁾	1.65					
- Disputed indirect taxes demand ⁽⁵⁾	50.55					
Bank guarantees for contractual performance	37.89					
Letter of credit issued by bank	7.44					
Bond Executed for Customs/Central Excise (covered by bank guarantee to the extent of ₹ 5.50 million)	353.21					
On account of Bills Discounted with Banks set off against Trade Receivable	450.97					
Corporate Guarantee to Subsidiary Company						
Other sums for which company is contingently liable	13.27					
Total	970.09					

The table below sets forth details of our contingent liabilities and the percentage of the contingent liabilities of the net worth as of the dates indicated:

As of March 31, 2020		As of Marc	h 31, 2021	As of Marc	h 31, 2022	As of June 30, 2022		
Contingent Liability (₹ million)	Percentage of Net Worth							
507.20	52.97%	507.33	37.16%	993.48	49.23%	970.09	45.76%	

If a significant portion of these liabilities materialize, it could have an adverse effect on our business, financial condition and results of operations. For further information on our contingent liabilities, see "*Financial Statements – Annexure VI – Note 29 – Contingent Liabilities and Commitments*" on page 326.

28. If our customers do not outsource manufacturing of the products, or if there is a downward trend in the original equipment manufacturers ("OEMs") / original design manufacturing ("ODMs") business and/or demand for our internet of things ("IoT") solutions it could have an adverse effect on our business, results of operations, financial condition and cash flows.

We are an end-to-end and IoT solutions enabled integrated electronics manufacturing player having capabilities across the spectrum of electronics system design and manufacturing ("**ESDM**") services (*Source: F&S Report*). Our business verticals are as follows: (i) OEM – Turnkey Solutions – Box Build; (ii) OEM – Turnkey Solutions – Printed Circuit Board Assemblies; (iii) ODM; and (iv) Product Engineering and IoT Solutions. We derive all of our revenue from operations from these business verticals. The table below shows our revenue from operations across various segments for the periods indicated:

Services			Fi	iscal			Three months	ended June
	20	020	20)21	20	022	30, 2	022
	Amount (₹ million)	Percentage of Revenue from Operations (%)	Amount (₹ million)	Percentage of Revenue from Operations (%)	Amount (₹ million)	Percentage of Revenue from Operations (%)	Amount (₹ million)	Percentage of Revenue from Operations (%)
OEM – Turnkey Solutions – Box Build	942.07	25.58%	1,276.25	30.34%	1,988.21	28.15%	468.68	23.52%
OEM – Turnkey Solutions – Printed Circuit Board Assemblies	2,290.02	62.19%	2,509.07	59.65%	4,436.19	62.81%	1,326.96	66.59%
ODM	76.18	2.07%	184.21	4.38%	278.04	3.94%	98.99	4.97%
Product Engineering and IoT solutions	374.11	10.16%	236.74	5.63%	360.06	5.10%	98.03	4.92%
Total	3,682.38	100.00%	4,206.27	100.00%	7,062.49	100.00%	1,992.67	100.00%

For further information on our business verticals, see "Our Business – Business Operations – Business Verticals" on page 211.

Companies involved in the commercial products segments such as automobile, industrials, railways, aerospace and defence, IoT, healthcare and consumer electronics have been outsourcing manufacturing of the products to third party players like us on OEM/ODM basis. However, there can be no assurance that they will continue to do so in the future. Our customers outsource manufacturing of their products to players like us in order to keep their cost to a minimum in order for them to sell the end products at a cheaper rate. There can be no assurance that our customers will continue to outsource or increase the share of outsourcing of their products to us. In the event our customers decide to stop third party outsourcing of their products or reduce the products which are outsourced for manufacturing it could have an adverse effect on our business, results of operations, financial condition and cash flow.

29. Pricing pressure from customers may affect our gross margin, profitability and ability to increase our prices, which in turn may materially adversely affect our business, results of operations and financial condition.

Pursuing cost-cutting measures while maintaining rigorous quality standards may lead to an erosion of our margins, which may have a material adverse effect on our business, results of operations and financial condition. In addition, estimating amounts of such price reductions is subject to risk and uncertainties, as any price reduction is the result of negotiations and other factors. Accordingly, ESDM companies like us must be able to reduce their operating costs in order to maintain profitability. Such price reductions may affect our sales and profit margins.

The following table sets forth certain information relating to certain key financial performance metrics as of the dates and for the periods indicated:

As of and fo	As of and for the three months ended June 30,		
2020	2021	2022	2022
<u>.</u>	(₹ million, excep	ot percentages)	
34.37%	31.98%	30.70%	29.48%
413.33	408.91	936.71	245.66
11.22%	9.72%	13.26%	12.33%
93.55	97.33	416.75	100.46
2.54%	2.31%	5.90%	5.04%
10.51%	8.08%	24.50%	4.78*%
14.42%	13.47%	24.44%	5.54*%
957.58	1,365.10	2,018.18	2,120.03
	2020 34.37% 413.33 11.22% 93.55 2.54% 10.51% 14.42%	2020 2021 (₹ million, excep 34.37% 31.98% 413.33 408.91 11.22% 9.72% 93.55 97.33 2.54% 2.31% 10.51% 8.08% 14.42% 13.47%	(₹ million, except percentages) 34.37% 31.98% 30.70% 413.33 408.91 936.71 11.22% 9.72% 13.26% 93.55 97.33 416.75 2.54% 2.31% 5.90% 10.51% 8.08% 24.50% 14.42% 13.47% 24.44%

Notes:

* Not annualized

⁽¹⁾ Gross margin is calculated as revenue from operations less cost of materials consumed and changes in inventories of finished goods and traded goods divided by revenue from operations.

(2) EBITDA is calculated as profit before tax plus depreciation and amortization expense plus finance cost less finance income and other income.

⁽³⁾ EBITDA margin is calculated as EBITDA divided by revenue from operations.

⁽⁴⁾ Restated Profit After Tax Margin is calculated as restated profit after tax divided by revenue from operations.

⁽⁵⁾ *ROE is calculated as restated profit after tax less share of profit / (loss) of minority interest divided by average Net Worth. Average Net Worth is calculated as average of Net Worth as of the first day of the relevant period and as of the last day of the relevant period.*

- ⁽⁶⁾ ROCE is calculated as EBIT divided by capital employed. EBIT is calculated as restated profit before tax plus finance cost. Total capital employed is calculated as tangible net worth plus non-current borrowings plus current borrowings. Tangible net worth is calculated as total assets less total non-current liabilities (except non-current lease liabilities and deferred tax liabilities), total current liabilities (except current lease liabilities), intangible assets, intangible assets under development, goodwill and right of use asset.
- (7) Net Worth is the aggregate value of the paid-up share capital and all reserves created out of the profits, securities premium account and debit or credit balance of profit and loss account, after deducting the aggregate value of the accumulated losses, deferred expenditure and miscellaneous expenditure not written off, as per the restated balance sheet, but does not include reserves created out of revaluation of assets, write-back of depreciation and amalgamation, debenture redemption reserve and foreign currency translation reserve.

Further, our Restated Profit After Tax Margin decreased from 2.54% in Fiscal 2020 to 2.31% in Fiscal 2021 on account of limited operations of our manufacturing facilities and increase in transportation and freight charges associated with import of raw materials in Fiscal 2021 due to COVID-19.

If we are unable to offset customer price reductions in the future through improved operating efficiencies, new manufacturing processes, sourcing alternatives and other cost reduction initiatives, our business, results of operations and financial condition may be materially adversely affected. Our customers also negotiate for larger discounts in price as the volume of their orders increases. To maintain our profit margins, we seek price reductions from our suppliers, improved production processes to increase manufacturing efficiency and streamlined product designs to reduce costs. There can be no assurance that we will be able to avoid future customer price reductions or offset the impact of any such price reductions through continued technology improvements, improved operational efficiencies, cost-effective sourcing alternatives, new manufacturing processes, cost reductions or other productivity initiatives, which may adversely affect our business, financial condition and results of operations.

30. Some of our manufacturing facilities are located on industrial land allotted to us by industrial development corporations. Failure to comply with the conditions of use of such land could result in an adverse impact on our business and financial condition.

Some of our manufacturing facilities are located on industrial lands allocated by Karnataka Industrial Areas Development Board ("**KIADB**"). Our Company had entered into lease agreements with KIADB dated November 23, 2013 and June 18, 2019, for lease of land located at Plot No. 20, of Belagola Industrial Area, Mysuru, Karnataka, India and Plot No. 119 in Sy. No. 45 & 52 of Metagalli Village, Mysuru, Karnataka, India respectively. Both the lease agreements have expired as on date of this Red Herring Prospectus, and our Company has made a request for converting the lease to sale under the relevant provisions of the lease deed. KIADB has acknowledged this request and is currently in the process of completing the process of selling the relevant parcel of land from KIADB to our Company. Therefore, currently we do not possess the leasehold rights required to operate and/or continue operation of certain of our manufacturing facilities on these respective lands. Inability to renew such agreement or retain the leasehold right or attain the ownership rights may affect our business operations. In addition, the terms of these lease agreements require us to obtain the KIADBs prior consent for certain actions including alteration of promoters/shareholders/directors' interest and change in constitutional status of our Company, which may be a future requirement as to our business operations. In the event that we fail to meet these conditions, we would be required to pay a penalty or revised cost of land as decided by the KIADB from time to time. Moreover, there can be no assurance that we will be able to retain or renew such leases on same or similar terms, or that we will find alternate locations for the manufacturing facilities and/or existing offices on terms favorable to us, or at all.

31. Any disruption in our distribution network including disruptions in supply and transport of inputs and finished products will adversely affect our business and results of operations.

Our suppliers either deliver our raw materials to us or we are required to collect them from our suppliers, depending on the contract terms, at our own costs. Our raw materials are transported to our facilities and our products are transported to our customers by road through cargo trucks. Transport of our raw materials and finished products is subject to various factors beyond our control, including poor infrastructure, unavailability of adequate port and shipping infrastructure for transportation, accidents, adverse weather conditions, strikes and civil unrest, which may adversely affect our business and results of operations. In Fiscal 2020, 2021 and 2022, and in the three months ended June 30, 2022, we wrote-off ₹ 3.29 million, ₹ 12.10 million, ₹ nil and ₹ nil worth of products, respectively. Although we have not encountered any significant disruption to the supply and transportation of raw materials and products in the past, on account of the operating restrictions/ lockdown consequent to outbreak of COVID-19 pandemic temporarily affected our ability to supply and transport our raw materials and finished products in the months of March and April 2020 to our customers within India and outside India. There can be no assurance that any such disruption will not occur in the future as a result of these factors and that such disruptions will not be material. Transportation strikes have had in the past, and could have in the future, an adverse effect on our Company's receipt of raw materials and/or supplies and its ability to deliver the finished products. In addition, transportation and freight costs have been steadily increasing. While we have not experienced any company specific disruptions in the past, any significant disruption in the distribution network could have a significant impact on our business and results of operations.

32. The current and continuing impact of the COVID-19 pandemic on our business and operations, including its impact on the ability or desire of customers to outsource manufacturing of their products, may have an adverse effect on our business, results of operations, financial condition and cash flows.

The outbreak of the COVID-19 pandemic and its continuing impact, as well as government measures to reduce the spread of COVID-19 pandemic, have had a substantial impact on our operations. The impact of the pandemic on our business, operations and financial performance have included and may continue to include the following:

- Temporary shutdown of our manufacturing facilities in Parwanoo, Himachal Pradesh; Dehradun, Uttarakhand; Manesar, Haryana; Mysuru, Karnataka; Bengaluru, Karnataka; and Chennai, Tamil Nadu, respectively, for several weeks in March, April and May 2020. In particular, during the national lockdown mandated by the Government of India from March 23, 2020 to May 23, 2020, our capacity utilization was impacted. Further regulatory restrictions relating to the pandemic interrupting our operations may also affect our ability to effectively manage our product inventory.
- Temporary closure of our design facilities, service centres, offices and decline in availability of workforce due to employees contracting the infection, rationalization of workforce, and restrictions on travel and movement due to lockdowns imposed by various state governments, affecting commute of employees to their places of work.

- Disruptions of the services we receive from third-parties including our suppliers and transportation and logistics partners, due to sporadic availability of raw ingredients, fluctuating and unpredictable demands, and disruptions in supply chain.
- Compliance with evolving government regulations, including with respect to social distancing measures and sanitization practices. Although we are currently in compliance with such guidelines, any failure in the future to fully comply or adhere to the measures and guidelines or any other similar regulations could lead to the imposition of penalties, fines or other sanctions, which could have an adverse impact on our business.

Due to temporary shutdown of our manufacturing facilities during the national lockdown mandated by the Government of India from March 23, 2020 to May 23, 2020, manufacture of products and consequent sales to our customers were impacted. Further, due to the impact of COVID-19 on the global supply chain, the cost of shipping through containers from China has increased substantially thereby increasing our transportation cost and affecting our margins. Our transportation expenses increased from ₹ 75.68 million in Fiscal 2020 to ₹ 79.26 million in Fiscal 2021 to ₹ 129.81 million in Fiscal 2022, and was ₹ 37.27 million in the three months ended June 30, 2022. Our trade payables increased from ₹ 920.81 million in Fiscal 2020 to ₹ 1,640.56 million in Fiscal 2022, and were ₹ 2,706.89 million in the three months ended June 30, 2022. Further, our trade receivables increased from ₹ 936.49 million, as of March 31, 2020 to ₹ 1,977.26 million as of March 31, 2022 and were ₹ 2,321.92 million, as of June 30, 2022. While the Government of India supported all industries by providing 10% increased credit limits at concessional rates, the disruption of work during these two months of lockdown adversely impacted our business operations.

Additionally, there can be no assurance that we will be able to successfully achieve our expansion strategies in the event of subsequent waves of the pandemic in India that lead to additional restrictive measures or hamper overall economic recovery. In the event subsequent waves worsen or is not controlled in a timely manner, we may not be able to (i) manage our operations at its full capacity; and (ii) successfully implement our growth strategy. Even though we have taken various initiatives to raise awareness for COVID as well as implemented social distancing and hygiene measures in our manufacturing facilities, we cannot assure you that in the event of another COVID-19 wave additional restrictions will be put back in place or if another lockdown would be re-imposed to control the spread of COVID-19. The impact of the ongoing pandemic cannot be ascertained at this time, and while we cannot currently estimate the duration or future impact of the COVID-19 pandemic on our business or on the Indian or global economy, there is a likelihood that the effects could continue. Any intensification of the COVID-19 pandemic or any future outbreak of another highly infectious or contagious disease may adversely affect our business, results of operations and financial condition.

In addition, if our Key Managerial Personnel or a significant percentage of our workforce is unable to work due to COVID-19 illness, quarantine, limitations on travel or other government restrictions in connection with the COVID-19 pandemic, our operations may be negatively impacted. An outbreak or perceived outbreak of the COVID-19 pandemic connected to one or more of our manufacturing facilities could also cause negative publicity directed at any of our distributors and cause customers to avoid our products, which could have a material adverse effect on our business, results of operations, financial condition, cash flows, reputation and prospects. Also see *"Financial Statements"* on page 280.

33. Any failure in our information technology systems and/ or enterprise resources planning systems could adversely affect our business.

The efficient operation of our business depends on our IT infrastructure and our enterprise resources planning systems. Our IT infrastructure comprises of third-party solutions and applications maintained internally. The size and complexity of our computer systems make them potentially vulnerable to breakdown, malicious intrusion and computer viruses. Although there have been certain instance in disruptions to our information technology systems, however due to the recover process system employed by us, we have not experienced any significant disruptions to our operations. However, we cannot assure you that we will not encounter such disruptions in the future that may impact our operations. Any such disruption may result in the loss of key information and disruption of production and business processes, which could adversely affect our business, results of operations and cash flows.

In addition, our systems are potentially vulnerable to data security breaches, whether by employees or others that may expose sensitive data to unauthorized persons. Such data security breaches could lead to the loss of trade secrets or other intellectual property or could lead to the public exposure of personal information (including sensitive personal information) of our employees and customers. Any such security breaches could have an adverse effect on our business, reputation, results of operations, cash flows and financial condition.

34. Our Promoters, certain of our Directors and Key Managerial Personnel may have interests other than reimbursement of expenses incurred and normal remuneration or benefits.

Our Promoters, certain of our Directors and Key Managerial Personnel, while managing the day-to-day operations, may be interested in our Company, in addition to regular remuneration or benefits and reimbursement of expenses, to the extent of their, their relatives and their company's shareholding in our Company, payment of dividend or distributions thereon. Further, certain of our Directors are also directors on the boards of our Subsidiaries and may be deemed to be interested to the extent of any remunerations/reimbursement received in this regard. For the payments that are made by our Company to related parties including remuneration to our Directors and our Key Managerial Personnel, see "*Offer Document Summary – Summary of Related Party Transactions*", "*Our Management – Terms of appointment of executive Directors and Independent Directors*" and "*Our Management – Key Managerial Personnel*" on pages 29, 260 and 270, respectively. We cannot assure you that our Promoters, Directors and Key Managerial Personnel will exercise their rights to the benefit and best interest of our Company. As Shareholders of our Company, our Promoters, Directors or Key Managerial Personnel, may take or block actions with respect to our business which may conflict with the interests of the minority shareholders of our Company.

35. Certain of our manufacturing facilities, design facility, service centres and offices are located on leased premises.

Certain of our manufacturing facilities, design facility and service centres are substantially located on leased properties from third parties. Typically, the term of our leases ranges from 11 months up to 99 years for our office space and manufacturing facilities which are subject to lock-in for a certain duration over the respective term of such lease. We are required to pay a security deposit, specified monthly rentals and common area maintenance charges for the duration of our lease agreements, subject to periodic escalations at agreed rates. These lease agreements may be terminated in accordance with their respective terms, and any termination or non-renewal of such leases could adversely affect our operations. For further information, see "*Our Business – Properties*" on page 232.

Some of our manufacturing facilities are located on industrial lands allocated by Karnataka Industrial Areas Development Board ("**KIADB**"). Our Company had entered into lease agreements with KIADB dated November 23, 2013, and June 18, 2019, for the lease of land located at Plot No. 20, of Belagola Industrial Area, Mysuru, Karnataka, India and Plot No. 119 in Sy. No. 45 and 52 of Metagalli Village, Mysuru, Karnataka, India respectively. Both the lease agreements have expired as on the date of this Red Herring Prospectus. The leasehold rights under the agreements had expired in 2019 and 2021, respectively, and our Company has made a request for converting the lease to sale under the relevant provisions of the lease deed. KIADB has acknowledged this request and is currently in the process of completing the process of selling the relevant parcel of land from KIADB to our Company. Further, till the execution of the sale deed with respect to both the properties, Company has requested the Authority for an extension of the lease agreements. Therefore, currently, we do not possess the leasehold rights required to operate and/or continue the operation of certain of our manufacturing facilities on these respective lands. Inability to renew such agreement or retain the leasehold right or attain the ownership rights with respect to this land may affect our business operations.

Except as stated above, currently there are no instances of non-compliance of the terms of our lease agreements, there can be no assurance that there will be no such non-compliance leading to termination of such leases in the future. Any change in the terms and conditions of the lease agreements and any premature termination of such lease agreements may have an adverse impact on our business operations. Any adverse impact on the title and ownership rights of the owners from whose premises we operate, breach of the contractual terms of any lease deeds, or any inability to renew such agreements on acceptable terms may also affect our business operations. In addition, the terms of certain of our leases require us to obtain the lessor's prior consent for certain actions, including making structural alterations to the leased premises, which may be required if we were to undertake an expansion in the future. There can be no assurance that we will be able to retain or renew such leases on same or similar terms, or that we will find alternate locations for the existing offices on terms favorable to us, or at all.

In the event we intend to expand the capacity of our facilities, and require additional land for such purposes, we cannot assure you that we will be able to identify or acquire adequate land either on a freehold or leasehold basis, or that land acquisitions will be completed in a timely manner, at acceptable costs and/or on commercially reasonable terms, without opposition or relocation and resettlement costs, or at all.

The cost of acquiring land on a leasehold basis for our facilities may be higher than we estimated and is subject to a number of factors, including the type of land being acquired, market prices, the level of economic development in the area where the land is located and government regulations pertaining to the price of land, among others. In addition, we may face significant opposition to the construction of our facilities from local communities, non-government organizations and other parties. Such opposition or circumstances may be beyond our control. If we are unable to acquire the required amount of land for our facilities, the viability and efficiency of such projects may be affected. In addition, any inability to complete the acquisition of the necessary land in a timely manner may cause construction delays. The occurrence of any such event could have an adverse effect on our business, results of operations, financial condition, cash flows and future business prospects.

36. We do not have patents registered for any of our products. If we do not continue to innovate and further develop our business, or we are not able to keep pace with technological developments, we may not remain competitive and our business and results of operations could suffer.

Our operations rely heavily on the effectiveness of our products. We do not have any patents registered for any of our products. We design, develop, and manufacture products for our customers. Accordingly, any specific design or intellectual property that we develop as part of our operations accrues to the relevant customer for whom we undertake such production. We protect our technological developments by embedding the technology and innovations into our processes and making it a part of our practice. To remain competitive, we must continue to stay abreast of the constantly evolving trends and to enhance and improve the responsiveness, functionality and features of our products, including cost to their end customers and compete, we must continue to invest significant resources in research and development to enhance our information technology and improve our existing services. The industry in which we operate is characterized by technological evolution and changes in customer requirements, which could render our existing technologies and systems obsolete going forward.

Currently, all of our machinery in our manufacturing facilities and in our design facilities is equipped with modern and automated manufacturing processes, which supports our innovation and product development. Our success will depend, in part, on our ability to identify, develop, acquire or license leading technologies useful in our business, and respond to technological advances and emerging industry standards and practices in a cost-effective and timely way. There can be no assurance that we will be able to use new technologies effectively or adapt technologies and systems to meet customer requirements or emerging industry standards. There can be no assurance that we will be able to successfully implement our future strategy to continue to innovate.

Further, the process of innovation and development requires that we make long-term investments and commit significant resources before knowing whether these investments will eventually result in businesses that achieve customer acceptance and generate the revenues required to provide desired returns. We may experience difficulties that could delay or hinder the successful development, introduction and marketing of products. There can be no assurance that such products will be readily accepted in the market, become commercially successful or that our competitors will not be able to produce similar products at a lower price than we can, which would have an adverse effect on our products' competitive position. If we are unable to achieve the anticipated returns in such new growth areas, it could have a material adverse effect on our business, results of operations and financial condition.

37. Under-utilization of our manufacturing capacities and an inability to effectively utilize our expanded manufacturing capacities could have an adverse effect on our business, future prospects and future financial performance.

The success of any capacity expansion and expected return on investment on capital expenditure is subject to, among other factors, the ability to procure requisite regulatory approvals in a timely manner; recruit and ensure satisfactory performance of personnel to further grow our business; and the ability to absorb additional infrastructure costs and develop new expertise. Our capacity utilization is also affected by the product requirements of, and procurement practice followed by, our customers. In recent times, we have made significant investments for the expansion of our assembly capacities and are continuing to undertake additional investments to increase our existing capacity. Our expected return on capital invested is subject to, among other factors, the ability to ensure satisfactory performance of personnel to further grow our business, our ability to absorb additional infrastructure costs and utilize the expanded capacities as anticipated. In case of oversupply in the industry or lack of demand we may not be able to utilise our expanded capacity efficiently. For the three months ended June 30, 2022, the capacity of the facility at Parwanoo, Himachal Pradesh, contributed to 4.81% and 2.97% of our overall SMT component assembly and PCB assembly capacity, respectively. We undertake manufacturing and assembly for IT related products at our facility at Parwanoo, Himachal Pradesh and IoT based products at our Mysuru, Karnataka -Unit - I, Mysuru, Karnataka - Unit - II and Manesar, Haryana facilities. We intend to grow our operations in the IoT vertical and accordingly, while we have created capacity for this vertical, the capacity is yet to be fully utilized given that we are still in the process of evaluating and upgrading the equipment at such facility. There can be no assurance that the capacity at our Parwanoo, Himachal Pradesh, facility will be fully utilized going ahead. For further information, see "Our Business - Aggregate Installed Capacity and Capacity Utilization" on page 221. Under-utilization of our manufacturing capacities over extended periods, or significant under-utilization in the short term, or an inability to fully realize the benefits of our recently implemented capacity expansion, could materially and adversely impact our business, growth prospects and future financial performance.

38. There have been certain instances of non-compliances, including with respect to certain regulatory filings for corporate actions taken by our Company in the past. Consequently, we may be subject to regulatory actions and penalties for any such non-compliance and our business, financial condition and reputation may be adversely affected.

There have been certain instances of lapses such as delays, non-filing and factual errors in our corporate records, in relation to certain corporate actions taken by our Company in the past. We have also sought extension of time from regulatory and statutory authorities in the past, in relation to certain filings and compliances, and waiver of late submission fee for delayed filings. Further, certain corporate records of our Company are not traceable. This may subject us to regulatory actions and/or penalties which may adversely affect our business, financial condition and reputation. For instance, there have been the following instances of delays and non-compliances in relation to regulatory filings:

Under Companies Act 2013 and 1956, as applicable

- Our Company has filed a compounding application along with the applicable fee before Regional Director ("**RD**"), South East Region, Hyderabad dated April 13, 2022 in relation to non- compliance of Section 63 of the Companies Act, 2013 as amended, read with rules made thereunder. Our Company had allotted 1,699,992 Equity Shares on September 21, 2017 pursuant to bonus issue while being in default of the payment of statutory dues of the employees, inter-alia contribution to provident fund, gratuity and bonus, which is specified to be one of the eligibility criteria under Section 63(2)(d) of the Companies Act, 2013 in relation to issuance of bonus shares. Subsequently, the RD has pursuant to its order dated September 15, 2022, compounded the matter upon payment of compounding fees levied on, (i) our Company for an amount of ₹ 36,500, and (ii) our Promoter Directors for an amount ₹ 25,000 each, with total compounding fees aggregating to ₹ 86,500 (the "Fees"). Our Company, and our Promoter Directors have duly submitted the Fees, and made the relevant filings for the compounding order with the Registrar of Companies, Karnataka at Bangalore. Accordingly, the matter is closed.
- Our Company has not filed CHG-1 for creation of charge, in relation to the loan taken from Sundaram Finance Limited and has delayed in filing of CHG-4 for satisfaction of charge in relation to the loan taken from Canara Bank and Karnataka State Financial Corporation. This has since been compounded.
- Form 2 filed with RoC in relation to allotment of Equity Shares on May 31, 2008 (i) was erroneously recorded August 31, 2008, as the date of allotment of Equity Shares, and (ii) has erroneously mentioned 'Cash' as the form of consideration instead of 'other than cash'. Though the resolutions filed were appropriately recorded.
- Form 2 filed with RoC in relation to allotment of Equity Shares on March 12, 2011 in one place, had erroneously recorded as 150,000 Equity Shares instead of 1,500,000 Equity Shares, though the post-allotment capital was correctly recorded.
- In relation to allotment of Equity Shares on September 21, 2017, the Company had inadvertently omitted to include the record date i.e., August 24, 2017 in the resolution passed by the Board of Directors for the allotment. Our Company had filed a compounding application before the RD, South East Region, Hyderabad on October 31, 2019, for violation committed under section 148(6) read with rule 6 of Companies (Cost Records and Audit) Rules, 2014.
- Our Company has failed to file the cost audit report with the Central Government in form CRA 4 for the financial year 2015-2016 and 2016-2017. Subsequently, we paid the compounding fees of ₹ 0.24 million pursuant to the order issued by RD dated November 24, 2020.

Under FEMA regulations

• Our Company has delayed in filing of annual return on foreign liabilities and assets within prescribed time period from the financial years 2010-2011 until 2019-2020, with a delay of 3,396, 3,026, 2,663, 2,298, 1,933, 1,567, 1,202, 837, 458 and 76 days, respectively. While no penalties have been imposed on our Company in this regard, we cannot assure you that RBI or other regulatory authorities will not impose any penalty on us or will not take any penal action in relation to the delays in submitting Annual Return on Foreign Liabilities and Assets with RBI.

K. Gaurav Kumar & Associates, independent practicing company secretaries have also conducted searches for these records with the RoC and at the Registered and Corporate Office of our Company, respectively, and issued certificate dated April 9, 2022.

39. Our Company has unsecured loans that may be recalled by the lenders at any time and our Company may not have adequate funds to make timely payments or at all.

Our Company has availed unsecured loans, which may be recalled at any time. As of June 30, 2022, such loans availed by our Company amounted to \gtrless 0.52 million. Such loans may not be repayable in accordance with any agreed repayment schedule and may be recalled at any time. In the event that any lender seeks repayment of any such unsecured loan, our Company would need to find alternative sources of financing, which may not be available on commercially reasonable

terms, or at all. As a result, any such demand may materially and adversely affect our business, cash flows, financial condition and results of operations.

40. Information relating to our production capacities and the historical capacity utilization of our manufacturing facilities included in this Red Herring Prospectus is based on various assumptions and estimates and future production and capacity utilization may vary.

Information relating to our production capacities and the historical capacity utilization of our manufacturing facilities included in this Red Herring Prospectus is based on various assumptions and estimates of our management that have been taken into account by the independent chartered engineer in the calculation of our capacity. These assumptions and estimates include the standard capacity calculation practice of component manufacturing industry after examining the calculations and explanations provided by our Company and the capacities and other ancillary equipment installed at the manufacturing facilities, the period during which the manufacturing facilities operate in a year, availability of raw ingredients, expected utilization levels, downtime resulting from scheduled maintenance activities, unscheduled breakdowns, as well as expected operational efficiencies. Actual production levels and utilization information of our facilities. Undue reliance should therefore not be placed on our production capacity or historical estimated capacity utilization information for our existing facilities included in this Red Herring Prospectus. For further information, see "*Our Business – Aggregate Installed Capacity and Capacity Utilization*" on page 221.

41. We are exposed to counterparty credit risk. As of March 31, 2020, 2021, 2022 and as of June 30, 2022, our trade receivables were ₹ 936.49 million, ₹ 1,217.48 million ₹ 1,977.26 million and ₹ 2,321.92 million, respectively. Any delay in receiving payments or non-receipt of payments may adversely impact our results of operations.

Due to the nature of, and the inherent risks in, the agreements and arrangements with our customers, we are subject to counterparty credit risk and a significant delay in receiving large payments or non-receipt of large payments may adversely impact our results of operations. Our operations involve extending credit to our customers in respect of sale of our products and consequently, we face the risk of the uncertainty regarding the receipt of these outstanding amounts. Consequently, we face the risk of the uncertainty regarding the receipt of these outstanding amounts. As a result of such industry conditions, we have and may continue to have high levels of outstanding receivables. We generally have credit terms from payment in advance to 90 days with our customers.

Particulars		As of June 30, 2022					
	2020	2021	2022				
	(₹ million)						
Trade Receivables	936.49	1,217.48	1,977.26	2,321.92			
Trade receivables as a percentage of revenue from operations	25.43%	28.94%	28.00%	116.52%*			
Bad debt written off	11.33	26.29	8.95	0.01			

The table below sets forth details of our trade receivables as of the dates indicated:

*Not annualised.

There is no assurance that we will accurately assess the creditworthiness of our customers. Further, macroeconomic conditions which are beyond our control, such as a potential credit crisis in the global financial system, could also result in financial difficulties for our customers, including limited access to the credit markets, insolvency or bankruptcy. Such conditions could cause our customers to delay payment, request modifications of their payment terms, or default on their payment obligations to us, all of which could increase our receivables. While there have not been instances of such delay, modification of payment terms or default in payment obligations that have had a material impact on our operations, there can be no assurance that such instances will not occur in future. Timely collection of dues from customers also depends on our ability to complete our contractual commitments and subsequently bill for and collect from our clients. If we are unable to meet our contractual obligations, we may experience delays in the collection of, or be unable to collect, our customer balances, which could adversely affect our results of operations and cash flows, see "*Financial Statements – Annexure IV – Restated Consolidated Statement of Cash Flows*" on page 292.

42. We maintain significant inventory and have low inventory turnover ratio. Our inability to accurately forecast demand for products that we manufacture and supply to our customers and manage our inventory may have an adverse effect on our business, results of operations, financial condition and cash flows.

Our business depends on our estimate of the demand for our products that we manufacture and supply to our customers. As is typical in the ESDM manufacturing industry, we maintain a reasonable level of inventory of raw materials, work in progress and finished goods.

Particulars		As of June 30, 2022		
	2020	2021	2022	
	(₹ mil	llion, except ratios and	days)	
Inventory	1,511.10	1,638.65	2,263.78	2,901.04
- Raw Materials	1,055.37	1,208.90	1,748.30	2,245.65
- Work-in-Progress	203.63	212.73	154.67	406.40
- Finished Goods	189.22	141.90	236.73	164.97
- Goods-in-transit	31.68	35.96	61.52	16.07
- Consumables, stores	31.20	39.16	62.56	67.95
and spares				
Inventory Turnover Ratio*	2.70	2.67	3.62	3.10
Inventory Days	136	137	101	118

The table below sets forth details of our inventory as of the dates indicated:

Notes

* Inventory Turnover Ratio is defined as revenue from operations divided by average inventory.

Our inventory has increased by 49.81% from ₹ 1,511.10 million in Fiscal 2020 to ₹ 2,263.78 million in Fiscal 2022 on account of growth in business and orderbook.

If we underestimate demand or have inadequate capacity due to which we are unable to meet the demand for our products, we may manufacture fewer quantities of products than required, which could result in the loss of business. While we forecast the demand and price for our products and accordingly plan our production volumes, any error in our forecast could result in a reduction in our profit margins and surplus stock, which may result in additional storage cost and such surplus stock may not be sold in a timely manner, or at all. Our customers also have the right to return or reject the product in the event that the products do not conform to the quality standards set out under the master services agreements. In the past, there have been instances where we have repaired or re-supplied products. While the cost involved in such repair or re-supply of products was minimal and did not materially impact our financial condition, there can be no assurance that such repair costs or costs involved in re-supplying our products will not be significant in future. Further, if we overestimate demand, we may incur costs to build capacity or purchased more raw materials and manufacture more products than required. Our inability to accurately forecast demand for our products and manages our inventory may have an adverse effect on our business, results of operations and financial condition.

43. Unforeseen environmental costs could affect our future earnings as well as the affordability of our products and services.

Environmental laws and regulations in India impose increasingly stringent environmental protection standards on us regarding, among other things, the use and handling of hazardous waste or materials and waste disposal practices. These standards expose us to the risk of substantial environmental costs and liabilities, including liabilities associated with past activities. Our industrial activities are subject to obtaining permits, licences and/or authorisations, or subject to prior notification. Our facility must comply with these permits, licences or authorisations and are subject to regular administrative inspections. The outcome of environmental, health and safety matters cannot be predicted with certainty and there can be no assurance that we will not incur any environmental, health and safety liabilities in the future. In addition, the discovery of new facts or conditions or future changes in environmental laws, regulations or case law may result in increased liabilities that could have a material effect on our business, financial condition and results of operations.

44. We have incurred and will continue to incur expenses towards leases entered by our Company or our Subsidiaries for our manufacturing facilities and offices.

Our Company and our Subsidiaries have entered into a number of lease agreement for our manufacturing facilities and our offices. We incur significant expenses towards such leases.

		Fiscal						Three months ended	
	2020		2021		2022		June 30, 2022		
Particulars	Amount (₹ million)	Percentage of total expense (%)							
Depreciation of Right-of-Use Assets	18.80	0.52%	24.69	0.60%	31.62	0.49%	11.63	0.62%	

The table below sets forth details of our expenses incurred towards our lease for the last three Fiscals.

Interest on lease liabilities	9.27	0.26%	10.17	0.25%	12.56	0.19%	6.17	0.33%
Total lease expense	28.07	0.78%	34.86	0.84%	44.18	0.68%	17.80	0.95%
Total expenses	3,588.86	100.00%	4,137.91	100.00%	6,513.27	100.00%	1,865.38	100.00%

We will continue to incur expenses towards our lease obligations. In the event we are unable to meet such lease obligations, our business activities could be disrupted which could have an adverse impact on our results of operations, financial condition and cash flows.

45. An inability to maintain adequate insurance cover in connection with our business may adversely affect our operations and profitability.

Our operations are subject to various risks inherent in the manufacturing industry including defects, malfunctions and failures of manufacturing equipment, fire, riots, strikes, explosions, accidents and natural disasters. We maintain an insurance policy that insures against material damage to buildings, facilities and machinery, furniture, fixtures, fittings, stocks, and machinery breakdown. We also maintain product liability insurance, a marine cargo insurance policy that insures consignments of goods by sea, air and by courier until delivery to the customer's warehouse and inland movement of bulk cargo in road tankers. In addition, we maintain a commercial general liability insurance that covers liability in claims for bodily injury (and medical payments), property damage, personal and advertising injury. Our insurance coverage for our employees covers pre and post-hospitalization expenses and emergency road ambulance expenses.

Our insurance may not be adequate to completely cover any or all of our risks and liabilities. Further, there is no assurance that the insurance premiums payable by us will be commercially viable or justifiable. While we have made certain insurance claims in the past, we cannot assure you that, in the future, any claim under the insurance policies maintained by us will be honoured fully, in part or on time, or that we have taken out sufficient insurance to cover all our losses.

The table below sets forth details of our insurance coverage including as a percentage of our total assets as of the dates indicated.

Particulars		As of June 30, 2022					
	2020 2021 2022		2022				
	(₹ million, except percentages)						
Aggregate Coverage of Insurance Policies	2,153.60	2,622.79	3,482.72	4,097.95			
Total Assets	2,384.23	2,594.65	3,381.34	4,032.07			
Percentage of Total Assets	90.33%	101.09%	103.00%	101.63%			

Our inability to maintain adequate insurance cover in connection with our business could adversely affect our operations and profitability. To the extent that we suffer loss or damage as a result of events for which we are not insured, or for which we did not obtain or maintain insurance, or which is not covered by insurance, exceeds our insurance coverage or where our insurance claims are rejected, the loss would have to be borne by us and our results of operations, financial performance and cash flows could be adversely affected. For further information on our insurance arrangements, see "*Our Business – Insurance*" on page 229. While we believe that the insurance coverage which we maintain would be reasonably adequate to cover the normal risks associated with the operation of our business, we cannot assure you that any claim under the insurance policies maintained by us will be honored fully, in part or on time, or that we have taken out sufficient insurance to coverage in the normal course of our business, but we cannot assure you that such renewals will be granted in a timely manner, at acceptable cost or at all. To the extent that we suffer loss or damage, for which we have not obtained or maintained insurance, or which is not covered by insurance, which exceeds our insurance coverage or where our insurance coverage or where our insurance coverage or addition, and the extent that we suffer loss or damage, for which we have not obtained or maintained insurance, or which is not covered by insurance, which exceeds our insurance coverage or where our insurance claims are rejected.

46. We may not successfully protect our technical know-how, which may result in the loss of our competitive advantage.

We have developed a range of technical know-how relating to the manufacturing process of our products. This knowledge base has enhanced our ability to manage our manufacturing costs and improve our product quality to compete more effectively. Our technical know-how has been derived from the past experience of our key employees and management team as well as our research and development efforts. Certain proprietary knowledge may be leaked, either inadvertently or wilfully, at various stages of the manufacturing process. A significant number of our employees have access to confidential design and product information and there can be no assurance that this information will remain confidential. Moreover, certain of our employees may leave us and join our various competitors. If the confidential technical information in respect of our products or business becomes available to third parties or to the public, any competitive advantage we may have over our competitors could be harmed. If a competitor is able to reproduce or otherwise capitalize on our technology, it may be difficult, expensive or impossible for us to obtain necessary legal protection. Consequently, any leakage of confidential technical information could have a material adverse effect on our business, results of operations, financial condition, cash flows and/or prospects.

47. We appoint contract labour for carrying out certain of our ancillary operations and we may be held responsible for paying the wages of such workers, if the independent contractors through whom such workers are hired default on their obligations, and such obligations could have an adverse effect on our results of operations, cash flows and financial condition.

In order to retain flexibility and control costs, we appoint independent contractors with whom we enter into formal contracts who in turn engage on-site contract labour for performing certain of our ancillary operations, including, assisting in civil, mechanical and electrical related works and housekeeping activities. The numbers of contract labourers vary from time to time based on the nature and extent of work contracted to independent contractors. Although we do not engage these labourers directly, we may be held responsible for any wage payments to be made to such labourers in the event of default by such independent contractors. While there have not been any instances of default by our independent contractors through whom workers are hired in the past three Fiscals, there can be no assurance that there will not be any instances of default by such independent contractors in future. All contract labourers engaged at our facilities are assured minimum wages that are fixed by the state government from time to time. Any upward revision of wages that may be required by the state government to be paid to such contract labourers, or offer of permanent employment or the unavailability of the required number of contract labourers, may adversely affect the business and future results of our operations.

48. We may be subject to labour unrest and slowdowns.

India has stringent labour legislation that protects the interests of workers, including legislation that sets forth detailed procedures for the establishment of unions, dispute resolution and employee removal, and legislation that imposes certain financial obligations on employers upon retrenchment. Our employees are not unionised. However, in the event that employees seek to unionise, it may become difficult for us to maintain flexible labour policies, which may increase our costs and adversely affect our business. We believe our employees and personnel are critical to maintain our competitive position. Although we have not experienced any material labour unrest, we cannot assure you that we will not experience disruptions in work or our operations due to disputes or other problems with our work force, which may adversely affect our business operations. Any labour unrest directed against us, could directly or indirectly prevent or hinder our normal operating activities, and, if not resolved in a timely manner, could lead to disruptions in our operations. These actions are very difficult for us to predict or control and any such event could adversely affect our business, results of operations and financial condition. A potential increase in the salary scale of our employees or amounts paid to our contract manufacturers as a result of organisation or unrest, or a disruption in services from our employees or contract manufacturers due to potential strikes, could adversely affect our business operations.

49. We enter into certain related party transactions in the ordinary course of our business and we cannot assure you that such transactions will not have an adverse effect on our results of operation and financial condition.

We have entered into transactions with related parties in the past and from, time to time, we may enter into related party transactions in the future. For further information, see "Offer Document Summary - Summary of related party transactions" and "Financial Statements - Annexure VI - Note 30 - Related Party Disclosures" on pages 29 and 326 respectively. These transactions principally include loans and advances to Subsidiaries, loans and advances repaid by Subsidiaries, services received from Subsidiaries, purchases, sale of material and remuneration and commission to KMPs. While all such transactions are not prejudicial to the interests of the Company and have been conducted on an arm's length basis, in accordance with the Companies Act and other applicable regulations pertaining to the evaluation and approval of such transactions and all related party transactions that we may enter into post-listing, will be subject to Board or Shareholder approval, as necessary under the Companies Act and the Listing Regulations, in the interest of the Company and its minority Shareholders and in compliance with the SEBI Listing Regulations. Further, except as disclosed in "Financial Statements -Annexure VI-Note 30-Related Party Disclosures" on page 326, neither our Company nor our Subsidiaries have provided any loan or advances or given any guarantees or any form of securities to related parties during the last three Fiscals and in the three months ended June 30, 2022. In Fiscal 2020, 2021 and 2022, and in the three months ended June 30, 2022, the aggregate amount of such related party transactions was ₹ (63.10) million, ₹ (31.71) million, ₹ (83.44) million, and ₹ (26.99) million, respectively. The percentage of the aggregate value of such related party transactions to our revenue from operations in Fiscal 2020, 2021 and 2022, and in the three months ended June 30, 2022 was (1.71)%, (0.75)%, (1.18)% and (1.35)%, respectively. In addition, the transaction value of any related party transaction in Fiscal 2020, 2021 and 2022 has not exceeded 10% of the total related party transactions in such Fiscal.

We cannot assure you that these arrangements in the future, or any future related party transactions that we may enter into, individually or in the aggregate, will be at arm's length or will not have an adverse effect on our business, financial condition, results of operations, cash flows and prospects or may potentially involve any conflict of interest.

50. We have obtained various quality certifications for our products. Our inability to renew such accreditations in a timely manner may have an adverse impact on our business.

Over the years, we have focused on creating robust manufacturing systems and processes that comply with health and safety, as well as environmental and social and governance requirements. Our operations comply with global standards and our facilities have 10 global accreditations, making us the most certified ESDM company in India (*Source: F&S Report*). We are an ISO 9001/14001/45001 Bureau Veritas certified company. Our facilities are approved by global product certification agencies including Underwriters Laboratories, Intertek and Bureau Veritas Certification. In addition, we have separate vertical specific certifications including BSEN/AS/EN 9100 for defence and aerospace products, IRIS (ISO/TS 22613) for railway signalling, IATF 16949 for printed circuit board assembly, cable harness and box build for automotive sector, and ISO:13485 for medical devices/systems. We have also obtained ANSI ESD S20.20, IEC 61340-5-1 and SA 8000 certifications. We are the first company in the ESDM industry to be NADCAP accredited for aerospace products and are among the few Indian companies to maintain this accreditation (*Source: F&S Report*). For further information in relation to our quality certification, see "*Our Business - Quality Control, Testing and Certifications*" on page 223. Some of these certifications are valid for a period of three years. In the event we are unable to renew our certifications in a timely manner, it may have an adverse impact on our business.

51. We are required to comply with certain restrictive covenants under our financing agreements. Any noncompliance may lead to, amongst others, accelerated repayment schedule, enforcement of security and suspension of further drawdowns, which may adversely affect our business, results of operations, financial condition and cash flows.

Some of the financing arrangements entered into by us include conditions that require our Company to obtain respective lenders' consent prior to carrying out certain activities and entering into certain transactions. As of June 30, 2022, we had total borrowings (consisting of non-current borrowings and current borrowings) of ₹ 1,863.76 million. Failure to meet these conditions or obtain these consents could have significant consequences on our business and operations. These covenants vary depending on the requirements of the financial institution extending such loan and the conditions negotiated under each financing agreement. Some of the corporate actions that require prior consents from certain lenders include, amongst others, changes to the (a) capital structure of our Company, (b) Company's constitution documents including amending the memorandum of association and articles of association of the Company, (c) management set-up of our Company, (d) formulation of any scheme of expansion, modernisation, diversification, amalgamation or reconstruction, and (e) merger, de-merger, amalgamation, acquisition, buy -back, re-organization and/or disposition of assets of the Company and (f) effecting lock-in of any Equity Shares held by the shareholders (including Promoters) of the Company. While we have received all relevant consents required for the purposes of this Offer and have complied with these covenants, a failure to comply with such covenants in the future may restrict or delay certain actions or initiatives that we may propose to take from time to time. While neither have we defaulted on any covenants in financing agreements or rescheduled repayment of loans nor any clauses relating to the events of default in financing agreements have been invoked during the last three Fiscals we cannot assure you that this will continue to be the case in the future.

A failure to observe the covenants under our financing arrangements or to obtain necessary consents/ waivers, constitute defaults under the relevant financing agreements and will entitle the respective lenders to declare a default against us and enforce remedies under the terms of the financing agreements, that include, among others, acceleration of amounts due under such facilities, enforcement of any security interest created under the financing agreements and taking possession of the assets given as security in respect of the financing agreements. If the obligations under any of our financing documents are accelerated, we may have to dedicate a portion of our cash flow from operations to make payments under such financing documents, thereby reducing the availability of cash for our working capital requirements and other general corporate purposes. In addition, during any period in which we are in default, we may be unable to raise, or face difficulties raising, further financing agreements, or any other agreements or instruments of our containing cross-default provisions, which may individually or in aggregate, have an adverse effect on our operations, financial position and credit rating. For further information on our borrowings, see "*Financial Indebtedness*" on page 392.

52. Our manufacturing facilities are dependent on adequate and uninterrupted supplies of electricity, water and fuel; shortage or disruption in electricity or fuel supplies may lead to disruption in operations, higher operating cost and consequent decline in operating margins.

Adequate and cost effective supply of electrical power and fuel is critical to our manufacturing facilities. In Fiscal 2020, 2021 and 2022, and in the three months ended June 30, 2022, the power and fuel costs was \gtrless 28.10 million, \gtrless 30.03 million, $\end{Bmatrix}$ 37.58 million and $\end{Bmatrix}$ 11.92 million, for each respective period accounted for 0.76%, 0.71%, 0.53% and 0.60% of our total revenue from operations, respectively.

There may be power cuts in the supply provided by the respective state electricity boards from time to time and so we have stand-by captive generator sets and UPS system for our operations to ensure that there is no stoppage in our production. Power costs represent a significant portion of our operating costs. If the per unit cost of electricity is increased by the state electricity boards our power costs will increase. It may not be possible to pass on any increase in our power costs to our customers, which may adversely affect our profit margins. An interruption in or limited supply of electricity may result in suspension of our manufacturing operations. A prolonged suspension in production could materially and adversely affect our business, financial condition or results of operations. In addition to the production losses that we would incur during production shutdowns in the absence of supply of electricial power, we would not be able to immediately return to full production volumes following power interruptions, however brief. Any interruption of power, even if short, could give rise to inefficiencies when we resume production.

53. We engage in foreign currency transactions, which expose us to adverse fluctuations in foreign exchange rates. Fluctuations in the exchange rate between the Rupee and other currencies may adversely affect our operating results.

A portion of our total revenues is denominated in currencies other than Indian Rupees. In Fiscal 2022 and the three months ended June 30, 2022, exports to regions outside India accounted for 19.99% and 12.68% of our revenue from operations based on the Restated Consolidated Financial Statements. Although we closely follow our exposure to foreign currencies and selectively enter into hedging transactions in an attempt to reduce the risks of currency fluctuations, these activities are not always sufficient to protect us against incurring potential losses if currencies fluctuate significantly. As of June 30, 2022, none of our net foreign exchange exposure is hedged. In addition, the policies of the RBI may also change from time to time, which may limit our ability to effectively hedge our foreign currency exposures and may have an adverse effect on our results of operations and cash flows. Although India remains our largest market, our sales to customers located outside India in Fiscal 2020, 2021 and 2022, and in the three months ended June 30, 2022 contributed to ₹ 755.24 million, ₹ 1,078.48 million, ₹ 1,411.77 million and ₹ 252.59 million, and accounted for 20.51%, 25.64%, 19.99% and 12.68% of our total revenue from operations, respectively.

54. We are dependent on our Promoters, management team and a number of Key Managerial Personnel and the loss of, or our inability to hire, retain, train, and motivate qualified personnel could adversely affect our business, results of operations and financial condition.

Our ability to compete depends upon our ability to attract, motivate, and retain qualified personnel. We are highly dependent on Ramesh Kunhikannan, our Managing Director, who has spearheaded our growth inside and outside India. We rely on the continued effort and services of some key members of our senior management. The loss of the services of our key personnel and any of our other executive officers, and our inability to find suitable replacements, could harm to our business and operations.

At times, we may experience, difficulty in hiring and retaining personnel with appropriate qualifications, and we may not be able to fill positions in a timely manner or at all or may need to implement measures such as salary cuts due to external reasons. As of June 30, 2022, we have 1,651 permanent employees. In Fiscal 2020, 2021 and 2022, and in the three months ended June 30, 2022, the attrition rate of our permanent employees was 16.98%, 18.05%, 28.57% and 3.19% (not annualised), respectively. We cannot guarantee that we will be able to recruit and retain qualified and capable employees. In addition, our recruiting personnel, methodology, and approach may need to be altered to address a wider, more diverse and changing candidate pool and profile. We cannot assure you that we will be able to do so in a timely and effective manner. We may also have to adapt to remote methods of talent management and engagement, especially due to nationwide lockdowns and geographic expansion. We may incur significant costs to attract and recruit skilled personnel, and we may lose new personnel to our competitors or other technology companies before we realize the benefit of our investment in recruiting and training them. As we move into new geographies, we will need to attract and recruit skilled personnel in those geographic areas, but it may be challenging for us to compete with traditional local employers in these regions for talent. If we fail to attract new personnel or fail to retain and motivate our current personnel who are capable of meeting our growing technical, operational, and managerial requirements on a timely basis or at all, our business may be harmed.

Our success depends on our ability to effectively source and staff people with the right mix of skills and experience to perform services for our customers, including our ability to transition personnel to new assignments on a timely basis. If we are unable to effectively utilize our personnel on a timely basis to fulfil the needs of our customers, our business could suffer.

55. Any delays in the schedule of implementation of our proposed objects could have an adverse impact on our business, financial condition and results of operations.

We propose to utilize \gtrless 2,482.30 million of our Net Proceeds towards (i) expansion of our existing facility at Mysuru, Karnataka – Unit - I, and near our existing facility at Manesar, Haryana, and (ii) investment in our wholly-owned Subsidiary, Kaynes Electronics Manufacturing Private Limited, for setting up a new facility at Chamarajanagar, Karnataka. For further information, see "*Objects of the Offer*" on page 120. Further, the details of our proposed schedule of implementation and deployment of proceeds is as per "*Objects of the Offer - Proposed schedule of implementation and deployment of Net Proceeds*" on page 121. We are subject to risks associated with delays in the schedule of implementation of our proposed objects. These include risks on account of market conditions, delay in procuring and operationalizing assets or necessary licenses and approvals, competition, price fluctuations, interest rate fluctuations and other external factors. In the event we are unable to adhere to our proposed schedule of implementation of our objects, we may be subject to cost escalations which in-turn could have a material adverse impact on our business, financial condition and results of operations.

56. We derive a portion of our revenues from operations and conduct business outside India and any adverse developments in these markets could adversely affect our business.

Our business footprint spans across geographies and as of June 30, 2022, we serve customers across 21 countries and we had a sales and business development team of 36 employees that allow us to generate business across such geographies. As of March 31, 2020, 2021 and 2022, and as of June 30, 2022, we had exports to 17, 18, 20 and 20 countries, respectively. A portion of our revenue is generated from export of our products to North America and Europe. In Fiscal 2020, 2021 and 2022, and in the three months ended June 30, 2022, our revenue from operations from exports were ₹ 755.24 million, ₹ 1,078.48 million, ₹ 1,411.77 million, and ₹ 252.59 million, respectively, and accounted for 20.51%, 25.64%, 19.99% and 12.68% of our revenue from operations, respectively. For further information, see "*Our Business - Exports*" on page 227.

The markets in which we operate are diverse and fragmented, with varying levels of economic and infrastructure development and distinct legal and regulatory systems, and do not operate seamlessly across borders as a single or common market. Therefore, we may be subject to risks inherent in doing business in countries other than India, including: risks related to the legal and regulatory environment in non-Indian jurisdictions, including with respect to privacy and data, or repatriation of our revenues or profits from foreign jurisdictions to India; security, and unexpected changes in laws, regulatory requirements and enforcement; challenges caused by distance, language and cultural differences; health and security threats or the outbreak of an infectious disease such as COVID-19; pricing pressures, fluctuations in the demand for or supply of our products or services; complex local tax regimes; higher costs associated with doing business in multiple markets; imposition of international sanctions on one or more of the countries in which we operate; potential damage to our brand and reputation due to compliance with local laws, including requirements to provide information to local authorities; fluctuations in currency exchange rates; political, social or economic instability; difficulties in managing global operations and legal compliance costs associated with multiple international locations; and exposure to local banking, currency control and other financial-related risks. Further, the regulatory regime in some of the territories we operate in continues to evolve at a rapid pace and may be unclear or inconsistent or open to conflicting interpretation.

Our failure to effectively react to these situations or to successfully introduce new products or solutions in these markets could adversely affect our business, prospects, results of operations and financial condition. Further, our international operations are subject to risks that are specific to each country and region in which we operate, as well as risks associated with international operations, in general. These risks include complying with changes in foreign laws, regulations and policies, including restrictions on trade, import and export license requirements, and tariffs and taxes, intellectual property enforcement issues and changes in foreign trade and investment policies.

57. Failures in internal control systems could cause operational errors which may have an adverse impact on our profitability.

We are responsible for establishing and maintaining adequate internal measures commensurate with the size and complexity of operations. Internal control systems comprising policies and procedures are designed to ensure sound management of our operations, safekeeping of our assets, optimal utilization of resources, reliability of our financial information and compliance. The systems and procedures are periodically reviewed and routinely tested and cover all functions and business areas.

While we believe that we have adequate controls, we are exposed to operational risks arising from the potential inadequacy or failure of internal processes or systems, and our actions may not be sufficient to guarantee effective internal controls in

all circumstances. Given the size of our operations, it is possible that errors may repeat or compound before they are discovered and rectified. Our management information systems and internal control procedures that are designed to monitor our operations and overall compliance may not identify every instance of non-compliance or every suspicious transaction. If internal control weaknesses are identified, our actions may not be sufficient to correct such internal control weakness. These factors may have an adverse effect on our reputation, business, results of operations, cash flows and financial condition.

58. We are subject to extensive government regulation and if we fail to obtain, maintain or renew our statutory and regulatory licenses, permits and approvals required to operate our business, results of operations and cash flows may be adversely affected.

We are subject to laws and government regulations, including in relation to safety, health and environmental protection. These safety, health and environmental protection laws and regulations impose controls on air and water release or discharge, noise levels, storage handling, the management, use, generation, treatment, processing, handling, storage, transport or disposal of hazardous materials in relation to our manufacturing operations. Environmental laws and regulations in India are becoming more stringent, and the scope and extent of new environmental regulations, including their effect on our operations, cannot be predicted with any certainty. In case of any change in environmental or pollution regulations, we may be required to invest in, among other things, environmental standards. Any failure on our part to comply with any existing or future regulations applicable to us may result in legal proceedings being commenced against us, third party claims or the levy of regulatory fines. Further, any violation of the environmental laws and regulations may result in fines, criminal sanctions, revocation of operating permits, or shutdown of our facilities. For further information on applicable regulations and approvals relating to our business and operations, see "*Key Regulations and Policies*" and "*Government and Other Approvals*" on pages 233 and 398, respectively of this Red Herring Prospectus, including for details of any applications made for material approvals that have expired and have not yet been renewed.

Because of unanticipated regulatory or other developments, future environmental and regulatory related expenditures may vary substantially from those currently anticipated. We cannot assure you that our costs of complying with current and future environmental laws and other regulations will not adversely affect our business, results of operations or financial condition. In addition, we could incur substantial costs, our products could be restricted from entering certain markets, and we could face other sanctions, if we were to violate or become liable under environmental laws or if our products become non-compliant with applicable regulations. Our potential exposure includes fines and civil or criminal sanctions, third-party property damage or personal injury claims and clean-up costs. The amount and timing of costs under environmental laws are difficult to predict.

We are also required to obtain and maintain a number of statutory and regulatory licenses, permits and approvals for carrying out our business including consents to establish and operate under environmental laws, which are granted for a limited duration and require renewal. While we apply for such approvals, we cannot assure you that such approvals will be issued or granted to us in a timely manner, or at all. If we do not receive such approvals or are not able to renew the approvals in a timely manner, our business and operations may be materially adversely affected. There are certain approvals with respect to which we have applied for renewal. For further information on the validity of the approvals obtained and the approvals applied for by us but not received, see "*Government and Other Approvals*" on page 398. Failure to obtain and maintain any required approvals may have an adverse effect on our business, financial condition, results of operations and prospects and could lead to penalties and other sanctions being imposed by the relevant authorities. The approvals required by our Company are subject to numerous conditions and we cannot assure you that these would not be suspended or revoked in the event of non-compliance or alleged non-compliance with any terms or conditions thereof, or pursuant to any regulatory action. If we fail to obtain, maintain or renew such approvals, licenses, registrations and permissions, in a timely manner or at all, our business, results of operations, cash flows and financial condition may be adversely affected.

Further, with respect to the capital expenditure at the Company and our Subsidiary, Kaynes Electronics Manufacturing Private Limited, we anticipate the approvals required to be similar to those disclosed in the section "Government and Other Approvals – Material approvals in relation to our business operations". We cannot assure you that we will be able to obtain the approvals from the regulatory authorities in a timely manner or at all and any delays in getting the required approvals could give rise to cost overruns and delays in our implementation schedules.

59. Our Company may not be able to pay dividends in the future. Our ability to pay dividends in the future will depend on our earnings, financial condition, working capital requirements, capital expenditures and restrictive covenants of our financing arrangements.

Any dividends to be declared and paid in the future are required to be recommended by our Company's Board of Directors and approved by its Shareholders, at their discretion, subject to the provisions of the Articles of Association and applicable

law, including the Companies Act. Our Company's ability to pay dividends in the future will depend upon our future results of operations, financial condition, cash flows, sufficient profitability, working capital requirements and capital expenditure requirements. We cannot assure you that we will generate sufficient revenues to cover our operating expenses and, as such, pay dividends to our Company's shareholders in future consistent with our past practices, or at all. For further information pertaining to dividend declared by our Company in the past, see "*Dividend Policy*" on page 279 of this Red Herring Prospectus.

60. We have in this Red Herring Prospectus included certain non-GAAP financial measures and certain other industry measures related to our operations and financial performance. These non-GAAP measures and industry measures may vary from any standard methodology that is applicable across the Indian component manufacturing industry, and therefore may not be comparable with financial or industry related statistical information of similar nomenclature computed and presented by other companies.

Certain non-GAAP financial measures and certain other industry measures relating to our operations and financial performance have been included in this Red Herring Prospectus. We compute and disclose such non-GAAP financial measures and such other industry related statistical information relating to our operations and financial performance as we consider such information to be useful measures of our business and financial performance, and because such measures are frequently used by securities analysts, investors and others to evaluate the operational performance of Indian component manufacturing industry, many of which provide such non-GAAP financial measures and other industry related statistical and operational information. Such supplemental financial and operational information is therefore of limited utility as an analytical tool, and investors are cautioned against considering such information either in isolation or as a substitute for an analysis of our audited financial statements as reported under applicable accounting standards disclosed elsewhere in this Red Herring Prospectus.

These non-GAAP financial measures and such other industry related statistical and other information relating to our operations and financial performance may not be computed on the basis of any standard methodology that is applicable across the industry and therefore may not be comparable to financial measures and industry related statistical information of similar nomenclature that may be computed and presented by other companies. For further information, see *"Management's Discussion and Analysis of Financial Condition and Results of Operations – Non-GAAP Measures"* on page 362.

61. We intend to use a portion of the Net Proceeds of the Fresh Issue to expand the capacity of our existing manufacturing facilities. Also, management has discretion in how it may use a portion of the Net Proceeds of the Fresh Issue. Any variation in the utilization of our Net Proceeds would be subject to certain compliance requirements, including prior shareholders' approval.

We intend to use a portion of the Net Proceeds of the Fresh Issue to expand the capacity utilization of our existing manufacturing facilities.

A portion of the use of the Net Proceeds of the Fresh Issue of Equity Shares in the Offer is at the discretion of the management of our Company. As described in the section titled "*Objects of the Offer*" on page 120, we intend to use the Net Proceeds for various purposes, including but not limited to, (i) funding capital expenditure towards expansion of our existing manufacturing facility at Mysuru, Karnataka – Unit- I, and near our existing manufacturing facility at Manesar, Haryana, and (ii) investment in our wholly owned Subsidiary, Kaynes Electronics Manufacturing Private Limited, for setting up a new facility at Chamarajanagar, Karnataka. We have estimated the total cost of such capital expenditure to be $\gtrless 2,482.30$ million.

Our Company may have to revise its management estimates from time to time on account of various factors, including factors beyond its control such as market conditions, competition, cost of commodities and interest, and consequently its requirements may change. Additionally, various risks and uncertainties, including those set forth in this section, may limit or delay our Company's efforts to use the Net Proceeds to achieve profitable growth in its business. The planned use of the Net Proceeds is based on current conditions and is subject to changes in external circumstances, costs, other financial conditions or business strategies. Any variation in the planned use of the Net Proceeds would require Shareholders' approval and may involve considerable time or cost overrun and in such an eventuality it may adversely affect our operations or business. Our Promoters will be required to provide an exit opportunity to such shareholders who do not agree to the proposal to vary the objects of the Offer, at such price, and in such manner, in accordance with our Articles of Association, Companies Act and the SEBI ICDR Regulations. Further, none of the objects of this Offer, for which the Net Proceeds will be utilized, have been appraised by any bank or financial institution.

62. We intend to utilise the Net Proceeds for funding our capital expenditure requirements and we are yet to place orders for such capital expenditure requirements. There is no assurance that we would be able to source such capital expenditure requirements in a timely manner or at commercially acceptable prices, which could adversely affect our expansion plans.

We propose to utilize \gtrless 2,482.30 million of our Net Proceeds towards (i) expansion of our existing facility at Mysuru, Karnataka – Unit - I, and near our existing facility at Manesar, Haryana, and (ii) investment in our wholly-owned Subsidiary, Kaynes Electronics Manufacturing Private Limited, for setting up a new facility at Chamarajanagar, Karnataka. For further information, see "*Objects of the Offer*" on page 120. We have not entered into any definitive agreements with any of the vendors, and have relied on the quotations received from vendors. Further, such total estimated cost and related fund requirements have not been appraised by any bank or financial institution or any other independent agency. While we have obtained the quotations from various vendors in relation to such capital expenditure, most of these quotations are valid for a certain period of time and may be subject to revisions, and other commercial and technical factors. We cannot assure you that we will be able to undertake such capital expenditure within the cost indicated by such quotations, that there will not be cost escalations and that we would be able to procure such equipment in a timely manner, or that we will complete our expansion works within the estimated timelines, and if not, obtain extensions for the quotations at reasonable cost to us, if at all. There is no assurance that we would be able to source such upgradation in a timely manner or at commercially acceptable prices, which could adversely affect our expansion plans and consequently, our business and results of operations.

63. We may be unable to adequately protect our intellectual property and may be subject to risks of infringement claims.



We have registered our brand name '*Kaynes Technology*' together with the logo **IECHNOLOGY** under class 9 of the Trade Marks Act, 1999. As of the date of this Red Herring Prospectus, our Company together with our Subsidiary have been granted four trademark registrations. For further information, see "*Government and Other Approvals – Intellectual Property Rights*" on page 403. However, there can be no assurance that third parties will not infringe upon our intellectual property, causing damage to our business prospects, reputation and goodwill. Our efforts to protect our intellectual property may not be adequate and may lead to erosion of our business value and our operations could be adversely affected. We may need to litigate in order to determine the validity of such claims and the scope of the proprietary rights of others. Any such litigation could be time consuming and costly and the outcome cannot be guaranteed. We may not be able to detect any unauthorized use or take appropriate and timely steps to enforce or protect its intellectual property.

64. Fraud, theft, employee negligence or similar incidents may adversely affect our results of operations and financial condition

Our operations may be subject to incidents of theft or damage to inventory. The business may also encounter some inventory loss on account of employee theft, vendor fraud and general administrative error. While we have not experienced any such instance in the past, there can be no assurance that we will not experience any fraud, theft, employee negligence, security lapse or similar incidents in the future, which could adversely affect our results of operations and financial condition. Additionally, losses due to theft, fire, breakage or damage caused by other casualties, could adversely affect our results of operations and financial condition.

65. We have acquired leasehold property from KIADB which was originally leased to Kaynes Packaging, an entity in which Savitha Ramesh, our Chairperson, Promoter and Whole-Time Director was a partner.

In Fiscal 2020, our Company acquired leasehold property located at Plot No. 119 in Sy. No. 45 and 52 of Metagalli Village, Mysuru, Karnataka, India, from KIADB, which was originally leased to Kaynes Packaging, a partnership firm in which Savitha Ramesh, our Chairperson, Promoter and Whole-Time Director was a partner. This lease was granted to our Company with the approval of KIADB, the lessor, with a right to convert a freehold at the end of two years starting from June 18, 2019, provided certain conditions mentioned in the agreement were met. Currently, this property is occupied by the mechanical development team of our Company and also contains an industrial shed for our use. However, currently we do not possess the leasehold rights required to operate and/or continue operation on this property as the lease has expired and our Company has made a request for converting the lease to sale under the relevant provisions of the lease deed. KIADB has acknowledged this request and is currently in the process of completing the process of selling the relevant parcel of land from KIADB to our Company. Further, our Company has also made a request for converting this lease to sale under the relevant provisions of the lease deed which has been acknowledged by KIADB and is currently under process. For further information see "*Financial Statements*" and "- *Certain of our manufacturing facilities, design facility, service centres and offices are located on leased premises.*" on pages 280 and 65, respectively.

66. The Offer Price, market capitalization to total revenue multiple and price to earnings ratio based on the Offer Price of our Company, may not be indicative of the market price of the Equity Shares on listing.

Our revenue from operations and restated profit after tax (i) for Fiscal 2022 was ₹ 7,062.49 million and ₹ 416.75 million, respectively; and (ii) for the three months ended June 30, 2022 was ₹ 1,992.67 million and ₹ 100.46 million, and the market capitalization to revenue (Fiscal 2022) multiple is [•] times and price to earnings ratio (based on Fiscal 2022 profit after tax for the year) is [•] at the upper end of the Price Band. The Offer Price of the Equity Shares is proposed to be determined on the basis of assessment of market demand for the Equity Shares offered through a book-building process, and certain quantitative and qualitative factors as set out in the section titled "*Basis for Offer Price*" on page 144 and the Offer Price, multiples and ratios may not be indicative of the market price of the Equity Shares on listing or thereafter.

Prior to the Offer, there has been no public market for the Equity Shares, and an active trading market on the Stock Exchanges may not develop or be sustained after the Offer. Listing and quotation does not guarantee that a market for the Equity Shares will develop, or if developed, the liquidity of such market for the Equity Shares.

The market price of the Equity Shares may be subject to significant fluctuations in response to, among other factors, variations in our operating results, market conditions specific to the industry we operate in, developments relating to India and international markets, regulatory amendments, strategic alliances, COVID-19 related or similar situations, volatility in the securities markets in India and other jurisdictions, variations in the growth rate of financial indicators, variations in revenue or earnings estimates by research publications, and changes in economic, legal and other regulatory factors. For further details, see KPIs in section "*Other Financial Information*" on page 352.

67. Our customers may engage in transactions in or with countries or persons that are subject to U.S. and other sanctions.

U.S. law generally prohibits U.S. persons from directly or indirectly investing or otherwise doing business in or with certain countries that are the subject of comprehensive sanctions and with certain persons or businesses that have been specially designated by the OFAC or other U.S. government agencies. Other governments and international or regional organisations also administer similar economic sanctions. We may enter into transactions with customers who may be doing business with, or located in, countries to which certain OFAC-administered and other sanctions apply. There can be no assurance that we will be able to fully monitor all of our transactions for any potential violation. If it were determined that transactions in which we participate violate U.S. or other sanctions, we could be subject to U.S. or other penalties, and our reputation and future business prospects in the United States or with U.S. persons, or in other jurisdictions, could be adversely affected. We rely on our staff to be up-to-date and aware of the latest sanctions in place. Further, investors in the Equity Shares could incur reputational or other risks as the result of our customers' dealings in or with countries or with persons that are the subject of U.S. sanctions.

External Risk Factors

68. Recent global economic conditions have been challenging and continue to affect the Indian market, which may adversely affect our business, financial condition, results of operations and prospects.

The Indian economy and its securities markets are influenced by economic developments and volatility in securities markets in other countries. Investors' reactions to developments in one country may have adverse effects on the market price of securities of companies located in other countries, including India. For instance, the economic downturn in the U.S. and several European countries during a part of Fiscal 2008 and 2009 adversely affected market prices in the global securities markets, including India. Negative economic developments, such as rising fiscal or trade deficits, or a default on national debt, in other emerging market countries may also affect investor confidence and cause increased volatility in Indian securities markets and indirectly affect the Indian economy in general. Any worldwide financial instability could also have a negative impact on the Indian economy, including the movement of exchange rates and interest rates in India and could then adversely affect our business, financial performance and the price of our Equity Shares.

Any other global economic developments or the perception that any of them could occur may continue to have an adverse effect on global economic conditions and the stability of global financial markets, and may significantly reduce global market liquidity and restrict the ability of key market participants to operate in certain financial markets. Any of these factors could depress economic activity and restrict our access to capital, which could have an adverse effect on our business, financial condition and results of operations and reduce the price of our equity shares. Any financial disruption could have an adverse effect on our business, future financial performance, shareholders' equity and the price of our Equity Shares.

69. Natural or man-made disasters, fires, epidemics, pandemics, acts of war, terrorist attacks, civil unrest and other events could materially and adversely affect our business.

Natural disasters (such as typhoons, flooding and earthquakes), epidemics, pandemics such as COVID-19 and man-made disasters, including acts of war, terrorist attacks and other events, many of which are beyond our control, may lead to economic instability, including in India or globally, which may in turn materially and adversely affect our business, financial condition and results of operations. Our operations may be adversely affected by fires, natural disasters and/or severe weather, which can result in damage to our property or inventory and generally reduce our productivity and may require us to evacuate personnel and suspend operations. Recent developments in the ongoing conflict between Russia and Ukraine has resulted in and may continue to result in a period of sustained instability across global financial markets, induce volatility in commodity prices, adversely impact availability of natural gas which may lead to delay in projects in the gas sector, increase logistics times and costs, increase borrowing costs, cause outflow of capital from emerging markets and may lead to overall slowdown in economic activity in India. Any terrorist attacks or civil unrest as well as other adverse social, economic and political events in India or countries to who we sell our products could have a negative effect on us. Such incidents could also create a greater perception that investment in Indian companies involves a higher degree of risk and could have an adverse effect on our business and the price of the Equity Shares. A number of countries in Asia, including India, as well as countries in other parts of the world, are susceptible to contagious diseases and, for example, have had confirmed cases of diseases such as the highly pathogenic H7N9, H5N1 and H1N1 strains of influenza in birds and swine and more recently, the COVID-19 virus. A worsening of the current outbreak of COVID-19 pandemic or future outbreaks of COVID-19 virus or a similar contagious disease could adversely affect the global economy and economic activity in the region. As a result, any present or future outbreak of a contagious disease could have a material adverse effect on our business and the trading price of the Equity Shares.

70. Any downgrading of India's sovereign debt rating by an international rating agency could have a negative impact on our business and results of operations.

Our borrowing costs and our access to the debt capital markets depend significantly on the sovereign credit ratings of India. Any adverse revisions to credit ratings for India and other jurisdictions we operate in by international rating agencies may adversely impact our ability to raise additional financing. This could have an adverse effect on our ability to fund our growth on favourable terms and consequently adversely affect our business and financial performance and the price of the Equity Shares.

71. If there is any change in laws or regulations, including taxation laws, or their interpretation, such changes may significantly affect our financial statements.

The regulatory environment in which we operate is evolving and is subject to change. The GoI may implement new laws or other regulations that could affect the component industry, which could lead to new compliance requirements, including requiring us to obtain approvals and licenses from the GoI and other regulatory bodies, or impose onerous requirements. New compliance requirements could increase our costs or otherwise adversely affect our business, financial condition and results of operations. Further, the manner in which new requirements will be enforced or interpreted can lead to uncertainty in our operations and could adversely affect our operations. Accordingly, any adverse regulatory change in this regard could lead to fluctuation of price points of various input costs and thereby increase our operational cost.

The Taxation Laws (Amendment) Act, 2019, also prescribes certain changes to the income tax rate applicable to companies in India. According to this Act, companies can henceforth voluntarily opt in favour of a concessional tax regime (subject to no other special benefits/exemptions being claimed), which would ultimately reduce the effective tax rate (on gross basis) for Indian companies from 34.94% to approximately 25.17%. Any such future amendments may affect our ability to claim exemptions that we have historically benefited from, and such exemptions may no longer be available to us. Any adverse order passed by the appellate authorities/ tribunals/ courts would have an effect on our profitability. Due to COVID -19 pandemic, the Government of India had also passed the Taxation and Other Laws (Relaxation of Certain Provisions) Act, 2020, implementing relaxations from certain requirements under, amongst others, the Central Goods and Service Tax Act, 2017 and Customs Tariff Act, 1975.

Further, as GST is implemented, there can be no assurance that we will not be required to comply with additional procedures or obtain additional approvals and licenses from the government and other regulatory bodies or that they will not impose onerous requirements and conditions on our operations. With the implementation of GST, we are obligated to pass on any benefits accruing to us as result of the transition to GST to the consumer thereby limiting our benefits. In order for us to utilise input credit under GST, the entire value chain has to be GST compliant, including us. While we are and will continue to adhere to the GST rules and regulations, there can be no assurance that our suppliers and dealers will do so. Any such failure may result in increased cost on account of non-compliance with the GST and may adversely affect our business and results of operations.

The Government of India announced the union budget for Fiscal 2023, following which the Finance Bill, 2022 ("Finance Bill") was introduced in the Lok Sabha on February 1, 2022. Subsequently, the Finance Bill received the assent from the President of India on March 30, 2022, and became the Finance Act, 2022 ("Finance Act"). There is no certainty on the impact of Finance Act on tax laws or other regulations, which may adversely affect the Company's business, financial condition, results of operations or on the industry in which we operate. Investors are advised to consult their own tax advisors and to carefully consider the potential tax consequences of owning Equity Shares. Unfavourable changes in or interpretations of existing, or the promulgation of new, laws, rules and regulations including foreign investment and stamp duty laws governing our business and operations could result in us being deemed to be in contravention of such laws and may require us to apply for additional approvals.

Similarly, changes in other laws may require additional compliances and/or result in us incurring additional expenditure. For instance, the Government of India has notified four labour codes which are yet to come into force as on the date of this Red Herring Prospectus, namely, (i) the Code on Wages, 2019, (ii) the Industrial Relations Code, 2020; (iii) the Code on Social Security, 2020; and (iv) the Occupational Safety, Health and Working Conditions Code, 2020. Such codes will replace the existing legal framework governing rights of workers and labour relations. While the rules for implementation under these codes have not been notified, we are yet to determine the impact of all or some such laws on our business and operations which may restrict our ability to grow our business in the future. Once these codes are in force, we may be required to incur additional expenditure to ensure compliance with them. We may incur increased costs and other burdens relating to compliance with such new requirements, which may also require significant management time and other resources, and any failure to comply may adversely affect our business, results of operations and prospects. Uncertainty in the applicability, interpretation or implementation of any amendment to, or change in, governing law, regulation or policy, including by reason of an absence, or a limited body, of administrative or judicial precedent may be time consuming as well as costly for us to resolve and may impact the viability of our current businesses or restrict our ability to grow our businesses in the future.

72. Financial instability in other countries may cause increased volatility in Indian financial markets.

The Indian market and the Indian economy are influenced by economic and market conditions in other countries, including conditions in the United States, Europe and certain emerging economies in Asia. Financial turmoil in Asia, United States, United Kingdom, Russia and elsewhere in the world in recent years has adversely affected the Indian economy. Any worldwide financial instability may cause increased volatility in the Indian financial markets and, directly or indirectly, adversely affect the Indian economy and financial sector and us. Although economic conditions vary across markets, loss of investor confidence in one emerging economy may cause increased volatility across other economies, including India. Financial instability in other parts of the world could have a global influence and thereby negatively affect the Indian economy. Financial disruptions could materially and adversely affect our business, prospects, financial condition, results of operations and cash flows. Further, economic developments globally can have a significant impact on our principal markets. Concerns related to a trade war between large economies may lead to increased risk aversion and volatility in global capital markets and consequently have an impact on the Indian economy.

In addition, China is one of India's major trading partners and there are rising concerns of a possible slowdown in the Chinese economy as well as a strained relationship with India, which could have an adverse impact on the trade relations between the two countries. In response to such developments, legislators and financial regulators in the United States and other jurisdictions, including India, implemented a number of policy measures designed to add stability to the financial markets. However, the overall long-term effect of these and other legislative and regulatory efforts on the global financial markets is uncertain, and they may not have the intended stabilizing effects. Any significant financial disruption could have a material adverse effect on our business, financial condition and results of operation. These developments, or the perception that any of them could occur, have had and may continue to have a material adverse effect on global financial markets, and may significantly reduce global market liquidity, restrict the ability of key market participants to operate in certain financial markets or restrict our access to capital. This could have a material adverse effect on our business, financial condition and results of operations and reduce the price of the Equity Shares.

73. If inflation were to rise in India, we might not be able to increase the prices of our services at a proportional rate thereby reducing our margins.

Inflation rates in India have been volatile in recent years, and such volatility may continue in the future. India has experienced high inflation in the recent past. Increased inflation can contribute to an increase in interest rates and increased costs to our business, including increased costs of transportation, wages, raw materials and other expenses relevant to our business. High fluctuations in inflation rates may make it more difficult for us to accurately estimate or control our costs. Any increase in inflation in India can increase our expenses, which we may not be able to adequately pass on to our customers, whether entirely or in part, and may adversely affect our business and financial condition. In particular, we

might not be able to reduce our costs or entirely offset any increases in costs with increases in prices for our products. In such case, our business, results of operations, cash flows and financial condition may be adversely affected. Further, the Government has previously initiated economic measures to combat high inflation rates, and it is unclear whether these measures will remain in effect. There can be no assurance that Indian inflation levels will not worsen in the future.

Risks Relating to the Equity Shares and this Offer

74. Investors may not be able to enforce a judgment of a foreign court against us, our Directors, the Book Running Lead Managers or any of their directors and executive officers in India respectively, except by way of a law suit in India.

Our Company is a company incorporated under the laws of India and all of our Directors are located in India. A majority of our assets, our Key Managerial Personnel and officers are also located in India. As a result, it may not be possible for investors to effect service of process upon our Company or such persons in jurisdictions outside India, or to enforce judgments obtained against such parties outside India. Furthermore, it is unlikely that an Indian court would enforce foreign judgments if that court was of the view that the amount of damages awarded was excessive or inconsistent with public policy, or if judgments are in breach or contrary to Indian law. In addition, a party seeking to enforce a foreign judgment in India is required to obtain approval from the RBI to execute such a judgment or to repatriate outside India any amounts recovered.

Recognition and enforcement of foreign judgments is provided for under Section 13 and Section 44A of the Code of Civil Procedure, 1908. India is not party to any international treaty in relation to the recognition or enforcement of foreign judgments. India has reciprocal recognition and enforcement of judgments in civil and commercial matters with only a limited number of jurisdictions, such as the United Kingdom, United Arab Emirates, Singapore and Hong Kong. In order to be enforceable, a judgment from a jurisdiction with reciprocity must meet certain requirements established in the Indian Code of Civil Procedure, 1908. The CPC only permits the enforcement and execution of monetary decrees in the reciprocating jurisdiction, not being in the nature of any amounts payable in respect of taxes, other charges, fines or penalties. Judgments or decrees from jurisdictions which do not have reciprocal recognition with India, including the United States, cannot be enforced by proceedings in execution in India. Therefore, a final judgment for the payment of money rendered by any court in a non-reciprocating territory for civil liability, whether or not predicated solely upon the general laws of the non-reciprocating territory, would not be directly enforceable in India. The party in whose favour a final foreign judgment in a non-reciprocating territory is rendered may bring a fresh suit in a competent court in India based on the final judgment within three years of obtaining such final judgment. However, it is unlikely that a court in India would award damages on the same basis as a foreign court if an action were brought in India or that an Indian court would enforce foreign judgments if it viewed the amount of damages as excessive or inconsistent with the public policy in India. Further, there is no assurance that a suit brought in an Indian court in relation to a foreign judgment will be disposed of in a timely manner. In addition, any person seeking to enforce a foreign judgment in India is required to obtain the prior approval of the RBI to repatriate any amount recovered, and we cannot assure that such approval will be forthcoming within a reasonable period of time, or at all, or that conditions of such approval would be acceptable. Such amount may also be subject to income tax in accordance with applicable law.

75. The trading volume and market price of the Equity Shares may be volatile following the Offer.

The market price of the Equity Shares may fluctuate as a result of, among other things, the following factors, some of which are beyond our control:

- quarterly variations in our results of operations;
- results of operations that vary from the expectations of securities analysts and investors;
- results of operations that vary from those of our competitors;
- changes in expectations as to our future financial performance, including financial estimates by research analysts and investors;
- a change in research analysts' recommendations;
- announcements by us or our competitors of significant acquisitions, strategic alliances, joint operations or capital commitments;
- announcements by third parties or governmental entities of significant claims or proceedings against us;
- new laws and governmental regulations applicable to our industry;
- additions or departures of key management personnel;
- changes in exchange rates;
- fluctuations in stock market prices and volume; and
- general economic and stock market conditions.

Changes in relation to any of the factors listed above could adversely affect the price of the Equity Shares.

76. Fluctuation in the exchange rate between the Indian Rupee and foreign currencies may have an adverse effect on the value of our Equity Shares, independent of our operating results.

On listing, our Equity Shares will be quoted in Indian Rupees on the Stock Exchanges. Any dividends in respect of our Equity Shares will also be paid in Indian Rupees and subsequently converted into the relevant foreign currency for repatriation, if required. Any adverse movement in currency exchange rates during the time taken for such conversion may reduce the net dividend to foreign investors. In addition, any adverse movement in currency exchange rates during the proceeds from a sale of Equity Shares outside India, for example, because of a delay in regulatory approvals that may be required for the sale of Equity Shares may reduce the proceeds received by Shareholders. For example, the exchange rate between the Indian Rupee and the U.S. dollar has fluctuated substantially in recent years and may continue to fluctuate substantially in the future, which may have an adverse effect on the returns on our Equity Shares, independent of our operating results.

77. The Offer Price of the Equity Shares may not be indicative of the market price of the Equity Shares after the Offer.

The Offer Price of the Equity Shares will be determined by our Company and the Selling Shareholders in consultation with the Book Running Lead Managers through the Book Building Process. This price will be based on numerous factors, as described under "*Basis for Offer Price*" on page 144 and may not be indicative of the market price for the Equity Shares after the Offer. The market price of the Equity Shares could be subject to significant fluctuations after the Offer, and may decline below the Offer Price. We cannot assure you that you will be able to resell their Equity Shares at or above the Offer Price. For further details, see KPIs in section "*Other Financial Information*" on page 352.

78. Investors may be subject to Indian taxes arising out of income arising on the sale of the Equity Shares.

Under current Indian tax laws, unless specifically exempted, capital gains arising from the sale of equity shares in an Indian company is generally taxable in India. A securities transaction tax ("STT") is levied on and collected by an Indian stock exchange on which equity shares are sold. Any gain realized on the sale of listed equity shares held for more than 12 months may be subject to long-term capital gains tax in India at the specified rates depending on certain factors, such as STT paid, the quantum of gains and any available treaty exemptions. Accordingly, you may be subject to payment of long-term capital gains to payment of STT, on the sale of any Equity Shares held for more than 12 months. STT will be levied on and collected by a domestic stock exchange on which the Equity Shares are sold. Further, any capital gains tax in India. While non-residents may claim tax treaty benefits in relation to such capital gains income, generally, Indian tax treaties do not limit India's right to impose tax on capital gains arising from the sale of shares of an Indian to company.

Further, the Finance Act, 2020 ("Finance Act 2020"), passed by the Parliament of India, stipulates the sale, transfer and issue of certain securities through exchanges, depositories or otherwise to be charged with stamp duty. The Finance Act 2020 has also clarified that, in the absence of a specific provision under an agreement, the liability to pay stamp duty in case of sale of certain securities through stock exchanges will be on the buyer, while in other cases of transfer for consideration through a depository, the onus will be on the transferor. The stamp duty for transfer of certain securities, other than debentures, on a delivery basis is currently specified under the Finance Act 2020 at 0.015% and on a non-delivery basis is specified at 0.003% of the consideration amount. These amendments have come into effect from July 1, 2020. Under the Finance Act 2020, any dividends paid by an Indian company will be subject to tax in the hands of the shareholders at applicable rates. Such taxes will be withheld by the Indian company paying dividends.

Additionally, the Finance Act does not require DDT to be payable in respect of dividends declared, distributed or paid by a domestic company after March 31, 2020, and accordingly, such dividends would not be exempt in the hands of the shareholders, both resident as well as non-resident. The Company may or may not grant the benefit of a tax treaty (where applicable) to a non-resident shareholder for the purposes of deducting tax at source pursuant to any corporate action including dividends.

More recently, with the Finance Bill scheduled to be passed in the ongoing budget session of the Parliament, we cannot predict whether any amendments made pursuant to the Finance Act 2022 would have an adverse effect on our business, financial condition, future cash flows and results of operations. Unfavourable changes in or interpretations of existing, or the promulgation of new, laws, rules and regulations including foreign investment and stamp duty laws governing our business and operations could result in us being deemed to be in contravention of such laws and may require us to apply for additional approvals.

There is no certainty on the impact of Financial Bill once passed on tax laws or other regulations, which may adversely affect the Company's business, financial condition, results of operations or on the industry in which we operate. Investors are advised to consult their own tax advisors and to carefully consider the potential tax consequences of owning Equity Shares.

79. There is no guarantee that our Equity Shares will be listed on the Stock Exchanges in a timely manner or at all.

In accordance with Indian law and practice, permission for listing and trading of our Equity Shares will not be granted until after certain actions have been completed in relation to this Offer and until Allotment of Equity Shares pursuant to this Offer.

In accordance with current regulations and circulars issued of SEBI, our Equity Shares are required to be listed on the stock exchanges within such time as mandated under UPI Circulars, subject to any change in the prescribed timeline in this regard. However, we cannot assure you that the trading in our Equity Shares will commence in a timely manner or at all. Any failure or delay in obtaining final listing and trading approvals may restrict your ability to dispose of your Equity Shares.

80. Investors will not be able to sell immediately on an Indian stock exchange any of the Equity Shares they purchase in the Offer.

The Equity Shares will be listed on the Stock Exchanges. Pursuant to applicable Indian laws, certain actions must be completed before the Equity Shares can be listed and trading in the Equity Shares may commence. Investors' book entry, or 'demat' accounts with depository participants in India, are expected to be credited within one working day of the date on which the Basis of Allotment is approved by the Stock Exchanges. The Allotment of Equity Shares in the Offer and the credit of such Equity Shares to the applicant's demat account with depository participant could take approximately five Working Days from the Bid/ Offer Closing Date and trading in the Equity Shares upon receipt of final listing and trading approvals from the Stock Exchanges is expected to commence within six Working Days of the Bid/ Offer Closing Date. There could be a failure or delay in listing of the Equity Shares on the Stock Exchanges. Any failure or delay in obtaining the approval or otherwise commence trading in the Equity Shares would restrict investors' ability to dispose of their Equity Shares. There can be no assurance that the Equity Shares will be credited to investors' demat accounts, or that trading in the Equity Shares will commence, within the time periods specified in this risk factor. We could also be required to pay interest at the applicable rates if allotment is not made, refund orders are not dispatched or demat credits are not made to investors within the prescribed time periods.

81. Any future issuance of Equity Shares, or convertible securities or other equity linked instruments by us may dilute your shareholding and sale of Equity Shares by shareholders with significant shareholding may adversely affect the trading price of the Equity Shares.

We may be required to finance our growth through future equity offerings. Any future equity issuances by us, including a primary offering of Equity Shares, convertible securities or securities linked to Equity Shares including through exercise of employee stock options, may lead to the dilution of investors' shareholdings in our Company. Any future equity issuances by us or sales of our Equity Shares by our shareholders may adversely affect the trading price of the Equity Shares, which may lead to other adverse consequences including difficulty in raising capital through offering of our Equity Shares or incurring additional debt. In addition, any perception by investors that such issuances or sales might occur may also affect the market price of our Equity Shares. There can be no assurance that we will not issue Equity Shares, convertible securities or securities linked to Equity Shares or that our Shareholders will not dispose of, pledge or encumber their Equity Shares in the future.

82. Under Indian law, foreign investors are subject to investment restrictions that limit our ability to attract foreign investors, which may adversely affect the trading price of the Equity Shares.

Under foreign exchange regulations currently in force in India, transfer of shares between non-residents and residents are freely permitted (subject to certain restrictions), if they comply with the pricing guidelines and reporting requirements specified by the RBI. If the transfer of shares, which are sought to be transferred, is not in compliance with such pricing guidelines or reporting requirements or falls under any of the exceptions referred to above, then a prior regulatory approval will be required. Additionally, shareholders who seek to convert Rupee proceeds from a sale of shares in India into foreign currency and repatriate that foreign currency from India require a no-objection or a tax clearance certificate from the Indian income tax authorities.

In addition, pursuant to the Press Note No. 3 (2020 Series), dated April 17, 2020, issued by the DPIIT, which has been incorporated as the proviso to Rule 6(a) of the FEMA Non-debt Rules, all investments under the foreign direct investment route by entities of a country which shares land border with India or where the beneficial owner of the Equity Shares is situated in or is a citizen of any such country, can only be made through the Government approval route, as prescribed in the Consolidated FDI Policy dated October 15, 2020 and the FEMA Rules. Further, in the event of transfer of ownership of any existing or future foreign direct investment in an entity in India, directly or indirectly, resulting in the beneficial ownership falling within the aforesaid restriction/purview, such subsequent change in the beneficial ownership will also require approval of the Government of India.

We cannot assure investors that any required approval from the RBI or any other governmental agency can be obtained on any particular terms or at all. For further information, see "*Restrictions on Foreign Ownership of Indian Securities*" on page 446.

83. Significant differences exist between Ind AS and other accounting principles, such as U.S. GAAP and IFRS, which investors may be more familiar with and may consider material to their assessment of our financial condition.

Our Restated Consolidated Financial Statements for Fiscal 2020, 2021 and 2022 and the three months ended June 30, 2022, have been prepared and presented in conformity with Ind AS. Ind AS differs in certain significant respects from Indian GAAP, IFRS, U.S. GAAP and other accounting principles with which prospective investors may be familiar in other countries. If our financial statements were to be prepared in accordance with such other accounting principles, our results of operations, cash flows and financial position may be substantially different. Prospective investors should review the accounting policies applied in the preparation of our financial statements and consult their own professional advisers for an understanding of the differences between these accounting principles and those with which they may be more familiar. Any reliance by persons not familiar with Indian accounting practices on the financial disclosures presented in this Red Herring Prospectus should be limited accordingly.

84. The determination of the Price Band is based on various factors and assumptions and the Offer Price of the Equity Shares may not be indicative of the market price of the Equity Shares after the Offer. Further, the current market price of some securities listed pursuant to certain previous issues managed by the Book Running Lead Managers is below their respective issue prices.

The determination of the Price Band is based on various factors and assumptions, and will be determined by our Company in consultation with the BRLMs. Furthermore, the Offer Price of the Equity Shares will be determined by our Company and Selling Shareholders in consultation with the BRLMs through the Book Building Process. These will be based on numerous factors, including factors as described under "*Basis for the Offer Price*" on page 144 and may not be indicative of the market price for the Equity Shares after the Offer.

In addition to the above, the current market price of securities listed pursuant to certain previous initial public offerings managed by the BRLMs is below their respective issue price. For further information, see "*Other Regulatory and Statutory Disclosures – Price information of past issues handled by the BRLMs*" on page 410. The factors that could affect the market price of the Equity Shares include, among others, broad market trends, financial performance and results of our Company post-listing, and other factors beyond our control. We cannot assure you that an active market will develop or sustained trading will take place in the Equity Shares or provide any assurance regarding the price at which the Equity Shares will be traded after listing.

85. Qualified Institutional Buyers and Non-Institutional Bidders are not permitted to withdraw or lower their Bids (in terms of quantity of Equity Shares or the Bid amount) at any stage after submitting a bid, and Retail Individual Bidders are not permitted to withdraw their Bids after Bid/Offer Closing Date.

Pursuant to the SEBI ICDR Regulations, QIBs and Non-Institutional Bidders are required to block the Bid amount on submission of the Bid and are not permitted to withdraw or lower their Bids (in terms of quantity of equity shares or the Bid Amount) at any stage after submitting a Bid. Similarly, Retail Individual Bidders can revise or withdraw their Bids at any time during the Bid/Offer Period and until the Bid/ Offer Closing date, but not thereafter. While we are required to complete all necessary formalities for listing and commencement of trading of the Equity Shares on all Stock Exchanges where such Equity Shares are proposed to be listed, including Allotment, within six Working Days from the Bid/ Offer Closing Date or such other period as may be prescribed by the SEBI, events affecting the investors' decision to invest in the Equity Shares, including adverse changes in international or national monetary policy, financial, political or economic conditions, our business, results of operations, cash flows or financial condition may arise between the date of submission of the Bid and Allotment.

We may complete the Allotment of the Equity Shares even if such events occur, and such events may limit the investors' ability to sell the Equity Shares Allotted pursuant to the Offer or cause the trading price of the Equity Shares to decline on listing. Therefore, QIBs and Non-Institutional Bidders will not be able to withdraw or lower their bids following adverse developments in international or national monetary policy, financial, political or economic conditions, our business, results of operations, cash flows or otherwise between the dates of submission of their Bids and Allotment.

86. Holders of Equity Shares may be restricted in their ability to exercise pre-emptive rights under Indian law and thereby may suffer future dilution of their ownership position.

Under the Companies Act, a company having share capital and incorporated in India must offer its holders of equity shares pre-emptive rights to subscribe and pay for a proportionate number of equity shares to maintain their existing ownership percentages before the issuance of any new equity shares, unless the pre-emptive rights have been waived by adoption of a special resolution. However, if the laws of the jurisdiction the investors are located in does not permit them to exercise their pre-emptive rights without our filing an offering document or registration statement with the applicable authority in such jurisdiction, the investors will be unable to exercise their pre-emptive rights unless we make such a filing. If we elect not to file a registration statement, the new securities may be issued to a custodian, who may sell the securities for the investor's benefit. The value the custodian receives on the sale of such securities and the related transaction costs cannot be predicted. In addition, to the extent that the investors are unable to exercise pre-emption rights granted in respect of the Equity Shares held by them, their proportional interest in us would be reduced.

87. A third-party could be prevented from acquiring control of us post this Offer, because of anti-takeover provisions under Indian law.

As a listed Indian entity, there are provisions in Indian law that may delay, deter or prevent a future takeover or change in control of our Company. Under the Takeover Regulations, an acquirer has been defined as any person who, directly or indirectly, acquires or agrees to acquire shares or voting rights or control over a company, whether individually or acting in concert with others. Although these provisions have been formulated to ensure that interests of investors/shareholders are protected, these provisions may also discourage a third party from attempting to take control of our Company subsequent to completion of the Offer. Consequently, even if a potential takeover of our Company would result in the purchase of the Equity Shares at a premium to their market price or would otherwise be beneficial to our shareholders, such a takeover may not be attempted or consummated because of Takeover Regulations.

88. Rights of shareholders of companies under Indian law may be more limited than under the laws of other jurisdictions.

Our Articles of Association, composition of our Board, Indian laws governing our corporate affairs, the validity of corporate procedures, directors' fiduciary duties, responsibilities and liabilities, and shareholders' rights may differ from those that would apply to a company in another jurisdiction. Shareholders' rights under Indian law may not be as extensive and wide-spread as shareholders' rights under the laws of other countries or jurisdictions. Investors may face challenges in asserting their rights as shareholder of our Company than as a shareholder of an entity in another jurisdiction.

89. Compliance with provisions of Foreign Account Tax Compliance Act may affect payments on the Equity Shares.

The U.S. "Foreign Account Tax Compliance Act" (or "FATCA") imposes a new reporting regime and potentially, imposes a 30% withholding tax on certain "foreign passthru payments" made by certain non-U.S. financial institutions (including intermediaries). If payments on the Equity Shares are made by such non-U.S. financial institutions (including an intermediaries), this withholding may be imposed on such payments if made to any non-U.S. financial institution (including information to the payer, to the extent such payments are considered "foreign passthru payments". Under current guidance, the term "foreign passthru payment" is not defined and it is therefore not clear whether and to what extent payments on the Equity Shares would be considered "foreign passthru payments". The United States has entered into intergovernmental agreements with many jurisdictions (including India) that modify the FATCA withholding regime described above. It is not yet clear how the intergovernmental agreements will require us or other financial institutions to withhold or report on payments on the Equity Shares to the extent they are treated as "foreign passthru payments". Prospective investors should consult their tax advisors regarding the consequences of FATCA, or any intergovernmental agreement or non-U.S. legislation implementing FATCA, to their investment in Equity Shares.

SECTION III – INTRODUCTION

THE OFFER

The following table sets forth details of the Offer:

Equity Shares Offered	
Offer ⁽¹⁾	Up to [●] Equity Shares, aggregating up to ₹ [●] million
The Offer comprises of:	
Fresh Issue ^{(1) (7)}	Up to [•] Equity Shares, aggregating up to ₹ 5,300 million
Offer for Sale ⁽²⁾	Up to 5,584,664 Equity Shares, aggregating up to ₹ [•] million by
	the Selling Shareholders
<i>Of which</i>	
Offer for Sale by Promoter Selling Shareholder	Up to 2,084,664 Equity Shares, aggregating up to ₹ [•] million
Offer for Sale by Investor Selling Shareholder	Up to 3,500,000 Equity Shares, aggregating up to ₹ [•] million
Consisting of	
Employee Reservation Portion ⁽⁴⁾⁽⁸⁾	Up to [●] Equity Shares aggregating up to ₹ 15 million
The Net Offer consists of:	
QIB Portion ⁽³⁾⁽⁴⁾	Not more than [●] Equity Shares aggregating up to ₹ [●] million
of which:	
- Anchor Investor Portion ⁽³⁾	Up to [•] Equity Shares
- Net QIB Portion (assuming the Anchor Investor Portion is	[•] Equity Shares
fully subscribed)	
of which:	
a) Mutual Fund Portion (5% of the Net QIB Portion)	[•] Equity Shares
b) Balance for all QIBs including Mutual Funds	[•] Equity Shares
Non-Institutional Portion ⁽⁵⁾⁽⁶⁾	Not less than [●] Equity Shares aggregating up to ₹ [●] million
Of which	
One-third portion of the Non-Institutional Portion available for	[•] Equity Shares
allocation to Non-Institutional Bidders with a Bid size of more than	
₹ 200,000 and up to ₹ 1,000,000	
Two-third portion of the Non-Institutional Category available for	[•] Equity Shares
allocation to Non-Institutional Bidders with a Bid size of more than	
₹ 1,000,000	
Retail Portion ⁽⁶⁾	Not less than [●] Equity Shares aggregating up to ₹ [●] million
Pre and post-Offer Equity Shares	
Equity Shares outstanding prior to the Offer	49,113,536 Equity Shares
Equity Shares outstanding after the Offer	[•] Equity Shares
Use of Net Proceeds	Our Company will not receive any proceeds from the Offer for
	Sale. See "Objects of the Offer" on page 120 for information about
	the use of the proceeds from the Fresh Issue.

⁽¹⁾ The Offer has been authorised by our Board of Directors pursuant to resolution dated March 31, 2022 and the Fresh Issue has been authorised by our Shareholders pursuant to the resolutions passed at their meetings each dated April 1, 2022. Further, our Board has taken on record the approval for the Offer for Sale by the Selling Shareholders pursuant to its resolution dated April 8, 2022.

(2) Each of the Selling Shareholder, severally and not jointly, confirms that the respective portion of the Offered Shares have been held by them are accordingly eligible for being offered for sale in the Offer as required under Regulation 8 of the SEBI ICDR Regulations as stated below:

S. No.	Name of the Selling Shareholder	Date of consent letter	Number of Offered Shares
1.	Ramesh Kunhikannan	April 7, 2022 and October 21, 2022	Up to 2,084,664
2.	Freny Firoze Irani	April 7, 2022 and October 21, 2022	Up to 3,500,000
Total			Up to 5,584,664

For more details, see "Other Regulatory and Statutory disclosures – Authority for the Offer" beginning on page 404.

⁽³⁾ Our Company in consultation with the BRLMs, may allocate up to 60% of the QIB Portion to Anchor Investors on a discretionary basis. The QIB Portion will accordingly be reduced for the Equity Shares allocated to Anchor Investors. One-third portion of the Anchor Investor Portion shall be reserved for domestic Mutual Funds, subject to valid Bids being received from domestic Mutual Funds at or above the Anchor Investor Allocation Price. In the event of under-subscription in the Anchor Investor Portion, the remaining Equity Shares shall be added to the Net QIB Portion. 5% of the Net QIB Portion shall be available for allocation on a proportionate basis to Mutual Funds only, and the remainder of the Net QIB Portion shall be available for allocation on a proportionate basis (other than Anchor Investors), including Mutual Funds, subject to valid Bids being received at or above the Offer Price. In the event the aggregate demand from Mutual Funds is less than as specified above, the balance Equity Shares available for Allotment in the Mutual Fund Portion will be added to the Net QIB Portionately to the QIB Bidders (other than Anchor Investors) in proportionately to the QIB Bidders (other than Anchor Investors) in proportionately to the QIB Bidders (other than Anchor Investors) in proportionately to the QIB Bidders (other than Anchor Investors) in proportionately to the QIB Bidders (other than Anchor Investors) in proportionately to the QIB Bidders (other than Anchor Investors) in proportionately to the QIB Bidders (other than Anchor Investors) in proportionately to the WIB Bidders (other than Anchor Investors) and allocated proportionately to the QIB Bidders (other than Anchor Investors) in proportion to their Bids. For details, see "Offer Procedure" on page 427.

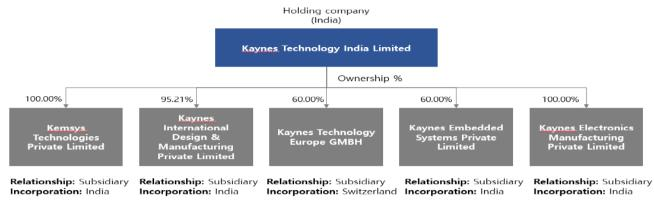
- (4) Subject to valid Bids being received at or above the Offer Price, under-subscription, if any, in any category except in the QIB Portion, would be allowed to be met with spill over from any other category or combination of categories of Bidders at the discretion of our Company in consultation with the BRLMs and the Designated Stock Exchange, subject to Applicable Law. The unsubscribed portion, if any, in the Employee Reservation Portion (after such allocation up to ₹500,000), shall be added to the Net Offer. Under subscription, if any, in any category except the QIB Portion, would be allowed to be met with spill-over from any other category, or combination of categories at the discretion of the Company, the BRLMs and the Designated Stock Exchange, subject to applicable law. In the event of under-subscription in the Offer, subject to receiving minimum subscription for 90% of the Fresh Issue and compliance with Rule 19(2)(b) of the Securities Contracts (Regulation) Rules, 1957, the Allotment for the valid Bids will be made pro rata towards Equity Shares offered by Selling Shareholders. For details, see "Offer Structure" on page 423.
- ⁽⁵⁾ Not less than 15% of the Net Offer shall be available for allocation to Non-Institutional Investors of which one-third portion of the Non-Institutional Portion will be available for allocation to Non-Institutional Bidders with a Bid size of more than ₹ 200,000 and up to ₹ 1,000,000 and two-third portion of the Non-Institutional Portion will be available for allocation to Non-Institutional Bidders with a Bid size of more than ₹ 1,000,000 and under-subscription in either of these two sub-categories of Non-Institutional Portion may be allocated to Non-Institutional Bidders in the other subcategory of Non-Institutional Portion.
- (6) Allocation to Bidders in all categories, except the Anchor Investor Portion, Non-Institutional Portion and the Retail Portion, of any, shall be made on a proportionate basis subject to valid Bids received at or above the Offer Price, as applicable. The allocation to each Retail Individual Bidder shall not be less than the minimum Bid Lot, subject to availability of Equity Shares in the Retail Portion and the remaining available Equity Shares, if any, shall be allocated on a proportionate basis. The allocation to each Non-Institutional Investor shall not be less than Minimum NIB Application Size, subject to availability of Equity Shares in the Non-Institutional Portion and the remaining available Equity Shares, if any, shall be allocated on a proportionate basis. Allocation to Anchor Investors shall be on a discretionary basis. For details, see "Offer Procedure" on page 427.
- (7) Our Company has, in consultation with the BRLMS, undertaken the Pre-IPO Placement of 2,338,760 Equity Shares aggregating to ₹ 1,300.00 million. For details, see "Definitions and Abbreviations" "Capital Structure History of Equity Share Capital" and "Offer Document Summary Size of the pre-IPO placement and allottees, upon completion of the placement" at pages 1,103 and 34, respectively.
- ⁽⁸⁾ Unless the Employee Reservation Portion is under-subscribed, the value of allocation to an Eligible Employee Bidding in the Employee Reservation Portion shall not exceed ₹200,000. In the event of under-subscription in the Employee Reservation Portion (if any), the unsubscribed portion will be available for allocation and Allotment, proportionately to all Eligible Employees who have Bid in excess of ₹200,000, subject to the maximum value of Allotment made to such Eligible Employee not exceeding ₹500,000. The unsubscribed portion, if any, in the Employee Reservation Portion (after such allocation up to ₹500,000), shall be added to the Net Offer.

For details, including in relation to grounds for rejection of Bids, see "Offer Structure "and "Offer Procedure" on pages 423 and 427, respectively. For details of the terms of the Offer, see "Terms of the Offer" on page 417.

SUMMARY OF FINANCIAL INFORMATION

The summary financial information presented below should be read in conjunction with "Financial Information" and "Management's Discussion and Analysis of Financial Condition and Results of Operations" beginning on pages 280 and 356, respectively.

Our Organizational Structure:



The below table shows details of operations of our Subsidiaries and the revenue from operations generated by such Subsidiaries for the periods indicated:

Name of the	Operations	Re	venue from ope	rations (₹ mil	lion)
Subsidiary		Fiscal 2020	Fiscal 2021	Fiscal 2022	For the three months ended June 30, 2022
Kemsys Technologies Private Limited	It provides IOT solutions such as sensors and IO, edge processing, connectivity and monitoring solutions through device engineering, digital engineering, manufacturing and firmware engineering.	68.53	43.43	48.23	6.10
Kaynes International Design & Manufacturing Private Limited	It is involved in end-to-end procurement, assembly, manufacturing and testing of HVAC controllers.	112.66	317.63	334.98	69.57
Kaynes Technology Europe GMBH	It is engaged in consultancy and sales of manufacturing services and related technical services for the electronic manufacturing services industry.	8.98	16.01	15.37	3.97
Kaynes Embedded Systems Private Limited	Currently there are no business operations. However, it was incorporated for dealing in embedded computer software technology allied equipment including for computer aided design, manufacturing and telecommunications and to install or hire computer and allied equipment and to run and conduct bureau of computer service and in particular develop, design, programme, conduct feasibility studies and act as advisors in matters relating to management, marketing, and manufacturing	-	-	-	-
Kaynes Electronics Manufacturing Private Limited	Our Company intends to set up a new facility at Chamarajanagar, Karnataka under this Subsidiary as disclosed in the section " <i>Objects of the Offer</i> " on page 120.	-	-	-	-

Restated Consolidated Statement of Assets and Liabilities

Particulars	As at June 30,	As at March 31,	As at March 31,	As at March 31,
	2022	2022	2021	2020
A. ASSETS				
Non-Current Assets				
Property, plant and equipment	636.24	639.58	570.65	502.22
Capital work-in-progress	45.60	44.20	10.06	49.75
Intangible assets	272.51	289.73	126.94	45.14
Intangible under development	67.23	39.09	116.17	69.70
Rights-of-Use Assets	196.56	180.62	78.58	86.40
Goodwill	23.44	23.44	23.44	23.44
Financial assets	17.00	15.16	16.00	15.07
(i) Investments	17.66	15.16	16.89	15.97
(ii) Loans and deposits	57.74 32.67	58.28	31.48	26.14
(iii) Other financial assets	67.76	35.28 35.17	13.00	12.96
Other non-current assets Total non-current assets	1,417.41	1,360.55	14.51 1,001.72	44.90 876.62
Current Assets	1,417.41	1,300.55	1,001.72	0/0.02
Inventories	2,901.04	2,263.78	1,638.65	1,511.10
Financial assets:	2,901.04	2,203.78	1,038.03	1,311.10
i) Trade receivables	2,321.92	1,977.26	1,217.48	936.49
ii)Cash and cash equivalents	2,321.92	68.74	30.50	936.49
iii)Bank balances other than cash and	i			7.43
cash equivalents	151.04	147.20	112.05	115.37
iv)Loans and deposits	28.84	16.91	18.20	51.18
v)Other financial assets	4.85	2.74	2.02	6.79
Other current assets	784.42	387.02	173.05	276.17
Total current assets	6,215.22	4,863.65	3,191.95	2,904.53
Total current assets	0,213.22	4,005.05	5,171.75	2,704.55
TOTAL ASSETS	7,632.63	6,224.20	4,193.67	3,781.15
B. EQUITY AND LIABILITIES				
Equity				
Equity Share Capital	461.58	461.58	68.00	68.00
Instruments entirely equity in nature	3.79	3.79	10.80	-
Other Equity	1,661.84	1,560.48	1,307.78	958.98
Non-controlling interest	12.86	11.32	9.05	5.49
Total equity	2,140.07	2,037.17	1,395.63	1,032.47
Liabilities				
Non-Current Liabilities				
Financial Liabilities				
i) Borrowings	325.45	292.79	170.86	97.96
ii) Lease liabilities	191.72	163.35	64.36	90.17
Deferred Tax Liabilities (Net)	80.32	67.75	52.41	79.06
Long Term Provisions	51.80	41.75	32.01	27.14
Total non-current liabilities	649.29	565.64	319.64	294.33
Current Liabilities				
Financial Liabilities:		1 100 17		
i) Short-term borrowings	1,538.31	1,402.67	1,223.81	1,340.31
ii) Trade payables				
- Total outstanding dues of micro enterprises and small enterprises	74.30	47.92	66.34	52.90
- Total outstanding dues to other				
than micro enterprises and small	2,632.59	1,592.64	887.98	867.91
enterprises	,	,		
iii) Other financial liabilities	84.54	77.29	65.90	59.89
iv) Lease liabilities	22.45	31.96	25.43	3.57
Current tax liabilities (net)	171.80	155.53	16.45	7.85
Other current liabilities	308.19	303.29	185.82	119.36
Short-term provisions	11.09	10.09	6.67	2.56
Total Current Liabilities	4,843.27	3,621.39	2,478.40	2,454.35
Total Liabilities	5,492.56	4,187.03	2,798.04	2,748.68
Total Equity and Liabilities	7,632.63	6,224.20	4,193.67	3,781.15

Restated Consolidated Statement of Profit and Loss

(In ₹ million)

	Three months	Year ended	Year ended March	Year ended March
Particulars	period ended June 30, 2022	March 31, 2022	31, 2021	31, 2020
Income	,			
Revenue from operations	1,992.67	7,062.49	4,206.27	3,682.38
Finance Income	6.99	12.43	10.62	11.97
Other Income	0.11	28.62	29.74	7.31
Total Income (A)	1,999.77	7,103.54	4,246.63	3,701.66
Expenses				
Cost of materials consumed	1,585.27	4,931.07	2,822.99	2,603.38
Changes in inventories of Finished goods and traded goods	(179.97)	(36.77)	38.23	(186.58)
Employee Benefit Expenses	183.94	602.35	458.99	424.31
Finance Cost	72.67	255.87	239.79	236.02
Depreciation and amortization	12.01	255.07	23).1)	230.02
expense	45.70	131.62	100.76	83.79
Other Expenses	157.77	629.13	477.15	427.94
Total Expenses (B)	1,865.38	6,513.27	4,137.91	3,588.86
Restated profit before tax (A-B)=C	134.39	590.27	108.72	112.80
Tax Expenses				
Income taxes - Current tax	34.71	153.07	36.23	19.55
- Earlier year tax adjustments	-	-	-	(0.47)
Deferred tax Charge/ (Credit)	(0.78)	20.45	(24.84)	0.17
Total tax expense (D)	33.93	173.52	11.39	19.25
Restated profit after tax (C -	55.75		11.07	
D)=E	100.46	416.75	97.33	93.55
Related other comprehensive				
income / (loss)				
Items that will not be reclassified subsequently to profit or loss				
Re-measurement gains/ (losses) on				
defined benefit plans	2.20	(1.68)	(5.41)	9.16
Exchange differences in	(1.01)		(1.50)	0.07
translating financial statements of	(1.81)	-	(1.70)	0.06
foreign operations	(1.01)	(0.15)	1.70	(2.22)
Income tax effect	(1.01)	(0.15)	1.79	(3.22)
Other comprehensive income for the period/year, net of tax (F)	(0.62)	(1.83)	(5.32)	6.00
Restated total comprehensive income for the period / year, net	99.84	414.92	92.01	99.55
of tax (E+F) Less: Share of Profit /(Loss) of				
minority interest	1.54	2.27	3.56	(1.20)
Total comprehensive income for the period/year, net of tax	98.30	412.65	88.45	100.75
Earnings per share (nominal				
value of Rs. 10 each)				
Basic*	2.14	9.70	2.28	2.32
Diluted	2.11	8.93	2.15	2.32

*The above EPS computation is after considering bonus issue

Restated Consolidated Statement of Cash Flow

For the three End X						
Particulars	months period ended June 30, 2022	For the Year ended March 31, 2022	For the Year ended March 31, 2021	For the Year ended March 31, 2020		
Cash flow from						
operating activities Net profit before extraordinary items and tax	134.39	590.27	108.72	112.80		
Adjustments for :						
Depreciation and Amortisation Expense	45.70	131.62	100.76	83.79		
Provision for doubtful debts			-	-		
Lease straight lining adjustment			-	-		
Provision for Withholding tax receivable			-	-		
Fair valuation impact of Security deposit			-	-		
Unrealised foreign exchange gain (net)	0.03	0.03	(0.13)	1.63		
Interest expense	72.67	255.87	239.79	236.02		
Interest on Income tax	(6.02)	(10.50)	-	-		
Interest income Operating profit before working	(6.83)	(10.59)	(6.71)	(7.63)		
capital changes, extraordinary items	245.96	967.20	442.43	426.61		
Adjustments for:						
(Increase)/ decrease in Inventories	(637.26)	(625.13)	(127.55)	(293.28)		
(Increase)/Decrease in Trade receivables	(344.66)	(759.78)	(280.99)	293.12		
(Increase)/Decrease in Loans and Advances and other assets	(443.56)	(290.92)	160.48	(120.26)		
Increase/(Decrease) in Trade payable and other liabilities	1,097.34	920.62	102.03	164.93		
Increase/(Decrease) in Provisions	11.05	13.16	8.98	(0.10)		
Cash Generated (used in) / From Operations	(71.13)	225.15	305.38	471.02		
Income tax Received / (Paid)	-	(14.06)	(28.08)	(18.55)		
Net Cash from Operating Activities	(71.13)	211.09	277.30	452.47		
Cash Flow from Investing Activities						
Purchase of fixed assets	(70.62)	(422.44)	(249.95)	(312.23)		
Sale of fixed assets			-	-		
Interest Received	6.83	10.59	6.71	7.63		
Proceeds from Sale of investments / fixed deposits matured	(6.34)	(33.42)	2.40	205.34		
Net cash generated from investing activities	(70.13)	(445.27)	(240.84)	(99.26)		
Net Cash from/(used) in Financing Activities (C)						

Particulars	For the three months period ended June 30, 2022	For the Year ended March 31, 2022	For the Year ended March 31, 2021	For the Year ended March 31, 2020
Proceeds from issue of				
Share Capital :				
- Equity	-	0.00	-	-
- Preference	-	3.79	10.80	-
Share Premium received :				
- Equity	-	0.01	-	-
- Preference	-	223.70	259.20	-
Repayment of long term borrowings	32.66	121.93	72.90	(197.50)
Proceeds from short term borrowings	135.64	178.86	(116.50)	79.39
Interest expense	(72.67)	(255.87)	(239.79)	(236.02)
Net Cash from/(used) in Financing Activities	95.63	272.42	(13.39)	(354.13)
Net Increase in Cash and Cash Equivalents	(45.63)	38.24	23.07	(0.92)
Cash and cash equivalents as on April 1	68.74	30.50	7.43	8.35
Cash and cash equivalents at the end of period	23.11	68.74	30.50	7.43
Components of cash and cash equivalents				
Balance with scheduled banks on:				
- on Current Account	21.33	68.04	30.19	4.51
- on deposit accounts	-	-	0.18	0.15
Cash on Card			-	-
Cash on Hand	1.78	0.70	0.13	2.77
Cash and cash equivalents at the end of period	23.11	68.74	30.50	7.43

GENERAL INFORMATION

Our Company was incorporated on March 28, 2008 at Mysore, Karnataka as a private limited company under the Companies Act, 1956, with the name 'Kaynes Technology India Private Limited' pursuant to a certificate of incorporation granted by the RoC. Subsequently, the name of our Company was changed to 'Kaynes Technology India Limited' upon conversion of our Company into a public limited company pursuant to a special resolution passed by our Shareholders on March 24, 2022 and the fresh certificate of incorporation was issued by the RoC consequent upon change of name on conversion to public limited company on March 31, 2022. For further details relating to the changes in the name and registered office of our Company, see "*History and Certain Corporate Matters*" on page 241.

Corporate Identity Number: U29128KA2008PLC045825

Company Registration Number: 045825

Registered and Corporate Office of our Company

Kaynes Technology India Limited

23-25, Belagola, Food Industrial Estate, Metagalli P.O., Mysuru – 570016, Karnataka, India **Website:** www.kaynestechnology.co.in

Address of the Registrar of Companies

Our Company is registered with the Registrar of Companies, Karnataka at Bangalore which is situated at the following address:

Registrar of Companies, Karnataka at Bangalore

Kendriya Sadan, 2nd Floor E – Wing, Koramangala Bangalore – 560 034 Karnataka, India

Board of Directors

As on the date of this Red Herring Prospectus, our Board comprises of the following Directors:

Name	Designation	DIN	Address
Ramesh Kunhikannan	Managing Director	02063167	128/11, Rukmini, Emerald Enclave, Belavadi, Mandya – 571606, Karnataka, India
Savitha Ramesh	Chairperson and Whole- time Director	01756684	128/11 Rukmani, Emerald Enclave, Belavadi Post, Mandya -571606, Karnataka, India
Jairam Paravastu Sampath	Whole-time Director and Chief Financial Officer	08064368	103, Bougainvilla, Sankalp Central Park, Jawa Main Road, Old Jawa Factory, Yadavagiri, Mysuru- 570020, Karnataka, India
Anup Kumar Bhat	Independent Director	06470857	361, Rainbow Drive, Doddakennahalli, Sarjapur Road, Bengaluru Rural – 560035, Karnataka, India
Vivekanandah Ramasamy	Independent Director	06563820	Plot no 16 & 17, Maruthi Nagar, Krishnagiri Main Road Hosur, Krishnagiri – 635109, Tamil Nadu, India
Koshy Alexander	Independent Director	07896084	59, 2nd Main, Jaladarshini Bel Layout, New Bel Road, Bengaluru – 560094, Karnataka
Murali S G	Independent Director	00348902	No 8 Shruthi, 515 Housing Colony, Hal 3rd Stage, Bengaluru – 560075, Karnataka

Name	Designation	DIN	Address		
Poornima Ranganath	Independent Director	00349450	No. 187, 37th Cross, 18th Main, 4th T Block, Jayanagar, Bangalore – 560 041, Karnataka, India		

For further details of our Board of Directors, see "Our Management" beginning on page 256.

Company Secretary and Compliance Officer

Srividhya Narayanan is the Company Secretary and Compliance Officer of our Company. Her contact details are as follows:

Srividhya Narayanan

23-25, Belagola, Food Industrial Estate, Metagalli P.O., Mysuru - 570016, Karnataka, India **Tel**: +91 82125 82595 **E-mail:** kaynestechcs@kaynestechnology.net

Filing of this Red Herring Prospectus

A copy of the Draft Red Herring Prospectus has been filed electronically with SEBI at cfddil@sebi.gov.in, in accordance with the instructions issued by the SEBI on March 27, 2020, in relation to "Easing of Operational Procedure – Division of Issues and Listing – CFD" and has also been uploaded on the SEBI intermediary portal at siportal.sebi.gov.in as specified in Regulation 25(8) of the SEBI ICDR Regulations and the SEBI circular no. SEBI/HO/CFD/DIL1/CIR/P/2018/011 dated January 19, 2018.

A copy of this Red Herring Prospectus, along with the material contracts and documents required to be filed under Section 32 of the Companies Act, 2013 has been filed with the RoC and a copy of the Prospectus required to be filed under Section 26 of the Companies Act, 2013 would be filed with the RoC at its office and through the electronic portal at http://www.mca.gov.in.

BRLMs

DAM Capital Advisors Limited

(Formerly IDFC Securities Limited) One BKC, Tower C, 15th Floor, Unit No. 1511, Bandra Kurla Complex, Bandra (East), Mumbai – 400051, Maharashtra, India Tel: +91 22 4202 2500 E-mail: kaynes.ipo@damcapital.in Investor Grievance E-mail: complaint@damcapital.in Website: www.damcapital.in Contact Person: Chandresh Sharma/ Nidhi Gupta SEBI Registration No.: MB/INM000011336

Legal Counsel to the Company as to Indian Law

J. Sagar Associates

Sandstone Crest Sushant Lok Phase 1 Gurgaon 122 009, India **Tel:** +91 124 439 0600

Legal Counsel to the BRLMs as to Indian Law

Crawford Bayley & Co.

State Bank Building, 4th floor NGN Vaidya Marg, Fort Mumbai - 400 023, Maharashtra, India. **Tel:** +91 22 2266 3353

IIFL Securities Limited

IIFL Centre, Kamala City, Senapati Bapat Marg, Lower Parel (W), Mumbai 400013 Maharashtra, India Tel.: +91 22 4646 4728 E-mail: kaynes.ipo@iiflcap.com Investor Grievance E-mail: ig.ib@iiflcap.com Website: www.iiflcap.com Contact Person: Manish Jain/ Shirish Chikalge SEBI Registration No.: INM000010940

International Legal Counsel to the BRLMs

Hogan Lovells Lee & Lee

50 Collyer Quay #10-01 OUE Bayfront Singapore 049321 Tel: +65 6538 0900

Statutory Auditor to our Company

K. P. Rao & Co Chartered Accountants 2nd Floor, Poornima, 25, State Bank Road, Bangalore - 560 001. Karnataka, India. Tel: +91 80 2558 7385 Email: info@kprao.co.in Contact Person: Mohan R Lavi, Partner Peer Review Certificate Number: 012753 Firm Registration Number: 003135S

Changes in Statutory Auditors

Except as disclosed below, there has been no change in the Statutory Auditors of our Company during the last three years preceding the date of this RHP:

Name	Date of Change	Reason for Change
Varma & Varma, Chartered Accountants 424, 4 th 'C' Main, 6 th Cross, OMBR Layout, Banaswadi, Bangalore - 560043 Email: bangalore@varmaandvarma.com Firm Registration Number: 004532S Peer Review Certificate Number: 011759 K. P. Rao & Co, Chartered Accountant 2 nd Floor, Poornima, 25, State Bank Road, Bangalore - 560 001, Karnataka, India Tel: +91 80 2558 7385 Email: info@kprao.co.in Peer Review Certificate Number: 012753 Firm Registration Number: 003135S	November 29, 2021	K.P. Rao & Co were appointed pursuant to M/s. Varma and Varma retiring as per Section 39 of the Companies Act, 2013, upon expiry of their term of 10 years.

Registrar to the Offer

Link Intime India Private Limited

C-101, 1st Floor, 247 Park Lal Bahadur Shastri Marg Vikhroli (West), Mumbai 400 083 Maharashtra, India **Tel:** +91 810 811 4949 **E-mail:** kaynes.ipo@linkintime.co.in **Investor grievance e-mail:** kaynes.ipo@linkintime.co.in **Website:** www.linkintime.co.in **Contact person:** Shanti Gopalkrishnan **SEBI registration number:** INR000004058

Bankers to the Offer

Escrow Collection Bank(s) and Refund Bank(s)

HDFC Bank Limited

FIG – OPS Department – Lodha, I Think Techno Campus O 3 Level, Next to Kanjurmarg Railway Station, Kanjurmarg (East) Mumbai – 400042, Maharashtra, India **Tel:** +91 22 30752927/28/2914 **E-mail:** siddharth.jadhav@hdfcbank.com; eric.bacha@hdfcbank.com; vikas.rahate@hdfcbank.com; sachin.gawade@hdfcbank.com **Website:** www.hdfcbank.com **Contact Person:** Siddharth Jadhav, Eric Bacha, Vikas Rahate, Sachin Gawade **SEBI Registration No.:** INB100000063

Public Offer Account Bank(s)

ICICI Bank Limited

Capital Market Division, 163, 5th Floor, H.T. Parekh Marg, Backbag Reclamation, Churchgate, Mumbai - 400020 **Tel:** 022 68052182 **E-mail:** sagar.welekar@icicibank.com **Website:** www.icicibank.com **Contact Person:** Sagar Welekar **SEBI Registration No.:** INBI00000004

Sponsor Bank(s)

HDFC Bank Limited

FIG – OPS Department – Lodha,
I Think Techno Campus O 3 Level,
Next to Kanjurmarg Railway Station,
Kanjurmarg (East) Mumbai – 400042,
Maharashtra, India
Tel: +91 22 30752927/28/2914
E-mail: siddharth.jadhav@hdfcbank.com; eric.bacha@hdfcbank.com;
vikas.rahate@hdfcbank.com; sachin.gawade@hdfcbank.com
Website: www.hdfcbank.com
Contact Person: Siddharth Jadhav, Eric Bacha, Vikas Rahate, Sachin Gawade
SEBI Registration No.: INB100000063

ICICI Bank Limited

Capital Market Division, 163, 5th Floor, H.T. Parekh Marg, Backbag Reclamation, Churchgate, Mumbai - 400020 **Tel:** 022 68052182 **E-mail:** sagar.welekar@icicibank.com **Website:** www.icicibank.com **Contact Person:** Sagar Welekar **SEBI Registration No.:** INBI00000004

Bankers to our Company

Saraswat Co-operative Bank Limited

2909, New Kantharaj URS Road, Saraswathipuram, 1st Main, Mysuru – 570009 **Tel:** 821 2544666/2542266 **Email:** gangadhar.jamadar@saraswatbank.com

HDFC Bank Limited

Salco Center, 8/24, Richmond Road, Banaglore – 560025 **Tel:** 08066633042 **Email:** ranjeetkumar.mishra@hdfcbank.com

IndusInd Bank Limited

13/2, Embassy Heights, Unit 101, 2nd Floor, "B" Block, Magrath Road, Bangalore

Canara Bank

No. 442, 6th main Vijayanagar I stage, Mysuru – 570017, Karnataka **Tel:** 0821 2528355 **Email:** cb4966@canarabank.com

State Bank of India

SME Branch, Saraswathipuram, #7/3, M.R.N. Signature, Vishwamanava Double Road Saraswathipuram, Mysuru – 570 009 **Tel:** 0821-2417122, 24, 27 **Email:** sbi.04161@sbi.co.in

Sundaram Finance Limited

21, Patullos Road, Chennai - 600 002

Tel: 9731400033 Email: ramu.kamma@indusindbank.com **Tel:** 044 – 28521181 **Email:** investorservices@sundaramfinance.com

Syndicate Members

Sharekhan Limited

The Ruby 18th Floor, 29 Senapati Bapat Marg, Dadar (West), Mumbai - 400028, Maharashtra, India **Telephone**: 022 6116 9179 **E-mail**: pravin@sharekhan.com **Investor grievance e-mail**: myaccount@sharekhan.com, ipo@sharekhan.com **Website**: www.sharekhan.com **Contact Person**: Pravin Darji **SEBI Registration Number**: INB231073330/INB011073351

Monitoring Agency

Our Company has appointed ICRA Limited as the monitoring agency to monitor utilization of the Net Proceeds, in accordance with Regulation 41 of the SEBI ICDR Regulations, prior to the filing of this Red Herring Prospectus. Details of the Monitoring Agency are as follows:

ICRA Limited

B-710, Stateman House, 148,
Barakhamba Road, New Delhi, 110001
Tel: 080 43326421
E-mail: jayantac@icraindia.com
Website: www.icra.in
Contact Person: Jayanta Chatterjee

Appraising Entity

No appraising entity has been appointed in relation to the Offer.

Credit Rating

As this is an Offer of Equity Shares, there is no credit rating for the Offer.

IPO Grading

No credit rating agency registered with the SEBI has been appointed in respect of obtaining grading for the Offer.

Debenture Trustees

As this is an Offer of Equity Shares, no debenture trustee has been appointed for the Offer.

Green Shoe Option

No green shoe option is contemplated under the Offer.

Designated Intermediaries

Self-Certified Syndicate Banks

The banks registered with SEBI, which offer the facility of ASBA services, (i) in relation to ASBA, where the Bid Amount will be blocked by authorising an SCSB, a list of which is available on the website of SEBI at https://www.sebi.gov.in/sebiweb/other/OtherAction.do?doRecognisedFpi=yes&intmId=35 & https://www.sebi.gov.in/sebiweb/other/OtherAction.do?doRecognisedFpi=yes&intmId=34 and updated from time to time and at such other websites as may be prescribed by SEBI from time to time, (ii) in relation to RIBs using the UPI of Mechanism. а list which is available on the website of SEBI at https://sebi.gov.in/sebiweb/other/OtherAction.do?doRecognisedFpi=yes&intmId=40 or such other website as updated from time to time.

SCSBs and mobile applications enabled for UPI Mechanism

In accordance with SEBI Circular No. SEBI/HO/CFD/DIL2/CIR/P/2019/76 dated June 28, 2019 and SEBI Circular No. SEBI/HO/CFD/DIL2/CIR/P/2019/85 dated July 26, 2019, Retail Individual Bidders Bidding using the UPI Mechanism may apply through the SCSBs and mobile applications whose names appears on the website of the SEBI (https://www.sebi.gov.in/sebiweb/other/OtherAction.do?doRecognisedFpi=yes&intmId=40) & thtps://www.sebi.gov.in/sebiweb/other/OtherAction.do?doRecognisedFpi=yes&intmId=43, respectively and updated from time to time. A list of SCSBs and mobile applications, which are live for applying in public issues using UPI mechanism is provided as 'Annexure A' for the SEBI circular number SEBI/HO/CFD/DIL2/CIR/P/2019/85 dated July 26, 2019

Syndicate SCSB Branches

In relation to Bids (other than Bids by Anchor Investor) submitted to a member of the Syndicate, the list of branches of the SCSBs at the Specified Locations named by the respective SCSBs to receive deposits of Bid cum Application Forms from Syndicate available the members of the is on the website of the SEBI (https://www.sebi.gov.in/sebiweb/other/OtherAction.do?doRecognisedFpi=ves&intmId=35)and updated from time to time or any such other website as may be prescribed by SEBI from time to time. For more information on such branches collecting Bid cum Application Forms from the Syndicate at Specified Locations, see the website of the SEBI http://www.sebi.gov.in/sebiweb/other/OtherAction.do?doRecognised=yes as updated from time to time or any such other website as may be prescribed by SEBI from time to time.

Registered Brokers

Bidders can submit ASBA Forms in the Offer using the stock broker network of the stock exchange, i.e. through the Registered Brokers at the Broker Centres. The list of the Registered Brokers eligible to accept ASBA forms, including details such as postal address, telephone number and e-mail address, is provided on the websites of the Stock Exchanges at www.bseindia.com/Markets/PublicIssues/brokercentres_new.aspx? and www.nseindia.com/products/content/equities/ipos/ipo_mem_terminal.htm, respectively, as updated from time to time.

Registrar and Share Transfer Agents

The list of the RTAs eligible to accept ASBA Forms at the Designated RTA Locations, including details such as address, telephone number and e-mail address, is provided on the websites of the Stock Exchanges at www.bseindia.com/Static/Markets/PublicIssues/RtaDp.aspx? and www.nseindia.com/products/content/equities/ipos/asba_procedures.htm respectively, or such other websites as updated from time to time.

Collecting Depository Participants

The list of the CDPs eligible to accept ASBA Forms at the Designated CDP Locations, including details such as their name details. provided websites Stock and contact is on the of the Exchanges at www.bseindia.com/Static/Markets/PublicIssues/RtaDp.aspx? and www.nseindia.com/products/content/equities/ipos/asba procedures.htm, respectively, or such other websites as updated from time to time.

Experts

Except as stated below, our Company has not obtained any expert opinions:

Our Company has received written consent dated October 21, 2022 from K. P. Rao & Co, Chartered Accountants, Statutory Auditors of our Company, to include their name as required under Section 26 (5) of the Companies Act, 2013 read with SEBI ICDR Regulations, in this Red Herring Prospectus and as an "expert" as defined under Section 2(38) of the Companies Act, 2013 to the extent and in their capacity as our Statutory Auditors, and in respect of (i) their examination report dated September 17, 2022 on our Restated Consolidated Financial Statements; and (ii) their report dated October 21, 2022 on the Statement of Special Tax Benefits in this Red Herring Prospectus and such consent has not been withdrawn as on the date of this Red Herring Prospectus.

Our Company has received written consent dated October 19, 2022 from K. L. Arun, Independent Chartered Engineer to include their name as required under Section 26(5) of the Companies Act, 2013 read with SEBI ICDR Regulations, in this Red Herring Prospectus and as an "expert" as defined under Section 2(38) of the Companies Act, 2013 to the extent and in their capacity as Independent Chartered Engineer, in respect of its reports and certificates and such consent has not been withdrawn as on the date of this Red Herring Prospectus.

Our Company has received written consent dated October 19, 2022 from Resurgent India Limited, an independent consultant, issuing the detailed project report dated October 15, 2022, prepared for PCB, Electronics System & Design Services Space for our Company, to include their name, as required under Section 26(5) of the Companies Act, 2013 read with SEBI ICDR Regulations, in this Red Herring Prospectus and as an 'expert' under Section 2(38) of Companies Act, 2013 in respect of the DPR. Such consent has not been withdrawn up to the time of delivery of this Red Herring Prospectus.

Our Company has received written consent dated October 15, 2022 from RJN & Associates, to include their name in this Red Herring Prospectus and as an "expert" as defined under section 2(38) of the Companies Act, 2013 to the extent and in their capacity as Independent Chartered Accountant, in respect of its reports and certificates and such consent has not been withdrawn as on the date of this Red Herring Prospectus.

However, the term "expert" shall not be construed to mean an "expert" as defined under the U.S. Securities Act;

Inter-se allocation of responsibilities

The following table sets forth the inter-se allocation of responsibilities for various activities among the BRLMs:

Sr. No.	Activity	Responsibility	Co-ordination
1.	Capital structuring with the relative components and	DAM Capital and IIFL	DAM Capital
	formalities such as composition of debt and equity, type of		
2	instruments, and positioning strategy		
2.	Due diligence of Company including its operations / management / business plans / legal etc., Drafting and design	DAM Capital and IIFL	DAM Capital
	of Draft Red Herring Prospectus, Red Herring Prospectus and		
	Prospectus. Ensure compliance and completion of prescribed		
	formalities with the Stock Exchanges, SEBI and RoC		
	including finalisation of RHP, Prospectus, Offer Agreement,		
	and Underwriting Agreements and RoC filing		
3.	Drafting and approval of all statutory advertisements	DAM Capital and IIFL	DAM Capital
4.	Drafting and approval of basis of allotment advertisement, all	DAM Capital and IIFL	IIFL
	publicity material other than statutory advertisements as mentioned in point 3 above, including corporate advertising		
	and brochures and filing of media compliance report with		
	SEBI.		
5.	Appointment of Registrar and Ad agency	DAM Capital and IIFL	DAM Capital
6.	Appointment of all other intermediaries including Printer,	DAM Capital and IIFL	IIFL
	Banker (s) to the Offer, Syndicate, Monitoring Agency, etc.		
	(including coordination of all agreements)		
7.	Preparation of road show presentation and FAQs for the road	DAM Capital and IIFL	IIFL
8.	show team International institutional marketing of the Offer, which will	DAM Capital and IIFL	IIFL
0.	cover, inter alia:	DAM Capital and III'L	III'L
	 Institutional marketing strategy 		
	• Finalising the list and division of international investors		
	for one-to-one meetings		
	• Finalising international road show and investor meeting		
-	schedules		
9.	Domestic institutional marketing of the Offer, which will	DAM Capital and IIFL	DAM Capital
	cover, inter alia:		
	 Finalising the list and division of domestic investors for one-to-one meetings 		
	 Finalising domestic road show and investor meeting 		
	schedules		
10.	Conduct non-institutional marketing of the Offer	DAM Capital and IIFL	DAM Capital
11.	Conduct retail marketing of the Offer, which will cover, inter-	DAM Capital and IIFL	IIFL
	alia:		
	• Finalising media, marketing, public relations strategy and		
	publicity budget		
	Finalising collection centres		
	 Finalising centres for holding conferences for brokers etc. Fallow up on distribution of sublicity and Offer metazial 		
	 Follow-up on distribution of publicity and Offer material including form, RHP/Prospectus and deciding on the 		
	quantum of the Offer material		
	quantum of the offer material	l	

Sr. No.	Activity	Responsibility	Co-ordination
12.	Coordination with Stock Exchanges for book building	DAM Capital and IIFL	DAM Capital
	software, bidding terminals and mock trading, 1% security		
	deposit.		
13.	Managing the book and finalization of pricing in consultation	DAM Capital and IIFL	IIFL
	with Company and Selling Shareholder		
14.	Post-Offer activities – managing Anchor book related	DAM Capital and IIFL	IIFL
	activities and submission of letters to regulators post		
	completion of anchor allocation, management of escrow		
	accounts, finalisation of the basis of allotment based on		
	technical rejections, post Offer stationery and preparation of		
	CAN for Anchor Investors, essential follow-up steps including		
	follow-up with bankers to the Offer and Self Certified		
	Syndicate Banks and coordination with various agencies		
	connected with the post-offer activity such as registrar to the		
	offer, bankers to the offer, Self-Certified Syndicate Banks etc.		
	listing of instruments, demat credit and refunds/ unblocking of		
	funds, announcement of allocation and dispatch of refunds to Bidders, etc., provident of the ampliable STT on head the		
	Bidders, etc., payment of the applicable STT on behalf the		
	Selling Shareholder, coordination for investor complaints		
	related to the Offer, submission of final post issue report and coordination with SEBI and Stock Exchanges for refund of 1%		
	security deposit.		
í			

Book Building Process

Book building, in the context of the Offer, refers to the process of collection of Bids from investors on the basis of this Red Herring Prospectus and the Bid cum Application Forms and the Revision Forms within the Price Band. The Price Band will be decided by our Company and Selling Shareholders, in consultation with the BRLMs and Minimum Bid Lot will be decided by our Company, in consultation with the BRLMs, and will be advertised in all editions of Financial Express (a widely circulated English national daily newspaper), all editions of Jansatta (a widely circulated Hindi national daily newspaper) and Mysuru edition of Vijay Karnataka (a widely circulated Kannada daily newspaper, Kannada being the regional language of Karnataka where our Registered and Corporate Office is located), at least two Working Days prior to the Bid/Offer Opening Date and shall be made available to the Stock Exchanges for the purposes of uploading on their respective websites. Pursuant to the Book Building Process, the Offer Price shall be determined by our Company, in consultation with the BRLMs after the Bid/Offer Closing Date.

All bidders, except Anchor Investors, are mandatorily required to use ASBA process by providing the details of their respective ASBA Account in which the corresponding Bid Amount will be blocked by the SCSBs. Retail Individual Investors shall participate through the ASBA process by using the UPI Mechanism. Anchor Investors are not permitted to participate in the Offer through the ASBA process.

In accordance with the SEBI ICDR Regulations, QIBs and Non-Institutional Investors are not permitted to withdraw or lower the size of their Bids (in terms of the quantity of the Equity Shares or the Bid Amount) at any stage. Retail Individual Investors and Eligible Employees Bidding in the Employee Reservation Portion can revise their Bids during the Bid/ Offer Period and withdraw their Bids until the Bid/ Offer Closing Date. Further, Anchor Investors cannot withdraw their Bids after the Anchor Investor Bidding Date. Allocation to QIBs (other than Anchor Investors) and Non-Institutional Investors will be on a proportionate basis while allocation to Anchor Investors will be on a discretionary basis. For further details, see *"Terms of the Offer"* and *"Offer Procedure"* on pages 417 and 427, respectively.

The Book Building Process and the Bidding process are subject to change from time to time, and the Bidders are advised to make their own judgment about investment through the aforesaid processes prior to submitting a Bid in the Offer.

Bidders should note that the Offer is also subject to (i) final approval of RoC on Prospectus; and (ii) obtaining final listing and trading approvals from the Stock Exchanges, which our Company shall apply for after Allotment.

Each Bidder, by submitting a Bid in the Offer, will be deemed to have acknowledged the above restrictions and the terms of the Offer.

Explanation of Book Building and Price Discovery Process

For an explanation of the Book Building Process and the price discovery process, see "Offer Procedure" on page 427.

Underwriting Agreement

After the determination of the Offer Price and allocation of Equity Shares, but prior to the filing of the Prospectus with the RoC, our Company and the Selling Shareholders intend to enter into an Underwriting Agreement with the Underwriters for the Equity Shares proposed to be offered in the Offer.

The Underwriting Agreement is dated $[\bullet]$. Pursuant to the terms of the Underwriting Agreement, the obligations of each of the Underwriters will be several and will be subject to certain conditions specified therein. The Underwriters have indicated their intention to underwrite the following number of Equity Shares:

(This portion has been intentionally left blank and will be filled in before filing of the Prospectus with the RoC.)

Name, Address, Telephone Number and Email Address of the Underwriters	Indicative Number of Equity Shares to be Underwritten	Amount Underwritten (in ₹ million)
[•]	[•]	[•]

The abovementioned underwriting commitments are indicative and will be finalised after determination of the Offer Price and finalisation of the Basis of Allotment and subject to the provisions of the SEBI ICDR Regulations.

In the opinion of our Board (based on representations made by the Underwriters to our Company), the resources of the abovementioned Underwriters are sufficient to enable them to discharge their respective underwriting obligations in full. The abovementioned Underwriters are registered with the SEBI under Section 12(1) of the SEBI Act or registered as brokers with the Stock Exchanges. Our Board or duly constituted committee of our Board, at its meeting held on $[\bullet]$, has accepted and entered into the Underwriting Agreement mentioned above on behalf of our Company.

Allocation among the Underwriters may not necessarily be in proportion to their underwriting commitment set forth in the table above.

Notwithstanding the above table, the Underwriters shall be severally responsible for ensuring payment with respect to the Equity Shares allocated to investors respectively procured by them in accordance with the Underwriting Agreement. In the event of any default in payment, the respective Underwriter, in addition to other obligations defined in the Underwriting Agreement, will also be required to procure subscribers for or subscribe to the Equity Shares to the extent of the defaulted amount in accordance with the Underwriting Agreement. The Underwriting Agreement has not been executed as on the date of this Red Herring Prospectus and will be executed after determination of the Issue Price and allocation of Equity Shares, but prior to the filing of the Prospectus with the RoC. The extent of underwriting obligations and the Bids to be underwritten in the Offer shall be as per the Underwriting Agreement.

CAPITAL STRUCTURE

The share capital of our Company, as on the date of this Red Herring Prospectus, is set forth below.

C N		(In ₹, except share data)		
Sr. No.	Particulars	Aggregate value at face value (₹)	Aggregate value at Offer Price*	
А.	AUTHORIZED SHARE CAPITAL (1)			
	70,000,000 Equity Shares of face value of ₹ 10 each	700,000,000	-	
	2,000,000 Preference Shares of face value of ₹ 10 each	20,000,000		
	Total	720,000,000		
В.	ISSUED, SUBSCRIBED AND PAID-UP SHARE CAPITAL BEFORE THE OFFER			
	49,113,536 Equity Shares of face value of ₹ 10 each	491,135,360	[•]	
C.	PRESENT OFFER IN TERMS OF THIS RED HERRING PROSPECTUS			
	Offer of up to [•] Equity Shares of face value ₹ 10 aggregating to up to ₹ [•] million** ⁽²⁾	[•]		
	Of which			
	Fresh Issue of up to [●] Equity Shares of face value ₹ 10 aggregating to up to ₹ 5,300 million** ⁽²⁾	[•]	[•	
	Offer for Sale of up to 5,584,664 Equity Shares of face value ₹ 10 aggregating to up to ₹ [•] million ^{(2) (3)}	[•]	[•	
	Which includes			
	Employee Reservation Portion of up to [●] Equity Shares ⁽⁴⁾ aggregating to up to ₹ 15 million	[•]	[
	Net Offer to the public of up to [•] Equity Shares	[•]	[•	
D.	ISSUED, SUBSCRIBED AND PAID-UP SHARE CAPITAL AFTER THE OFFER			
	[●] Equity Shares of face value ₹ 10 each*	[•]		
Е	SECURITIES PREMIUM ACCOUNT	I		
	Before the Offer (as on the date of Red Herring Prospectus)		1,381,874,04	
	After the Offer***		[•	

* To be included upon finalization of Offer Price.

** Our Company has, in consultation with the BRLMs, undertaken the Pre-IPO Placement of 2,338,760 Equity Shares aggregating to ₹ 1,300.00 million. For details, see "Definitions and Abbreviations", "- History of Equity Share Capital" and "Offer Document Summary – Size of the pre-IPO placement and allottees, upon completion of the placement" at pages 1, 103 and 34, respectively..

*** Not adjusted for Offer expenses

⁽¹⁾ For details in relation to changes in the authorised share capital of our Company, see "History and Certain Corporate Matters – Amendments to the Memorandum of Association" on page 241.

⁽²⁾ The Offer has been authorized by our Board pursuant to the resolution passed at the board meeting dated March 31, 2022 and the Fresh Issue has been authorised by our Shareholders pursuant to their resolution dated April 1, 2022.

(3) Each Selling Shareholder, severally and not jointly, confirms that their respective portion of the Offered Shares have been held by such Selling Shareholders for a period of at least one year prior to filing of this Red Herring Prospectus and are eligible for the Offer for Sale in accordance with Regulation 8 of the SEBI ICDR Regulations.

⁽⁴⁾ Eligible Employees bidding in the Employee Reservation Portion must ensure that the maximum Bid Amount does not exceed ₹500,000. However, the initial Allotment to an Eligible Employee in the Employee Reservation Portion shall not exceed ₹200,000. Only in the event of an undersubscription in the Employee Reservation Portion post the initial Allotment, such unsubscribed portion may be Allotted on a proportionate basis to Eligible Employees Bidding in the Employee Reservation Portion, for a value in excess of ₹200,000, subject to the total Allotment to an Eligible Employee not exceeding ₹500,000.

Notes to the Capital Structure

1. Share Capital History of our Company

a. History of Equity Share capital

The following table sets forth the history of the Equity Share capital of our Company:

Date of allotment	Number of Equity Shares allotted	Face value per Equit y Share (₹)	Issue price per Equity Share (₹)	Nature of consideration	Nature of allotment	Name of allottees	Cumulative number of Equity Shares	Cumulative paid-up Equity Share capital (₹)
March 20, 2008	10,000	10	10	Cash	Initial subscription to the MoA	Ramesh Kunhikannan was allotted 9,500 Equity Shares and Savitha Ramesh was allotted 500 Equity Shares	10,000	100,000
May 31, 2008	990,000	10	61.02	Other than Cash [#]	Pursuant to the takeover of Kaynes Technology, a proprietary concern, by our Company	Ramesh Kunhikannan was allotted 990,000 Equity Shares	1,000,000	10,000,000
March 12, 2011	1,500,000	10	Not Applicable	Not Applicable	Bonus issue of Equity Shares in the ratio of three Equity Shares for every two Equity Shares held as on March 12, 2011	Ramesh Kunhikannan was allotted 1,499,250 Equity Shares and Savitha Ramesh was allotted 750 Equity Shares	2,500,000	25,000,000
September 1, 2012	2,450,000	10	Not Applicable	Not Applicable	Bonus issue of Equity Shares in the ratio of 0.98 Equity Shares for every 1 Equity Share held as on July 2, 2012	Ramesh Kunhikannan was allotted 2,448,775 Equity Shares and Savitha Ramesh was allotted 1,225 Equity Shares	4,950,000	49,500,000
April 4, 2016	150,000	10	100	Cash	Rights issue in the ratio of 150,000: 4,950,000	Ramesh Kunhikannan was allotted 150,000 Equity Shares^	5,100,000	51,000,000
September 21, 2017	1,699,992	10	Not Applicable	Not Applicable	Bonus issue of Equity Shares in the ratio of one Equity Share for every three Equity Shares held as on August 24, 2017	Ramesh Kunhikannan was allotted 1,699,167 Equity Shares and Savitha Ramesh was allotted 825 Equity Shares	6,799,992	67,999,920
June 24, 2020	10	10	249.99	Cash	Private placement	Freny Firoze Irani was allotted 10 Equity Shares	6,800,002	68,000,020
October 22, 2021	10	10	600	Cash	Private placement	Ganesh Cherapuram Balasubramanian was allotted 10 Equity Shares	6,800,012	68,000,120
December 25, 2021	10	10	600	Cash	Private placement	Bharadwaj Turlapati was allotted 10 Equity Shares	6,800,022	68,000,220
December 25, 2021	55,605	10	Not Applicable	Not Applicable	Bonus issue of Equity Shares in the ratio of 11,121 Equity Shares for every 95,998 CCPS held on December 20, 2021	Freny Firoze Irani was allotted 55,605 Equity Shares^^	6,855,627	68,556,270

Date of allotment	Number of Equity Shares allotted	Face value per Equit y Share (₹)	Issue price per Equity Share (₹)	Nature of consideration	Nature of allotment	Name of allottees	Cumulative number of Equity Shares	paid-up Equity Share capital (₹)
December 25, 2021	69,508	10	Not Applicable	Not Applicable	Bonus issue of Equity Shares in the ratio of 17,377 Equity Shares for every 150,000 CCPS Series A held on December 20, 2021	Freny Firoze Irani was allotted 69,508 Equity Shares^^^	6,925,135	69,251,350
December 27, 2021	332,415*	10	Not Applicable	Cash (₹ 250 paid for each CCPS at the time of subscription)	Allotment pursuant to conversion of 479,990 CCPS	Freny Firoze Irani was allotted 332,415 Equity Shares	7,257,550	72,575,500
December 27, 2021	435,451	10	Not Applicable	Cash (₹ 250 paid for each CCPS Series A at the time of subscription)	Allotment pursuant to conversion of 600,000 CCPS Series A	Freny Firoze Irani was allotted 435,451 Equity Shares	7,693,001	76,930,010
February 25, 2022	38,465,005	10	Not Applicable	Not Applicable	Bonus issue of Equity Shares in the ratio of five Equity Shares for every one Equity Share held on February 21, 2022	Refer footnote (1)	46,158,006	461,580,060
October 12, 2022	409,668	10	Not Applicable	Cash (₹ 600 paid for each CCPS Series B at the time of subscription)	Allotment pursuant to conversion of 250,000 CCPS Series B	Freny Firoze Irani was allotted 409,668 Equity Shares	46,567,674	465,676,740
October 12, 2022	136,554	10	Not Applicable	Cash (₹ 600 paid for each CCPS Series B at the time of subscription)	Allotment pursuant to conversion of 83,323 CCPS Series B	Ganesh Cherapuram Balasubramanian was allotted 136,554 Equity Shares	46,704,228	467,042,280
October 12, 2022	70,548	10	Not Applicable	Cash (₹ 600 paid for each CCPS Series C at the time of subscription)	Allotment pursuant to conversion of 45,823 CCPS Series C	AllotmentBharadwajpursuanttoTurlapatiwasconversionofallotted70,54845,823CCPSEquity Shares		467,747,760
October 12, 2022	1,439,237	10	555.85	Cash	Private placement (Pre-IPO Placement)	Acacia Banyan Partners was allotted 1,439,237 Equity Shares	48,214,013	482,140,130
October 14, 2022	8,99,523	10	555.85	Cash	Private placement (Pre-IPO Placement)	Volrado Venture Partners Fund II was allotted 899,523 Equity Shares	49,113,536	491,135,360

* Out of total 332,415 Equity Shares issued by way of CCPS Conversion to Freny Firoze Irani, 39,057 Equity Shares were transferred to East FiftyFour Pte Limited and 39,056 Equity Shares were transferred to North TwentyThree Pte Limited on February 21, 2022.

[#] The Form 2 filed with the RoC in relation to this allotment has erroneously mentioned 'Cash' as the form of consideration.

^ Pursuant to the offer letter for the rights issue and renunciation letter dated February 10, 2016 received from Savitha Ramesh, Shareholder of the Company as of the record date, i.e., February 1, 2016. Further, please note that other shareholders could not subscribe in the rights issue.

[^] Allotment of Equity Shares by way of the bonus issue of Equity Shares undertaken pursuant to a resolution of our shareholders dated December 24, 2021, pursuant to which our Company has issued and allotted 55,605 bonus equity shares in the ratio of 11,121 Equity Shares for every 95,998 CCPS as on December 20, 2021.

^ Allotment of Equity Shares by way of the bonus issue of Equity Shares undertaken pursuant to a resolution of our shareholders dated December 24, 2021, pursuant to

which our Company has issued and allotted 69,508 bonus equity shares in the ratio of 17,377 Equity Shares for every 150,000 CCPS Series A as on December 20, 2021.

Sr. No.	Name of the allottee	Number of Equity Shares allotted
1.	Ramesh Kunhikannan	33,983,350
2.	Freny Firoze Irani	4,074,380
3.	East FiftyFour Pte Limited	195,285
4.	North TwentyThree Pte Limited	195,280
5.	Savitha Ramesh	16,500
6.	Ganesh Cherapuram Balasubramanian	50
7.	Bharadwaj Turlapati	50
8.	Sunitha Shamsundar Bathija, representing Bathija Brothers	5
9.	Jayesh Kothari	5
10.	Bajaj Mukesh Kishorelal	5
11.	Lalit Kanunga HUF	5
12.	Ramesh Valecha HUF	5
13.	Geeth	5
14.	Priyesh Kumar representing Priyesh Enterprises	5
15.	Suresh Harilal representing Navkar Enterprises	5
16.	Rahul Kothari representing Kothari Finco	5
17.	Reena Kothari representing Soul Investments	5
18.	Chethan representing AJ Fincorp	5
19.	Dilip Kumar Sachdev, Shree Om Sai Associates	5
20.	Bathija Sanjay HUF	5
21.	P Manoharlal representing Manoharlal P CO	5
22.	A Chawla representing Amar Corporation	5
23.	Subash Lalchand Chhabria	5
24.	Girish Kumar representing Concard Partners	5
25.	Hitesh Kumar representing LM Credits	5
26.	Sangita Gopal Jadwani representing Shree Vinayaka Traders	5
27.	Renu M Makhija	5
28.	Sumen Valecha	5
29.	Ekkta Bathija	5
	Total	38,465,005

(1) List of allottees who were allotted Equity Shares pursuant to the Bonus issue is as follows:

b. History of Preference Share capital

The following table sets forth the history of the preference share capital of our Company:

Date of allotment	Number of CCPS allotted/c onverted	Face value per CCPS (₹)	Issue price per CCPS (₹)	Nature of considera tion	Nature of allotment	Name of allottees	Cumulative number of CCPS	Cumulative paid-up CCPS (₹)		
CCPS of face value ₹ 10 each										
June 24, 2020	479,990	10	250	Cash	Private Placement	Freny Firoze Irani was allotted 479,990 CCPS	479,990	4,799,900		
December 27, 2021	(479,990)	10	Not Applicable	Cash (₹ 250 paid for each CCPS at the time of subscripti on	Conversio n of CCPS to 332,415 Equity Shares	Freny Firoze Irani was allotted 479,990 CCPS and were converted into 332,415 Equity Shares	-	-		
CCPS Series A of fac	e value ₹ 10 e	ach				-				
November 19, 2020	600,000	10	250	Cash	Private Placement	Freny Firoze Irani was allotted 600,000 CCPS Series A	600,000	6,000,000		

				a . :=		1		
December 27, 2021	(600,000)	10	Not Applicable	Cash (₹ 250 paid for each CCPS Series A at the time of subscripti on	Conversio n of CCPS Series A to 435,451 Equity Shares	Freny Firoze Irani was allotted 600,000 CCPS Series A and were converted into 435,451 Equity Shares	-	-
CCPS Series B of face								
October 22, 2021	83,323	10	600	Cash	Private placement	Ganesh Cherapuram Balasubraman ian was allotted 83,323 CCPS Series B	83,323	833,230
November 1, 2021	250,000	10	600	Cash	Private placement	Freny Firoze Irani was allotted 250,000 CCPS Series B	333,323	3,333,230
October 12, 2022	(333,323) (333,323)	10	Not Applicable	Cash (₹ 600 paid for each CCPS Series B at the time of subscripti on)	Conversio n of CCPS Series B to 546,222 Equity Shares	(a) Ganesh Cherapuram Balasubraman ian was allotted 83,323 CCPS Series B and were converted into 136,554 Equity Shares; and (b) Freny Firoze Irani was allotted 250,000 CCPS Series B and were converted into 409,668 Equity Shares	-	-
CCPS Series C of face			600	<u> </u>	D !		050 146	2 501 460
December 25, 2021	45,823	10	600	Cash	Private placement	Bharadwaj Turlapati was allotted 45,823 CCPS Series C	379,146	3,791,460
October 12, 2022	(45,823)	10	Not Applicable	Cash (₹ 600 paid for each CCPS Series C at the time	Conversio n of CCPS Series C to 70,548 Equity Shares	Bharadwaj Turlapati was allotted 45,823 CCPS Series C and were converted into	-	-
				of subscripti on)		70,548 Equity Shares		

c. Shares issued for consideration other than cash or out of revaluation of reserves

Except as disclosed below, our Company has not issued any Equity Shares for consideration other than cash since its incorporation.

Date of allotment	Number of Equity Shares allotted	Face value per Equity Share (₹)	Issue price per Equity Share (₹)	Nature of allotment	Name of allottees	Benefits accrued to our Company
May 31, 2008	990,000	10	61.02	Pursuant to the takeover of Kaynes Technology, a proprietary concern, by our Company	Ramesh Kunhikannan was allotted 990,000 Equity Shares	-

Further, our Company has not issued any Equity Shares out of revaluation of reserves.

d. Shares issued under any scheme of arrangement

Our Company has not allotted any Equity Shares pursuant to any scheme approved under Sections 230 to 234 of the Companies Act, 2013, as applicable.

e. Issue of Shares at a price lower than the Offer Price in preceding one year from date of the Red Herring Prospectus

Other than as disclosed in "- *History of Equity Share Capital*" on page 103, our Company has not issued any Equity Shares or preference shares in the last one year preceding the date of this Red Herring Prospectus at a price which may be lower than the Offer Price

f. History of the share capital held by our Promoters and Selling Shareholders

As on the date of this Red Herring Prospectus, our Promoters hold, in the aggregate 39,184,484 Equity Shares, which constitutes 79.78% of the issued, subscribed and paid-up Equity Share capital of our Company.

g. Build-up of the shareholding of our Promoters in our Company

The details regarding the shareholding of our Promoters since incorporation of our Company is set forth in the table below.

Date of allotment/ transfer	Reason/ Nature of transaction	Number of Equity Shares	Nature of consideration	Face value (₹)	Issue price/ Transfer price per Equity Share (₹)	% of pre-Offer capital	% of post-Offer capital
Ramesh Kunhika	nnan						
March 20, 2008	Initial subscription to the MoA	9,500	Cash	10	10	0.02	[•]
May 31, 2008	Pursuant to the takeover of Kaynes Technology, a proprietary concern	990,000	Other than cash [#]	10	61.02	2.02	[•]
March 12, 2011	Bonus Issue	1,499,250	Not Applicable	10	Not Applicable	3.05	[•]
September 1, 2012	Bonus Issue	2,448,775	Not Applicable	10	Not Applicable	4.99	[•]
February 13, 2013	Transfer to Yogesh Madhu Talreja	(1)	Cash	10	10	Negligible	[•]
February 13, 2013	Transfer to Damador Tirthdas Bathija	(1)	Cash	10	10	Negligible	[•]
February 13, 2013	Transfer to G. Sunil Kumar- Karta, G Sunil Kumar HUF	(1)	Cash	10	10	Negligible	[•]
February 13, 2013	Transfer to M. Gopal Jadwani - Karta, M. Gopal Jadwani HUF	(1)	Cash	10	10	Negligible	[•]
February 13, 2013	Transfer to Mona Rajkumar Goklaney	(1)	Cash	10	10	Negligible	[•]
February 13, 2013	Transfer to Rajkumar T Goklaney- Karta, Rajkumar T Goklaney, HUF	(1)	Cash	10	10	Negligible	[•]

Date of allotment/ transfer	Reason/ Nature of transaction	Number of Equity Shares	Nature of consideration	Face value (₹)	Issue price/ Transfer price per Equity Share (₹)	% of pre-Offer capital	% of post-Offer capital
February 13, 2013	Transfer to Om Sai Associates represented by its partner Kumarswamy	(1)	Cash	10	10	Negligible	[•]
February 13, 2013	Transfer to Somya Roop Goklaney	(1)	Cash	10	10	Negligible	[•]
February 13, 2013	Transfer to Gabindran Krishnadas Chawla - Karta, Gabindran Krishnadas Chawla & Bros- HUF	(1)	Cash	10	10	Negligible	[•]
February 13, 2013	Transfer to Shanthi Bai	(1)	Cash	10	10	Negligible	[•]
February 13, 2013	Transfer to Prakashchand Kothari	(1)	Cash	10	10	Negligible	[•]
February 13, 2013	Transfer to Usha Hariram	(1)	Cash	10	10	Negligible	[•]
February 13, 2013	Transfer to Purshotam Tirthdas Bathija	(1)	Cash	10	10	Negligible	[•]
February 13, 2013	Transfer to Sunitha Shamsunder Bathija	(1)	Cash	10	10	Negligible	[•]
February 13, 2013	Transfer to Hariram Amarchand	(1)	Cash	10	10	Negligible	[•]
February 13, 2013	Transfer to Abishek Totlani	(1)	Cash	10	10	Negligible	[•]
November 12, 2013	Transfer to Sangita Gopal Jadwani	(1)	Cash	10	10	Negligible	[•]
November 12, 2013	Transfer to P Ajay Kumar- Karta, Ajay Kumar & Co, HUF	(1)	Cash	10	10	Negligible	[•]
November 12, 2013	Transfer to Madhu Motiram	(1)	Cash	10	10	Negligible	[•]
November 12, 2013	Transfer to Sunil Radhakishandas Kalro	(1)	Cash	10	10	Negligible	[•]
November 12, 2013	Transfer to Kanchan Sunil Kalro	(1)	Cash	10	10	Negligible	[•]
November 12, 2013	Transfer to Naraindas Lokumal Manwani	(1)	Cash	10	10	Negligible	[•]
April 02, 2014	Transfer to P. Manoharlal-Karta, P. Manoharlal, HUF	(1)	Cash	10	10	Negligible	[•]
April 02, 2014	Transfer to Hariram Amarchand	(1)	Cash	10	10	Negligible	[•]
April 02, 2014	Transfer to Suresh Naraindas Manwani	(1)	Cash	10	10	Negligible	[•]
April 02, 2014	Transfer to Chandrabai Naraindas Manwani	(1)	Cash	10	10	Negligible	[•]
April 02, 2014	Transfer to Sonia Roop Goklaney	(1)	Cash	10	10	Negligible	[•]
April 02, 2014	Transfer to Geetha Prabhu Chandnani	(1)	Cash	10	10	Negligible	[•]
April 02, 2014	Transfer to Rohini House Builders And Investment	(1)	Cash	10	10	Negligible	[•]
April 02, 2014	Transfer to Umesh Rohra	(1)	Cash	10	10	Negligible	[•]
April 02, 2014	Transfer to Hassanand Jethanand	(1)	Cash	10	10	Negligible	[•]

Date of allotment/ transfer	Reason/ Nature of transaction	Number of Equity Shares	Nature of consideration	Face value (₹)	Issue price/ Transfer price per Equity Share (₹)	% of pre-Offer capital	% of post-Offer capital
March 24, 2015	Transfer from P. Manoharlal-Karta, P. Manoharlal, HUF	1	Cash	10	10	Negligible	[•]
March 24, 2015	Transfer from Hariram Amarchand	1	Cash	10	10	Negligible	[•]
March 24, 2015	Transfer from Suresh Naraindas Manwani	1	Cash	10	10	Negligible	[•]
March 24, 2015	Transfer from Chandrabai Naraindas Manwani	1	Cash	10	10	Negligible	[•]
March 24, 2015	Transfer from Sonia Roop Goklaney	1	Cash	10	10	Negligible	[•]
March 24, 2015	Transfer from Geetha Prabhu Chandnani	1	Cash	10	10	Negligible	[•]
March 24, 2015	Transfer from Rohini House Builders & Investment	1	Cash	10	10	Negligible	[•]
March 24, 2015	Transfer from Umesh Rohra	1	Cash	10	10	Negligible	[•]
March 24, 2015	Transfer from Hassanand Jethanand	1	Cash	10	10	Negligible	[•]
April 4, 2016	Rights Issue	150,000	Cash	10	100	0.30	[•]
September 21, 2017	Bonus Issue	1,699,167	Not Applicable	10	Not Applicable	3.46	[•]
February 25, 2022	Bonus Issue	33,983,350	Not Applicable	10	Not Applicable	69.19	[•]
February 25, 2022	Gift to RK Family Trust	(100)	Not Applicable	10	Not Applicable	Negligible	[•]
October 20, 2022	Transfer to IIFL Special Opportunities Fund – Series 9	(323,067)	Cash	10	619.07	(0.66)	[•]
October 20, 2022	Transfer to IIFL Special Opportunities Fund – Series 10	(161,534)	Cash	10	619.07	(0.33)	[•]
October 20, 2022	Transfer to IIFL High Conviction Fund – Series 1	(323,067)	Cash	10	619.07	(0.66)	[•]
October 25, 2022	Transfer to Ashoka India Equity Investment Trust Plc	(807,668)	Cash	10	619.07	(1.64)	[•]
Total A		39,164,584				79.74	[•]
Savitha Ramesh	T. 1. 1. 1. 1. 1.	500	C 1	10	10	NT- 11 11 1	r - 1
March 20, 2008	Initial subscription to the MoA	500	Cash	10	10	Negligible	[•]
March 12, 2011	Bonus Issue	750	Not Applicable	10	Not Applicable	Negligible	[•]
September 1, 2012	Bonus Issue	1,225	Not Applicable	10	Not Applicable	Negligible	[•]
September 21, 2017	Bonus Issue	825	Not Applicable	10	Not Applicable	Negligible	[•]
February 25, 2022	Bonus Issue	16,500	Not Applicable	10	Not Applicable	0.04	[•]
Total B		19,800				0.04	[•]
RK Family Trust February 25, 2022	Gift from Ramesh Kunhikannan	100	Not Applicable	10	Not Applicable	Negligible	[•]

Date of allotment/ transfer	Reason/ Nature of transaction	Number of Equity Shares	Nature of consideration	Face value (₹)	Issue price/ Transfer price per Equity Share (₹)	% of pre-Offer capital	% of post-Offer capital
Total C		100				Negligible	[•]
Total (A+B+C)		39,184,484				79.78	[•]

[#] The Form 2 filed with the RoC in relation to this allotment has erroneously mentioned 'Cash' as the form of consideration.

All the Equity Shares held by our Promoters were fully paid-up on the respective dates of acquisition of such Equity Shares.

h. Shareholding of our Promoters and Promoter Group

As on the date of this Red Herring Prospectus, our Promoter collectively holds 39,184,484 Equity Shares equivalent to 79.78% of the issued, subscribed and paid-up Equity Share capital of our Company, as set forth in the table below:

S No.	Name of the Promoter	Pre-Offer					
		No. of Equity Shares	Percentage of total shareholding (%)				
1	Ramesh Kunhikannan	39,164,584	79.74				
2	Savitha Ramesh	19,800	0.04				
3	RK Family Trust	100	Negligible				
Total		39,184,484	79.78				

The members of the Promoter Group (other than our Promoters) do not hold any Equity Shares of our Company as on the date of this Red Herring Prospectus. Except as disclosed above in the "*Build-up of the shareholding of our Promoters in our Company*" given on page 108, none of the members of the Promoter Group, our Directors and their relatives have purchased or sold any securities of our Company during the period of six months immediately preceding the date of this Red Herring Prospectus.

2. Details of Promoters' contribution and lock-in

- (i) Pursuant to Regulations 14 and 16 of the SEBI ICDR Regulations, an aggregate of 20% of the fully diluted post-Offer Equity Share capital of our Company held by our Promoters shall be locked in for a period of three years as minimum promoter's contribution from the date of Allotment ("Minimum Promoter's Contribution") and the shareholding of the Promoters in excess of 20% of the fully diluted post-Offer Equity Share capital shall be locked in for a period of one year from the date of Allotment. Further, our Company pursuant to its letter dated October 20, 2022 has intimated the Monitoring Agency of the aforesaid lock-in requirements.
- (ii) Details of the Equity Shares to be locked-in for three years from the date of Allotment as Minimum Promoter's Contribution are set forth in the table below:

Name of Promoters	Number of Equity Shares locked- in*	Date of allotment/ transfer of Equity Shares	Date of transacti on when fully paid up	Nature of allotment	Face Value per Equity Share (₹)	Issue/ Acquisition price per Equity Share (₹)	Percentage of the post- Offer paid-up capital (%)	Date up to which Equity Shares are subject to lock- in
[•]	[•]	[•]	[•]	[•]	[•]	[•]	[•]	[•]
[•]	[•]	[•]	[•]	[•]	[•]	[•]	[•]	[•]
Total	[•]						[•]	[•]

* To be updated prior to filing of the Prospectus with the RoC

Each of the Promoter(s) has given their consent to include such number of Equity Shares held by them as disclosed above, constituting 20% of the post-Offer Equity Share capital of our Company as Minimum Promoter's Contribution and has agreed not to sell, transfer, charge, pledge or otherwise encumber in any manner the Minimum Promoter's Contribution from the date of filing this Red Herring Prospectus, until the expiry of the lock-in period specified above, or for such other

time as required under SEBI ICDR Regulations, except as may be permitted, in accordance with the SEBI ICDR Regulations.

- (iii) Our Company undertakes that the Equity Shares that are being locked-in are not and will not be, ineligible for computation of Minimum Promoter's Contribution in terms of Regulation 15 of the SEBI ICDR Regulations. In this connection, our Company confirms the following:
 - (a) The Equity Shares offered for Minimum Promoter's Contribution do not include Equity Shares acquired during the three immediately preceding years (i) for consideration other than cash, and revaluation of assets or capitalisation of intangible assets and have not been issued against Equity Shares which are otherwise ineligible for computation of Minimum Promoter's Contribution, (ii) pursuant to a bonus issue out of revaluation reserves or unrealised profits of our Company or from abonus issue against Equity Shares, which are otherwise ineligible for computation of Minimum Promoter's Contribution;
 - (b) The Minimum Promoter's Contribution does not include any Equity Shares acquired during the immediately preceding one year at a price lower than the price at which the Equity Shares are being offered to the public in the Offer;
 - (c) Our Company has not been formed by the conversion of one or more partnership firms or a limited liability partnership firm;
 - (d) The Equity Shares forming part of the Minimum Promoter's Contribution are not subject to any pledge or encumbrance; and
 - (e) All the Equity Shares held by our Promoters are held in dematerialised form.

a. Details of Equity Shares locked-in for one year /six months

In addition to the Minimum Promoter's Contribution, which will be locked in for three years as specified above, the entire pre-Offer Equity Share capital held by our Promoters in excess of the Minimum Promoter's contribution will be locked-in for a period of one year.

The entire pre-Offer Equity Share capital held by all existing Shareholders (including the Pre-IPO Investors) other than our Promoters, will be locked-in for a period of six months from the date of Allotment in the Offer, except Offered Shares and any other categories of shareholders exempted under Regulation 17 of the SEBI ICDR Regulations. Any unsubscribed portion of the Offered Shares would also be locked-in as required under Regulation 17 of the SEBI ICDR Regulations.

With respect to the following Shareholders who are qualifying for exemptions from lock-in of their shareholding under Regulation 17(c) the SEBI ICDR Regulations, the Equity Shares held by such Shareholders will be locked in for six months from the date of allotment/purchase under the proviso to Regulation 17 of the SEBI ICDR Regulations:

Date of allotment/purchase	Name of the shareholder	Equity Shares	Category
October 14, 2022	Volrado Venture Partners Fund II	899,523	AIF Category II
October 20, 2022	IIFL Special Opportunities Fund – Series 9	323,067	AIF Category II
October 20, 2022	IIFL Special Opportunities Fund – Series 10	161,534	AIF Category II

b. Lock-in of Equity Shares Allotted to Anchor Investors

Any Equity Shares Allotted to Anchor Investors in the Anchor Investor Portion shall be locked in the following manner:

- lock-in of 90 days on 50% of the Equity Shares Allotted to the Anchor Investors from the date of Allotment, and
- lock-in of 30 days on the remaining 50% of the Equity Shares Allotted to the Anchor Investors from the date of Allotment.

c. Other lock-in requirements:

Pursuant to Regulation 21 of the SEBI ICDR Regulations, Equity Shares held by our Promoters and locked-in, as mentioned above, may be pledged as collateral security for a loan granted by a scheduled commercial bank, a public financial institution, NBFC-SI or a housing finance company, subject to the following:

- (i) with respect to the Equity Shares locked-in for one year from the date of Allotment, such pledge of the Equity Shares must be one of the terms of the sanction of the loan; and
- (ii) with respect to the Equity Shares locked-in as Minimum Promoter's Contribution for three years from the date of Allotment, the loan must have been granted to our Company for the purpose of financing one or more of the objects of the Offer, which is not applicable in the context of this Offer.

However, the relevant lock-in period shall continue post the invocation of the pledge referenced above, and the relevant transferee shall not be eligible to transfer to the Equity Shares till the relevant lock-in period has expired in terms of the SEBI ICDR Regulations.

Pursuant to Regulation 22 of the SEBI ICDR Regulations, Equity Shares held by our Promoters and locked-in, as mentioned above, may be transferred to and amongst the members of our Promoter Group or to any new promoter, subject to continuation of the lock-in in the hands of the transferees for the remaining period and compliance with the SEBI Takeover Regulations, as applicable.

Further, in terms of Regulation 22 of the SEBI ICDR Regulations, the Equity Shares held by persons, other than the Promoters may be transferred to any other person holding the Equity Shares which are locked-in along with the Equity Shares proposed to be transferred, subject to continuation of the lock-in in the hands of transferees for the remaining period and compliance with the SEBI Takeover Regulations. However, it should be noted that the Offered Shares which will be transferred by the respective Selling Shareholders in the Offer for Sale shall not be subject to lock-in.

As on the date of this Red Herring Prospectus, please see below table for details of pledged Equity Shares:

Name of the Promoter	Name of the Lender	Shares pledged	Sanction letter date
Ramesh Kunhikannan	Canara Bank	1,019,999	December 22, 2021

The total pledged Equity Shares shall constitute 2.08 % of the pre-Offer Equity Share capital of the Company and 2.60% of the pre-Offer shareholding of Ramesh Kunhikannan, our Promoter. The Company confirms that 20% of the post-Offer Equity Share capital of our Company shall be available for the Minimum Promoter's Contribution.

d. Recording on non-transferability of Equity Shares locked-in

As required under Regulation 20 of the SEBI ICDR Regulations, our Company shall ensure that the details of the Equity Shares locked-in are recorded by the relevant Depository.

3. Shareholding Pattern of our Company

The table below presents the shareholding pattern of our Company as on the date of this Red Herring Prospectus:

Category (I)	Category of shareholder (II)	Number of shareholders (III)	Number of fully paid up equity shares held (IV)	Partly paid-	shares underlying Depository Receipts	Total number of shares held (VII) =(IV)+(V)+ (VI)	g as a % of total number of shares	securities (IX)		Number Shareholding, as a % Number of Locked in shares underly conversion of ing shares (XII)		d in	l in pledged or otherwise equi XII) encumbered [#] (XIII) h dem		Number of equity shares held in dematerialize d form			
					(VI)		(calculated as per SCRR, 1957) (VIII) As a % of (A+B+C2)	Number of Class e.g.: Equity Shares		hts Total	Total as a % of (A+B+ C)	ding converti	securities (as a percentage of diluted share capital) (XI)= (VII)+(X) as a % of (A+B+C2)	(a)	As a % of total Shares held (b)		As a % of total Shares held (b)	(<u>XI</u> <u>V)</u>
(A)	Promoters and Promoter Group	3	39,184,484	Nil	Nil	39,184,484	79.78	39,184,484	Nil	39,184,484	79.78	Nil	79.78	Nil	Nil	1,019,999	2.08	39,184,484
(B)	Public	33	9,929,052	Nil	Nil	9,929,052	20.22	9,929,052	Nil	9,929,052	20.22	Nil	20.22	Nil	Nil	Nil	Nil	9,928,932
(C)	Non Promoter- Non Public	Nil	Nil	Nil	Nil	Nil	Nil	Nil	Nil	Nil	Nil	Nil	Nil	Nil	Nil	Nil	Nil	Nil
(C1)	Shares underlying depository receipts	Nil	Nil	Nil	Nil	Nil	Nil	Nil	Nil	Nil	Nil	Nil	Nil	Nil	Nil	Nil	Nil	Nil
(C2)	Shares held by employee trusts	Nil	Nil	Nil	Nil	Nil	Nil	Nil	Nil	Nil	Nil	Nil	Nil	Nil	Nil	Nil	Nil	Nil
	Total	36	4,91,13,536	Nil	Nil	4,91,13,536	100	4,91,13,536	Nil	4,91,13,536	100	Nil	100	Nil	1	1,019,999	2.08	49,113,416

As on the date of this Red Herring Prospectus 1,019,999 Equity Shares held by Ramesh Kunhikannan, our Promoter, are pledged in favour of Canara Bank pursuant to sanction letter dated December 22, 2021, to secure the borrowing obligations of our Company with the lender. The total pledged Equity Shares shall constitute 2.08 % of the pre-Offer Equity Share capital of the Company and 2.60% of the pre-Offer shareholding of Ramesh Kunhikannan, our Promoter. The Company confirms that 20% of the post-Offer Equity Share capital of our Company shall be available for the promoter contribution.

4. The BRLMs and their respective associates (as defined under the SEBI Merchant Bankers Regulations) do not hold any Equity Shares as on the date of this Red Herring Prospectus. The BRLMs and their respective affiliates may engage in transactions with and perform services for our Company in the ordinary course of business or may in the future engage in commercial banking and investment banking transactions with our Company, for which they may in the future receive customary compensation. While neither IIFL Securities Limited nor its associates hold Equity Shares in the Company, certain AIFs wherein the associate entities of IIFL Securities Limited act as sponsor or investment manager to the following funds, who hold Equity Shares in the Company, i.e., IIFL Special Opportunities Fund – Series 9 holds 323,067 Equity Shares, IIFL Special Opportunities Fund – Series 10 holds 161,534 Equity Shares and IIFL High Conviction Fund – Series 1 hold 323,067 Equity Shares, respectively.

5. Shareholding of our Directors and Key Managerial Personnel in our Company

Except as stated below, none of our Directors or Key Managerial Personnel holds any Equity Shares in our Company as of the date of this Red Herring Prospectus:

S No.	Name of the Directors/	Pre-Offer					
	Key Managerial Personnel	No. of Equity Shares	Percentage of total shareholding (%)				
1	Ramesh Kunhikannan	39,164,584	79.74				
2	Savitha Ramesh	19,800	0.04				
Total		39,184,384	79.78				

6. Details of equity shareholding of the major equity Shareholders of our Company

(a) As on the date of this Red Herring Prospectus, our Company has 36 Shareholders.

(b) Set forth below are details of shareholders holding 1% or more of the paid-up Share Capital of our Company as on the date of filing of this Red Herring Prospectus:

S No.	Name of the Shareholders	Pre-Offer			
	-	No. of Equity Shares	Percentage of total shareholding (%)		
1	Ramesh Kunhikannan	39,164,584	79.74		
2	Freny Firoze Irani	5,298,924	10.79		
3	Acacia Banyan Partners	1,439,237	2.93		
4	Volrado Venture Partners Fund II	899,523	1.83		
5	Ashoka India Equity Investment Trust Plc	807,668	1.64		
Total		47,609,936	96.93		

(c) Set forth below are details of shareholders holding 1% or more of the paid-up Share Capital of our Company as on 10 days prior to the date of filing of this Red Herring Prospectus:

S No.	Name of the Shareholders	Pre-Offer			
		No. of Equity Shares	Percentage of total shareholding (%)		
1	Ramesh Kunhikannan	39,972,252	81.39		
2	Freny Firoze Irani	5,298,924	10.79		
3	Acacia Banyan Partners	1,439,237	2.93		
4	Volrado Venture Partners Fund II	899,523	1.83		
Total		47,609,936	96.94		

(d) Set forth below are details of shareholders holding 1% or more of the paid-up Share Capital of our Company as on the date one year prior to the date of filing of this Red Herring Prospectus:

S No.	Name of the Shareholders			Pre-Offer	
		No. of Equity Shares	Percentage of total shareholding (%)	Maximum no. of Equity Shares on a fully diluted basis (including upon conversion of CCPS)	Percentage of total shareholding (%) on a fully diluted basis
1	Ramesh Kunhikannan	6,796,670	99.95	6,796,670	89.74
2	Freny Firoze Irani	10	0.00	836,154	10.92
Tota	1	6,796,680	99.95	7,632,824	99.66

⁽e) Set forth below are details of shareholders holding 1% or more of the paid-up Share Capital of our Company as on the date two years prior to the date of filing of this Red Herring Prospectus:

S No.	Name of the Shareholders	Pre-Offer					
		No. of Equity Shares	Percentage of total shareholding (%)	Maximum no. of Equity Shares on a fully diluted basis (including upon conversion of CCPS)	Percentage of total shareholding (%) on a fully diluted basis		
1	Ramesh Kunhikannan	6,796,670	99.95	6,796,670	95.29		
2	Freny Firoze Irani	10	0.00	332,425	4.66		
Total		6,796,680	99.95	7,129,095	99.95		

7. Employee Stock Option Scheme

Our Company has formulated an employee stock option scheme namely the Kaynes ESOP 2022 ("**ESOP Scheme**") pursuant to a resolution passed by the Board on January 12, 2022 and the Shareholders on January 12, 2022 and October 13, 2022, and as amended vide Board resolution dated March 31, 2022 and Shareholders resolutions dated April 1, 2022 and October 14, 2022, with a maximum options pool of 923,160 options. Further, the ESOP Scheme contemplates a statutory minimum vesting period of one year to maximum of five years from the date of grant of options.

The primary objective of the ESOP Scheme is to reward key employees for their association, dedication and contribution to the goals of the Company. The ESOP Scheme is in compliance with the SEBI SBEB Regulations with the Nomination and Remuneration Committee administering the ESOP Scheme. As of the date of this Red Herring Prospectus, 923,160 options have been granted and none of these options have been exercised.

The following table sets forth the particulars of the ESOP Scheme, including options granted as on the date of this Red Herring Prospectus:

Particulars	Detai	ls				
Options granted	923,160					
Exercise price of the options in (₹)	₹ 138	3				
Options exercised	Nil					
Options vested (including options that have been exercised)	Nil					
Options forfeited/lapsed/cancelled	Nil					
Total number of Equity Shares that would arise as a result of full exercise of options granted (net of forfeited/ lapsed/ cancelled options)	923,160					
Total number of options outstanding in force	923,160					
Variation in terms of options	None					
Money realized by exercise of options	Nil					
Employee wise details of options granted to:						
(i) Key Managerial Personnel	Name of Key Managerial Personnel	Number of options granted in Fiscal 2022				
	Jairam Paravastu Sampath	20,980				
	Rajesh Sharma	20,980				
	Sajan Anandaraman	20,980				
	Srividhya Narayanan	2,150				

Particulars	Details
 (ii) Any other employee who receives a grant in any one year of options amounting to 5% or more of the options granted during the year 	NA
 (iii) Identified Employees who were granted options during any one year equal to or exceeding 1% of the issued capital (excluding outstanding warrants and conversions) of the Company at the time of grant 	NA
Fully diluted earnings per share on a pre-Offer basis pursuant to the issue of Equity Shares on exercise of options calculated in accordance with IND AS 33 'Earnings Per Share'	₹ 2.11 for the quarter ended June 30, 2022
Difference between employee compensation cost calculated using the intrinsic value of stock options and the employee compensation cost that shall have been recognized if the Company had used fair value of options and impact of this difference on profits and EPS of the Company	The Company shall use the fair value of options and the impact of the accounting shall be considered in the Profit and EPS of the Company.
Description of the pricing formula and the method and significant assumptions used to estimate the fair value of options granted during the year including, weighted average information, namely, risk-free interest rate, expected life, expected volatility, expected dividends, and the price of the underlying share in the market at the time of grant of option	The fair value of the employee stock options have been derived using the Black Scholes Option Pricing model: Life of the options granted (vesting and exercise period) (in years): 2.5 years Expected Volatility: 21.90% Exercise Price per Equity Shares: ₹ 138 Risk Free Rate: 6.60% Dividend Yield: 0% Fair value of the underlying Equity Share at the time of grant of option: ₹ 138.08
Impact on the profits and on the Earnings Per Share of the last three years if the accounting policies specified in the Securities and Exchange Board of India (Share Based Employee Benefits and Sweat Equity) Regulations, 2021 had been followed, in respect of options granted in the last three years	Not applicable as the options are granted in fiscal 2023.
Intention of key managerial personnel and whole-time directors who are holders of Equity Shares allotted on exercise of options to sell their shares within three months after the listing of Equity Shares pursuant to the Offer	Not applicable as no Equity Shares have been allotted as a result of exercise of options.
Intention to sell Equity Shares arising out of the ESOP Plan or allotted under the ESOP Plan within three months after the listing of Equity Shares by directors, senior managerial personnel and employees having Equity Shares arising out of the ESOP Plan, amounting to more than 1% of the issued capital (excluding outstanding warrants and conversions)	Not applicable as no Equity Shares have been allotted as a result of exercise of options.

- 8. There have been no financing arrangements whereby our Promoters, members of our Promoter Group, our Directors and their relatives have financed the purchase by any other person of securities of our Company, during a period of six months immediately preceding the date of filing of this Red Herring Prospectus.
- 9. Our Company, Promoters, Directors, and the BRLMs have not entered into any buy-back arrangement or any other similar arrangements for the purchase of Equity Shares.
- 10. We confirm that, there shall be only one denomination of the Equity Shares, unless otherwise permitted by law.
- 11. No person connected with the Offer, including but not limited to, our Company, the members of the Syndicate, our Directors, Promoters or the members of our Promoter Group, shall offer in any manner whatsoever any incentive, whether direct or indirect, in cash, in kind or in services or otherwise to any Bidder for making a Bid.
- 12. As on the date of this Red Herring Prospectus, please see below table for details of pledged Equity Shares:

Name of the Promoter	Name of the Lender	Shares pledged	Sanction letter date
Ramesh Kunhikannan	Canara Bank	1,019,999	December 22, 2021

The total pledged Equity Shares shall constitute 2.08 % of the pre-Offer Equity Share capital of the Company and 2.60% of the pre-Offer shareholding of Ramesh Kunhikannan, our Promoter. The Company confirms that 20% of the post-Offer Equity Share capital of our Company shall be available for the promoter contribution.

- 13. Neither the (i) BRLMs or any associate of the BRLMs (other than mutual funds sponsored entities which are associates of the BRLMs or insurance companies promoted by entities which are associates of the BRLMs or AIFs sponsored by the entities which are associates of the BRLMs or FPIs other than individuals, corporate bodies and family offices sponsored by the entities which are associates of the BRLMs); nor (ii) any person related to the Promoters or Promoter Group can apply under the Anchor Investor Portion.
- 14. The Equity Shares are fully paid-up and there are no partly paid-up Equity Shares as on the date of this Red Herring Prospectus.
- 15. The Equity Shares issued pursuant to the Offer shall be fully paid-up at the time of Allotment, failing which, no Allotment shall be made.
- 16. Except for options granted pursuant to the ESOP Scheme, there are no outstanding warrants, options or rights to convert debentures, loans or other convertible instruments into Equity Shares as on the date of this Red Herring Prospectus.
- 17. Except for issuance of Equity Shares pursuant to exercise of options granted under the ESOP Scheme, there will be no further issue of Equity Shares whether by way of issue of bonus shares, preferential allotment, rights issue or in any other manner during the period commencing from filing of this Red Herring Prospectus with SEBI until the Equity Shares have been listed on the Stock Exchanges.
- 18. Except for issuance of Equity Shares pursuant to exercise of options granted under the ESOP Scheme and allotment of Equity Shares pursuant to Fresh Issue, our Company presently does not intend or propose to alter its capital structure for a period of six months from the Bid/Offer Opening Date, by way of split or consolidation of the denomination of Equity Shares, or further issue of Equity Shares (including issue of securities convertible into or exchangeable for, directly or indirectly into Equity Shares), whether on a preferential basis or issue of bonus or rights or further public issue of Equity Shares. However, if our Company enters acquisitions, joint ventures or other arrangements, our Company may, subject to necessary approvals, consider raising additional capital to fund such activity or use Equity Shares as consideration for acquisitions or participation in such joint ventures or other arrangements.
- 19. Our Promoters and the members of our Promoter Group will not participate in the Offer, except to the extent of the Offer for Sale by the Promoter Selling Shareholder.
- 20. Our Company shall ensure that any transactions in the Equity Shares by our Promoters and our Promoter Group during the period between the date of filing of this Red Herring Prospectus with the Registrar of Companies and the date of closure of the Offer shall be reported to the Stock Exchanges within 24 hours of the transactions.
- 21. The Offer is being made through the Book Building Process in terms of Regulation 6(1) of the SEBI ICDR Regulations, wherein not more than 50% of the Net Offer shall be available for allocation on a proportionate basis to QIBs, provided that our Company, in consultation with the BRLMs, may allocate up to 60% of the QIB Portion to Anchor Investors on a discretionary basis, out of which one-third portion shall be reserved for domestic Mutual Funds only, subject to valid Bids being received from domestic Mutual Funds at or above the Anchor Investor Allocation Price, in accordance with the SEBI ICDR Regulations. In the event of under-subscription, or nonallocation in the Anchor Investor Portion, the balance Equity Shares shall be added to the Net QIB Portion. Further, 5% of the Net QIB Portion shall be available for allocation on a proportionate basis to Mutual Funds only, and the remainder of the Net QIB Portion shall be available for allocation on a proportionate basis to all QIB Bidders (other than Anchor Investors), including Mutual Funds, subject to valid Bids being received at or above the Offer Price. However, if the aggregate demand from Mutual Funds is less than 5% of the QIB Portion, the balance Equity Shares available for allocation in the Mutual Fund Portion will be added to the remaining Net QIB Portion for proportionate allocation to QIBs. Further, not less than 15% of the Net Offer shall be available for allocation to Non-Institutional Bidders of which one-third portion shall be available for allocation to Non-Institutional Bidders with a Bid size of more than ₹ 200,000 and up to ₹ 1,000,000 and two-third portion shall be

available for allocation to Non-Institutional Bidders with a Bid size of more than ₹ 1,000,000, in accordance with the SEBI ICDR Regulations, and not less than 35% of the Net Offer shall be available for allocation to Retail Individual Bidders in accordance with the SEBI ICDR Regulations, subject to valid Bids being received from them at or above the Offer Price. Further, Equity Shares will be allocated on a proportionate basis to Eligible Employees applying under the Employee Reservation Portion, subject to valid Bids received from them at or above the Offer Price. All potential Bidders (except Anchor Investors) are mandatorily required to utilise the ASBA process providing details of their respective ASBA accounts and UPI ID in case of RIBs using the UPI Mechanism, as applicable, pursuant to which their corresponding Bid Amount will be blocked by SCSBs) or by the Sponsor Bank(s) under the UPI Mechanism, as the case may be, to the extent of respective Bid Amounts. Anchor Investors are not permitted to participate in the Offer through the ASBA Process. For further details, see "Offer Procedure" on page 427.

- 22. Except as disclosed in "*Capital Structure Share Capital history of our Company History of Equity Share capital*" on page 103, our Company has not undertaken any public issue of securities or any rights issue of any kind or class of securities since its incorporation.
- 23. Set forth below is the price at which specified securities were acquired in the last three years, by each of the Promoters, Promoter Group, Selling Shareholders and Shareholders entitled with rights to nominate Directors or any other rights:

Sr. No.	Date of acquisition	Name of the acquirer	Acquisition cost per Equity Shares^	Number of shares acquired
1.	June 24, 2020	Freny Firoze Irani	249.99	10
2.	October 22, 2021	Ganesh Cherapuram Balasubramanian	600.00	10
3.	December 25, 2021	Bharadwaj Turlapati	600.00	10
4.	December 25, 2021	Freny Firoze Irani ⁽³⁾	NA	55,605
5.	December 25, 2021	Freny Firoze Irani ⁽³⁾	NA	69,508
6.	December 27, 2021	Freny Firoze Irani ⁽¹⁾	360.99	332,415
7.	December 27, 2021	Freny Firoze Irani ⁽¹⁾	344.47	435,451
8.	February 25, 2022	Freny Firoze Irani ⁽³⁾	NA	4,074,380
9.	February 25, 2022	Ganesh Cherapuram Balasubramanian ⁽³⁾	NA	50
10.	February 25, 2022	Bharadwaj Turlapati ⁽³⁾	NA	50
11.	February 25, 2022	Ramesh Kunhikannan ⁽³⁾	NA	33,983,350
12.	February 25, 2022	Savitha Ramesh ⁽³⁾	NA	16,500
13.	February 25, 2022	RK Family Trust ⁽³⁾	NA	100
14.	October 12, 2022	Freny Firoze Irani	366.15	409,668
15.	October 12, 2022	Ganesh Cherapuram Balasubramanian	366.11	136,554
16.	October 12, 2022	Bharadwaj Turlapati	389.72	70,548
17.	October 12, 2022	Acacia Banyan Partners	555.85	1,439,237
18.	October 14, 2022	Volrado Venture Partners Fund II	555.85	899,523

^As per the certificate dated November 1, 2022, issued by K.P. Rao & Co, Chartered Accountants

Notes:

- 2. Transfer of shares by Promoter, Selling Shareholders and other shareholders with special rights to other is not considered.
- 3. Bonus equity shares are considered as acquisition and acquisition price is mentioned as NA above

^{1.} Conversion price of preference shares into Equity Shares is considered as purchase or acquisition of shares.

OBJECTS OF THE OFFER

The Offer comprises a Fresh Issue by our Company and an Offer for Sale by the Selling Shareholders.

Offer for Sale

The Selling Shareholders will be entitled to their respective portion of the proceeds of the Offer for Sale after deducting their proportion of the Offer related expenses and relevant taxes thereon. Our Company will not receive any proceeds from the Offer for Sale. Further, the proceeds received from the Offer for Sale will not form part of the Net Proceeds, *i.e.*, Gross Proceeds less the Offer related expenses applicable to the Fresh Issue and the Pre-IPO Placement, together with the proceeds from the Pre-IPO Placement ("**Net Proceeds**"). For details of the Selling Shareholders, see "*Other Regulatory and Statutory Disclosures – Authority for the Offer*" on page 404.

For further details, see "- Offer Expenses" on page 140.

Net Proceeds

The details of the proceeds from the Fresh Issue are summarised in the following table:

(₹ in million)

Particulars	Amount^
Gross proceeds from the Fresh Issue and Pre-IPO Placement	6,600.00*
(Less) Offer related expenses in relation to the Fresh Issue $^{(1)(2)}$	[•]
Net Proceeds	[•]

* Subject to full subscription of the Fresh Issue component.

^ Our Company has, in consultation with the BRLMS, undertaken the Pre-IPO Placement of 2,338,760 Equity Shares aggregating to ₹ 1,300.00 million. For details, see "Definitions and Abbreviations", "Capital Structure – History of Equity Share Capital and "Offer Document Summary – Size of the pre-IPO placement and allottees, upon completion of the placement" at pages 1, 103 and 34, respectively.

⁽¹⁾ To be finalised upon determination of the Offer Price and will be updated in the Prospectus prior to filing with the RoC.

⁽²⁾ For details with respect to sharing of fees and expenses amongst our Company and the Selling Shareholders, please refer to the heading "- Offer Expenses" at page 140.

Objects of the Net Proceeds

Our Company proposes to utilise the Net Proceeds towards funding the following objects:

- 1. Repayment/ prepayment, in full or part, of certain borrowings availed by our Company;
- 2. Funding capital expenditure towards expansion of our existing manufacturing facility at Mysuru, Karnataka, and near our existing manufacturing facility at Manesar, Haryana;
- 3. Investment in our wholly owned Subsidiary, Kaynes Electronics Manufacturing Private Limited, for setting up a new facility at Chamarajanagar, Karnataka;
- 4. Funding working capital requirements of our Company; and
- 5. General corporate purposes.

(collectively, referred to herein as the "Objects").

In addition, our Company expects to receive the benefits of listing of the Equity Shares on the Stock Exchanges including enhancement of our Company's visibility, brand image among our existing and potential customers and creation of a public market for our Equity Shares in India.

The main objects clause and objects incidental and ancillary to the main objects as set out in the Memorandum of Association enables our Company to undertake (i) its existing activities, (ii) the activities proposed to be funded from the Net Proceeds, and (iii) the activities towards which the loans proposed to be repaid or pre-paid from the Net Proceeds were utilised.

Utilisation of Net Proceeds

The Net Proceeds are proposed to be utilised in the following manner:

	(In ₹ million)
Particulars^	Amount which will be financed from Net Proceeds ⁽¹⁾⁽²⁾⁽³⁾
Repayment/ prepayment, in full or part, of certain borrowings availed by our Company	1,300.00
Funding capital expenditure towards expansion of our existing manufacturing facility at Mysuru, Karnataka, and near our existing manufacturing facility at Manesar, Haryana	989.30
Investment in our wholly owned Subsidiary, Kaynes Electronics Manufacturing Private Limited, for setting up a new facility at Chamarajanagar, Karnataka	1,493.00
Funding working capital requirements of our Company	1,147.40
General corporate purposes ⁽¹⁾	[•]
Total	[•]

(1) To be finalised upon determination of the Offer Price and updated in the Prospectus prior to filing with the RoC. The amount utilised for general corporate purposes shall not exceed 25% of the Gross Proceeds.

(2) Our Company has, in consultation with the BRLMS, undertaken the Pre-IPO Placement of 2,338,760 Equity Shares aggregating to ₹ 1,300.00 million. For details, see "Definitions and Abbreviations", "Capital Structure – History of Equity Share Capital and "Offer Document Summary – Size of the pre-IPO placement and allottees, upon completion of the placement" at pages 1, 103 and 34, respectively.

(3) For details on lock-in applicable on the pre-Offer shareholding of our Company, see "Capital Structure – Details of Promoters' Contribution and lock-in" on page 111.

^ For details of key performance indicators, see "Offer Document Summary – Details of Key Performance Indicators (KPI)" and "Our Business" on pages 34 and 196.

Proposed schedule of implementation and deployment of Net Proceeds

The following table sets forth the details of the schedule of the expected deployment of the Net Proceeds:

S. No.	Particulars	Total estimated	Amount to be funded from the	Estimated de the Net I	
5. 110.	i ai ucuiai s	cost	Net Proceeds^	Fiscal 2023	Fiscal 2024
1.	Repayment/ prepayment, in full or part, of certain borrowings availed by our Company	1,300.00	1,300.00	1,300.00	-
2.	Funding capital expenditure towards expansion of our existing manufacturing facility at Mysuru, Karnataka, and near our existing manufacturing facility at Manesar, Haryana	989.30	989.30	461.94	527.36
3.	Investment in our wholly owned Subsidiary, Kaynes Electronics Manufacturing Private Limited, for setting up a new facility at Chamarajanagar, Karnataka	1,493.00	1,493.00	200.00	1,293.00
4.	Funding working capital requirements of our Company	1,147.40	1,147.40	965.44	181.96
5.	General corporate purposes ⁽¹⁾	[•]	[•]	_	-
	Total ⁽²⁾	[•]	[•]	[•]	[•]

¹⁾ To be finalised upon determination of the Offer Price and updated in the Prospectus prior to filing with the RoC. The aggregate amount to be utilised for general corporate purposes shall not exceed 25% of the Gross Proceeds.

(2) Our Company has, in consultation with the BRLMS, undertaken the Pre-IPO Placement of 2,338,760 Equity Shares aggregating to ₹ 1,300.00 million. For details, see "Definitions and Abbreviations", "Capital Structure – History of Equity Share Capital and "Offer Document Summary – Size of the pre-IPO placement and allottees, upon completion of the placement" at pages 1, 103 and 34, respectively.

^ Total amount deployed towards the Objects of the Offer, as on September 30, 2022 is nil.

The fund requirements, proposed deployment of funds and the intended use of the Net Proceeds set out above is based on our current business plan, internal management estimates, valid quotations received from third parties, certificate from an independent project consultant, current circumstances of our business, prevailing market conditions and other commercial considerations. However, these fund requirements and proposed deployment of Net Proceeds have not been appraised by any bank or financial institution. We may have to revise our funding requirement on account of various factors, such as financial and market conditions, delay in procuring and operationalizing assets or necessary licenses and approvals, competition, price fluctuations, interest rate fluctuations and other external factors, which may not be within the control of our management. This may also entail rescheduling of the proposed deployment of the Net Proceeds at the discretion of our management, subject to compliance with applicable laws. Further, in the event, the Net Proceeds are not utilized (in full or in part) for the objects of the Offer during the period stated above due to any reason, including (i) the timing of completion of the Offer; (ii) market conditions outside the control of our Company; and (iii) any other economic, business and commercial considerations, the remaining Net Proceeds shall be utilized in subsequent periods as may be determined by our Company, in accordance with applicable laws. This may also entail rescheduling or revising the planned expenditure and funding requirements, including the expenditure for a particular purpose at the discretion of our management, subject to compliance with applicable law. For details, see "Risk Factors -We intend to utilise the Net Proceeds for funding our capital expenditure requirements and we are yet to place orders for such capital expenditure requirements. There is no assurance that we would be able to source such capital expenditure requirements in a timely manner or at commercially acceptable prices, which could adversely affect our expansion plans.", "Risk Factors -We intend to utilise a portion of the Net Proceeds towards funding the capital expenditure of our Subsidiary, Kaynes Electronics Manufacturing Private Limited ("KEMPL") and we cannot assure you that we will be able to derive the benefits from the proposed object" and "Risk Factors – We intend to use a portion of the Net Proceeds of the Fresh Issue to expand the capacity of our existing manufacturing facilities. Also, management has discretion in how it may use a portion of the Net Proceeds of the Fresh Issue. Any variation in the utilization of our Net Proceeds would be subject to certain compliance requirements, including prior shareholders' approval" on pages 78, 47 and 77.

Subject to compliance with applicable laws, if the actual utilisation towards any of the Objects, as set out above, is lower than the proposed deployment, such balance will be used towards any other Object including general corporate purposes, provided that the total amount to be utilised towards general corporate purposes will not exceed 25% of the Gross Proceeds, in accordance with the SEBI ICDR Regulations. In case of a shortfall in raising requisite capital from the Net Proceeds towards meeting the Objects of the Offer, we may explore a range of options including utilising our internal accruals, any additional equity or debt arrangements or both. We believe that such alternate arrangements would be available to fund any such shortfalls. Further, in case of any variations in the actual utilization of funds earmarked for the purposes set forth above, increased fund requirements for a particular purpose may be financed by surplus funds, including from internal accruals, if any, available in respect of the other purposes for which funds are being raised in the Offer. To the extent our Company is unable to utilise any portion of the Net Proceeds towards the aforementioned Objects, per the estimated scheduled of deployment specified above, our Company shall deploy the Net Proceeds in subsequent Fiscals towards the aforementioned Objects as may be determined by our Company, in accordance with applicable law. Our Company may also utilise any portion of the Net Proceeds, towards the aforementioned Objects of the estimated schedule of deployment specified above.

Means of finance

The fund requirements for all the Objects of the Offer are proposed to be entirely funded from the Net Proceeds. Accordingly, we confirm that there is no requirement for us to make firm arrangements of finance under Regulation 7(1)(e) the SEBI ICDR Regulations through verifiable means towards at least 75% of the stated means of finance, excluding the amount to be raised through the Fresh Issue and the proceeds of the Pre-IPO Placement or through existing identifiable internal accruals.

Details of the Objects of the Net Proceeds

1. Repayment/ prepayment, in full or part, of certain borrowings availed by our Company

Our Company has entered into various financial arrangements from time to time, with banks and financial institutions. The loan facilities availed by our Company include borrowing in the form of, *inter alia*, term loans and working capital facilities including fund based and non-fund-based borrowings. As at August 31, 2022, our total outstanding borrowings amounted to \gtrless 2,883.71 million, on a consolidated basis. For further details on our borrowings, see "*Financial Indebtedness*" on page 392. Our Company proposes to utilise an estimated amount of \gtrless 1,300.00 million from the Net Proceeds towards full or partial repayment or pre-payment of certain borrowings availed by our Company. Our Company may avail further loans and/or draw down further funds under existing loans from time to time.

The selection of borrowings proposed to be repaid/pre-paid amongst our borrowing arrangements availed is based on various factors including (i) cost of borrowing, including applicable interest rates, (ii) any conditions attached to the borrowings restricting our ability to prepay the borrowings and time taken to fulfil or obtain waiver for such requirements, and (iii) other commercial considerations including, among others, the amount of the loans outstanding and the remaining tenor of the loan. However, the aggregate amount to be utilised from the Net Proceeds towards repayment or prepayment of borrowings (including refinanced or additional facilities availed, if any), in part or full, would not exceed ₹ 1,300.00 million.

Given the nature of these borrowings and the terms of repayment or prepayment, the aggregate outstanding amounts under these borrowings may vary from time to time and our Company may, in accordance with the relevant repayment schedule, repay or refinance some of the existing borrowings prior to Allotment. Accordingly, our Company may utilise the Net Proceeds for part prepayment of any such refinanced facilities or repayment of any additional facilities obtained by our Company. However, the aggregate amount to be utilised from the Net Proceeds towards repayment and/or prepayment, in part or full, of certain borrowings (including refinanced or additional facilities availed, if any), would not exceed ₹ 1,300.00 million.

We believe that such repayment and/or pre-payment will help reduce our outstanding indebtedness on a consolidated basis, debt servicing costs improve our debt to equity ratio and enable utilisation of our accruals for further investment in our business growth and expansion. Additionally, we believe that the leverage capacity of our Company will improve our ability to raise further resources in the future to fund our potential business development opportunities and plans to grow and expand our business.

The following table provides the details of borrowings availed by our Company as of August 31, 2022, which we have identified to repay or prepay, in full or in part, from the Net Proceeds:

S. No	Name of the Lender/ Trustee	Nature of borrowin gs	Purpose*	Amount sanctioned as on August 31, 2022* (₹ in million)	Principal amount outstanding as on August 31, 2022 (₹ in million)*	Repayme nt Date / Schedule/ Tenor	Interest Rate (% p.a.)	Pre- payment conditions/ penalty	Original sanction letter	Latest renewal of sanction letter
1.	Canara Bank	Cash Credit	Working Capital	360.00	357.77	Revolving Credit	1 Year MCLR (7.25%) + 3.70% EFR@ 10.95%	2% prepayment (loans prepaid from Company's own sources will not attract penalty)	December 1, 2008	December 22, 2021
2.	Canara Bank	Packing Credit	Working Capital	100.00	100.01 ⁽¹⁾	Revolving Credit	1 Year MCLR (7.25%) + 0.75% EFR@8% LIBOR+200 BPS (for PCFC)	2% prepayment (loans prepaid from Company's own sources will not attract penalty)	December 1, 2008	December 22, 2021
3.	Canara Bank	Customer Bill Discounti ng	Working Capital	100.00	100.00	Revolving Credit	1 Year MCLR (7.25%) + 3.70% EFR @ 10.95%	2% prepayment (loans prepaid from Company's own sources will not attract penalty)	March 14, 2019	December 22, 2021
4.	Canara Bank	Covid Term Loan	To meet the fund exigencies arising due to the COVID- 19	112.00	98.42	60 Months	1 Year MCLR (7.35%) + 0.60% subject to max of 9.25% EFR@ 7.95%	2% prepayment (loans prepaid from Company's own sources will not attract penalty)	February 12, 2021	Not applicable

5.	Canara Bank	Covid Term Loan	To meet the working	45.00	45.10 ⁽¹⁾	72 Months	1 Year MCLR (7.25%) +	2% prepayment (loans	December 22, 2021	Not applicable
			capital requireme nts of the Company under				0.60% subject to max of 9.25%	prepaid from Company's own sources will not attract		
			ECLGS 2.0 Ext				EFR@7.85 %	penalty)		
6.	State Bank of India	Cash Credit	Working Capital	170.00	159.94	Revolving Credit	6M MCLR (6.95%) + 4%	2% prepayment	February 5, 2020	February 8, 2022
							EFR@10.95 %			
7.	State Bank of India	Covid Term Loan	Working Capital to meet the fund	33.40	30.39	60 Months	6M MCLR (6.95%) + 1%	2% prepayment	April 23, 2021	Not applicable
			exigencies due to Covid-19				EFR@7.95 %			
8.	State Bank of India	Covid Term Loan	Working Capital to meet the fund	16.80	16.80	72 Months	6M MCLR (6.95%) + 1%	2% prepayment	February 8, 2022	Not applicable
			exigencies under ECLGS 2.0 Ext Scheme				EFR@7.95 %			
9.	Infrastruct ure Leasing & Financial Services Limited(V istra ITCL (India) Limited as trustee)^	Non- Convertibl e Debenture s	To extend the working capital support to the company	170.00	22.31^	56 Months repayable quarterly	16%	No specific clause as per the agreement and sanction.	July 12, 2018	Not applicable
10.	HDFC Bank Limited	Cash credit	To take over the Saraswat Co- Operative Bank	900.00 ⁽³⁾	360.07	Revolving Credit	8.75% linked to 3 months MCLR	No specific clause as per the agreement and sanction.	June 18, 2022	Not Applicabl e
11.	HDFC Bank Limited	Working Capital Demand Loan	Working Capital ⁽²⁾		539.98	Revolving Credit	8.25% linked to 3 months T- Bill	No specific clause as per the agreement and sanction.	June 18,2022	Not Applicabl e
	L	Total	1	2,007.20	1,830.79		1	salietioli.		

* In accordance with Clause 9(A)(2)(b) of Part A of Schedule VI of the SEBI ICDR Regulations which requires a certificate from the statutory auditor certifying the utilization of loan for the purpose availed, our Company has obtained a certificate dated November 1, 2022 from the Statutory Auditor.

(1) The utilized amount includes the accrued interest but not due charged to the principal on the month end and realized subsequently.

⁽²⁾ Sanction of ₹ 900 million includes the following: (a) cash credit of ₹ 900 million and (b) working capital demand loan (as a sub-limit to cash credit of ₹ 900 million.

^ This loan has now been repaid and the process for satisfaction of charge is under process.

We may, from time to time, repay, refinance, enter into further financing arrangements or draw down funds from any such existing borrowing facilities. In such event, we may utilise the Net Proceeds towards repayment/prepayment of any existing or additional indebtedness which will be selected based on various commercial considerations including, among others, the interest on the borrowing facility, the amount of the borrowing outstanding and the remaining tenor of the borrowing, levy of prepayment penalty and quantum, any conditions attached to the borrowings restricting the ability to pre-pay/repay/redeem the borrowings, receipt of consents for repayment/prepayment from the respective lenders on agreed terms and conditions, presence of onerous terms and conditions under the facility, other commercial considerations and applicable law governing such borrowings.

For the purposes of the Offer, our Company has obtained consents and notified the relevant lenders, as is respectively required under the relevant facility documentation for undertaking the Offer. Further, to the extent our Company may be subject to the levy of prepayment penalties or premiums, depending on the facility being repaid/prepaid, the conditions specified in the relevant documents governing such credit facility and the amount outstanding/being pre-paid/repaid, as applicable, payment of such penalty or premium shall be made from the Net Proceeds. If the Net Proceeds are insufficient to the extent required for making payments for such prepayment penalties or premiums, such excessive amount shall be met from our internal accruals.

No portion of the Net Proceeds, that will be utilised for repayment/ prepayment, in full or part, of certain borrowings availed by our Company, will be directly or indirectly routed to our Promoter, members of the Promoter Group, Group Companies or associates.

2. Funding capital expenditure towards expansion of our existing manufacturing facility at Mysuru, Karnataka, and near our existing manufacturing facility at Manesar, Haryana

As of June 30, 2022, we operate eight strategically located manufacturing facilities across India in the states of Karnataka, Haryana, Himachal Pradesh, Tamil Nadu, and Uttarakhand. Our facilities are located in proximity to our customers, allowing us to service their requirements efficiently and cost-effectively. For further information about these manufacturing facilities including the verticals serviced by each of them, see "*Our Business – Manufacturing Facilities*" on page 204. In order to support our growth strategy across India, we intend to undertake expansion at our existing facility at Mysuru, Karnataka and near our existing facility at Manesar, Haryana. For further information, see – "*Our Business – Strategies – Expand manufacturing capacity at our existing facilities and set-up additional strategically located facilities*" on page 209. Our Company has experienced significant growth in the demand for its services, evidenced by the growth in order book of ₹ 22,662.64 million as of June 30, 2022 as against full year revenues of ₹ 7,062.49 million during the fiscal 2022. Hence, the Company has to maintain adequate capacity to meet the growing demand. In order to provide focussed services to our customers, the Company has proposed to expand certain of its existing facilities. Our Company believes that expansion of current facilities would be beneficial for our Company and its shareholders. For details, see "*Risk Factors – Our proposed capacity expansion plans relating to our manufacturing facilities are subject to the risk of unanticipated delays in implementation and cost overruns. Further, the installed capacities at our manufacturing facilities were not fully utilised in Fiscal 2020, 2021 and 2022 and in the three months ended June 30, 2022" on page 50.*

These facilities account for a majority of our manufacturing activities primarily comprising the SMT components placements and PCB assembly undertaken by the Company. These facilities also address the requirements of a significant portion of our customer base that comprised 229 customers across 21 countries in the three months ended June 30, 2022. The objective of the proposed expansion is to increase our manufacturing capacity, better serve our existing customers and assist us in better addressing the business requirements of customers.

	Particulars	As of and for the three months ended June 30, 2022						
	r ai uculai s	SMT Components Placement (in million)		PCB assemblies (in million)		Consolidated (in ₹ million)		
S.No.	Location of the manufacturing facility	Installed Capacity	Actual Production	Installed Capacity	Actual Production	Revenue		
1.	Mysuru, Karnataka – Unit I	240.12	175.90	10.37	7.59	874.66		
2.	Mysuru, Karnataka – Unit II	240.12	175.90	10.37	1.59	316.39		
3.	Parwanoo, Himachal Pradesh	18.16	8.61	0.41	0.19	75.46		
4.	Selaqui, Uttarakhand					1.09		
5.	Bengaluru, Karnataka – Unit I	NA	NA	NA	NA	26.90		
6.	Bengaluru, Karnataka – Unit II	NA	INA	INA	INA	14.73		
7.	Chennai, Tamil Nadu					142.18		
8.	Manesar, Haryana	119.15	83.53	2.90	2.03	465.10		

Comparison of manufacturing facilities in terms of capacity utilization, production and revenue are as follows:

The following table sets forth the total capital expenditure incurred by our Company and Subsidiaries:

(Value in ₹ in Million)		As of June 30,			
	2020	2021	2022	2022	
Kaynes Technology India Limited	248.68	486.02	586.05	70.43	
Kaynes International Design & Manufacturing Private Limited	-	0.69	0.09	0.01	
Kemsys Technologies Private Limited	26.55	55.41	47.24	10.66	

Kaynes Technology Europe GMBH	-	0.00	0.06	-
Kaynes Embedded Systems Private Limited	-	-	-	-
Total capital expenditure	275.23	542.12	633.44	81.10

Further, since KEMPL was incorporated on March 30, 2022, KEMPL has not generated any revenue from operations during the Fiscal 2020, 2021 and 2022 and in the three months ended June 30, 2022.

Majority of the capital expenditure has been done in our Company which is clarified in the table above. Our Company has experienced significant growth in the demand for its services, evidenced by the growth in order book of ₹ 22,662.64 million as of June 30, 2022 as against full year revenues of ₹ 7,062.49 million during the fiscal 2022. Hence, the Company has to maintain adequate capacity to meet the growing demand. In order to provide focussed services to our customers, the Company has proposed to expand certain of its existing facilities. Our Company believes that expansion of current facilities would be beneficial for our Company and its shareholders. For details, see "*Risk Factors – Our proposed capacity expansion plans relating to our manufacturing facilities are subject to the risk of unanticipated delays in implementation and cost overruns. Further, the installed capacities at our manufacturing facilities were not fully utilised in Fiscal 2020, 2021 and 2022 and in the three months ended June 30, 2022" on page 50.*

The installed and utilized capacity of our facilities located at: (i) Selaqui, Uttarakhand; (ii) Bengaluru, Karnataka – Unit I; (iii) Bengaluru, Karnataka – Unit II; and (iv) Chennai, Tamil Nadu cannot be specified as these facilities are engaged in ancillary placement/assembling activities. Since these facilities are not involved in SMT component assembly and PCB assemblies, an estimate with respect to installed or utilised capacity cannot be specified. The capacity of the placement/assembly operations varies significantly depending on products manufactured and hence an estimate of the installed / utilized capacity cannot be provided accurately.

The Company currently has four manufacturing plants that operate SMT component placement and PCB assemblies, out of which the two locations, Mysuru and Manesar, have reached more than 90% capacity utilization in the recent Fiscal. To meet the growing manufacturing requirements, the Company has opted for the expansion of these two manufacturing facilities.

Facility Name	Locations	Proposed expansion site	Owned/ Leased	Verticals	Area (sq. ft.)	Proposed expansion capacity (in millions of PCB assemblies per annum)*#	Proposed expansion capacity (in millions of SMT component placements per annum)*#
Mysuru, Karnataka – Unit I	23-25, Belagola, Food Industrial Estate Metagalli P O, Mysuru 570016 Karnataka, India	23-25, Belagola, Food Industrial Estate Metagalli P O, Mysuru, Karnataka- 570016 India	Owned	Defence, Railways, Medical and Industrial	98,243	13.74	318.38
Manesar, Haryana	Plot No.58, sector 6, IMT Manesar, Gurgoan- 122050, Haryana, India	Plot No.20, sector 4, IMT Manesar, Gurgoan- 122050, Haryana, India^	Leased	Automotive and Industrial	88,000	7.74	318.38

The following table sets forth further information relating to our existing manufacturing facilities as on the date of this Red Herring Prospectus, which we intend to expand:

*As certified by K. L. Arun, Independent Chartered Engineer, by the certificate dated October 19, 2022.

[#] For risks associated with the estimated schedule commercial date of our proposed manufacturing facilities, see "Risk Factors – Our proposed capacity expansion plans relating to our manufacturing facilities are subject to the risk of unanticipated delays in implementation and cost overruns. Further, the installed capacities at our manufacturing facilities were not fully utilised in Fiscal 2020, 2021 and 2022 and in the three months ended June 30, 2022" on page 50.

[^]The land on which the proposed expansion will take place will be named Manesar, Haryana – Unit II, located at Plot No.20, sector 4, IMT Manesar, Gurgoan-122050, Haryana, India. This property has been leased, with fully constructed factory building measuring 43,593.84 sq. ft., to our Company from Banox Exim Private Limited for a period of nine years with effect from January 1, 2022, pursuant to a lease deed dated December 1, 2021. The lease rentals for the same are being funded by internal accruals.

Estimated Cost

Our Company is planning an expansion of our manufacturing facilities at its existing premises at Mysuru, Karnataka and near the existing premises at Manesar, Haryana to set-up surface mount technology lines ("**SMT Lines**") for manufacturing PCB assemblies, Box Build, etc. Accordingly, our Company will require various equipment and plant & machinery, further detailed in the table below, and the total estimated cost for the proposed expansion of our existing manufacturing facility at Mysuru, Karnataka, and near our existing manufacturing facility at Manesar, Haryana, which is to be funded from the Net Proceeds is ₹ 989.30 million, as per the detailed project report dated October 15, 2022, prepared for PCB, Electronics System & Design Services Space for our Company and issued by Resurgent India Limited, an independent consultant ("**DPR**").

We intend to use part of the Net Proceeds allocated for this Object as set out below:

S. No.	Expense category	Estimated cost (₹ million)*					
		Quantity	Rate per unit^	Total cost**			
	Manufacturing fac	ility at Mysuru, Karnataka –	Unit I				
1.	SMT Line – Level I	1	232.68	232.68			
2.	SMT Line – Level III	1	71.54	71.54			
3.	In-circuit tester – A	1	26.81	26.81			
4.	In-circuit tester – T	2	44.47	88.94			
5.	Flying probe tester	1	34.80	34.80			
6.	BGA Rework station	2	4.91	9.83			
Total (A)			464.60			
	Manufacturing fac	ility at Manesar, Haryana – U	Init II				
1.	SMT Line – Level I	1	232.68	232.68			
2.	SMT Line – Level II	1	144.29	144.29			
3.	SMT Line – Level III	1	71.54	71.54			
4.	In-circuit tester – A	1	26.81	26.81			
5.	In-circuit tester – T	1	44.47	44.47			
6.	BGA Rework station	1	4.91	4.91			
Total (B)			524.70			
Total ($\mathbf{C}) = (\mathbf{A} + \mathbf{B})$			989.30			

*Exclusive of applicable GST, freight and customs duty.

[^] For all imported equipment or machinery, our Company has assumed an exchange rate of USD 1 = ₹75.00 and EURO 1 = ₹87.00.

**Total estimated cost as per DPR

Break-down of estimated expense

We are yet to place orders for all of the plant & machinery and other equipment for expansion of our existing manufacturing facility at Mysuru, Karnataka and near our existing manufacturing facility at Manesar, Haryana and no payments have been made towards these items. Further, our Company has not entered into any technical and financial agreements with any persons or entities for the plant or machineries and no second-hand or used or refurbished machineries are proposed to be bought by our Company.

The detailed break-down of these estimated costs for expansion of our existing manufacturing facility at Mysuru, Karnataka and near our existing manufacturing facility at Manesar, Haryana is as set out below:

Particulars of machine	Make (model)	Total estimated costs (in foreign currency)	Total estimated costs (in ₹ million)*	Quotations received from	Date of quotation	Validity of quotation	
SMT Line – Level I							

Particulars of	Make (model)	Total estimated	Total	Quotations	Date of	Validity of
machine	Make (model)	costs (in foreign	estimated	received from	quotation	quotation
muchine		currency)	costs (in ₹ million)*		quotation	quotation
Placement station SIPLACE SX2 (CP20P2/ CPP and Placement station SIPLACE SX2 (CPP/VHFTH)	ASM (SIPLACE SX2)	EURO 400,000	34.80	ASM Assembly Systems Singapore Pte. Ltd.	October 25, 2021	December 31, 2022
AXI	NORDS ON (MATRIX X3)	USD 388,830	29.16	Nordson Advance Technology Internatial Pte Limited	March 25, 2022	December 31, 2022
SIPLACE SX1 (TH), Software, hardware, consumables & spare parts	ASM (SIPLACE SX1)	EURO 200,000	17.40	ASM Assembly Systems Singapore Pte. Ltd.	January 9, 2022	December 31, 2022
Automatic magazine loader fully covered dust free, Vacuum loader, AMT Laser marking machine AM600 with built-in flip unit (for double sided PCB marking), simultaneous printing and reading function (addition of oblique CCD) and customised MES docking development, Hot air reflow oven, etc. and other similar equipment	-	-	151.32	Multiple vendors	-	-
Total	-	-	232.68	-	-	-
			Line – Level II		I	Γ
Single-lane ASM Process Lens, ASM Process Engine Software, ASM Process Export Servicer License, SSD upgrade drive ITB ASM Process Lens, USB Memory Stick	ASM (Process Expert)	EURO 99,000	8.61	ASM Assembly Systems Singapore Pte. Ltd.	October 25, 2021	December 31, 2022

Particulars of machine	Make (model)	Total estimated costs (in foreign currency)	Total estimated costs (in ₹ million)*	Quotations received from	Date of quotation	Validity of quotation
NeoHorizon 031x HTC 25 additional magnetic tooling pins – 19 mm diameter and 25 additional magnetic tooling pins – 4mm diameter, audible tri-state beacon, calibration Kit, Siplace Fiducial Finder, Metal Clamp 45 Deg 6mm – 250 mm, Metal Clamp – 300 mm]	ASM DEK (NEOHORIZON 03iX)	USD 106,431	7.98	ASM Assembly Systems Singapore Pte. Ltd.	November 15, 2021	December 31, 2022
Post reflow 3D 5K 3D Automated Optical Inspection System - 522127	VI- TECHNOLOGY (VIT 5K 3D 7)	USD 88,450	6.63	Accurex Solutions Private Limited	August 14, 2021	December 31, 2022
Inspection conveyor, 800MM, Cooling buffer, Link conveyor, 800 MM, PCB inverter, etc. and other similar equipment	-	_	121.07	Multiple vendors	-	-
Total	-	-	144.29	-	-	-
AMT Laser marking machine AM600 with built-in flip unit (for double sided PCB marking), simultaneous printing and reading function (addition of oblique CCD) and customised MES docking development	AMT (AM600)	SMT USD 63,000	<u>Line – Level III</u> 4.73	American Tec Electronic India Private Limited	March 22, 2022	December 31, 2022

Hot air reflow oven JT (NTR-800-N) USD 46.000 3.45 Accurex Solutions Private Limited November 24, 2021 December 31 2022 Cooling buffer WHITT (CYA- IV100M) USD 17,700 1.33 NMTronics (India) Private Limited December 13, 2021 December 31 2022 AOI NG buffer, Automatic magazine unloader fully covered dust free, Placement station SIPLACE SX2 (CP20P2/CPP AUTOMATION VHFTH), Link conveyor, 8000M, etc. and other similar equipment - - - - In circuit tester KEYSIGHT KEYSIGHT (E9903G) USD 357,500 26.81 Datichi Jitsugo Asia Pte Limited March 2022 10, 2022 December 31 2021 Test Station SIPLACE SX2 (CP2P USD 357,500 26.81 Datichi Jitsugo Asia Pte Limited March 2022 0 December 31 2022 Test Station CHEVENT USD 357,500 26.81 Datichi Jitsugo Asia Pte Limited December 31 2022 2022 31 2022 Test Station LIMLHS TERRADYNE (TEST STATION - LH/LHS) USD 592,882 44.47 Terradyne, Inc. Systems Test Group October 26, 2021 December 31 2022 Double Sided Simultaneous Proub PCB Fest System, Model – Pilot V8NEXT SEICA (V8 NEXT) USD 400,000 34.80 Electrosolve India Private Limited March 25, 2021 April 6, 2023	Particulars of machine	Make (model)	Total estimated costs (in foreign currency)	Total estimated costs (in ₹ million)*	Quotations received from	Date of quotation	Validity quotatio	
AOI NG buffer, Automatic magazine magazine magazine station SIPLACE SX2 (CP20P2/CPP and Placement station SIPLACE SX2 (CP20P2/CPP and Placement station SIPLACE SX2 (CP20P2/CPP and Placement station SIPLACE SX2 (CPP/ (VHFTH), Link conveyor, 8000M, etc. and other similar equipmentImage and the second seco	-	AUTOMATION	USD 46,000	3.45	Solutions			31,
Automatic magazine unioader fully covered dust free, Placement stationVendorsVendorsISIPLACE SX2 (CP2P/ and Placement station SIPLACE SX2 (CP2P/ VHFTH), Link conveyor, 800MM, etc. and other similar equipmentIn circuit testerIn circuit tester-Istego Asia Probe PCBMarch Core10.December31.TotalTest Station Simular equipmentTERRADYNE (E9903G)USD 592,88244.47Terradyne, Inc. SystemsOctober 26, December2021202231.Test Station LH/LHSTERRADYNE (TEST STATION - LH/LHS)USD 592,88244.47Terradyne, Inc. SystemsOctober 26, December31.Dauble Sided Simultaneous Probe Test Test System, Model - Pilot V8-NEXTUSD 400,00034.80Electrosolve India Private LimitedMarch 202120.April 6, 2023Summit 750i Semi-AutomaticVJUSD 65,004.91Trans Teschology Pte 2022December 202131.	Cooling buffer		USD 17,700	1.33	(India) Private			31,
In circuit testerKEYSIGHT – AGILENT (E9903G)USD 357,50026.81Daiichi JitsugyoMarch 202210,December 202231In-circuit tester – TTest Station LH/LHSTERRADYNE (TEST STATION - LH/LHS)USD 592,88244.47Terradyne, Inc. SystemsOctober 	Automatic magazine unloader fully covered dust free, Placement station SIPLACE SX2 (CP20P2/ CPP and Placement station SIPLACE SX2 (CPP/ VHFTH), Link conveyor, 800MM, etc. and other similar equipment			71.54	vendors			
In-circuit tester – TTest Station LH/LHSTERRADYNE (TEST STATION - LH/LHS)USD 592,88244.47Terradyne, Inc. Systems Test GroupOctober 202126, 2021December 202231Elying Probe TesterDouble Sided Simultaneous Testing Flying Probe PCB Test System, Model – Pilot V8-NEXTSEICA (V8 NEXT)USD 400,00034.80 LimitedElectrosolve India Private LimitedMarch 25, 2022April 6, 2023BGA Rework StationSummit 750i Semi-AutomaticVJ ELECTRONICSUSD 65,5004.91 Trans Technology PteMarch 10, 2022December 31 2022	In circuit tester	AGILENT			Jitsugyo Asia			31,
LH/LHS(TEST STATION - LH/LHS)Systems Image: Construction of the second s			In-ci	rcuit tester – T	•	•	•	
Double Sided Simultaneous Testing Flying Probe PCB Test System, Model – Pilot V8-NEXTSEICA (V8 NEXT)USD 400,00034.80Electrosolve India Private LimitedMarch 25, 2022April 6, 2023BGA Rework StationSummit 750i Semi-AutomaticVJUSD 65,5004.91Trans Technology PteMarch 10, 2022December 31 2022		(TEST STATION	USD 592,882	44.47	Systems Test			31,
SimultaneousNEXT)IndiaPrivate2022IndiaTesting Flying Probe PCBLimitedLimitedLimitedIndiaPrivate2022Test System, Model – Pilot V8-NEXTIndiaPrivateLimitedIndiaPrivateIndiaTest System, Model – Pilot V8-NEXTIndiaPrivateIndiaPrivateIndiaBGA Rework StationSummit 750iVJUSD 65,5004.91TransMarch 10, Technology PteDecember31Semi-AutomaticELECTRONICSImage: Semi-AutomaticImage: Semi-			Flyin	g Probe Tester	•	•	•	
Summit 750iVJUSD 65,5004.91TransMarch 10,December31Semi-AutomaticELECTRONICSTechnology Pte20222022	Simultaneous Testing Flying Probe PCB Test System, Model – Pilot		USD 400,000	34.80	India Private		April 6, 202	3
Semi-Automatic ELECTRONICS Technology Pte 2022 2022							1	
	Semi-Automatic	ELECTRONICS	USD 65,500	4.91	Technology Pte			31,

*Total estimated cost as per DPR.

Under our manufacturing process, we have two major streams of activities: (a) Surface Mount Technology Process ("SMT") process and (b) module assembly process.

SMT Process

SMT process is an automated process with specific machines performing the job as per pre-set programs. The different sub processes in SMT are performed serially in process specific machines. The unit under assembly are moved from one machine to another thro' an automated conveyor. All the machines in the line as well as the connecting conveyors are conforming to SMEMA Electrical Equipment Interface Standard. This ensures proper sequencing of entry and exit of the unit under assembly from each individual machine.

The sequence of operations in SMT section and the machines used in each of them are as indicated below:

<u>Screen Printing</u>: A bare PCB is passed through the machine and the solder paste (a combination of lead, tin and in certain cases silver powder suspended in thick flux) is deposited on the board through a stencil. The stencil is specific to the product and will have openings corresponding to the solder-able pads on the bare PCB. The machine operation parameters like squeegee movement speed and pressure are set in the machine through different programs.

<u>Component Placement</u>: After solder paste printing is brought into the machine through conveyor and the components to be placed on the PCB are loaded in bulk packages through different feeders. The feeder and the location where the component is to be placed on the board are defined in a program.

<u>Reflow Oven</u>: During re-flow process, the PCB with components placed on solder paste deposits is moved through a conveyor. There are multiple heating zones in the oven. The temperature of each of the zone is set based on the temperature profile measured on the PCB during the movement of the PCB through the oven. The speed of the movement also is fixed based on the temperature profile measured on the board. By the time the PCB comes out of the oven, the solder paste get converted from paste form to solid form and the electrical connection from components to the pad on the board is established.

<u>Wave Soldering and Selective Soldering</u>: This process is used when any through hole components are to be soldered. Here the PCB after mounting the components is passed over a bath of molten solder. Due to capillary action, the molten solder passes through the plated holes in the PCB and once solidified, the electrical connection is established. If the component to be soldered is sensitive to heat, selective soldering process is adopted, where instead of a solder bath, a small solder wave is used and the board is moved in different axes so that the area to be soldered alone comes into contact with the wave.

Module Assembly Process

This process is also known as the box build process or final assembly process. In this process, all the sub-assemblies are assembled together to get a final product which is then tested and packaged for shipment. This stage may include some assembly processes, some testing processes, and final testing and quality control processes. At this stage all quality documentation and production documentation that is required for shipment is collated.

In addition to estimated expenses mentioned above, there may be revision in the final amounts payable towards these quotations pursuant to any taxes, levies payable and/or freight or installing cost, if any, on such items. Based on various commercial considerations including, among others, the pricing of equipment, availability of the equipment in timely manner, competition, business strategy and technological advancements, Our Company shall have the flexibility to install the equipment and machinery to replace any existing equipment or install a new equipment in the newly expanded portion as proposed as per the internal estimates of our management and business requirements. This may vary depending on the demand for replacement in our existing equipment. The actual mode of deployment has not been finalised as on the date of this Red Herring Prospectus. For further details, see "*Risk Factors – We intend to utilise the Net Proceeds for funding our capital expenditure requirements and we are yet to place orders for such capital expenditure requirements. There is no assurance that we would be able to source such capital expenditure requirements in a timely manner or at commercially acceptable prices, which could adversely affect our expansion plans" on page 78.*

Schedule of implementation

Particulars	Mysuru, Karnataka	Manesar, Haryana
Estimated period of commencement	November 2022	December 2022
Estimated period of purchase order	December 2022	February 2023
Estimated period of delivery of machineries	February 2023	April 2023
Estimated period of installation or erection and approvals	March 2023	May 2023
Estimated period of completion and trial runs	April 2023	June 2023
Estimated start of commercial production / operations	May 2023	July 2023

The expected schedule of implementation for the proposed expansion/ setting-up as per the DPR is set forth below:

The following table sets forth the details of the proposed deployment of the Net Proceeds in manufacturing facility at Mysuru, Karnataka and Manesar, Haryana:

			(₹ in million)
Particulars	Amount to be funded	Estimated d	eployment
rariiculars	from the Net Proceeds	Fiscal 2023	Fiscal 2024
Mysuru, Karnataka – Unit I	464.59	229.26	235.33
Manesar, Haryana – Unit II	524.71	232.68	292.03
Total	989.30	461.94	527.36

For further details, see "Risk Factors – Any delays in the schedule of implementation of our proposed objects could have an adverse impact on our business, financial condition and results of operations" on page 75.

3. Investment in our wholly owned Subsidiary, Kaynes Electronics Manufacturing Private Limited, for setting up a new facility at Chamarajanagar, Karnataka

Our Company proposes to utilise ₹ 1,493.00 million towards investment in our wholly owned Subsidiary, Kaynes Electronics Manufacturing Private Limited ("**KEMPL**"), which was incorporated on March 30, 2022, in order to set up a new manufacturing facility at Chamarajanagar, Karnataka. The proposed investment by our Company will be undertaken to set -up a new manufacturing facility for carrying out Electronic Manufacturing Services. This will also allow us to better serve our existing customers, assist us in better addressing the business requirements of customers, and allow us to expand into new business verticals, in particular, to address the growing consumer electronics and smart meters. Our Company has experienced significant growth in the demand for its services, evidenced by the growth in order book of ₹ 22,662.64 million as of June 30, 2022 as against full year revenues of ₹ 7,062.49 million during the fiscal 2022. Hence, the Company has to maintain adequate capacity to meet the growing demand. In order to provide focussed services to our customers, the Company has set-up a new Subsidiary and proposes to invest in the Subsidiary towards setting of a new production capacity. Our Company believes that setting up the new facility would enable focussed services to certain customers / industry verticals, provide operational ease and hence be beneficial for our Company and its shareholders. For details, see *"Risk Factors – Our proposed capacity expansion plans relating to our manufacturing facilities are subject to the risk of unanticipated delays in implementation and cost overruns. Further, the installed capacities at our manufacturing facilities were not fully utilised in Fiscal 2020, 2021 and 2022 and in the three months ended June 30, 2022" on page 50.*

The land on which the new facility, with a total built-up area measuring 200,000 sq ft., will be set up is located at Plot no. 27 at Badanguppe Kellamballi Industrial Area in SY No. 388, 387, 118, 241 & 517 of Kellamballi Village, Kasaba hobli, Chamarajanagar Taluka, Chamarajanagar district - 571313, Karnataka, India. This property, measuring 7 acres, was originally allotted to our Company by Karnataka Industrial Area Development Board ("**KIADB**") which was funded through our internal accruals. Our Company has now applied to KIADB for transfer of this lease to KEMPL for setting up the new facility and has also entered into a memorandum of understanding dated October 13, 2022 with KEMPL in case the transfer process is delayed. For details, see "*History and Certain Corporate Matters – Other material agreements*" on page 247.

Our Board by its resolution dated April 13, 2022 has approved the proposal to set up the Chamarajanagar facility for carrying out Electronic Manufacturing Services.

The following table sets forth information relating to the proposed manufacturing facility to be set-up at Chamarajanagar, Karnataka:

Facility Name	Location	Proposed expansion site	Owned/ Leased	Verticals	Area (sq. ft.)	Proposed capacity (in millions of PCB assemblies per annum)* [#]	Proposed capacity (in millions of SMT component placements per annum)*#
Chamarajanagar, Karnataka	Plot no. 27 at Badanguppe Kellamballi	Plot no. 27 at Badanguppe Kellamballi	Leased	Consumer electronics	200,000	12.55	516.06

Facility Name	Location	Proposed expansion site	Owned/ Leased	Verticals	Area (sq. ft.)	Proposed capacity (in millions of PCB assemblies per annum)*#	Proposed capacity (in millions of SMT component placements per annum)*#
	Industrial Area	Industrial Area		and Smart			
	in SY No. 388,	in SY No. 388,		Meters			
	387, 118, 241 &	387, 118, 241 &					
	517 of	517 of					
	Kellamballi	Kellamballi					
	Village, Kasaba	Village, Kasaba					
	hobli,	hobli,					
	Chamarajanagar	Chamarajanagar					
	Taluka,	Taluka,					
	Chamarajanagar	Chamarajanagar					
	district -	district -					
	571313,	571313,					
	Karnataka,	Karnataka,					
	India	India					

*As certified by K. L. Arun, Independent Chartered Engineer, by the certificate dated October 19, 2022.

[#] For risks associated with the estimated schedule commercial date of our proposed manufacturing facilities, see "Risk Factors – Our proposed capacity expansion plans relating to our manufacturing facilities are subject to the risk of unanticipated delays in implementation and cost overruns. Further, the installed capacities at our manufacturing facilities were not fully utilised in Fiscal 2020, 2021 and 2022 and in the three months ended June 30, 2022" on page 50

Estimated cost

The amount proposed to be deployed from Net Proceeds to establish the new facility at Chamarajanagar by our wholly owned Subsidiary, Kaynes Electronics Manufacturing Private Limited, is ₹ 1,493.00 million, as per the DPR issued by Resurgent India Limited. The fund requirements, the proposed deployment of funds and the intended use of the Net Proceeds, for the proposed facility, as described herein are based on our current business plan, internal management estimates, current and valid quotations from suppliers / vendors, and other commercial and technical factors. However, such estimated cost and related fund requirements have not been appraised by any bank or financial institution.

We intend to use part of the Net Proceeds allocated for this Object as set out below:

S. No.	Expense category	Estimated cost (in ₹ million)*					
		Quantity	Rate per unit^	Total cost**			
1.	SMT Line – Level II	2	144.29	288.58			
2.	SMT Line – Level III	2	71.54	143.09			
3.	Building / enhancement	-	-	621.84			
4.	Utilities	1	24.22	24.22			
5.	In-circuit tester – A	2	26.81	53.63			
6.	In-circuit tester – T	3	44.47	133.40			
7.	Flying probe tester	1	34.80	34.80			
8.	BGA Rework station	1	4.91	4.91			
9.	Plastic Injection Moulding machineries	1	188.53	188.53			
	Total			1,493.00			

*Exclusive of applicable GST, freight and customs duty.

[^] For all imported equipment or machinery, our Company has assumed an exchange rate of USD 1= ₹ 75.00 and EURO 1= ₹87.00.

**Total estimated cost as per DPR

Break-down of estimated expense

We are yet to place orders for the new manufacturing facility at Chamarajanagar, Karnataka to purchase the following equipment, utilities and undertake construction activities and no payments have been made towards these items. The detailed break-down of these estimated costs for new manufacturing facility is provided in the table below.

Particulars of machine	Make (model)	Total estimated costs (in foreign currency)	Total estimated costs (in ₹ million)*	Quotations received from	Date of quotation	Validity of quotation
		S	MT Line – Leve		-	
Single-lane ASM Process Lens, ASM Process Engine Software, ASM Process Export Servicer License, SSD upgrade drive ITB ASM Process Lens, USB Memory Stick	ASM (Process Expert)	EURO 99,000	8.61	ASM Assembly Systems Singapore Pte. Ltd.	October 25, 2021	December 31, 2022
NeoHorizon 03Ix HTC 25 additional magnetic tooling pins – 19 mm diameter and 25 additional magnetic tooling pins – 4mm diameter, audible tri-state beacon, calibration Kit, Siplace Fiducial Finder, Metal Clamp 45 Deg 6mm – 250 mm, Metal Clamp – 300 mm]	ASM DEK (NEOHORIZON 03iX)	USD 106,431	7.98	ASM Assembly Systems Singapore Pte. Ltd.	November 15, 2021	December 31, 2022
Post reflow 3D 5K 3D Automated Optical Inspection System - 522127	VI- TECHNOLOGY (VIT 5K 3D 7)	USD 88,450	6.63	Accurex Solutions Private Limited	August 14, 2021	December 31, 2022
Inspection conveyor, 800MM, Cooling buffer, Link conveyor, 800 MM, PCB inverter, etc. and other similar equipment	-	-	121.07	Multiple vendors	-	-
Total	-	-	144.29	-	-	-
		SI SI	MT Line – Leve		I	I
 AMT Laser marking machine AM600 with built-in flip unit (for double sided PCB marking), simultaneous printing and reading function (addition of oblique CCD) and customised MES docking development 	AMT (AM600)	USD 63,000	4.73	American Tec Electronic India Private Limited	March 22, 2022	December 31, 2022

Particulars of machine	Make (model)	Total estimated costs (in foreign currency)	Total estimated costs (in ₹ million)*	Quotations received from	Date of quotation	L	Validity of quotation
- Hot air reflow oven	JT AUTOMATION (JTR-800-N)	USD 46,000	3.45	Accurex Solutions Private Limited	November 2021	24,	December 31, 2022
- Cooling buffer	WHITT (CYA- 1V100M)	USD 17,700	1.33	NMTronics (India) Private Limited	December 2021	13,	December 31, 2022
 AOI NG buffer, Automatic magazine unloader fully covered dust free, Placement station SIPLACE SX2 (CP20P2/CPP and Placement station SIPLACE SX2 (CPP/ VHFTH), Link conveyor, 800MM, etc. and other similar equipment 	-	-	62.03	Multiple vendors	-		-
- Total	-	-	71.54	-	-		-

Our Company has obtained the quotation for building from Deepthi Developers and Builders dated March 29, 2022 which is valid until December 31, 2022, while the quotation for architecture and project management consultancy has been obtained from Space + Lab Architecture dated December 1, 2021 which is valid until December 31, 2022.

Total cost to set-up the new manufacturing facility at Chamarajanagar, Karnataka will be ₹ 621.84 million which will include the following:

- Factory ₹ 596.00 million
- Admin block ₹ 8.02 million

• Architectural & engineering design consultancy fee (at 1.5% of total amount) - ₹ 9.06 million

• Project management consultancy fee (at 1% of total amount) - ₹ 6.04 million

• GST on consultancy charges (at 18%) - ₹ 2.72 million

	Utilities										
- DG Set	SV1010 (1010kVA/800K We)	-	13.50	Supernova Engineers Limited	March 25, 2022	March 25, 2023					
- Screw Air Compressor with Refrigeration Dryer	KAESER (BSD 75T)	-	2.57	Coburg Engineering Services Private Limited	December 30, 2021	December 31, 2022					

Particulars of machine	Make (model)	Total estimated costs (in foreign currency)	Total estimated costs (in ₹ million)*	Quotations received from	Date of quotation	Validity of quotation
 Sub-station work 1 IKV HT Switchboards 2. DC Power Supply 3. Power distribution transformers 4. Control cables 5. Excavated trench works 6. Cable pull chamber 7. Earthing system 8. Copper earthing conductor 9. Liaison /approvals 	3000 KVA	-	3.50	Sri Manjunatha Electricals	March 25, 2022	December 31, 2022
- LT works - Power panels & cables, HT Cables, UPS including batteries, etc. and other similar equipment	-	-	4.65	Multiple vendors	-	-
- Total	-	-	24.22	-	-	-
- In circuit tester	KEYSIGHT – AGILENT (E9903G)	USD 357,500	n-circuit tester - 26.81	- A Daiichi Jitsugyo Asia Pte Limited	March 10, 2022	December 31, 2022
			n-circuit tester -			1
- Test Station LH/LHS	TERRADYNE (TEST STATION - LH/LHS)	USD 592,882	44.47	Terradyne, Inc. Systems Test Group	October 26, 2021	December 31, 2022
			lying Probe Tes			
- Double Sided Simultaneous Testing Flying Probe PCB Test System, Model – Pilot V8-NEXT	SEICA (V8 NEXT)	USD 400,000	34.80	Electrosolve India Private Limited	March 25, 2022	April 6, 2023
		B	GA Rework Sta	tion		
- Summit 750i Semi- Automatic Rework System	VJ ELECTRONICS (SUNNIT 750 i)	USD 65,500	4.91	Trans Technology Pte Limited	March 10, 2022	December 31, 2022
		Plastic Inje	ection Moulding			
- Injection Moulding-1k	Milacron (N- Series, Hydro Servo, Maximo Servo and C- Series)	-	171.95	Milacron India Private Limited	February 2, 2022	December 31, 2022
- Injection Moulding-2k	Milacron (Q- Series)	-	16.58 188.53	Milacron India Private Limited	February 2, 2022	December 31, 2022
- Total				-	-	-

*Total estimated cost as per DPR issued by Resurgent India Limited.

In addition to estimated expenses mentioned above, there may be revision in the final amounts payable towards these quotations pursuant to any taxes, levies payable and/or freight or installing cost, if any, on such items. Based on various commercial considerations including, among others, the pricing of equipment, availability of the equipment in timely manner, competition, business strategy and technological advancements, our Company shall have the flexibility to install the equipment to replace any existing equipment or install a new equipment in the newly expanded portion as proposed as per the internal estimates of our management and business requirements. This may vary depending on the demand for replacement in our existing equipment. The actual mode of deployment has not been finalised as on the date of this Red Herring Prospectus. For further details, see "*Risk Factors – We intend to utilise the Net Proceeds for funding our capital expenditure requirements and we are yet to place orders for such capital expenditure requirements. There is no assurance that we would be able to source such capital expenditure requirements in a timely manner or at commercially acceptable prices, which could adversely affect our expansion plans" on page 78.*

With respect to the utilities, equipment and machinery, construction and other expenses, we have not entered into definitive agreements with any of these vendors and there can be no assurance that the same vendors would be engaged to eventually supply the equipment and machinery and other items or at the same costs. The quantity of equipment and machinery and other items to be purchased is based on the present estimates of our management. All quotations received from the vendors mentioned above are valid as on the date of this Red Herring Prospectus. If we engage someone other than the identified third-party vendors from whom we have obtained quotations or if the quotations obtained expire, such vendor's estimates and actual costs for the items listed above may differ from the current estimates. Additionally, there may be revision in the final amounts payable towards these quotations pursuant to any taxes or levies payable on such item. No second-hand or used equipment and machinery is proposed to be purchased out of the Net Proceeds.

The form of infusion of such amount allocated for this object will be, by way of equity or through any other manner, which shall be decided by our Board before infusion of the proceeds into our wholly owned Subsidiary, Kaynes Electronics Manufacturing Private Limited after considering certain commercial and financial factors.

Our Promoters, Directors, and Key Managerial Personnel do not have any interest in the proposed acquisition of the plant and machinery or in the entity from whom we have obtained quotations in relation to such proposed acquisition of the plant and machinery for the proposed project.

Schedule of implementation

The expected schedule of implementation for the proposed setting-up as per the DPR issued by Resurgent India Limited is set forth below:

Particulars	Chamarajanagar, Karnataka
Estimated period of commencement	By December 2022
Land acquisition and development	By February 2023
Building construction and approvals	By June 2023
Estimated period of purchase order	By June 2023
Estimated period of delivery of machineries	By September 2023
Estimated period of installation or erection and approvals	By December 2023
Estimated period of completion and trial runs	By January 2024
Estimated start of commercial production / operations	By March 2024

The fund requirements, the deployment of funds and the intended use of the Net Proceeds, for the proposed project, as described herein are based on our current business plan, management estimates, current and valid quotations from suppliers or purchase orders issued to suppliers / vendors, and other commercial and technical factors. However, such total estimated cost and related fund requirements have not been appraised by any bank or financial institution. We may have to revise our funding requirements and deployment on account of a variety of factors such as our financial and market condition, business and strategy, competition and interest or exchange rate fluctuations and other external factors, which may not be within the control of our management. This may entail rescheduling or revising the planned expenditure and funding requirements, including the expenditure for a particular purpose at the discretion of our management.

4. Funding working capital requirements of our Company

Our Company proposes to utilise \gtrless 1,147.40 million towards funding its working capital requirements in the ordinary course of business.

We have significant working capital requirements and in the ordinary course of business we fund our working capital needs through internal accruals and availing financing facilities from various banks and financial institutions. Our Company, in order to support its incremental business requirements, funding future growth opportunities and for other strategic, business, and corporate purposes requires additional working capital and such funding is expected to lead to a consequent increase in our revenues and profitability.

Basis of estimation of working capital requirement

The details of Company's working capital as at June 30, 2022, March 31, 2022, March 31, 2021 and March 31, 2020 and the source of funding, on the basis of restated standalone financial statements of our Company, as certified by our Statutory Auditors, through their certificate dated October 21, 2022, are provided in the table below:

					(₹ in million)
S. No.	Particulars	As at June 30, 2022	As at March 31, 2022	As at March 31, 2021	As at March 31, 2020
(A)	Current Assets				
	Trade Receivables	2,321.92	1,977.26	1,217.48	936.49
	Inventories	2,901.04	2,263.78	1,638.65	1,511.10
	Cash	174.15	215.94	142.55	122.80
	Loans & Advances	813.26	403.93	191.25	327.35
	Other financial and current assets	4.85	2.74	2.02	6.79
	Total Current Assets (A)	6,215.22	4,863.65	3,191.95	2,904.53
(B)	Current Liabilities				
	Trade Payables	2,706.89	1,640.56	954.32	920.81
	Other financial and current liabilities	586.97	568.07	293.60	190.67
	Provisions	11.09	10.09	6.67	2.56
	Total Current Liabilities (B)	3,304.95	2,218.72	1,254.59	1,114.04
(C)	Net working capital requirements (A-B)	2,910.27	2,644.93	1,937.36	1,790.49
(D)	Existing funding pattern				
	Borrowings from banks, financial institutions and non-banking financial companies (including bill discounting)	1,462.59	1,319.07	1,080.56	1,125.40
	Internal accruals and equity	1,447.68	1,325.86	856.80	665.09
	Total Means of Finance	2,910.27	2,644.93	1,937.36	1,790.49

For further details, please refer to "Other Financial Information" on page 351.

On the basis of existing and estimated working capital requirement of our Company on a standalone basis, and key assumptions for such working capital requirements, which are mentioned below, our Board pursuant to its resolution dated April 13, 2022 has approved the projected working capital requirements for Fiscals 2023 and 2024, and the proposed funding of such working capital requirements as set forth in the table below:

S. No.	Particulars	Estimated as at		
5. NO.		March 31, 2023	March 31, 2024	
(A)	Current Assets			
	Trade Receivables	2,719.64	2,829.62	
	Inventories	2,657.14	2,837.20	
	Loans & Advances	388.86	347.06	
	Other financial and current assets	2.23	1.99	
	Total Current Assets (A)	5,767.87	6,015.87	
(B)	Current Liabilities			
	Trade Payables	2,347.45	2,464.92	

C N		Estimated as at		
S. No.	Particulars	March 31, 2023	March 31, 2024	
	Other financial and current liabilities	489.87	437.21	
	Provisions	17.73	18.96	
	Total Current Liabilities (B)	2,855.05	2,921.09	
(C)	Net working capital requirements (A-B)	2,912.82	3,094.78	
(D)	Existing funding pattern			
	Borrowings from banks, financial institutions and non-banking financial companies (including bill discounting)	700.00	700.00	
	Internal accruals and equity	1,247.38	1,247.38	
	Proceeds from the Offer	965.44	1,147.40*	
	Total Means of Finance	2,912.82	3,094.78	

Note: Pursuant to the report dated October 21, 2022, issued by our Statutory Auditors.

*Cumulative amount for Fiscals 2023 and 2024.

Assumptions for our estimated working capital requirements

Provided below are details of the holding levels (days) for Fiscal 2020, Fiscal 2021, Fiscal 2022 and the period ended June 30, 2022 as well as projections for Fiscal 2023 and Fiscal 2024:

Sr. No.	Particulars	Number of days for the period/Fiscal ended					
		March 31, 2020	March 31, 2021	March 31, 2022	June 30, 2022	March 31, 2023	March 31, 2024
1.	Inventories	136	137	101	118*	79	84
2.	Trade Receivables	108	93	83	98*	76	85
3.	Loans & Advances & Other current assets	28	23	16	28*	13	11
4.	Trade Payables	122	113	86	94*	88	105
5.	Other current liabilities & provisions	17	21	23	27*	17	15

*annualised

Note: Pursuant to the report dated October 21, 2022, issued by our Statutory Auditors.

Key justifications for holding levels

- i. Inventory days are computed from the historic Standalone Financial Information and are expected to decrease.
- ii. Receivables days are computed from the historic Standalone Financial Information and are expected to improve with efficient collections.
- iii. Holding levels for other current assets is computed from the historic Standalone Financial Information and is expected to continue on similar lines.
- iv. Trade payables are expected to reduce with the expected business growth. Holding levels for trade payables is computed from the historic restated standalone financial information and is expected to remain unchanged.

Our Company proposes to utilize ₹965.44 million and ₹181.96 million of the Net Proceeds in Fiscals 2023 and 2024, respectively, towards our working capital requirements. The balance portion of our working capital requirement shall be met from internal accruals.

5. General Corporate Purposes

Our Company proposes to deploy the balance Gross Proceeds, aggregating to $\mathfrak{F}[\bullet]$ million, towards general corporate purposes as approved by our management from time to time, subject to such utilisation not exceeding 25% of the Gross Proceeds, in compliance with the SEBI ICDR Regulations. The general corporate purposes for which our Company proposes to utilise Net Proceeds include, business development initiatives, research and development, meeting any expense

including salaries and wages, rent, administration costs, insurance premiums, repairs and maintenance, payment of taxes and duties, and similar other expenses incurred in the ordinary course of our business or towards any exigencies. The quantum of utilisation of funds towards each of the above purposes will be determined by our Board, based on the amount actually available under this head and the business requirements of our Company, from time to time, subject to compliance with applicable law.

In addition to the above, our Company may utilise the Net Proceeds towards other purposes considered expedient and as approved periodically by our Board, subject to compliance with necessary provisions of the Companies Act. Our Company's management shall have flexibility in utilising surplus amounts, if any. Our management will have the discretion to revise our business plan from time to time and consequently our funding requirement and deployment of funds may change. This may also include rescheduling the proposed utilization of Net Proceeds. Our management, in accordance with the policies of our Board, will have flexibility in utilizing the proceeds earmarked for general corporate purposes. In the event that we are unable to utilize the entire amount that we have currently estimated for use out of Net Proceeds in a Fiscal, we will utilize such unutilized amount in the subsequent Fiscals.

Approval status for proposed Objects of the Offer

Amongst the aforesaid Objects of the Offer, for the purposes of repayment/ prepayment, in full or part, of certain borrowings availed by our Company, we have obtained consents from our lenders including for repayment of loans availed from them. With response to the capital expenditure proposed towards (i) expansion of our existing manufacturing facility at Mysuru, Karnataka, and near our existing manufacturing facility at Manesar, Haryana, and (ii) investment in our wholly owned Subsidiary, Kaynes Electronics Manufacturing Private Limited, for setting up a new facility at Chamarajanagar, Karnataka, our Company anticipates the approvals required to be similar to those disclosed in the section "Government and Other Approvals – Material approvals in relation to our business operations" on page 398. Our Company does not anticipate any approvals required for the purposes of utilizing the Net Proceeds towards working capital requirements of our Company.

Interim use of Net Proceeds

The Net Proceeds pending utilisation for the purposes stated in this section, shall be deposited only with scheduled commercial banks included in the Second Schedule of the Reserve Bank of India Act, 1934, as amended. In accordance with Section 27 of the Companies Act, our Company confirms that it shall not use the Net Proceeds for buying, trading or otherwise dealing in equity shares of any other listed company or for any investment in the equity markets.

Bridge Financing Facilities

Our Company has not raised any bridge loans from any bank or financial institution as on the date of this Red Herring Prospectus, which are proposed to be repaid from the Net Proceeds.

Offer Expenses

The total Offer related expenses are estimated to be approximately $\mathfrak{F}[\bullet]$ million. The Offer related expenses primarily include fees payable to the BRLMs and legal counsels, fees payable to the Auditors, brokerage and selling commission, underwriting commission, commission payable to Registered Brokers, RTAs, CDPs, SCSBs' fees, Sponsor Banks' fees, Registrar's fees, printing and stationery expenses, advertising and marketing expenses and all other incidental and miscellaneous expenses for listing the Equity Shares on the Stock Exchanges.

All Offer expenses, except (a) listing fees, which will be borne by the Company; and (b) fees and expenses in relation to the legal counsel to the Selling Shareholders which shall be borne by the respective Selling Shareholders, will be shared, between our Company and the Selling Shareholders on a pro-rata basis (including all applicable taxes, except STT and withholding taxes, if any, which shall be borne by the respective Selling Shareholder), in proportion to the Equity Shares issued and allotted by our Company in the Fresh Issue and the Offered Shares sold by the Selling Shareholders in the Offer for Sale, respectively, as may be mutually agreed and in accordance with applicable law. Any expenses paid by our Company on behalf of the Selling Shareholders in the first instance will be reimbursed to our Company, by the Selling Shareholders to the extent of its respective proportion of Offer related expenses. The Offer expenses shall be payable in accordance with the arrangements or agreements entered into by our Company with the respective Designated Intermediary.

In the event that the Offer is postponed or withdrawn or abandoned for any reason or in the event the Offer is not successfully completed, all expenses in relation to the Offer shall be shared by the Company and the Selling Shareholders in accordance with applicable law.

The break-up for the estimated Offer expenses is set forth below:

Activity	Estimated expenses ⁽¹⁾ (in ₹ million)	As a % of the total estimated Offer expenses ⁽¹⁾	As a % of the total Offer size ⁽¹⁾
BRLMs' fees and commissions (including underwriting commission, brokerage and selling commission)	[•]	[•]	[•]
Selling commission/processing fee for SCSBs, Banker(s) to the Offer, Sponsor Banks and fee payable to the Sponsor Banks for Bids made by UPI Bidder ⁽²⁾⁽³⁾⁽⁴⁾⁽⁵⁾⁽⁶⁾	[•]	[•]	[•]
Brokerage and selling commission and bidding charges for members of the Syndicate (including their sub-Syndicate Members), Registered Brokers, RTAs and CDPs ⁽⁵⁾			
Fees payable to the Registrar to the Offer	[•]	[•]	[•]
Others v. Listing fees, SEBI filing fees, upload fees, BSE & NSE processing fees, book building software fees and other regulatory expenses	[•]	[•]	[•]
vi. Printing and stationery expenses	[•]	[•]	[•]
vii. Advertising and marketing expenses	[•]	[•]	[•]
viii. Fees payable to legal counsels	[•]	[•]	[•]
ix. Fees payable to auditors, chartered accountants, company secretaries	[•]	[•]	[•]
x. Fees payable to industry expert	[•]	[•]	[•]
xi. Fees payable for Project Report	[•]	[•]	[•]
xii. Miscellaneous	[•]	[•]	[•]
Total estimated Offer expenses	[•]	[•]	[•]

⁽¹⁾ Amounts will be finalised and incorporated in the Prospectus on determination of Offer Price

⁽²⁾ Selling commission payable to the SCSBs on the portion for Retail Individual Bidders, Non-Institutional Bidders and Eligible Employees which are directly procured and uploaded by the SCSBs, would be as follows:

Portion for Retail Individual Bidders Portion for Non-Institutional Bidders Portion for Eligible Employees 0.35% of the Amount Allotted* (plus applicable taxes) 0.20% of the Amount Allotted* (plus applicable taxes) 0.25% of the Amount Allotted* (plus applicable taxes)

*Amount Allotted is the product of the number of Equity Shares Allotted and the Offer Price. Selling commission payable to the SCSBs will be determined on the basis of the bidding terminal ID as captured in the Bid Book of BSE or NSE. No processing fees shall be payable to the SCSBs on the applications directly procured by them.

(3) Processing fees payable to the SCSBs on the portion for Retail Individual Bidders, Non-Institutional Bidders and Eligible Employees (excluding UPI Bids) which are procured by the members of the Syndicate/ sub-Syndicate/ Registered Broker/ RTAs/ CDPs and submitted to SCSB (including 3-in-1 type accounts – linked online trading, demat & bank account) for blocking, would be as follows:

Portion for Retail Individual Bidders, Non-Institutional Bidders and Eligible Employees* \gtrless 10/- per valid Bid cum Application Form (plus applicable taxes)

* Processing fees payable to the SCSBs for capturing Syndicate Member/ sub-syndicate (broker)/ sub-broker code on the ASBA Form for Non-Institutional Bidders with bids above \gtrless 500,000 would be \gtrless 10/- plus applicable taxes, per valid application

(4) Selling commission on the portion for Retail Individual Bidders, Non-Institutional Bidders and Eligible Employees which are procured by Members of the Syndicate (including their sub-Syndicate Members), RTAs and CDPs or for using 3-in-1 type accountslinked online trading, demat & bank account provided by some of the Registered Brokers which are Members of the Syndicate (including their Sub-Syndicate Members) would be as follows:

Portion for Retail Individual Bidders	0.35% of the Amount Allotted* (plus applicable taxes)					
Portion for Non-Institutional Bidders	0.20% of the Amount Allotted* (plus applicable taxes)					
Portion for Eligible Employees	0.25% of the Amount Allotted* (plus applicable taxes)					
*Amount Allotted is the product of the number of Equity Shares Allotted and the Offer Price.						

The selling commission payable to the Syndicate / sub-Syndicate Members will be determined as follows:

- (i) For Retail Individual Bidders, Non-Institutional Bidders (with an application size of up to ₹ 500,000) and Eligible Employees, on the basis of the application form number / series, provided that the application is also bid by the respective Syndicate / sub-Syndicate Member. For clarification, if a Syndicate ASBA application, (i.e. non-UPI application other than 3-in-1 type application) on the application form number / series of a Syndicate / sub-Syndicate Member, is bid by an SCSB, the selling commission will be payable to the SCSB and not the Syndicate / Sub-Syndicate Member.
- (ii) For Non-Institutional Bidders (above ₹ 500,000), Syndicate ASBA Form bearing SM Code & Sub-Syndicate Code of the application form submitted to SCSBs for Blocking of the Fund and uploading on the Stock Exchanges platform by SCSBs. For clarification, if a Syndicate ASBA application on the application form number / series of a Syndicate / Sub-Syndicate Member, is bid by an SCSB, the Selling Commission will be payable to the Syndicate / Sub Syndicate members and not the SCSB.

Uploading Charges:

- (i) Bid uploading charges payable to Members of the Syndicate (including their sub-Syndicate Members) on the applications made using 3-in-1 accounts would be ₹ 10/- plus applicable taxes, per valid application bid by the Syndicate (including their sub-Syndicate embers).
- (ii) Bid uploading charges payable to SCSBs on the QIB Portion and Non-Institutional Bidders (excluding UPI Bids) which are procured by the Syndicate/sub-Syndicate/Registered Broker/RTAs/CDPs and submitted to SCSBs for blocking and uploading would be $\notin 10$ /- per valid application (plus applicable taxes).

The selling commission and bidding charges payable to Registered Brokers, the RTAs and CDPs will be determined on the basis of the bidding terminal ID as captured in the bid book of BSE or NSE.

(5) Selling commission/ uploading charges payable to the Registered Brokers, RTAs and CDPs on the portion for UPI Bidders (Retail Individual Bidders, Non-Institutional Bidders (with an application size of up to ₹ 500,000) and Eligible Employees) procured through UPI Mechanism and Non-Institutional Bidders which are directly procured by the Registered Broker and submitted to SCSB for processing, would be as follows:

Portion for Retail Individual Bidders, Non-Institutional Bidders and Eligible Employees* * Based on valid applications ₹10/- per valid Bid cum Application Form (plus applicable taxes)

⁽⁶⁾ Uploading charges/ processing fees for applications made by UPI Bidders using the UPI Mechanism would be as under:

Members of the Syndicate / RTAs / CDPs (uploading charges)	₹ 30/- per valid application (plus applicable taxes)
HDFC Bank	Nil per valid Bid cum Application Form
ICICI Bank	The Sponsor Bank shall be responsible for making payments to the third parties such as remitter bank, NPCI and such other parties as required in connection with the performance of its duties under the SEBI circulars, the Syndicate Agreement and other applicable laws. Nil per valid Bid cum Application Form
	The Sponsor Bank shall be responsible for making payments to the third parties such as remitter bank, NPCI and such other parties as required in connection with the performance of its duties under the SEBI circulars, the Syndicate Agreement and other applicable laws.

All such commissions and processing fees set out above shall be paid as per the timelines in terms of the Syndicate Agreement and Cash Escrow and Sponsor Bank Agreement.

The processing fees for applications made by UPI Bidders using the UPI Mechanism may be released to the remitter banks (SCSBs) only after such banks provide a written confirmation on compliance with SEBI Circular No: SEBI/HO/CFD/DIL2/CIR/P/2021/570 dated June 2, 2021 read with SEBI Circular No: SEBI/HO/CFD/DIL2/CIR/P/2021/2480/1/M dated March 16, 2021.

Monitoring Utilization of Funds

In accordance with Regulation 41 of the SEBI ICDR Regulations, our Company has appointed ICRA Limited as the Monitoring Agency for monitoring the utilisation of Net Proceeds as the Fresh Issue including the proceeds from the Pre-IPO Placement, exceeds ₹ 1,000 million. Our Audit Committee and the Monitoring Agency will monitor the utilization of the Net Proceeds. Our Company undertakes to place the report(s) of the Monitoring Agency on receipt before the Audit

Committee without any delay. Our Company will disclose the utilisation of the Net Proceeds, including interim use under a separate head in our balance sheet for such periods as required under the SEBI ICDR Regulations, the SEBI Listing Regulations and any other applicable laws or regulations, clearly specifying the purposes for which the Net Proceeds have been utilised if any, of such currently unutilised Net Proceeds. Our Company will also, in its balance sheet for the applicable Fiscals, provide details, if any, in relation to all such Net Proceeds that have not been utilised, if any, of such currently unutilised Net Proceeds.

Pursuant to Regulation 32(3) of the SEBI Listing Regulations, our Company shall, on a quarterly basis, disclose to the Audit Committee the uses and applications of the Net Proceeds. On an annual basis, our Company shall prepare a statement of funds utilised for purposes other than those stated in this Red Herring Prospectus and place it before the Audit Committee and make other disclosures as may be required until such time as the Net Proceeds remain unutilised. Such disclosure shall be made only until such time that all the Net Proceeds have been utilised in full. Further, our Company, on a quarterly basis, shall include the deployment of Net Proceeds under various heads, as applicable, in the notes to our consolidated financial results. The statement shall be certified by the Statutory Auditor of our Company. Furthermore, in accordance with Regulation 32(1) of the SEBI Listing Regulations, our Company shall furnish to the Stock Exchanges on a quarterly basis, a statement indicating (i) deviations, if any, in the actual utilisation of the proceeds of the Fresh Issue from the Objects of the Fresh Issue as stated above. This information will also be published in newspapers simultaneously with the interim or annual financial results and explanation for such variation (if any) will be included in our Director's report, after placing the same before the Audit Committee.

Variation in Objects

In accordance with Section 13(8) and 27 of the Companies Act and applicable rules, our Company shall not vary the Objects of the Offer, unless our Company is authorised to do so by way of a special resolution of its Shareholders. In addition, the notice issued to the Shareholders in relation to the passing of such special resolution ("Shareholders' Meeting Notice") shall specify the prescribed details, provide Shareholders with the facility to vote by electronic means and shall be published in accordance with the Companies Act, 2013 read with the relevant rules.

The Shareholders' Meeting Notice shall simultaneously be published in the newspapers, one in English and one in Kannada (Kannada also being the regional language of the jurisdiction where our Registered and Corporate Office is situated). Our Promoters will be required to provide an exit opportunity to the Shareholders who do not agree to such proposal to vary the Objects, subject to the provisions of the Companies Act, 2013 and in accordance with such terms and conditions, including in respect of pricing of the Equity Shares, in accordance with the Companies Act, 2013 and provisions of Regulation 59 and Schedule XX of the SEBI ICDR Regulations. Further we will ensure compliance with the terms of the exit opportunity to Dissenting Shareholders' of SEBI ICDR Regulations and duly follow the process as laid down therein for the 'conditions of the offer' provided therein viz, relevant date, frequently traded shares, exit price, identifying the eligibility of shareholders for availing the exit offer, manner of providing exit to dissenting shareholders.

Appraising agency

None of the Objects for which the Net Proceeds will be utilised have been appraised by any agency.

Other confirmations

There is no proposal whereby any portion of the Net Proceeds will be paid to our Directors, Promoters, members of the Promoter Group or Key Managerial Personnel, except in the ordinary course of business. Further, to the extent of being a Promoter Selling Shareholder, our Promoter will receive proceeds from the respective portion of the Offer for Sale. There are no material existing or anticipated transactions in relation to the utilisation of the Net Proceeds entered into or to be entered into by our Company with our Promoters, Promoter Group, Directors and/or Key Managerial Personnel.

BASIS FOR OFFER PRICE

The Offer Price will be determined by our Company, in consultation with the BRLMs, on the basis of assessment of market demand for the Equity Shares offered through the Book Building Process and on the basis of quantitative and qualitative factors as described below. The face value of the Equity Shares is $\gtrless 10$ each and the Offer Price is $[\bullet]$ times the face value at the lower end of the Price Band and $[\bullet]$ times the face value at the higher end of the Price Band.

Bidders should read the below mentioned information along with "Our Business", "Risk Factors", "Financial Statements" and "Management's Discussion and Analysis of Financial Condition and Results of Operations" on pages 196, 37, 280 and 356, respectively, to have an informed view before making an investment decision.

Qualitative Factors

Some of the qualitative factors which form the basis for computing the Offer Price are as follows:

- Internet of Things ("IoT") solutions enabled integrated electronics manufacturing player with end-to-end capabilities across the Electronics System Design and Manufacturing spectrum.
- Diversified business model with portfolio having applications across industry verticals
- Long-standing relationships with marquee customer base
- Global certifications for each industry vertical catered to and multiple facilities across India with advanced infrastructure
- Strong supply chain and sourcing network
- Track record of consistent financial performance
- Experienced Promoters and senior management with extensive knowledge of the sector

For further details, see "Our Business -Strengths" on page 200.

Quantitative Factors

Certain information presented below, relating to our Company, is derived from the Restated Consolidated Financial Statements. For further details, see "*Financial Statements*" on page 280.

Some of the quantitative factors which may form the basis for computing the Offer Price are as follows:

1. Basic and Diluted Earnings Per Share ("EPS") at face value of ₹ 10, as adjusted for changes in capital:

As derived from the Restated Consolidated Financial Statements:

Financial Period	Basic EPS (in ₹)	Diluted EPS (in ₹)	Weight
Financial Year 2022	9.70	8.93	3
Financial Year 2021	2.28	2.15	2
Financial Year 2020	2.32	2.32	1
Weighted Average	6.00	5.57	
Three months ended June 30, 2022*	2.14	2.11	

* Not annualised.

Notes:

Basic Earnings per share = Restated Consolidated Net Profit after tax attributable to equity shareholders, for the year or period / Weighted average number of equity shares outstanding during the year/period

Diluted Earnings per share = Restated Consolidated Net Profit after tax attributable to equity shareholders, for the year or period / Weighted average number of diluted equity shares and potential equity shares outstanding during the year / period attributable to equity shareholders (considering conversion of CCPS)

Notes:

- (1) As per the Shareholder's Agreement dated October 22,2021 and December 24,2021, the CCPS holder is entitled to anti-dilution rights and accordingly the CCPS holder shall be entitled up to 641,490 Equity Shares of the face value of ₹ 10 each
- (2) Weighted average = Aggregate of year-wise weighted EPS divided by the aggregate of weights i.e. (EPS x Weight) for each year/Total of weights.
- (3) The figures disclosed above are based on the Restated Consolidated Financial Statements of the Company.
- (4) The face value of each Equity Share is $\gtrless 10$ each.
- (5) Basic and diluted earnings per equity share: Basic and diluted earnings per equity share are computed in accordance with Indian Accounting Standard 33 notified under the Companies (Indian Accounting Standards) Rules of 2015 (as amended).

2. Price/Earning ("P/E") ratio in relation to Price Band of $\mathfrak{F}[\bullet]$ to $\mathfrak{F}[\bullet]$ per Equity Share:

Particulars	P/E at the Floor Price (no. of times)	P/E at the Cap Price (no. of times)		
Based on Basic EPS for Financial Year 2022	[•]	[•]		
Based on Diluted EPS for Financial Year 2022	[•]	[•]		

Notes:

(1) Price/ earning (P/E) ratio is computed by dividing the floor price and cap price per share by earnings per share.

3. Industry Peer Group P/E ratio

	P/E Ratio
Highest	137.49
Lowest	61.72
Industry Composite	87.59
Notes	

The industry high and low has been considered from the industry peers set provided later in the chapter. The industry composite has been (1)calculated as the arithmetic average P/E of the industry peers set disclosed in the section. For further details, see "Basis for Offer Price-Comparison of Accounting Ratios with Listed Industry Peers" on page 146 of the RHP.

P/E figures for the peers are computed based on closing market capitalisation as on October 27, 2022 on NSE, divided by PAT for the FY22 (2)

4. Average Return on Net Worth ("RoNW")

As derived from the Restated Consolidated Financial Statements of our Company:

Particulars	RoNW %	Weight
Financial Year 2022	20.54%	3
Financial Year 2021	6.87%	2
Financial Year 2020	9.90%	1
Weighted Average	14.21%	
Three months ended June 30, 2022*	4.67%	

* Not annualised.

Notes:

Return on Net Worth (%) =

Restated Consolidated Net Profit after tax attributable to the equity shareholders of the Company, for the year or period

Restated Net-worth, for the year or period end, attributable to the equity shareholders of the Company (considering conversion of CCPS)

"Net Worth" is the aggregate value of the paid-up share capital and all reserves created out of the profits, securities premium account and debit or credit balance of profit and loss account, after deducting the aggregate value of the accumulated losses, deferred expenditure and miscellaneous expenditure not written off, as per the restated balance sheet, but does not include reserves created out of revaluation of assets, write-back of depreciation and amalgamation, debenture redemption reserve and foreign currency translation reserve.

The figures disclosed above are based on the Restated Consolidated Financial Statements of our Company

5. Net Asset Value per Equity Share

Period	Net Asset Value per Equity Share (₹)#
As on March 31, 2022 [#]	43.12
As on June 30, 2022 [#]	45.30
After the completion of the Offer -	[•]
At Floor Price*	[•]
At Cap Price*	[•]
At Offer Price*	[•]

* NAV Per Equity Share at Floor Price, Cap Price and Offer Price will be determined on conclusion of the Book Building Process # Derived from Restated Consolidated Financial Statements.

Notes:

Net Asset Value per share = Restated Net worth attributable to the equity shareholders of the Company at the end of the year or period / Number of equity shares outstanding (considering conversion of CCPS) at the end of the year/period

- (i) As per the Shareholder's Agreements dated October 22, 2021 and December 24, 2021 the CCPS holder is entitled to anti-dilution rights and accordingly the CCPS holder shall be entitled to 641,490 Equity Shares of the face value of ₹ 10 each
- (ii) The Company has allotted 1,439,237 Equity Shares to Acacia Banyan Partners on October 12, 2022 and 8,99,523 Equity Shares to Volrado Venture Partners Fund II on October 14, 2022 on account of private placement post last balance sheet date i.e. June 30, 2022

6. Comparison of Accounting Ratios with Listed Industry Peers

Name of the company	Total income for Fiscal 2022 (₹ in million)	Face value per equity share (₹)	Closing price on October 27, 2022 (₹)	P/E	EPS (Basic) (₹)	EPS (Diluted)(₹)	Market Cap/Re venue	EV/E BIT DA	ROE (%)	ROC E (%)	RoN W (%)	NAV (₹ per share)
Kaynes Technology India Limited	7,103.54	10	N.A.	N.A.	9.70	8.93	N.A.	N.A.	24.5	24.44	20.54	43.12
Syrma SGS Technology Limited	12,843.68	10	275.75	63.56	5.25	5.17	3.78	34.91	12.6	15.3	13.58	51.2
Dixon Technologies Limited	1,07,008. 90	2	4,409.15	137.49	32.31	32.00	2.45	69.77	19.1	20.5	21.90	169.3
Amber Enterprises India Limited	42,396.30	10	2,039.35	61.72	32.41	32.41	1.62	26.72	6.3	7.0	6.42	526.2

Source for Industry Peer information included above:

i. Closing NSE price of these equity shares as on October 27, 2022 obtained from NSE website.

ii. All the financial information for listed industry peers mentioned above is on a consolidated basis (unless otherwise available only on standalone basis) and is sourced from the annual results of the company for the year ended March 31, 2022, except for Syrma for which the information is on Proforma Condensed Combined Financial Information as disclosed in the prospectus dated August 19, 2022

iii. P/E Ratio Multiple figures for the peers are computed based on closing market capitalisation as on October 27, 2022 on NSE, divided by PAT for the FY22

iv. All the financial information for Kaynes Technology India Limited mentioned above is on a consolidated basis from the Restated Consolidated Financial Statements for the year ended March 31, 2022.

For further details on key performance indicators, see "Other Financial Information" beginning on page 352.

Please see below the presence of listed industry peers across different segments of operations:

Name of the ESDM Company	Mobile Phones	CEA ^{*##}	Automotive	Industrial	Telecom	A&D**	IT	Medical	Railway	Others [#]
Kaynes Technology India Limited		Yes	Yes	Yes	Yes	Yes	Yes	Yes	Yes	Yes
Syrma SGS Technology Limited		Yes	Yes	Yes	Yes			Yes		Yes
Dixon Technologies Limited	Yes	Yes						Yes		Yes
Amber Enterprises India Limited		Yes							Yes	Yes

*CEA - Consumer electronics and appliances

**A&D–Aerospace & Defence

^t Others include: Energy, Power, Lighting etc.

IoT is a part of CEA segment

The Offer Price is $[\bullet]$ times of the face value of the Equity Shares. The Offer Price of $\mathbb{E}[\bullet]$ has been determined by our Company, in consultation with the BRLMs, on the basis of assessment of market demand from investors for Equity Shares through the Book Building Process and is justified in view of the above qualitative and quantitative parameters. Bidders should read the above-mentioned information along with "*Risk Factors*", "*Our Business*", "*Management's Discussion and Analysis of Financial Condition and Results of Operations*" and "*Financial Statements*" on pages 37, 196, 356 and 280, respectively, of this Red Herring Prospectus to have a more informed view.

The trading price of Equity Shares could decline due to factors mentioned in "*Risk Factors*" on page 37 of this Red Herring Prospectus and you may lose all or part of your investments.

STATEMENT OF SPECIAL TAX BENEFITS

STATEMENT OF POSSIBLE SPECIAL TAX BENEFITS AVAILABLE TO THE COMPANY, ITS SHAREHOLDERS AND SUBSIDIARY, KAYNES ELECTRONICS MANUFACTURING PRIVATE LIMITED UNDER THE APPLICABLE LAWS IN INDIA

To,

The Board of Directors, Kaynes Technology India Limited 23-25, Belagola, Food Industrial Estate Metagalli P O, Mysuru- 570016 Karnataka, India

Re: Proposed initial public offer of equity shares of face value of Rs.10/- each (the "Equity Shares") of Kaynes Technology India Limited (the "Company" and such offer, the "Offer").

This report is issued in accordance with the Engagement Letter dated 29 November 2021.

We hereby report that the enclosed Annexure I prepared by the Company, initialed by us and the Company for identification purpose, states the possible special direct tax benefits available to the Company, its Shareholders and its Subsidiary Kaynes Electronics Manufacturing Private Limited (the "**Direct Tax Laws**"), presently in force in India as on the signing date, which are defined in Annexure I. These possible special tax benefits are dependent on the Company, its Shareholders and its Subsidiary, Kaynes Electronics Manufacturing Private Limited fulfilling the conditions prescribed under the relevant provisions of the Tax Laws. Hence, the ability of the Company, its Shareholders and its Subsidiary, Kaynes Electronics Manufacturing Private Limited to derive these possible special tax benefits is dependent upon their fulfilling such conditions, which is based on business imperatives the Company may face in the future and accordingly, the Company, its Shareholders and its Subsidiary, Kaynes Electronics Manufacturing Private Limited to derive the Company may face in the future and accordingly, the Company, its Shareholders and its Subsidiary, Kaynes Electronics Manufacturing Private Limited to derive the Company may face in the future and accordingly, the Company, its Shareholders and its Subsidiary, Kaynes Electronics Manufacturing Private Limited to derive the Company may face in the future and accordingly the Company, its Shareholders and its Subsidiary, Kaynes Electronics Manufacturing Private Limited may or may not choose to fulfill.

The benefits discussed in the enclosed Annexure II cover the possible special indirect tax benefits available to the Company, its Shareholders and its Subsidiary, Kaynes Electronics Manufacturing Private Limited (the "**Indirect Tax Laws**" and together with the Direct Tax Laws the "**Tax Laws**") but does not cover any general tax benefits available to the Company, its Shareholders and its Subsidiary, Kaynes Electronics Manufacturing Private Limited. Further, the preparation of the enclosed Annexure II and its contents is the responsibility of the management of the Company and is not exhaustive. We were informed that the Statement is only intended to provide general information to the investors and is neither designed nor intended to be a substitute for professional tax advice. In view of the individual nature of the tax consequences and the changing Tax Laws, each investor is advised to consult his or her own tax consultant with respect to the specific tax implications arising out of their participation in the proposed initial public offering of equity shares of the Company comprising a fresh issue of the Equity Shares by the Company and an offer for sale of Equity Shares by certain shareholders particularly in view of the fact that certain recently enacted legislation may not have a direct legal precedent or may have a different interpretation on the possible special tax benefits, which an investor can avail. Neither we are suggesting nor advising the investors to invest money based on this Statement.

We conducted our examination in accordance with the "Guidance Note on Reports or Certificates for Special Purposes (Revised 2016)" (the "Guidance Note") issued by the Institute of Chartered Accountants of India. The Guidance Note requires that we comply with ethical requirements of the Code of Ethics issued by the Institute of Chartered Accountants of India.

We have complied with the relevant applicable requirements of the Standard on Quality Control (SQC) 1, Quality Control for Firms that Perform Audits and Reviews of Historical Financial information, and Other Assurance and Related Services Engagements.

We do not express any opinion or provide any assurance as to whether:

- i) the Company, its Shareholders and its Subsidiary, Kaynes Electronics Manufacturing Private Limited will continue to obtain these possible special tax benefits in future; or
- ii) the conditions prescribed for availing the possible special tax benefits where applicable, have been/ would be met with.

The contents of enclosed Annexures are based on the information, explanation and representations obtained from the Company and on the basis of our understanding of the business activities and operations of the Company.

Our views expressed herein are based on the facts and assumptions indicated to us. No assurance is given that the revenue authorities/ courts will concur with the views expressed herein. Our views are based on the existing provisions of the Tax Laws and its interpretation, which are subject to change from time to time. We do not assume responsibility to update the views consequent to such changes. We shall not be liable to the Company for any claims, liabilities or expenses relating to this assignment except to the extent of fees relating to this assignment, as finally judicially determined to have resulted primarily from bad faith or intentional misconduct. We will not be liable to the Company and any other person in respect of this Statement, except as per applicable law.

We hereby give consent to include this Statement in the Red Herring Prospectus, and the Prospectus, and in any other material used in connection with the proposed Offer. The Statement is not to be used, referred to or distributed for any other purpose without our prior written consent.

Yours faithfully,

For and on behalf of K.P.Rao & Co, Chartered Accountants ICAI Firm Registration No. 003135S

Authorized signatory Mohan R Lavi Partner Membership No.: 029340 UDIN: 22029340BANAXS4324

Place: Bangalore Date: 21st October 2022

Encl: As above

ANNEXURE I

ANNEXURE TO THE STATEMENT OF POSSIBLE SPECIAL TAX BENEFITS AVAILABLE TO KAYNES TECHNOLOGY INDIA LIMITED (THE "COMPANY"), ITS SHAREHOLDERS AND ITS SUBSIDIARY, KAYNES ELECTRONICS MANUFACTURING PRIVATE LIMITED

Outlined below are the possible Special Tax Benefits available to the Company, its Shareholders and its Subsidiary, Kaynes Electronics Manufacturing Private Limited under the Income Tax Act, 1961 presently forced in India. It is not exhaustive or comprehensive and is not intended to be a substitute for professional advice. Investors are advised to consult their own tax consultant with respect to the tax implications of an investment in the Equity Shares particularly in view of the fact that certain recently enacted legislation may not have a direct legal precedent or may have different interpretation on the benefits, which an investor can avail.

STATEMENT OF POSSIBLE SPECIAL DIRECT TAX BENEFITS AVAILABLE TO THE COMPANY, TO THE SHAREHOLDERS OF THE COMPANY AND ITS SUBSIDIARY, KAYNES ELECTRONICS MANUFACTURING PRIVATE LIMITED

Under the Income Tax Act, 1961 ('the Act')

1. Special tax benefits available to the Company under the Act

Section 80JJAA of the Act: Deduction in respect of employment of new employee- In accordance with and subject to the conditions specified under Section 80JJAA of the Act, a company is entitled to a deduction of an amount equal to 30% of additional employee cost incurred in the course of business in a previous year, for 3 consecutive assessment years including the assessment year relevant to the previous year in which such additional employment cost is incurred.

Additional employee cost means the total emoluments paid or payable to additional employees employed in the **previous** year. The deduction under section 80JJAA would continue to be available to the company even where the company opts for the lower tax rate of 22% under the provisions of section 115BAA (as discussed above).

The company should be eligible to claim this deduction in case it incurs additional employee cost within the meaning of Explanation (i) to sub-section (2) of Section 80JJAA of the Act and satisfies the conditions mentioned in the section.

2. General tax benefits available to the Company

a) Section 115BAA of the Act: Corporate Tax Rate of 22%

- Section 115BAA, as inserted vide The Taxation Laws (Amendment) Act, 2019, provides that domestic company can opt for a rate of 22% (plus applicable surcharge and education cess) for the financial year 2019-20 onwards, provided the total income of the company is computed without claiming certain specified deductions or set–off of losses, depreciation etc., and claiming depreciation determined in the prescribed manner.
- In case a company opts for section 115BAA, provisions of Minimum Alternate Tax would not be applicable and earlier year MAT credit will not be available for set off.
- The options needs to be exercised on or before the due date of filing the income tax return. Option once exercised, cannot be subsequently withdrawn for the same or any other tax year.

Further, if the conditions mentioned in section 115BAA are not satisfied in any year, the option exercised shall become invalid in respect of such year and subsequent years, and the other provisions of the Act shall apply as if the option under section 115BAA had not been exercised.

The company has represented to us that they will opt for section 115BAA of the Act for AY 2022-23.

b) Section 32 of the Act Depreciation Allowance

• As per section 32(1) of the Act, the Company can claim depreciation allowance at the prescribed rates in respect of its tangible and intangible assets.

c) Section 36(1)(vii) of the Act Allowance of bad debts written off

Under section 36(1)(vii), any bad debt or part thereof which has been written off as irrecoverable in the books of accounts is allowable as deduction for computing the income under the head "Profit and gains of business or profession", subject to the fulfilment of the conditions as specified in section 36(2) read with section 36(1)(vii) of the Act

d) Taxation on dividend income

According to the Finance Act, 2020 any income by way of dividends or income from equity shares are now taxable in the hands of shareholder at the applicable rate and the domestic company or specified company are not required to pay any dividend distribution tax ("DDT") w.e.f. 01.04.2020.

e) Taxability of income from capital gains

As per section 2(42A) of the Act, if the period of holding of a security (other than a unit) listed on a recognised stock exchange in India or a unit of the Unit Trust of India or a unit of an equity-oriented fund or a zero-coupon bond is more than 12 months, it will be considered a long-term capital asset as per section 2(29A) of the Act. With respect to immovable property (being land or building or both) and shares of a company not being listed on a recognized stock exchange, the determinative period of holding shall be more than 24 months for it to be regarded as long-term capital asset. With respect to other assets including a unit of a mutual fund other than equity oriented mutual fund or unit of a business trust, the determinative period of holding is more than 36 months for it to be regarded as long-term capital asset. Asset not considered as long-term capital asset shall be regarded as short-term capital assets

As per the provisions of section 112(1)(d) of the Act, gains arising on the transfer of long-term capital assets shall be chargeable to tax at the rate of 20% (plus applicable surcharge and cess). However, as per the proviso to section 112 of the Act, the tax on long term capital gains resulting on transfer of listed securities (other than those covered under section 112A) and Zero-Coupon Bonds shall be the lower of the following:

- a. 20% (plus applicable surcharge and cess) with indexation benefit; or
- **b.** 10% (plus applicable surcharge and cess) without indexation benefit

The short-term capital gains are chargeable to tax at a normal tax rate (plus applicable surcharge and cess).

As per section 70 read with section 74 of the Act, short term capital loss arising during an year is allowed to be set-off against short term capital gains as well as long term capital gains. Balance loss, if any, shall be carried forward and set-off against any capital gains arising during subsequent eight assessment years. Long term capital loss arising during a year is allowed to be set-off only against long term capital gains. Balance loss, if any, shall be carried forward and set-off against long term capital gains arising during subsequent eight assessment years.

3. Special tax benefits available to the Shareholders under the Act

There are no special tax benefits available to the Shareholders under the Tax Laws.

4.General tax benefits available to the Shareholders

a) Exemption on Dividend Income received from Indian Company

Dividend income earned on shares of the Company will be taxable in the hands of Shareholders as to such shareholder. The shareholder is eligible to claim deduction of interest expense wholly and exclusively incurred for earning of such dividend income under section 57 of the Act. However, such deduction is restricted to 20 per cent of dividend received.

Further, in case of a shareholder being a company, deduction in respect of dividends received from the Company shall be available under section 80M of the Act, to the extent such dividend is distributed by it on or before the specified due date.

b) Taxability of gain/ loss arising from sale of shares of the Company:

The characterisation of gains/ losses, arising from sale of shares, as capital gains or business income would depend on the nature of holding in the hands of the shareholder and various other factors.

i. Taxability under the head 'capital gains'

Income arising from transfer of shares of the Company held for more than 12 months and subject to securities transaction tax, shall be considered as long-term capital assets. The shares which are not considered as long-term capital assets shall be considered as short-term capital assets.

Section 112A of the Act provides for concessional rate of 10% (plus applicable surcharge and cess) on long term capital gains (exceeding Rs. 1,00,000) arising from equity shares of the Company, if STT has been paid on both acquisition and transfer of such shares. The benefit of indexation under the second proviso to section 48 of the Act shall not be applicable for computing long term capital gains taxable under section 112A of the Act.

As per section 112 of the Act, the tax on long term capital gains resulting on transfer of listed shares of the Company (other than those covered under section 112A) shall be the lower of the following:

a. 20% (plus applicable surcharge and cess) with indexation benefit; or

b. 10% (plus applicable surcharge and cess) without indexation benefit

As per the provisions of section 111A of the Act, short term capital gain arising from transfer of equity share in the Company through a recognized stock exchange and subject to STT shall be taxable at a concessional rate of 15% (plus applicable surcharge and cess if any).

As per section 70 read with section 74 of the Act, short term capital loss arising during a year is allowed to be set-off against short term capital gains as well as long term capital gains. Balance loss, if any, shall be carried forward and set-off against any capital gains arising during subsequent eight assessment years. Long term capital loss arising during a year is allowed to be set-off only against long term capital gains. Balance loss, if any, shall be carried forward and set-off against any capital gains arising during subsequent eight assessment years.

ii. Taxability under the head 'income from business and profession':

Where the gains arising on the transfer of shares of the Company are included in the business income of a shareholder and assessable under the head "Profits and Gains from Business or Profession" and on such transfer is subjected to STT, then such STT shall be a deductible expense from the business income as per the provisions of section 36(1)(xv) of the Act.

For non-resident shareholders being Foreign Portfolio Investors ('FPIs') / Foreign Institutional Investors ('FIIs')

a) Taxability of dividend income from shares of the Company

Dividend income earned on shares of the Company will be taxable in the hands of shareholders as 'income from other sources' at tax rate applicable to such shareholder.

b) Taxability of gain/ loss arising from sale of shares of the Company

As per section 2(14) of the Act, transfer of any shares/ securities (other than those held as stock in trade) being invested in accordance with the regulations made under the Securities and Exchange Board of India Act, 1992 shall be deemed to be treated as Capital Gains.

Income arising from transfer of shares of the Company held for more than 12 months and subject to securities transaction tax, shall be considered as long-term capital assets. The shares which are not considered as long-term capital assets shall be considered as short-term capital assets.

Section 115AD read with section 112A of the Act provides for concessional rate of 10% (plus applicable surcharge and cess) on long term capital gains (exceeding Rs. 1,00,000) arising from equity shares of the Company, if STT has been paid on both acquisition and transfer of such shares. The benefit of indexation under the second proviso to section 48 of the Act shall not be applicable for computing long term capital gains taxable under section 112A of the Act.

As per section 115AD of the Act, the tax on long term capital gains resulting on transfer of listed shares of the Company (other than those covered under section 112A) shall be 10% (plus applicable surcharge and cess) without indexation benefit.

Under section 115AD(1)(ii) of the Act, income by way of short term capital gains arising to the FPI/ FII on transfer of shares of the Company shall be chargeable at the rate of 15% (plus applicable surcharge and cess) if such transaction of sale is entered on a recognised stock exchange in India and is chargeable to STT.

As per section 70 read with section 74 of the Act, short term capital loss arising during a year is allowed to be set-off against short term capital gains as well as long term capital gains. Balance loss, if any, shall be carried forward and set-off against any capital gains arising during subsequent eight assessment years. Long term capital loss arising during a year is allowed to be set-off only against long term capital gains. Balance loss, if any, shall be carried forward and set-off against any capital gains arising during subsequent eight assessment years. Balance loss, if any, shall be carried forward and set-off against long term capital gains arising during subsequent eight assessment years.

Under the provisions of section 90(2) of the Act, a non-resident will be governed by the provisions of the country of tax residence of the FII/ FPI or the provisions of the Act, to the extent they are more beneficial to the FII/ FPI.

For non-resident Shareholders, other than FPIs/ FIIs

a) Taxability of dividend income from shares of the Company

Dividend income earned on shares of the Company will be taxable in the hands of shareholders as 'income from other sources' at tax rate applicable to such shareholder. The shareholder is eligible to claim deduction of interest expense wholly and exclusively incurred for earning of such dividend income under section 57 of the Act. However, such deduction is restricted to 20 per cent of dividend received.

b) Taxability of gain/ loss arising from sale of shares of the Company

a. Taxability under the head 'capital gains'

Income arising from transfer of shares of the Company held for more than 12 months and subject to securities transaction tax, shall be considered as long-term capital assets. The shares which are not considered as long-term capital assets shall be considered as short-term capital assets.

Section 112A of the Act provides for concessional rate of 10% (plus applicable surcharge and cess) on long term capital gains (exceeding Rs. 1,00,000) arising from equity shares of the Company, if STT has been paid on both acquisition and transfer of such shares. The benefit of indexation under the second proviso to section 48 of the Act shall not be applicable for computing long term capital gains taxable under section 112A of the Act.

As per section 112 of the Act, the tax on long term capital gains resulting on transfer of listed shares of the Company (other than those covered under section 112A) shall be the lower of the following:

- a. 20% (plus applicable surcharge and cess) with indexation benefit; or
- b. 10% (plus applicable surcharge and cess) without indexation benefit

As per the provisions of section 111A of the Act, short term capital gain arising from transfer of equity share in the Company through a recognized stock exchange and subject to STT shall be taxable at a concessional rate of 15% (plus applicable surcharge and cess if any).

As per section 70 read with section 74 of the Act, short term capital loss arising during a year is allowed to be set-off against short term capital gains as well as long term capital gains. Balance loss, if any, shall be carried forward and set-off against any capital gains arising during subsequent eight assessment years. Long term capital loss arising during a year is allowed to be set-off only against long term capital gains. Balance loss, if any, shall be carried forward and set-off against long term capital gains arising during subsequent eight assessment years.

b. Taxability under the head 'income from business and profession'

Where the gains arising on the transfer of shares of the Company are included in the business income of transfer is subjected to STT, then such STT shall be a deductible expense from the business income as per the provisions of section 36(1)(xv) of the Act.

Under the provisions of section 90(2) of the Act, a non-resident will be governed by the provisions of the Double Tax Avoidance Agreement ('DTAA') between India and the country of tax residence of the non-resident or the provisions of the Act, to the extent they are more beneficial to the non-resident.

As per Explanation 4 to section 115JB(2), the provisions of section 115JB shall not be applicable to a foreign company if the foreign company is a resident of a country having DTAA with India and such foreign company does not have a permanent establishment within the definition of the term in the relevant DTAA, or the foreign company is a resident of a country which does not have a DTAA with India and such foreign company is not required to seek registration under section 592 of the Companies Act 1956 or section 380 of the Companies Act 2013.

3. Special Tax Benefits available to Kaynes Electronics Manufacturing Private Limited

a) Section 115BAB of the Act.

KEMPL is eligible for deduction under Section 115BAB of the Income Tax Act. As per Section 115BAB, the incometax payable in respect of the total income of a person, being a domestic company, for any previous year relevant to the assessment year beginning on or after the 1st day of April, 2020, shall, at the option of such person, be computed at the rate of fifteen per cent, if the conditions contained in the Section are satisfied.

Detailed terms and conditions for Section 115BAB:

- Companies to be set up and registered on or after 1 October 2019 and has commenced manufacturing on or before 31 March 2024
- It should not be formed by splitting up or reconstruction of an existing business
- It does not use second-hand plant/machinery, except in certain prescribed scenarios
- It does not use any building that was previously used as a hotel or a convention centre
- It will not be allowed to claim deductions/incentives as listed in section 115BAA above
- Transactions between such domestic company and person closely connected shall be subject to transfer pricing
- Option to avail concessional tax regime is to be exercised on or before the due date for furnishing the Company's first return of income. The option once exercised cannot be subsequently withdrawn
- An eligible manufacturing company availing concessional tax regime under section 115BA (i.e. 25% tax rate) is permitted to withdraw from that regime and avail the concessional tax regime under section 115BAB.

NOTES:

- 1. The above is as per the current Tax Laws.
- 2. The above Statement of possible special tax benefits sets out the provisions of Tax Laws in a summary manner only and is not a complete analysis or listing of all the existing and potential tax consequences of the purchase, ownership and disposal of equity shares of the Company.

3. This Statement does not discuss any tax consequences in any country outside India of an investment in the equity shares of the Company. The shareholders / investors in any country outside India are advised to consult their own professional advisors regarding possible income tax consequences that apply to them under the laws of such jurisdiction.

ANNEXURE II

ANNEXURE TO THE STATEMENT OF POSSIBLE SPECIAL INDIRECT TAX BENEFITS AVAILABLE TO THE COMPANY, TO THE SHAREHOLDERS OF THE COMPANY AND ITS SUBSIDIARY, KAYNES ELECTRONICS MANUFACTURING PRIVATE LIMITED

INDIRECT TAXATION

Outlined below are the special tax benefits available to the Company, its Shareholders and its Subsidiary, Kaynes Electronics Manufacturing Private Limited under The Central Goods and Services Tax Act, 2017 ("CGST Act"), the Integrated Goods and Services Tax Act, 2017 ("IGST Act"), the Union Territory Goods and Services Tax Act, 2017, respective State Goods and Services Tax Act, 2017 (read with respective State Goods and Services Tax Rules, circulars, notifications), the Customs Act, 1962 and the Customs Tariff Act, 1975, the Foreign Trade (Development and Regulation) Act, 1992 (read with the Foreign Trade Policy 2015-2020 ("FTP") (collectively referred to as "**Indirect tax**").

1. Special tax benefits available to the Company

As per a Customs Notification issued in 25/2002 CUS dated 01.03.2002 and its amendments, the Company is eligible for a concessional rate of duty.

Certain machineries if utilised for manufacture of specified finished goods, are eligible for import with Basic Customs Duty concession of 50%/100%. Some of the machinery imported/proposed to be imported are eligible for this benefit on Customs Duty after following IGCRD (Import of Goods at Concessional Rate of Duty) Rules, 2017. Note that such concession is only on Basic Customs Duty.

2. Special Tax Benefits available to the Shareholders of the Company

There are no special tax benefits available to the shareholders of the Company.

3. Special tax benefits available to Kaynes Electronics Manufacturing Private Limited

Nil

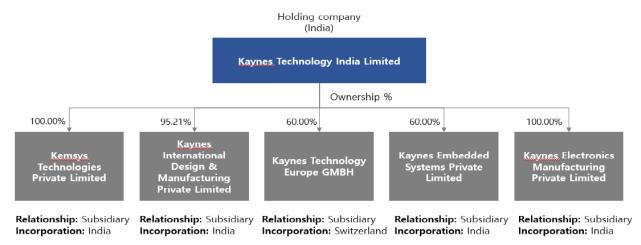
SECTION IV - ABOUT OUR COMPANY

INDUSTRY OVERVIEW

Unless otherwise indicated, the information in this section is obtained or extracted from "Assessment Of Electronics System Design & Manufacturing, Skill Development (ESDM) In India" dated October 21, 2022 (the "F&S Report") prepared and issued by Frost & Sullivan (India) Private Limited ("F&S") appointed by us on November 16, 2021 and exclusively commissioned by and paid for by us in connection with the Offer. A copy of the F&S Report is available on website of our Company at https://kaynestechnology.co.in/investors. The data included herein includes excerpts from the F&S Report and may have been re-classified by us for the purposes of presentation. There are no parts, data or information (which may be relevant for the proposed issue), that has been left out or changed in any manner. Industry sources and publications are also prepared based on information as of specific dates and may no longer be current or reflect current trends. Industry sources and publications may also base their information on estimates, projections, forecasts and assumptions that may prove to be incorrect. Accordingly, investors must rely on their independent examination of, and should not place undue reliance on, or base their investment decision solely on this information. The recipient should not construe any of the contents in this report as advice relating to business, financial, legal, taxation or investment matters and are advised to consult their own business, financial, legal, taxation, and other advisors concerning the transaction. See also, "Risk Factors – Industry information included in this Red Herring Prospectus has been derived from an industry report prepared by Frost & Sullivan (India) Private Limited exclusively commissioned and paid for by us for such purpose." on page 55.

Unless otherwise indicated, the financial information of our Company contained in this section has been derived from the Restated Consolidated Financial Statements of the Company. While preparing its report, F&S has also sourced information from publicly available sources, including our Company's financial statements available publicly. However, financial information relating to our Company presented in other sections of this Red Herring Prospectus has been prepared in accordance with Ind AS and restated in accordance with the SEBI ICDR Regulations. Accordingly, the financial information of our Company in this section is not comparable with Ind AS financial information presented elsewhere in this Red Herring Prospectus.

Our Organisational Structure:



The following table sets forth certain information of our Subsidiaries for the periods / dates indicated.

Kaynes International Design & Manufacturing Private Limited	As of / For the year ended March 31, 2020	As of / For the year ended March 31, 2021 (₹ million,	As of / For the year ended March 31, 2022 except percentage	As of / For the three months ended June 30, 2022	
Revenue from Operations	112.66	317.63	334.98	69.57	
EBITDA ⁽¹⁾	11.65	43.20	32.72	2.50	
EBITDA Margin ⁽²⁾	10.34%	13.60%	9.77%	3.59%	
Total Expenses	102.23	270.48	306.68	67.92	

Profit after Tax	7.45	33.14	21.20	1.39
Debt / Equity	2.55	0.59	0.70	0.67
Total Borrowings	20.00	23.99	43.40	42.77
Total Assets	85.37	189.34	211.84	229.37
Total Income	112.70	323.64	336.02	69.77

Notes: (1) EBITDA is calculated as profit before tax plus depreciation and amortization expense plus finance cost less finance income and other income.

(2) EBITDA margin is calculated as EBITDA divided by revenue from operations.

Kemsys Technologies Private Limited	As of / For the year ended March 31, 2020	As of / For the year ended March 31, 2021	As of / For the year ended March 31, 2022	As of / For the three months ended June 30, 2022
	(₹ million, except percentages)			
Revenue from Operations	68.53	43.43	48.23	6.10
EBITDA ⁽¹⁾	4.40	(8.38)	(6.89)	(12.01)
EBITDA Margin ⁽²⁾	6.42%	(19.30)%	(14.29)%	(196.89)%
Total Expenses	69.08	62.19	72.42	21.53
Profit after Tax	0.23	(19.53)	(23.77)	(15.34)
Debt / Equity	(1.52)	(2.05)	(2.16)	(1.84)
Total Borrowings	39.21	92.99	148.11	155.39
Total Assets	103.12	108.54	144.49	140.20
Total Income	69.11	43.46	48.61	6.13

(1) EBITDA is calculated as profit before tax plus depreciation and amortization expense plus finance cost less finance income and other income.

(2) EBITDA margin is calculated as EBITDA divided by revenue from operations.

Kaynes Embedded Systems Private Limited	As of / For the year ended March 31, 2020	As of / For the year ended March 31, 2021 (₹ million,	As of / For the year ended March 31, 2022 except percentage	As of / For the three months ended June 30, 2022
Revenue from Operations	-	_	-	-
EBITDA ⁽¹⁾	(8.57)	(0.03)	(0.03)	-
EBITDA Margin ⁽²⁾	-	-	-	-
Total Expenses	8.57	0.03	0.03	0.03
Profit after Tax	(4.78)		-	
Debt / Equity	-		-	
Total Borrowings	-	-	-	-
Total Assets	-	-	-	-
Total Income	3.79	0.03	0.03	0.03

Notes:

(1) EBITDA is calculated as profit before tax plus depreciation and amortization expense plus finance cost less finance income and other income.

(2) EBITDA margin is calculated as EBITDA divided by revenue from operations.

Kaynes Technology Europe GMBH	As of / For the year ended March 31, 2020	As of / For the year ended March 31, 2021	As of / For the year ended March 31, 2022	As of / For the three months ended June 30, 2022
	(₹ million, except percentages)			
Revenue from Operations	8.98	16.01	15.37	3.97
EBITDA ⁽¹⁾	(0.86)	5.44	3.45	3.78

EBITDA Margin ⁽²⁾	(9.57)%	33.98%	22.45%	95.21%
Total Expenses	9.95	11.06	12.41	0.32
Profit after Tax	(0.80)	5.09	3.11	3.68
Debt / Equity	0.28	-	-	-
Total Borrowings	3.71	-	-	-
Total Assets	17.57	19.44	22.82	23.11
Total Income	8.45	15.92	15.37	3.97

Note

(1) EBITDA is calculated as profit before tax plus depreciation and amortization expense plus finance cost less finance income and other income.

(2) EBITDA margin is calculated as EBITDA divided by revenue from operations.

Our Subsidiary KEMPL did not generate any revenue from operations during Fiscal 2020, 2021 and 2022 and in the three months ended June 30, 2022 as KEMPL was incorporated on March 30, 2022 and consequently was non-operational during the aforesaid periods.

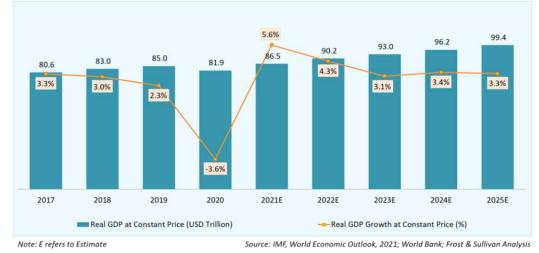
For details regarding the manufacturing facilities, service centers, design facility and packaging and dispatch facility, see "Our Business – Manufacturing Facilities" on page 204.

GLOBAL MACROECONOMIC OVERVIEW

Global Real GDP and Growth Outlook

The global economy (real GDP), which is now in the path of steady recovery, has undergone significant stress in the last few years due to extended trade conflicts, slowdown in investments across the world and then a novel virus. Global economy was showing signs of slowdown since 2018 and then entered into a recession in 2020 owing to the unprecedented crisis caused by COVID-19 pandemic. The pandemic started from China around December 2019 and then had spread across the continents with alarming speed, infecting millions and bringing economic activity to near standstill in the second and third quarter of 2020 as many countries had to impose strict restrictions to curb the spread of the virus. This novel virus has seen multiple variants in the past two years and the most recent one is the Omicron variant which is causing the third wave of COVID-19. Omicron is expected to be more transmissible than the past variants. With this the pandemic is also expected to become an endemic. World now has vaccines to fight this disease and companies have developed innovative business models including adoption of digital measures to continue with their businesses. Pent up demand, caused by economic stagnation and improvement in the supply situation are now fueling the recovery of global economy which is poised to stage its most robust post-recession recovery in 80 years in 2021. The global GDP is expected to grow at a compound annual growth rate ("CAGR") of 3.9% by 2025.

Real GDP and Real GDP Growth (Annual percentage change), Global, Value in USD Trillion, Growth in percentage, 2017 to 2025 (Estimated)



The outbreak of COVID-19 pandemic has thrown the entire world into an unforeseen crisis in terms of both public health and economy. Protecting people's lives and supporting public health have become the highest priorities for countries across the world. The global economy, which was already slowing down, plunged into a deep depression in 2020 causing severe impact on spending and employment.

Business scenario has significantly improved since then and most of the economies are hoping to bounce back to 2019 levels by 2021 or beginning of 2022. Governments across the world have created necessary healthcare infrastructure to deal with any future outbreak, more than 7.7 billion vaccine doses have already been administered, and public at large have learnt to live with this menace.

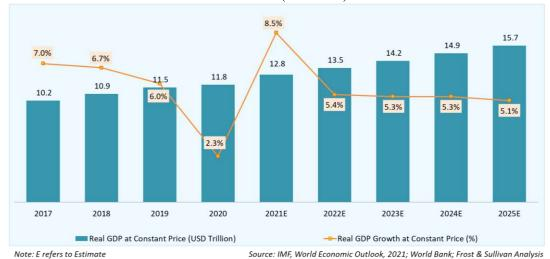
Further, the global economic recovery is jeopardised by high freight charges. Container freight charges have risen across nearly all trade routes due to increased demand for commodities. According to recent estimates, the current increase in container freight rates could increase global import prices by 11% and consumer prices by 1.5% by 2023. The economic impact of COVID-19 containment measures, coupled with a general shrinking of shipping capacity and equipment, has severely impacted maritime freight operations. The implementation of COVID-19 protocols resulted in a steep increase in freight costs, which resulted in depressed margins in Fiscal 2021. Once the pandemic gets under control, this may ease out.

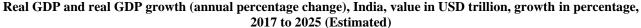
India, one of the potential superpowers in the world and one of the emerging manufacturing destinations, could not decouple itself from this global disaster. Indian manufacturers had to face supply side bottlenecks as there was no supply from China in the first quarter of 2020. India is the second most populous country and population density of the cities are one of the highest in the world. Due to this, the Government of India (the "GoI") had to impose strict country-wide lockdown much faster than most of its western counterparts. Indian manufacturing sector could not withstand this double blow – first from the supply side and then from the demand side and its economy contracted the most (-23.9%) globally in the second quarter of 2020.

However, the country has shown strong resilience since then. The GoI had called for 'Atmanirbhar Bharat' or 'Self-Reliant' India and the industries have responded to that call. India has not only become self-reliant on medical supplies, it is now one of the largest producers of COVID-19 vaccines globally. The demand scenario has improved, and Indian economy has grown by record 20.1% in the second quarter of 2021 compared with the corresponding period last year.

India Real GDP and Growth Outlook

The Indian economy continued to grow between 2017 and 2019. However, there was a moderation in the growth rate during these years. As the GoI was taking various measures to counter this slowdown, COVID-19 created havoc in 2020 which resulted in 7.3% contraction of the country's economy.





However, the country has shown tremendous resilience in these difficult times and macroeconomic indicators started improving gradually since the third quarter of 2020. The medium-term growth outlook is very positive and country is likely to record a growth of 8.3% in 2021 and 7.5% in 2022, on account of strong macroeconomic fundamentals including moderate inflation, implementation of key structural reforms and improved fiscal and monetary policies. Among all large economies, India is likely to demonstrate a rapid and sustainable growth post COVID-19, driven by strong manufacturing-led industrial expansion and consumption demands from the private sector.

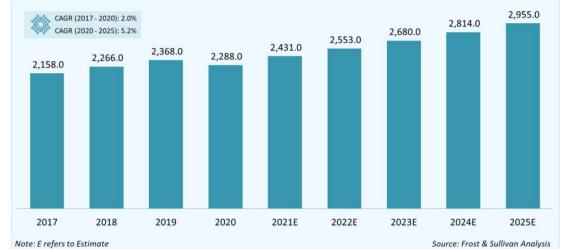
One of the key reasons for the anticipated growth of Indian economy is the country's focus on the manufacturing sector. Indian manufacturing sector's contribution has increased from 16% to over 18% in the past 10 years buoyed by initiatives like the "*Make in India*" and sector specific initiatives that aim to make India a global manufacturing destination.

For the electronics industry, the National Policy on Electronics ("**NPE**") 2019 aims to position India as a global hub for Electronics System Design and Manufacturing ("**ESDM**") by encouraging and driving capabilities in the country for developing core components, including chipsets, and creating an enabling environment for the industry to compete globally. The NPE 2019 also envisions the creation of a vibrant and dynamic semiconductor design ecosystem in the country by way of incentivizing the start-ups and making design infrastructure accessible to them. Towards this, the GoI has promoted entire ecosystem of the Indian electronics industry through incentive schemes such as:

- Incentive support to companies / consortia that are engaged in Silicon Semiconductor Fabs, Display Fabs and Compound Semiconductors / Silicon Photonics / Sensors (including MEMS) Fabs Semiconductor Packaging (ATMP / OSAT) and Semiconductor Design (Design Linked Incentive or DLI); and
- Production Linked Incentive ("PLI") for IT hardware and large scale electronics manufacturing.

GLOBAL ESDM INDUSTRY OVERVIEW

Global Electronics industry



Overall Electronics Industry, global, value in USD billion, growth in percentage, 2017 to 2025 (Estimated)

Introduction to Electronic System Design and Manufacturing ("ESDM") Industry

Traditionally, the global ESDM market has been dominated by the companies that manufacture electronic products, primarily through the assembling of components on printed circuit boards ("**PCBs**") and box builds for original equipment manufacturers ("**OEMs**") and OEMs used to take care of the designs. However, the scenario is changing fast and OEMs are increasingly realising the capabilities and contribution of the ESDM companies, which have resulted in their involvement expanding beyond manufacturing to encompass product design and development, testing, and after-sales services such as repair, re-manufacturing, marketing, and product lifecycle management. Some of the key design-related activities include product designing, chip designing, very large-scale integration ("**VLSI**"), board designing, and embedded systems.

The Transformation of the Global ESDM Industry

The Transformation of ESDM Industry, Global, 2020

> 2020

Future ESDM technologies will necessitate fundamentally new production methods. Manufacturers are being compelled to produce items in response to the increase of "greener" electronic devices and the need for recyclable products.

2010 - 2020

ODM providers have evolved and progressed at the front end of the value chain, involving in product design as well as assembly, testing, and mass manufacturing. In more established segments, such as telecommunications and consumer electronics, ODMs have grown rapidly.

2000 - 2010

0

0

0

O

In 2000, the ESDM industry witnessed enormous increase in demand. Consumer electronics, EDP equipment, and communications equipment industries saw increased competition. There were also major changes in the semiconductor with the usage of fabless semiconductors.

1990 - 2000

Surface Mount Technology (SMT) for PCBs was developed in the early 1990s, allowing for faster assembly of electronics. More complex PCBs were ultimately manufactured through this technology benefitting the ESDM industry manifold.

1980 - 1990

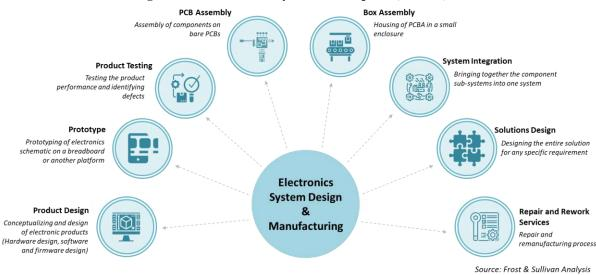
As a result of downsizing by many OEMs during the economic recession in the late 1990s, the contract manufacturing business grew rapidly. ESDM companies were able to enhance and expand their production capabilities to meet the growing demand.

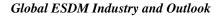
< 1980

ESDM industry began in the 1970s with the entry of the first company, Solectron (Flex), in 1977. Prior to that electronics manufacturing and PCB assembly was done in-house by OEMs. ESDM service providers were primarily engaged in contract manufacturing.

Source: Frost & Sullivan Analysis

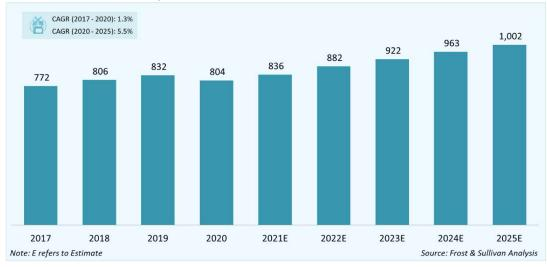
Range of Services Offered by ESDM Companies, Global, 2020





The global ESDM market was estimated at USD 804 billion in 2020 and is expected to reach USD 1,002 billion in 2025 at a growth rate of 4.5%. The global ESDM market witnessed a period of steady growth till 2018, riding on the wave of increased outsourcing activities from OEMs and increasing electronics content. However, in 2019, the opportunities started stagnating due to a multitude of factors, firstly, due to decline in global automotive sales and saturation of consumer electronics sales, and secondly, due to supply chain restrictions as a result of heightened trade tensions between the US and China.

ESDM Industry, Global, value in USD billion, 2017 to 2025 (Estimated)



While the industry was still coming to terms with these shocks, a bigger blow was waiting for the industry in the form of the COVID-19 pandemic. The pandemic-induced lockdown created an even more complicated environment for the industry, affecting demand, supply, and manufacturing activities. Despite growing demand, the ESDM industry recorded a 3.4% decline in 2020. The impact on the industry was expected to be higher, but certain factors worked in favour of the industry such as:

- the pent-up demand created by the need for life-sustaining medical devices;
- the work-from-home economy, which created demand for smartphones, tablets, and laptops;
- the China +1 strategy which resulted in the USA and Japanese companies shifting focus to India and Southeast Asian countries;
- GoI's focus on increasing local content in manufacturing;
- increasing investments in infrastructure projects;
- increasing use of data has resulted in the need for data privacy and this is creating demand for large domestic servers. Growth in data analytics is also contributing to the growth of data serves, which in turn creates demand for electronics;
- adoption of Industry 4.0 across manufacturing segments;
- growth in 4G/ 5G networks;
- increasing adoption of clean energy/ renewable energy; and
- the push for climate change, which created demand for digitalization or digital software, products, or solutions that can track, monitor, measure, and verify sustainability initiatives.

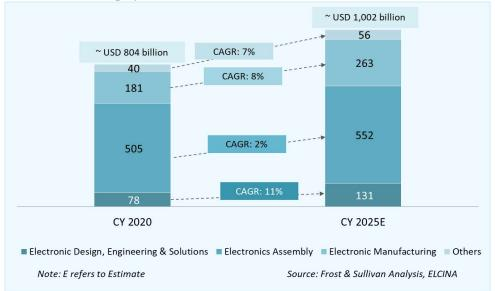
Moving ahead, the ESDM industry is anticipated to grow rapidly over the next few years, surpassing the pre-COVID-19 revenue level by 2021 or 2022. According to Frost & Sullivan analysis, the ESDM market has faced challenges with the supply chain in 2021, which had medium restraining effect. The problem is expected to be resolved by early 2022 through a combination of measures, including part localization. Additionally, as the electronic content increases, the demand for electronic components will also increase in the future, which will drive the ESDM industry. ESDM providers are increasing their focus on the design aspects, which would also add to their revenue stream going forward. According to market participants, technological expertise would add to the competitive advantage of ESDM providers and increase their revenue opportunities.

Global ESDM Market Dynamics

By services

The global ESDM market is defining the force in the production of electronics products and now accounts for a sizable portion of the electronics market. While outsourcing continues to be the most anticipated model for the manufacturing / assembly of advanced electronics products, OEMs are increasingly outsourcing the design activities to the ESDM companies. Extensive experience in manufacturing and assembly has enabled large ESDM companies to advance up the value chain by providing other services such as design, testing, and component procurement. The industry is evolving away

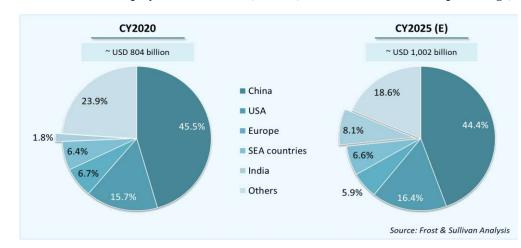
from OEMs toward Original Design Manufacturing ("**ODM**"), to put it succinctly. By 2025, it is predicted that the share of ODM business would have increased from 10% to 13%.



ESDM Market Break-up by Services, Global, value in USD billion, 2020 and 2025 (Estimated)

By geography

China leads the global ESDM business with almost 45.5% share. Its dominance in the global market is attributed to a blend of cost effectiveness and technological leadership in electronics manufacturing. On-going digitalization, IoT, and urbanization are some mega trends that are driving the growth prospects. It is a high growth region due to operational cost benefits, availability of a large number of highly skilled personnel, infrastructure, logistical advantages, and proximity to the largest end-user base across all end-user verticals. However, post COVID-19 pandemic, many global electronics manufactures are contemplating on China + 1 strategy and looking for alternate manufacturing locations for exports business. This is creating tremendous investment potential for countries like Vietnam, India, and Philippines etc.



ESDM Market Break-up by Select Countries, Global, value in USD billion and percentage, 2020

North America is a leader in adopting next-generation technologies and devices. For instance, the USA is one of the first countries to start commercialization of 5G. On the device front, the demand for IoT-based devices is expected to accelerate at a CAGR of 15.0% till 2025. In the next five years, demand for ESDM will be driven by a rise in electronic device demand, a well-established ESDM infrastructure, and evolving government policies that encourage local production. Linking the region's quantum of research and development activities to the total available market, ESDM companies can expect good growth opportunities from product development if ESDM companies can solve scalability and time-to-develop challenges.

India contributes to approximately 1.8% of the global ESDM market in 2020. However, there is a strong push from the GoI to make India an ideal location for electronics manufacturing in the region. Under the NPE, India announced various

programmes in 2019, including EMC 2.0, to enhance the infrastructure of electronics manufacturing and offer incentives to manufacture more products that promote the industry in India. The PLI programme, which benefits electronics manufacturing firms, was introduced in 2020. In the southern state of Tamil Nadu, in Chennai, an electronic manufacturing corridor is being built. The EMC Smart City investment in Greater Noida is planned at USD 162.7 million. Kaynes, Jabil, Dixon, Flextronics, SFO, Elin, Rangsons, and Centum are among the companies that have invested in manufacturing capacity as a result of 'Make in India policy' efforts.

By end-user segments



ESDM Market Break-up by Industry Applications, Global, value in USD billion, 2020

Consumer electronics and appliances have had a consistent performance in the last few years, which is aided by growth in advanced economies and developing countries. ESDM companies have also profited from rising consumer spending and technological improvements. Rising demand for smart solutions will fuel future growth. Furthermore, OEMs and ESDM manufacturers are progressively supplying both premium and mid-range appliances in order to meet the growing demand for both product categories and increase revenue.

Mobile phones, IT hardware, and CEA ("**Consumer Electronics and Appliances**") are the key segments with a significant share of the global ESDM market. The Internet of Things ("**IoT**"), which is part of CEA, is gaining in popularity as the number of internet users and smart device use rises. Similarly, products such as brushless DC motors ("**BLDC**"), inverters and other specific product categories are also gaining importance. Another important market in which electronics are used is industrial, which is divided into a number of sub-segments. Railways are considered to be part of the industrial sector. Leading manufacturers are looking to add new applications into their portfolio by partnering with niche application providers.

Mobility (automotive and railways/metro) is one of the key growth opportunity verticals for ESDM providers in the next five years, due to the technology transformation currently underway with autonomous cars development and electric car commercialization activities. Moreover, the rapidly growing electronics content will accelerate the growth of ESDM revenue from this vertical. The Aerospace and Defence industry is predicted to be a promising market, with a considerable supply-demand mismatch. In the long term, the industry is likely to benefit from the global market.

Medical devices electronics manufacturing services are a key revenue opportunity in the others segment. Though the COVID-19 pandemic has created a surge in demand for ESDM in this vertical, it is important to carefully assess the demand level for the mid and long terms. Light-emitting diode ("**LED**") lighting has grown from strength to strength over the last decade driven by energy efficiency regulations, widespread manufacturing and reduced prices of LED light sources.

Government Incentives and Programs to Support Electronics Industry by Select Countries

Across nations, there is a strong government push to broaden the operations and revenue from the electronics industry.

Key Government Incentives, Policy / Schemes and Programs by Select Countries, Global, 2020					
Key government incentives, policy / schemes and programs by select countries, Global, 2020					
India	PLI Scheme, SPECS, EMC 2.0, MEIS, DLI, Scheme for ATMP/ OSAT units				

India	PLI Scheme, SPECS, EMC 2.0, MEIS, DLI, Scheme for ATMP/ OSAT units
China	China Standards 2035;Made in China 2025
United States	National Defense Authorization Act of 2021 (NDAA)
Europe	Industry 4.0 Policies; Digital Single Market Strategy; Industrial Policy Strategy
Vietnam	National industrial Development policy through 2030
Thailand	Thailand 4.0 strategy
Indonesia	National Industrial Policy
Singapore	Electronics Industry Transformation Map (ITM)

OVERVIEW OF INDIAN ELECTRONICS INDUSTRY

Indian Electronics Market - Historical Trends and Outlook

Electronics is one of the fastest growing industries in the country. The total electronics market (which includes domestic electronics production and imports of electronic finished goods) in India is valued at ₹ 6,711 billion (USD 91 billion) in Fiscal 2021, which is expected to grow at a CAGR of 25.5% to reach ₹ 20,873 billion (USD 282 billion) in Fiscal 2026. Domestic production accounts for approximately 74% of the total electronics market in Fiscal 2021, valued at ₹ 4,975 billion (USD 67 billion), and is expected to grow to approximately 96% by Fiscal 2026, valued at ₹ 20,133 billion (USD 272 billion), owing to various government initiatives and the development of India's electronic ecosystem. Also, the global landscape of electronic design and manufacturing is changing significantly, and revised cost structures have shifted the attention of multinational companies to India. At present, the Indian government is attempting to enhance manufacturing capabilities across multiple electronics sectors and to establish the missing links in order to make the Indian electronics sector globally competitive. India is positioned as a destination for high-quality design work as well as a cost-competitive alternative. Many multinational corporations have established or expanded captive centres in India. Increasing penetration of consumer electronics in semi-urban and rural markets, a shift in lifestyle among the Gen Y population, and the adoption of smart devices are some of the key drivers that are assisting the rapid expansion of this industry.



Total Electronics market, India, value in ₹ billion, Fiscal 2018 to Fiscal 2026 (Estimated)

Per Capita Electronics Consumption in India

Globally, per capita electronic consumption is increasing. In comparison to the global average, India's per capita electronic consumption is currently low. The global per capita consumption of electronics is 4.7 times that of India. While the GoI has taken many steps to improve the domestic electronics manufacturing industry in India, the country has also seen a 12.5% increase in electronics consumption between Fiscal 2017 and Fiscal 2020. The industry's long-term growth outlook

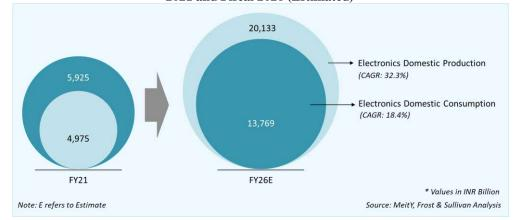
is quite optimistic, owing to the fact that market penetration for many electronics items is still very low when compared to the global average.

Analysis of Domestic Electronics Production vs. Consumption

Electronics is one of the country's fastest growing sectors. At the moment, the GoI is working to strengthen manufacturing capabilities across several electronics industries and to establish the missing links in order to make India's electronics sector globally competitive. India is positioned as a low-cost alternative as well as a source of high-quality design work. Many global firms have established or expanded captive operations in India.

The government's stated goal of improving manufacturing capability in India has been supported by the creation of a favourable environment. Whether it is the removal of customs duties on certain products, the removal of duties on components, or encouraging local component manufacturing, there has been significant movement to drive domestic manufacturing. The government has also taken several steps to improve the ease of doing business, which has resulted in increased manufacturing setups in the country by multiple foreign manufacturers. As electronics brands/OEMs continue to push for collaboration and partnership, this environment has certainly encouraged the ESDM market.

Overview of Electronics Industry - Domestic Consumption vs. Manufacturing, India, value in ₹ billion, Fiscal 2021 and Fiscal 2026 (Estimated)



In recent years, India's demand for electronic products has increased significantly, owing primarily to the country's progress in the ESDM sector. Some of the driving forces behind the development of India's electronics ecosystem are low manufacturing costs, a skilled workforce, and a large geographical area. India is now the world's second largest mobile phone manufacturer, and the Indian start-up ecosystem is still expanding, with the potential that Indian start-ups have demonstrated to be a massive opportunity for India.

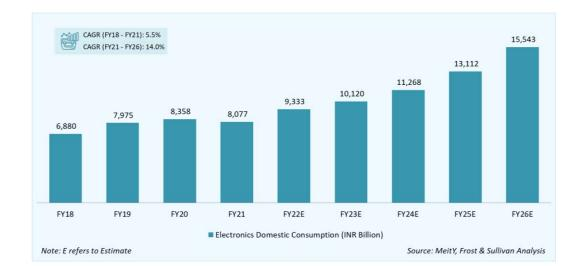
Indian Electronics consumption

The Indian electronics consumption market is estimated to be ₹ 5,925 billion (USD 80 billion) in Fiscal 2021, with a growth rate of 18.4% expected to reach ₹ 13,769 billion (USD 186 billion) by Fiscal 2026.

- Industrial Energy meters/smart metres, machine tools (CNC), and industrial machineries are key products in this segment, accounting for a sizable market share. The increasing usage of automation and instrumentation systems is driven by the demand for process optimization, energy efficiency, M2M, asset management, machine and process safety.
- Automotive: The global automotive industry is being transformed by four megatrends: connected, autonomous, shared, and electric. Electric vehicles are already a reality, and their growth and domination in the automotive mix will be considerable this decade. Customer demand for a digital in-vehicle experience, along with a growth in integrated linked services, will continue to transform the industry.
- Railways and Metro ESDM companies contribute to the development of innovative, safe, dependable, and simple-to-install solutions and equipment for the Railways market. ESDM companies contribute to the increased efficiency of railway equipment and provide support across the traction chain's full life cycle, particularly in the areas of service, maintenance, upgrades, and retrofit project works.

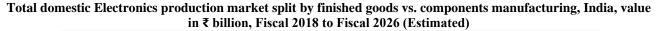
- Medical/ Healthcare The Indian medical electronics market is undergoing rapid transformation as a result of the
 emergence of advanced technologies, evolving clinical and administrative needs, and the implementation of new
 policies and regulations, all of which are compelling industry participants to innovate in order to maintain their
 competitive edge. India has developed into a key centre for high-end diagnostic services as a result of massive
 capital expenditure, therefore serving to a large population.
- IT (including IoT and related products) Availability of broadband in remote areas of the country is a key demand driver for entry level notebooks and desktops. Due to the pandemic, the work-from-home lifestyle for office workers and online education for school children have created a lot of opportunities for the IT hardware market in India. Short- to medium-term development will be fuelled by the GoI's plans such as Digital India and greater internet penetration. Emerging technologies, for example, IoT, AI, and the introduction of robotics and analytics in the industrial and strategic electronics segment, have all led towards the overall development of numerous electronic products, which has given a lift to local demand. Utilization of IoT/sensors, 5G, artificial intelligence, and machine learning are providing stimulus for the creation of advanced multi-utility electronic products. Increased Cloud Storage of data will expand server requirement exponentially going forward.
- Aerospace and Defence India is the world's seventh largest aerospace and defence market. India wants to decrease its reliance on imports while simultaneously modernising its aerospace and defence capital equipment base. The indigenous manufacturing base, which was previously centred on Defence Public Sector Undertakings and Ordnance Factories, is only now expanding, with private sector companies concentrating on establishing significantly sized and capable facilities. As the Aerospace & Defence business advances, the critical influence is on platform capabilities, a large percentage of which comes from electronics. In Fiscal 2020, the GoI spent an approximate of ₹ 1.3 trillion on the space sector. Despite the COVID-19 cash crunch, the Budget for Fiscal 2021-22 did not deprioritise the space sector with a 3.48% increase in the expenditure allocation. There are many companies exporting as well and now Indian manufacturing companies in this area, with certifications such as NADCAP, can access US and other foreign markets.
- Consumer electronics and appliances It is a prominent segment, with a diverse range of electronic products such as televisions, cameras, audio players, and a variety of other household items. The key drivers are increased awareness, increased access, changing lifestyles, higher discretionary incomes, and lower per unit prices.
- Telecom To propel the Telecom and Networking Products sector, there is a need for deep penetration of broadband networks as well as the availability of mobile telephony. The GoI's push for broadband availability in rural areas of the country is a key demand driver for the telecom segment. This segment is also being driven by the increased focus on the 5G sector. 3G/4G will remain strong in the coming years, and 5G will make an impact relatively soon.
- Mobile phones: With the introduction of new smartphone models, better availability, declining prices, and increased customer spending across Tier I/II/III cities, India's mobile phone penetration is increasing. As a result of the proliferation of mobile data networks, a widespread distribution network, and support from e-commerce websites, mobile phone penetration in India has increased even further.

Indian Electronics production



Electronics Domestic Production (including components), value in ₹ billion, Fiscal 2018 to Fiscal 2026 (Estimated)

Electronics production in India is estimated at ₹ 4,975 billion (USD 67 billion) in Fiscal 2021, and is expected to grow at a CAGR of 32.3% to reach ₹ 20,133 billion (USD 272 billion) by Fiscal 2026 India has the potential to be one of the most attractive manufacturing destinations and support the objective of 'Make in India for the World'. Government and industry needs to collaborate and drive initiatives to help India move among top five countries in electronics production and among top three in electronics consumption. To improve the manufacturing capability in the electronics industry, the GoI has taken several initiatives and developed a series of policies that would be implemented in the short to medium term. The policies must be reviewed at regular intervals in order to determine their efficacy in achieving the intended objective of increasing the manufacturing capability.

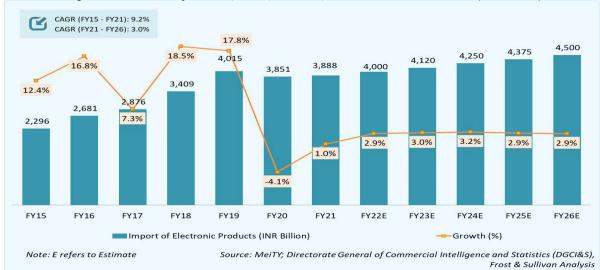




The success of the PLI scheme for the electronics segment in large-scale manufacturing of electronic products is being viewed with great confidence. Similarly, the NPE aims to make India a global hub for electronic system design and manufacturing and has fixed some aspirational targets. Excellent opportunities for increasing electronics manufacturing are estimated to come from consumer electronics and appliances, the automotive sector, lighting, electronic components, and the medical electronics sector. India is finding its way to be a part of the global value chain to increase production and exports.

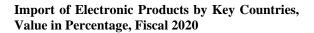
Import of Electronic products in India

The total import value of electronics products was \gtrless 2,296 billion (USD 38 billion) in Fiscal 2015 and \gtrless 3,851 billion (USD 54 billion) in Fiscal 2020. The import value decreased by 4.1% in Fiscal 2020 compared to Fiscal 2019, when it was valued at \gtrless 3,888 billion. In Fiscal 2020, China and Hong Kong accounted for approximately 70% of India's total electronic imports. The majority of semiconductor demand is now fulfilled by imports from the United States, Japan, and Taiwan. The GoI is developing electronics manufacturing clusters ("**EMCs**") around the country to provide world-class infrastructure and facilities in order to minimise reliance on imports.





List of Top 10 Imported Electronic Products by Value, India, Fiscal 2020





Source: Export-Import Data Bank, Frost & Sullivan Analysis

Source: Ministry of Commerce & Industry, Govt. of India

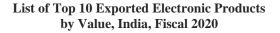
Export of Electronic products in India

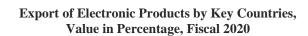
The total export value of electronic products in Fiscal 2015 was ₹ 383 billion (USD 6 billion) and in Fiscal 2020 it was ₹ 829 billion (USD 12 billion). The value of exports increased by 34% in Fiscal 2020 compared to Fiscal 2019, which was worth ₹ 619 billion (USD 9 billion). The export market is expected to grow substantially in next five years at a CAGR of 63%, owing to various government initiatives such as PLI scheme, Atmanirbhar Bharat which facilitates the domestic manufacturing.

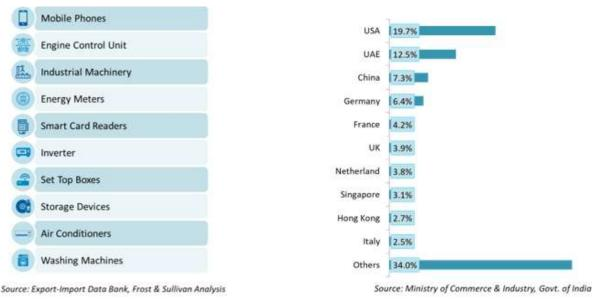
Export of Electronic products, India, ₹ billion, Fiscal 2015 to Fiscal 2026 (Estimated)



Increase in design and manufacturing capabilities have led to export opportunities for some products and is a key driver for other segments as well. Global players use local companies for contact manufacturing as local companies have their inhouse plants, research and development and testing facilities. In Energy Meters/ Smart Meters segment, India has capabilities across manufacturing/ assembly; however many components like LCD, Relay, Communication Module, PCB, Passive Components and Microcontrollers are imported. Components like Mechanical Components, Terminals, Brass Terminals and Screws are locally sourced. Given Kaynes' presence in the electronics sector, it has significant potential to grow in the global market.







OVERVIEW OF INDIAN ESDM INDUSTRY

Overview of ESDM Industry in India



As per Electronic Industries Association of India ("**ELCINA**"), there are nearly 700 companies offering services related to design and manufacturing of electronics products. While most of the companies offer pure play manufacturing / assembly services (also known as EMS companies), there are specialized companies such as Kaynes which offer services across the value chain including conceptual product design, components, products and solutions (also known as ESDM companies). EMS companies offer 'Build to Print' of either PCBA only or complete Product, whereas ESDM companies leverage their conceptual 'Embedded Design' capabilities to add value in electronics manufacturing such as Kaynes.

Market participants have been categorized under three categories namely, global companies, large Indian companies and mid/small Indian companies. Major global companies present in the Indian market are Bharat FIH, Flex, Wistron, Pegatron, Jabil etc. Large Indian companies include Kaynes, Dixon, Amber, SFO, Syrma SGS, Elin, and Centum among others and mid-size Indian companies include companies such as Avalon, VVDN, Rangsons and others. Mobile phones, Consumer electronics and industrial electronics contribute to more than 75% of the total ESDM market in India. Few EMS providers are slowly evolving to offer complete design services apart from contract manufacturing. This acts as a win-win situation for both ESDM players as well as OEMs; ESDM players obtain higher margins through this model, and OEMs benefit by outsourcing manufacturing and design activities, enabling them to focus on other expansion activities. Embracing the ODM model of partnership coupled with venturing into new product segments is propelling OEMs to pursue this engagement. High volumes will influence ESDM companies to bring in the component ecosystem locally and enhance domestic capabilities for component sourcing, making the electronics ecosystem stronger.

Ambitious expansion plans and capacity augmentation of indigenous players to capitalise on favourable policy initiatives ensure that the ESDM sector in India will witness heightened growth in coming days. Also, India has done well in electronic design and has established itself as the design hub of the world. The next phase of growth in the design sector will be characterised by the growth of indigenous design companies creating their own IPs as against the erstwhile growth of outsourced captive design services companies. This, together with impressive expected growth in the ESDM market, presents an opportunity for design-led manufacturing.

Kaynes was one of the first companies to offer design led electronics manufacturing to the OEMs using its mature embedded design capabilities. It has now evolved into an ODM player in the fields of Smart Devices, IoT Solutions, Brushless Drive Technology, and Gallium Nitride Technology. Kaynes offers optimised product realization solutions to customers in flexible volumes and higher complexity products across industry verticals.

Development of ESDM Industry in India

The Indian electronic market, which is large, complex and highly competitive, requires OEMs to focus on marketing and after-marketing services, thus leaving manufacturing to electronic manufacturing service providers. The extensive financial costs involved in setting-up manufacturing, capacity additions/expansions, research and development, manpower, etc. influence OEMs to leverage on ESDM services. An ESDM player with economies of scale is better positioned to accommodate frequent technology changes as it allows for better price negotiations with raw material suppliers. Post warranty servicing support provided by ESDM companies also give OEMs a viable component in deepening their presence.

In highly commoditized markets such as Semi-Automatic Washing Machines, Direct Cool Refrigerator, Window Air Conditioners, CFLs, UPS and Energy meters, where the scope for design is not high, OEMs prefer to engage in ODM partnership with their ESDM partners. Embracing ODM model of partnership with ESDM partners coupled with venturing into new product segments is propelling OEMs to pursue ESDM engagement.

Ambitious expansion plans and capacity augmentation of indigenous ESDM players to capitalize favourable policy initiatives will ensure that the Indian ESDM sector realizes heightened growth in coming days. Also, India has done well in Electronics design and has established itself as design hub of the world. The next phase of growth in the design sector will be characterised by growth of indigenous design companies creating their own IPs as against the erstwhile growth of outsourced captive design services companies. Also getting into designing of Integrated Circuits ("**ICs**"), Chip Sets and others, will ensure shifting of core designing capabilities. This, together with impressive growth expected in the ESDM market, presents an opportunity for Design-led manufacturing for Kaynes.



Indian ESDM Industry Value Chain Analysis

Business models of Indian ESDM companies can broadly be classified under four categories .

Original Design Manufacturers ("ODM") model

Under this, ESDM companies design products as per the specifications provided by the OEMs. ESDM companies then source components, carry out fabrication and assembly, test the final product, and also undertake logistics and after sales services related activities. ODM model helps the ESDM companies to have deeper and long term business relations with the OEMs. Although, the ODM model of business requires additional investment in research and development as well as working capital, it results in higher margins, recurring business with high customer retention, as compared to the OEM model.

Outsourcing of design and manufacturing of electronic components have been adopted in the industry for more than three decades. This trend is expected to continue among OEMs and most of the design and manufacturing is expected to be outsourced to CM and ODMs in the long-term. This would contribute to the growth of the ESDM.

Electronic Manufacturing Services ("EMS") model

At present, this model is widely followed in India. Under this, OEM provides designs and specifications to the ESDM companies. ESDM companies source components manufacture / assemble components and supply the finished product back to OEMs.

ESDM companies are gradually adding capabilities to offer ODM or JDM (Joint Design Manufacturers) services. Increasingly, OEMs are preferring engagement on ODM / JDM basis. This is win-win situation as EMS companies can earn higher margins while OEMs can focus on expansion activities.

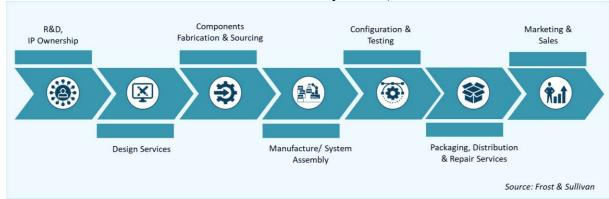
Job Work

Job work is the start of any long term engagement. Qualification process can take the job work route. Even, new product design may be done through job work. In such a scenario, job work yields good margin but is for a limited period till Turnkey manufacturing commences.

Smaller EMS companies, who do not have any engineering or sourcing capabilities, undertake this business with OEMs in a fragmented or Price sensitive market. Large OEMs and Overseas companies generally like to have one point solution with their EMS / ESDM provider.

After-Sales Service

After-sales service is an important activity which helps the companies to build long-term brand image and brand loyalty. Globally, ESDM companies are offering end-to-end services including after-sales service. This is a nascent business for Indian ESDM companies, however gaining traction in the recent times.



Value Chain of ESDM Industry in India, Fiscal 2021

ESDM Market Break-up by ODM vs. EMS Model

In the total ESDM market, EMS model accounts for approximately 80%, while ODM model accounts for the remaining 20%. Most of the electronics manufacturers in India lack mature research and development set-ups due to large capital expenditure investments and long gestation periods. Europe and the US continue to dominate research and development and IP ownership of related work. This has also been a factor that has restrained OEMs and EMS providers from investing. Most MNCs hold their IP in the headquarter location (mostly located in the USA and Europe) and do not prefer to invest in local research and development. However, India has a competitive edge in design services, since most such work is outsourced to cost-effective destinations. In terms of manufacture/ system assembly, India has an established set-up. Many EMS providers are slowly evolving to offer complete design services apart from pure play manufacturing (*ODM model*). This acts as a win-win situation for both ODM players as well as OEMs; ODM players obtain higher margins through this model and OEMs benefit by outsourcing manufacturing and design activities enabling them to focus on other expansion activities.

India also has high maturity levels in packaging, distribution, repair, sales and marketing functions to meet geographical standards and cater to local requirements. After-sales services which include repair and maintenance are fairly important for the Indian buyer as the use-and-throw perception is still not acceptable in the Indian electronics ecosystem. EMS/ODM companies having an extra ability to provide the reverse logistics will get additional business from the OEMs at the same time they would also be playing a very significant role in the e-waste management which is a huge concern globally. Many players like Bharat FIH, Dixon, Flextronics, Kaynes, etc. are offering after-market services like repair, refurbishment, vendor management etc.

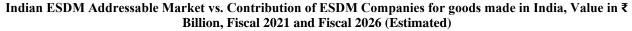
Benefits of ODM Model over EMS Model

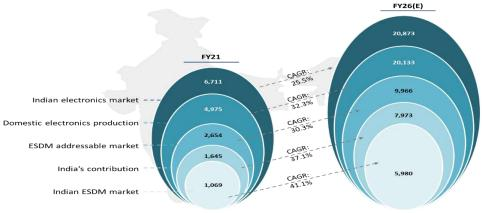
Of late, the increase in demand for electronic products has not been met by a corresponding increase in investment by OEMs in their production facilities. This is due to the fact that they have the choice of outsourcing to ESDM companies and focus on their core activities. The ODM companies, with their versatile capabilities in system designs, plastic moulding, PCBA, software engineering, and more importantly, manufacturing, encourage OEMs to increase the width of their partnership. Instead of investing in research and development, Tier-II players collaborate with ODMs to select and develop specific models based on existing models. The secondary benefit for ODMs from such collaborations is the improvement

of capabilities to handle fresh clients. This has created additional business opportunities for the ODM players such as Kaynes who has the capability to offer services across the ESDM value chain.

Kaynes has capabilities across the spectrum of ESDM services with credentials in concept co-creation, product realization and lifecycle support. It is an end-to-end and IoT solutions enabled integrated electronics manufacturing player. Kaynes has the capabilities to conceptually design simple to complex electronic devices and IoT enabled solutions across industry verticals. It operates a de-risked business model with a wide ranging ESDM portfolio having applications across industry verticals that range from mission critical verticals to industrial and include verticals such as railways, aerospace and defence, outer-space and nuclear, industrial, medical, automotive, IoT and IT.

Indian ESDM Industry Size and Growth Forecast





Source: MeitY, ELCINA, Frost & Sullivan Estimates

The total addressable ESDM market in India was valued at ₹ 2,654 billion (USD 36 Billion) in Fiscal 2021, and is expected to grow to ₹ 9,963 Billion (USD 135 Billion) in Fiscal 2026 with a CAGR of 30.3%. However, the contribution of Indian ESDM companies is around 40%, which is valued at ₹ 1,069 Billion (USD 14 Billion) in Fiscal 2021, which is expected to grow at 41.1% CAGR to reach ₹ 5,978 Billion (USD 81 Billion) by Fiscal 2026. India is positioned as a destination for high-quality design work, not merely as a low-cost alternative. Many multinational companies have established and expanded captive centres in the country. Although it aided the economy by creating domestic infrastructure and jobs, the intellectual property rights were held by the global headquarters. Most OEMs prefer engaging ESDM partners for contract manufacturing, but the ODM model is slowly gaining traction in India, where OEMs collaborate with ODMs on product development. Many ESDM players are gradually expanding to provide complete design services in addition to contract manufacturing. This acts as a win-win situation for both the ESDM players as well as the OEMs; ESDM companies obtain higher margins through this model, and OEMs benefit by outsourcing manufacturing and design activities, enabling them to focus on other expansion activities. Embracing the ODM model of partnership with ESDM partners, coupled with venturing into new product segments, is propelling OEMs to pursue ESDM engagement.

Increasing demand for consumer and industrial electronics has driven the Indian ESDM sector into the forefront. Domestic electronics production in India has received a lot of attention from both industry and the government, owing to the necessity for import substitution. Favourable policy initiatives in recent years, as well as changes in the global manufacturing environment, have drawn attention to India as a preferred destination for electronics manufacturing investments.

The Indian ESDM industry has benefited from a greater focus on manufacturing and an overall growth in the usage of electronics in many aspects of life. Domestic demand for mobile phones, PCs, consumer electronics, medical products, strategic and automotive electronics and offers a huge growth potential. Because of the 5G rollout, there is an increase in demand for telecom infrastructure projects, as well as a necessity to build them locally. Furthermore, growing labour costs in other parts of the world have led major OEMs to favour India, which is a practice of large OEMs to outsource manufacturing rather than to create their own infrastructure. ESDM market in India enjoys unique benefits of an explosive domestic demand and the migration of manufacturing from other manufacturing havens driven by multiplicity of factors. These reasons have resulted in the Indian ESDM market growing at a higher rate than average global market and are expected to intensify in the next decade.

Growth Drivers for Indian ESDM industry

Key growth drivers for Indian ESDM industry

Domestic cost competitiveness in manufacturing: India has one of the lowest labour costs and overheads giving it a considerable advantage over China and most of the other Southeast Asian countries. A 'Disability Analysis' carried out by Invest India and ELCINA shows wages in India is 46% cheaper than the wages in China. This is expected to make India an attractive market for investments and drive the demand for ESDM.

Competitive Exports: Cost competitiveness in domestic manufacturing in India contributes to growth of exports in electronics from the country. This is supported by the favourable policies such as the ASEAN-India Free Trade Agreement coupled with the depreciating value of Indian Rupee (\mathfrak{F}), which makes Indian exports competitive.

Import substitution: As per Ministry of Electronics and Information Technology ("**MeiTY**"), electronic imports accounted for ₹ 3.9 trillion (USD 56 Billion) in Fiscal 2021, which is 21% of the total electronics market in India. Imports are expected to reach USD 68 Billion by Fiscal 2025, accounting for 12.6% of total electronics market demand.

Enhancing local value-add: India's business environment can be improved by simplifying procedures involved in setting up and conducting business. To position India as an attractive business destination, the GoI must reduce the burden of additional taxes on start-ups and strengthen the IP protection framework. India is evolving as an innovation-driven research and development destination for global companies. The GoI, academia, industry players and industry associations need to make concerted and coordinated efforts to help the industry reach its potential. India is registering increasing EV investment in the country. Companies such as Ola and Triton are investing in setting up manufacturing plants in the country. Likewise, ESDM companies in the country, including the likes of Wistron, are ramping up investments, which indicate a robust EV market for ESDM in the next 5 years.

Sub-assembly modules and the finished goods assemblies are things that are happening currently in India and are very lucrative opportunities given in the Indian ecosystem. Current Indian wages stand at roughly 20% of the Chinese average wages, and India offers a 500 million plus workforce in the age bracket of 15 to 39 years, which is 15% larger than that of China. Even though component manufacturing is currently being dominated by China, Japan, and South Korea, India has showcased strong potential in this part and is on the path to developing a strong component manufacturing base. The opportunities in India ominously offset the hurdles. It is also clear from the World Bank report's improvement in rank of ease of doing business in India, which has risen from 142nd in 2015 to 63rd in 2020.

Supply chain realignment: Local availability of components and chip fabrication are primary activities that determine the strength of a country's electronics manufacturing ecosystem. India has a very limited component supplier base; a majority of the high-value and critical components are imported. Components that are predominantly imported include ICs, PCBs, and other active components. As supply-chain resilience and localization are becoming more significant, India has had to take the necessary steps to improve the domestic value chain capability for long-term benefits.

The introduction of the PLI scheme to promote component sourcing; FDI policies relaxing companies' ability to set up bases in India, allowing them to drive product development, research and development, and other knowledge-intensive activities in collaboration with Indian companies; and the establishment of dedicated freight corridors that help in the advancement of transportation technology and increase in productivity are some of the key initiatives taken by the government of India. Freight corridors are high-speed, high-capacity railway lines designed solely for freight traffic, requiring the seamless integration of improved infrastructure. The Bhaupur-Khurja segment of the Eastern Dedicated Freight Corridor ("EDFC") in Uttar Pradesh was recently inaugurated by the GoI.

China + 1 strategy: As the Chinese electronics contract manufacturing cost structure continues to be on the rise, so has the OEM customer's interest been amplified in moving the electronics production to other countries having similar prices, quality, and receptiveness. There is a new urgency now to examine practical alternatives to manufacturing in China given the tariff conflicts and the COVID-19 pandemic. Though, transferring production decisions is not very straightforward. Sub-tier vendor incorporation of metal fab, plastics, and other mechanical components all in China improves the product cost, efficiency, and time-to-market. The gigantic size of the China market itself for the end-products should also be considered. These factors and other factors have OEM clients thinking more in terms of adding one more nation for additional production rather than replacing China entirely. With its OEM and ODM capabilities, Kaynes is an Indian contender for companies to address their China+1 strategy.

China now accounts for 13% of global exports and 18% of global market capitalization, and is one of the world's two corporate giants in terms of economic supremacy. However, as a result of the China+1 strategy and the US-China trade dispute, China is gradually losing its global partners. According to a recent global survey, 20-30% of industrial firms will leave China in the next few years. Around USD 4 trillion in manufacturing took place in China in 2020, and it is the world's

largest exporter and the US is its top importer, posing a huge challenge for the World Trade Organization to regulate trade under its current rules and regulations.

Export focus on USD 5 Trillion GDP: With a larger focus on capital expenditure and research and development, Budget 2021 has given a strong push to the domestic marketplace, which is very significant to India's economic growth. Presented encouragingly at the tail-end of the COVID-19 pandemic and at the inauguration of the vaccination drive, Budget 2021 to 2022 lived up to the hope of being an exercise to push growth. In the following two-three years, high real GDP growth rates are going to be rare in the majority of the economies as they gradually recover from the impact of the COVID-19 pandemic.

India has the potential to be one of the most attractive manufacturing destinations and support the objective of 'Make in India for the World'. The government and industry need to collaborate and drive initiatives to help India move among the top five countries in ESDM production and the top three in ESDM consumption. Many policy-level initiatives are hoped to be implemented quickly. The effect of policies should be measured and evaluated against the desired objectives to recheck and refine at regular intervals.

Component manufacturing/ lead time: Companies in the industry should take initiative to jointly locally source a minimum quantity of key components that are currently imported (fully or partially). Criteria on minimum quality standards and sourcing price should be set up for such an engagement. This will help component manufacturers plan and develop scale advantage.

India has limited capacity in local manufacturing of PCB with significant gaps with flexible, HDI and multilayer PCBs. Indian manufacturers find strength in rigid multilayer range and are limited by their scale. OEMs, at present, are importing already designed and manufactured PCBA from third party suppliers. However, the need is to invest resources in in-house PCBA design and assembly. Investing in Printed Circuit Board Assembly design and Surface Mount Technology ("SMT")-level PCBA assembly are important steps towards full-scale manufacturing. Some ESDM companies are building capabilities for PCBA and are actively scouting for PCB suppliers to reduce cost and lead time. There are numerous benefits for adopting the in-house design and assembly. Firstly, it will guarantee more control over the entire product design, selection of crucial components, better buying power, building Intellectual Property portfolio and ensuring several in-house quality checks and testing In comparison to importing a readymade PCBA from a third party ODM from the overseas. PCBA design and assembly will further help in development of component ecosystem.

Investments in PCBA by ESDM companies as well as OEMs with the objective of high value adding manufacturing is expected to drive the demand for PCB in the country. Reduction in lead times from four weeks to one week by discrete local sourcing of PCB is a significant driver for PCBAs to source their bread boards locally than import. PCBA design and assembly with local sourcing of some passive components alone will drive the total local value addition and will make a strong case to attract foundry players to manufacture the high-cost silicon based PCBA sub-components locally. This could alone grow the total value addition for Make in India program substantially.

Indian Government Policies/Incentives

The GoI is encouraging domestic manufacturing through supporting policies and initiatives that are likely to lead to overall development in the ecosystem and will open up gates of opportunities for companies, vendors, and distributors in the market. Incentives for local manufacturing, demand side support through Government procurement, import barriers via duties and favourable steps like GST that reduced complexity of operations, are pull factors for MNCs to invest in India.

Some of the key initiatives/ schemes/ programs introduced by the government in boosting the ESDM market in India include:

Make in India: In 2014, the GoI announced this initiative to make India a global manufacturing hub, by facilitating both domestic as well as International companies to set-up manufacturing bases in India. As per the scheme, GoI released special funds to boost the local manufacturing of mobile phones and electronic components. It has also introduced multiple new initiatives, including promoting foreign direct investment, implementing intellectual property rights and developing the manufacturing sector. The Make in India initiative, a part of the 'Atmanirbhar Bharat Abhiyan' (Self-reliant India), would provide an additional boost to country's business operations by encouraging substitution of imports of low-technology products from other countries and generating demand for local manufacturing. Atmanirbhar Bharat Abhiyan is planned to get carried out in two phases:

- Phase 1: The emphasis will be on segments like medical, textiles, electronics, plastics and toys; and
- Phase 2: For products like gems and jewellery, pharma and steel, etc.

Production Linked Incentive ("PLI") Scheme: The scheme was initially announced in the year 2019 by the GoI considering the incremental investment and sales of manufactured goods specifically to mobile phones and components market in India. It is expected to promote exports in the next few years. As per the scheme, a total production of ₹ 11,500 billion is expected including ₹ 7,000 billion of exports in the next five years. PLI Scheme for large scale electronics manufacturing was notified in April 2020.

PLI scheme in 13 Key Sectors for Enhancing India's Manufacturing Capabilities and Enhancing Exports, Atmanirbhar Bharat, Fiscal 2021 to Fiscal 2022

Sectors	Implementing Ministry/Department	Approved financial outlay over a five year period (INR billion)
Mobile manufacturing and specified electronic components	Ministry of Electronics and Information Technology	409.5
Critical key starting materials/ drugs intermediaries, APIs	Department of Pharmaceuticals	69.4
Manufacturing of medical devices	Department of Pharmaceuticals	34.2
Advance Chemistry Cell ACC Battery	NITI Aayog and Department of Heavy Industries	181.0
Electronic/Technology Products	Ministry of Electronics and Information Technology	50.0
Automobiles & Auto Components#	Department of Heavy Industries	259.4
Pharmaceuticals drugs	Department of Pharmaceuticals	150.0
Telecom & Networking Products	Department of Telecom	122.0
Textile Products	Ministry of Textiles	106.8
Food Products	Ministry of Food Processing Industries	109.0
High Efficiency Solar PV Modules	Ministry of New and Renewable Energy	45.0
White Goods (ACs & LED)	Department for Promotion of Industry and Internal Trade	62.4
Speciality Steel	Ministry of Steel	63.2
Tot	tal	1,661.9

Financial outlay for Automobiles & auto components was revised on September 2021 from INR 570.4 billion to INR 259.4 billion Invest India

Investments by local and global players: The higher growth rate in India vis-à-vis the global market is because of multiple factors: consistent local demand for Electronics products, Government's focus on domestic manufacturing, programs like Make in India and Digital India, which have led to increasing manufacturing investment in the country.

The Make in India initiative, tax and duty support and Government support through policies, most notably, MSIPS, have been instrumental in encouraging new investment from ESDM companies. Electronic manufacturing services player Dixon Technologies is spending over ₹ 6 Billion to build the new capacity in India in the mobile devices, laptops and tablets, telecom equipment, and LED components segment to cater to the domestic and the global market in the coming year. Dixon is currently positioning itself as India's largest home-grown 'universal champion' for the electronics manufacturing, one of the important goals of the government's PLI scheme which Dixon is currently leveraging for its overall growth.

Increasing demand from Sunrise industries: Sunrise industry is a colloquial term for a burgeoning sector or business in its infancy stage showing promise of rapid growth in the coming years. Sunrise industries are typically characterized by exponential growth, numerous start-ups, and flurry of funding / investment. Globally, proliferation of digitalization and Industry 4.0 drives across industries has prompted origination of many sunrise industries namely, IoT and embedded systems, augmented and virtual reality, 3D printing, block chain, smart factories, industrial IoT, smart and advanced manufacturing , HealthTech, SpaceTech etc. Industry 4.0 is a holistic automation solution for integration and efficiency improvement of all value chain elements including, product designing, supply chain, manufacturing process, sales, and customer experience.

Digitalization initiatives will give fillip to demand of sensors, IT and automation hardware and solutions, application and platforms and networking products. Kemsys (a subsidiary of Kaynes) possesses Canvas to Cloud IIoT engineering capabilities and is well poised to meet the requirements of the sunrise industries. It offers services such as device engineering, digital engineering, and firmware engineering and solutions such as sensors and IO, edge processing, connectivity, remote device monitoring, and application software.

Comparative Analysis of Industry in India, China and Vietnam

Economic comparison on favourable manufacturing parameters

Economic development in India is gaining support as a result of the continuing expansion of private consumption and investments some industries following the liberalisation of foreign ownership. The projected government expenditure expansion would further enhance growth by focusing on social infrastructure, making the best use of technology, digital India, make in India, job creation in Micro, Small, and Medium Enterprises ("MSMEs"), and heavy investment in infrastructure.

Economic Comparison on Favourable Manufacturing Parameters, India, China and Vietnam, 2020

PARAMETERS			INDIA	CHINA		
Population (Million)			1,379.0	1,414.0	97.40	
Annual GDP (USD Trillion)			2.66	14.86	0.34	
GDP Growth (%)	2020		-7.3	2.3	2.9	
	2025		6.6	5.1	7.0	
Inflation (%)			6.2	2.4	3.2	
Manufacturing Value Added (% of G	iDP)	13.0		26.1	16.7	
Export (USD Trillion)		0.47		2.73	0.28	
Imports (USD Trillion)			0.48	2.35	0.27	
Manufacturing Risk Index (Rank)			3	1	4	
FDI Investments (USD Billion)			64	163	17	

Source: World Bank, IMF, Frost & Sullivan

Labour Market Comparison, India, China and Vietnam, 2020

PARAMETERS		🥙 сніла	
Total Labour Force (Million)	471.68	750.6	56.54
Total Labour Force, Female (% of Total population)	26.2	63.7	62.2
Labour force participation rate (% of total population)	51.1	71	68.6
Employment in Industry (% of Total Employment)	26.18	28.18	28.36
Wage and salaried workers (% of Total Employment)	23.9	53.5	44.38
Average Daily Wages - Manufacturing (USD)	~6	~35.5	~10.48

Source: World Bank, IMF, Frost & Sullivan

Manufacturing eco-system comparison

Manufacturing eco-system comparison, India, China and Vietnam, 2020



Advantage India: A Favourable Destination for Electronic Manufacturing

India has long been seen as a destination with plenty of low-cost skilled and semi-skilled labour however grappled with poor infrastructure and challenging business environment. The scenario has changed a lot in the last few years. Among 190 countries, India ranked 63rd in 'Ease of Doing Business' in 2020. A 63rd rank meant India has improved its ranking by 79 positions in the five years between 2014 and 2019. With the recognition of electronics sector as one of the key growth drivers for the Indian economy, the sector has received significant attention from the government in the last six to seven years through various policies, schemes and incentives. The NPE emphasised local value addition and created an enabling environment. Change of government in 2014, and its unwavering focus on manufacturing through Make in India policies, attracted the interest of both global and domestic companies.

India has been able to take advantage of its demographic dividend while also introducing much-needed flexibility in its manufacturing policies. The conscious efforts to attract global investors have resulted in a growth in FDI as well as investor

confidence. The following factors will contribute significantly towards India becoming the next Electronics manufacturing hub of the world:

- Stable political government that assures global investors on consistency in policies;
- Rising cost of labour in China while India is still at a lower end of this cost;
- Creation of National Manufacturing Zones ("**NMZ**"), Electronics Manufacturing Clusters ("**EMC**"), close coordination between centre and states for investment promotion;
- High domestic demand for products and services; local needs;
- Investment by ESDM companies;
- Duties and tariffs to discourage imports and encourage domestic value addition; and
- Digitalization that accentuates demand for select products

Below are some of the underlying factors that will help Indian ESDM industry in this journey.

Manufacturing ecosystem

MeitY has developed a component supply ecosystem as part of the modified electronic cluster scheme. Mysuru, which had an early start in the ESDM industry, was chosen to establish such a cluster named 'Lahari' which is a government initiative to establish a Product Reliability Lab with the goal of meeting the testing, quality, and regulatory needs of the regional electronic industry. It is a fast-track project and the first of its kind in India, undertaken jointly by the Central and State Governments at a cost of \gtrless 29 million. It facilitates companies' access to better technology and allows them to climb up the product value chain. It provides necessary technical facilities for various electronics manufacturing companies located in and around the region, thereby reducing production lead time, production costs (including transportation and logistics costs), increasing export and income creation. Lahari has a state-of-the-art ISO 17025 2017 NABL recognised infrastructure that allows it to test in accordance with national and international standards. Kaynes is one of the key promoters of Lahari to facilitate growth in electronics design and manufacturing.

Availability of talent and resources

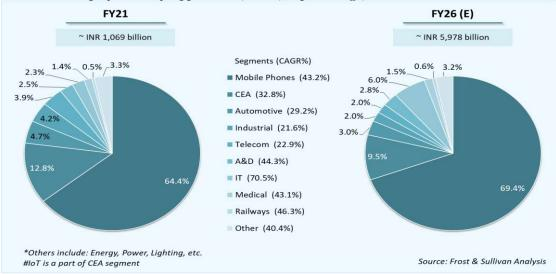
The Ministry of Skill Development and Entrepreneurship implemented the Pradhan Mantri Kaushal Vikas Yojana through the National Skill Development Corporation in 2015 to 2016, with a target of covering 2,400,000 youths in the country. The scheme is being implemented with the goal of enabling a large number of Indian youth to pursue industry-relevant skill training, which will enable them to earn a better living. Individuals with prior learning experience or skills were also evaluated and certified in the category of Recognition of Prior Learning.

Stability in supply chain

The Indian electronics industry is likely to suffer in the short term as a result of supply disruptions from China and other nations, given the country's reliance on them to meet its raw material requirements. Due to the COVID-19 pandemic, certain key suppliers across the country temporarily suspended manufacturing, while logistics providers were also unable to deliver goods effortlessly, particularly across borders, due to pandemic-related limitations. On the other side, the pandemic has created a once-in-a-lifetime chance for India. During the epidemic, supply chain disruption caused many governments and organisations to reconsider their sourcing strategy and lessen their reliance on a single source for all of their goods. These huge corporations are now exploring for alternative low-cost manufacturing areas in South East Asia and South Asia, and India has emerged as one of the most sought-after investment destinations for many of them.

As the global supply chain re-aligns in the future years, India is set to profit greatly from these strategic decisions and will become a manufacturing powerhouse in the coming years. A favourable corporate environment, open FDI norms, everincreasing "Ease of Doing Business" rankings, a massive consumer base, and quickly improving digital infrastructure are some of the important drivers that will fuel investment in India in the future years. On December 15, 2021, the Indian government authorised an ₹ 76,000-million scheme to develop the country's semiconductor and display manufacturing companies in an effort to promote India as a worldwide hub for hi-tech production and attract multinational chip makers. This initiative will help India's ambitions to become self-sufficient in the electronics manufacturing industry by attracting major investments and creating 35,000 specialised jobs, in addition to indirectly employing 100,000 others.

ESDM market break-up by industry applications ESDM Market Break-up by Industry Applications, India, in percentage, Fiscal 2020



Electronics manufacturing in industrial sector

- Most of the large manufacturing companies are investing heavily in the technological up-gradation of their facilities by adopting digitization and industry 4.0 concepts. This will increase demand for Industrial electronics products which in turn will boost the ESDM industry.
- Huge potential in smart metering in electricity/water/gas.
- Home grown companies will be preferred than Chinese.
- Some of the key ESDM players operating in industrial space include Kaynes, Amber, SFO Technologies, Syrma SGS, Avalon, and VVDN Technologies among others.

Electronics manufacturing in the automotive segment

- The Automotive ESDM segment is expected to grow at a 29.2 % CAGR, from an estimated ₹ 50 billion in Fiscal 2021 to ₹ 180 billion in Fiscal 2026.
- Automotive is one of the key growth opportunity verticals for ESDM providers in the next five years, due to the technology transformation currently underway with autonomous cars development and electric car commercialization activities. Moreover, the rapidly growing electronics content will accelerate the growth of ESDM revenue from this vertical.
- India's passenger vehicle industry is estimated to post a growth of 22% to 25% in Fiscal 2022.
- Engine Control Unit has a major contribution in the overall automotive electronics. The growing concern among end-users about vehicle performance and fuel consumption are the primary drivers of Engine Control Unit. Furthermore, due to regulatory compliance, even entry-level vehicles are equipped with ECUs. In Engine Control Unit, India has a strong base with automotive industries, including the component suppliers
- Electrification will penetrate cars and last-mile connectivity modes like 2W by 2030. F&S expects more electrification in the fleet segment due to a combination of lower ownership costs and regulatory intervention.

Electronics manufacturing in railway sector

• Major areas of usage of electronics in Railway industry is signal safety related electronic system, safe communication and processing system among others.

- Electronic components without asymmetric faults and unsafe communication channels are also being used in the railway signalling system.
- The Indian market is controlled by global OEMs, as they all have Indian subsidiaries to meet the required need of local production. Kaynes is an electronics manufacturer of signalling system for both Indian Railways and metro railways through number of multinational corporations. Besides being a manufacturer of passenger information systems for a Canadian-based OEM, Kaynes is also an authorised vendor for repairs for Delhi Metro Rail Corporation. Kaynes is also approved by Chittaranjan Locomotive Design centre for restoration of Three Phase Locomotive electronics.

Electronics manufacturing in medical sector

- Nearly 65% of the manufacturers in India are typically domestic players operating in consumables segment and catering to the local consumption with limited exports. Big MNCs lead the high technology end of Medical Devices market in India with widespread service networks.
- Major electronics in medical business includes MRI, X-Ray, Ultrasounds, etc. and Patient Aids include hearing aids and pacemakers, etc.
- Kaynes is a major manufacturer of Ventilators, Respirators, and Diagnostic Devices for OEMs. Kaynes is manufacturing complex diagnostic and lab testing equipment's for both domestic and exports market.

Electronics manufacturing in IT sector

- The IT hardware market encompasses all physical components that includes computing hardware (desktop PCs, notebook PCs, tablets, adaptors and workstations), all of which are produced by global companies such as Samsung, Apple, Acer, and Lenovo, with the majority produced in China. Challenging macro-economic outlooks, along with the rising demand for PCs has slowed down the PC sales in India. Notebook PCs saw very high level shipments in the year 2019 to 2021.
- The OEMs' requirements in this industry are PCBA, testing and packaging and box build capabilities, as well as supply chain management
- The market's leading players include Dell Technologies, HP, and Lenovo, which collectively hold 74% of the market and are increasing their shipments year over year. The other key players include Acer, Apple, and Asus among others.

Electronics manufacturing in aerospace and defence sector

- Within the defence sector, defence electronics have emerged as a key market.
- India Electronics & Semiconductor Association, along with the National Association of Software and Service Companies have put together draft recommendations on a "Defence Electronics Policy" they hope the GoI is going to implement in a well-timed manner in order to enhance the development of the sector.
- The Defence electronics and system design policy recommendations signifies the recommendations made to the Ministry of Defence. The policy references indicate that India not only needs to form world-class companies, but it is vital to bring them in the global value chain of the OEMs.
- The aerospace segment looks very promising because of the increasing trend in the budget allocation, modernization and the procurement of state of the art electronic equipment & technology.
- Some of the prominent players operating in Indian aerospace and defence ("A&D") space include Kaynes, Cyient and Centum. Additionally, Kaynes is also an approved supplier for the Indian Space Research Organisation. Kaynes possesses prestigious NADCAP certification, which gives it access to the global A&D market, especially US and

Europe. Kaynes is the first company in the ESDM industry to be NADCAP accredited for aerospace products and among the few Indian companies maintain this accreditation.

Electronics manufacturing in CEA segment

- Modern technology has paved the gateway for the multi-functional devices like the smart watch and the smartphone. Computers are much faster, more portable, and higher-powered than it was ever before. With all of these uprisings, technology has also made our lives easier, better, faster and more fun.
- The advent of IoT and artificial intelligence ("AI") in the consumer appliances segment opens a wide array of possibilities, given the massive size of the market in India.
- Introduction of wide serving automation and robotics in production lines, inspection cycles, maintenance and logistics is becoming a new trend.
- The IoT market in India is expected to continue expanding at a CAGR of 16% from 2021 to reach ₹ 135 billion in 2026, backed by strong connectivity and coverage, rising internet penetration, surge in smart applications adoption, new business models, and government initiatives such as smart city projects.

Electronics manufacturing in telecom sector

- A lot of growth potential exists for telecom electronics products like GPON, IP PBX and Media Gateway as well as Router and Modems. Routers, GPONs, and modems are going to remain key revenue contributors within the Telecom and Networking Products business in the forecast period.
- India plans to roll out state-of-the-art 5G telecom services in 2022. The new technology provides the advantages of massive connectivity and low power consumption and boasts of download speeds and capacity that can enable autonomous vehicles, drones, remotely assisted surgeries, and traffic control.
- 5G connectivity will be used in emerging technologies and technology-enabled markets such as IoT, smart cities, and smart agriculture. 5G, due to its greater speed, would also enable next-generation IoT and machine-to-machine ("M2M") applications such as autonomous vehicles and virtual or augmented reality. The OEMs' requirements in this industry are technical expertise in the manufacturing of large and complex PCBAs and quick ramp-up capabilities
- Syrotech, Netlink, Alcatel Lucent, Bharat FIH, Syrma SGS, Tejas Networks, Speech & Software Technologies, and Alphion India are key telecom and ESDM players.

ESDM Market Break-up by Select Product Segment

Printed Circuit Board Assembly ("PCBA")



The PCBA is the core of an electronic device, which includes Flash Memory, Application Processor, Graphics Processor, other semiconductor-based active and passive sub-components. All these assembly parts are not locally sourced considering a lack of semiconductor foundry and PCB sub-components supplier ecosystem in India. All electronic devices

derive their intelligence and functionality from the PCBA. PCBAs are used in several sectors such as consumer electronics, mobile phones, automotive, and medical. It supports most electronic products and continues to expand into new sectors and applications.

Some of the key drivers of PCBAs include growth in value addition and increasing demand for electronic products globally, requirement for high-speed assembly and miniaturization. It is very important for India to encourage the contract manufacturers and increase their manufacturing operations in India. This is expected to speed up the export of PCBA, position India as the source of the global supply and further strengthen India's hold on the electronic manufacturing.

Electro mechanical components

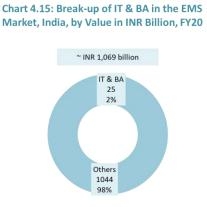
Electro-mechanical components are those that utilise an electrical signal to create a mechanical change. The electronic components market can be largely categorised as follows:

- Passive components capacitors, resistors, wound components and crystals;
- Active components diodes, transistors, ICs and LEDs;
- Electromechanical components PCBs, switches, relays, cables and connectors; and
- Associated components optical discs, magnets, RF tuners, heat-sinks, magnetrons, etc.

Some of the key electro-mechanical component player in India include, Vishay Components India Private Limited, Epcos India Private Limited, Deki Electronics Limited, Globe Capacitors Limited, Keltron Component Complex Limited, Victor Component Systems Private Limited. Kaynes is a major participant in this category since it designs and manufactures its own magnetics and has an in-house magnetics facility with a continuing emphasis on backward integration. It also provides cable harness and assembly.

IT and BA

Government's digitization programs like Digital India will continue to drive this segment. Additionally, rising security concerns (primarily deployment of video surveillance systems), demand from upcoming infrastructures projects as well as growing awareness amongst consumers is driving the Building Automation market in India.



High opportunity segments for ESDM companies especially for Kaynes

Industrial, Consumer electronics and appliances, Automotive, Lighting and Mobile phones are the high opportunity segment for ESDM companies in India. The mobile phone has become the dominating sector in the ESDM industry. Additionally, as India holds a prominent position in the automotive sector, with various OEMs active in the market, ECU have a stronger focus. The growing concern among end-users about vehicle performance and fuel consumption are the primary drivers of ECU growth. The government has classified LED lighting as one of the products with a strategic focus. In the coming years, the biggest applications are expected to be residential, street lighting, and commercial lighting. Kaynes is a pioneer in excellence, with a particular emphasis on new technology. Kaynes with its focus on Smart Metering Technology, Smart Street Lights, Brush Less Direct Current Technology, GaN Technology, Dispensing Technology and IOT solutions with its own sensors for cloud based asset tracking/ monitoring is poised for substantial growth in the ODM space. Their hardware/ solutions are being used increasingly by the OEMs in consumer electronics to make their products SMART and even energy efficient.

COMPETITION OVERVIEW

Company profiles

Kaynes Technology India Ltd

Company Overview

- Kaynes, headquartered in Mysore, is a prominent domestic player in the Electronics System & Design Manufacturing Services, catering to customers worldwide.
- Kaynes is the only company in the world to hold ten global certifications, making it the most certified ESDM Company in the country. It is also one of the biggest companies that have been certified by Global Standards for Social Accountability Standards.



Railways

- Medical
- Medical electronics

- IT
- Aerospace & Defence
- IoT and Others
- Aerospace and Defence Electronics for navigation & sensors, Airborne radio communication systems, Thermal imaging systems and LRUs for power supplies, HH Sonar, Negotiator, etc.
- IoT & Others Bar code scanner, RFIG gateway, Industrial tablet, Industrial HMI, PLC Gateway, Gateway – Asset condition monitoring, AlloT gateway, Differential air pressure, RTD temperature, Liquid pressure, Vibration, Magnetics, Relays, Plastic Moulding, High Complex & High Mix PCBAs, etc.
- Non-automotive PCBAs, IT Tech & Semi-conductor, High end test instruments, IC card readers, BLE modules, Streetlights, Energy meters, Controllers, Harness, Night vision cameras, etc.
- Wearables Wired Headsets, Wireless Headsets, Accessories, TWS, Smart watch, Bluetooth speakers, etc.



Manufacturing Facilities

- Mysore, Karnataka Unit 1 (Railways, Defence and Aerospace, Medical and Industrials)
- Mysore, Karnataka Unit 2 (Railways, Defence and Aerospace, Medical and Industrials)
- Parwanoo, Himachal Pradesh (IT, Telecom, Industrial, Medical and Automotive)
- Selaqui, Uttarakhand (IT, Industrial)
- Bengaluru, Karnataka Unit 1 (Automotive, Medical, IOT, IT and Industrial)
- Bengaluru, Karnataka Unit 2 (Automotive and Industrial)
- Chennai, Tamil Nadu (Automotive, Medical and Industrial)
- Manesar, Haryana (Industrial, Medical and Automotive)

Service Centers

- Kochi, Kerala (Aerospace and Defence)
- Navi Mumbai, Maharashtra (Railway, Aerospace, Defence and Industrial)

Global certifications

- ISO 9001:2015, ISO 14001:2015 & ISO 45001:2018
- IRIS certification Conformity assessment: 2020 and based on ISO/TS 22163:2017
- ANSI ESD S20.20-14
- IEC 61340-5-1:2016
- SA 8000:2014
- IATF 16949
- ISO 13485:2016
- BS EN ISO 9001:2015, EN 9001:2018
- NADCAP

Bharat FIH (formerly Rising Star Mobile India)

Company Overview

• Bharat FIH, the subsidiary of the FIH Mobile Limited, a Foxconn Technology Group Company, is currently India's foremost EMS player (by revenue) in manufacturing and services of handset and the wireless communications.

:	EMS Products Manufactured Mechanical components (metal & plastic) of mobile phones PCBA Assembly of both Smart Phones and the Feature Phones categories		Key Business Segments Mobile phones (Communication devices) Telecom Television
÷	Key Services Offered Design & Engineering New Product Development PCB Assembly Complex machining SMT Final assembly	:	Manufacturing Facilities The company has 3 manufacturing campuses and 12 factories in overall 50+ mobile assembly lines Company's manufacturing operations are spread over three campuses in at Sri City, Andhra Pradesh, at Sriperumbudur and Sungavarchatram with on-going R&D center at IIT Research Centre, Chennai.

Dixon Technologies India Limited

Company Overview

Dixon Technologies India Limited, located in Noida, is an Indian electronics manufacturing services company that was founded in 1993 and has been leading this space in India. Initially, the company began production of colour televisions.

Dixon has now expanded its activities to numerous electronic sub-segments. The company offers design-focused solutions in consumer durables, home appliances, lights, mobile phones, and security systems, as well as repairing and refurbishing services for a wide range of products.

	EMS Products Manufactured	49	Key Business Segments
\sim	LED TVs		Consumer Electronics
•	Washing Machines	•	Home Appliances
•	LED bulbs, LED Drivers	•	Lighting Solution
•	Feature Phone and Smart Phone	•	Mobile Phones
•	CCT and DVR	•	Security surveillance system
•	Micro PCR Analyser and Thermometer	•	Medical Electronics
•	Set-Top-Box	•	Reverse Logistics
(+++)	Key Services Offered	\bigcirc	Manufacturing Facilities
	Product Design		The company operates in ten production
•	Prototyping		facilities in Noida, Dehradun, and Tirupati
•	System Integration		/ Chittoor District
•	Quality & Testing		
	Supply & Logistics		
-			

Amber Enterprises India Limited

Company Overview

• Amber Enterprises India Limited is a prominent solution provider for Air conditioner OEM/ODM Industry in India. It has a dominant presence in RACs complete unit and deals in major RAC components.

EMS Products Manufactured Key Business Segments 4Q × Room Air Conditioners (Window ACs, **Consumer Electronics** Indoor & Outdoor units of split ACs, Home Appliances Inverter Split ACs) Industrial Room Air Conditioner Components (Heat ٠ Automotive exchanger, Electric motor, Copper tubing, Sheet metal components) Non-AC Components (Plastic extrusion, ٠ Vacuum forming, Sheet metal component) Mobile Air Conditioners (Railway, Metro, ٠ Bus, Defence & Telecommunications) Printed Circuit Board Assembly • **Key Services Offered** 0 **Manufacturing Facilities** €Ĵ→ Conceptualize & Design The company has ten manufacturing facilities across seven locations in India-Product Development Rajpura, Jhajjar, Faridabad, Pune, Kala Prototyping • amb, Dehradun and Noida Product Assembly ٠ • Testing Supply Chain ٠

SFO Technologies Private Limited ("SFO")

Company Overview

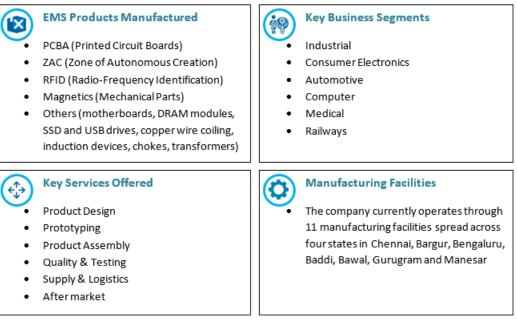
- SFO Technologies, a subsidiary of the NeST Group of Companies, was founded in 1990 and is headquartered in Kochi, Kerala.
- It has evolved from a single manufacturing facility to a diversified corporation with a global footprint and multidomain competence in EMS, ODM, SI, and ADM.



Syrma SGS Technology Limited

Company Overview

• Syrma SGS Technology Limited, founded in 1978 by industry pioneers (Tandon family), is located in San Jose (California), and Chennai (India), developing quality technology products.



Elin Electronics Limited

Company Overview

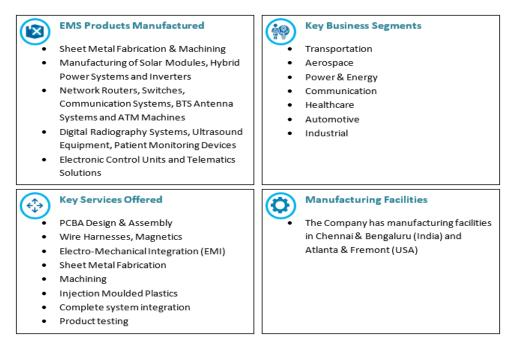
- Elin Electronics Limited, founded in 1969 in Delhi/NCR, is the flagship company of the Elin Group.
- Initially, the company produced switches, relays, and cables for Philips. Later, as a backward integration, the company started producing motors and audio heads.



Avalon Technologies Private Limited

Company Overview

Avalon Technologies Private Limited, a division of Sienna Group, has been a preferred vendor for large global MNCs operating in a wide range of industries.



VVDN Technologies Private Limited ("VVDN")

Company Overview

• VVDN's India headquarters' is located in the Global Innovation Park in Manesar, Gurugram, India, while its North America HQ is in San Jose, California, USA.

	EMS Products Manufactured	(i@)	Key Business Segments
	PCB Assembly 5G NR Products Cloud network management system Industrial IoT, E-mobility, Hearable & Wearables Smart Medical Power & Utilities		Communications (5G, Networking & Wi- Fi, VISION, IoT, Clouds & apps)
•	Key Services Offered Embedded Product Design and Manufacturing Hardware Design, Software Design, Mechanical Design, QA & Testing, Prototyping and Manufacturing	Ô	Manufacturing Facilities VVDN has five manufacturing centers located in Gurugram and ten design centers

Sanmina-SCI Technology India Private Limited ("Sanmina")

Company Overview

• Sanmina was founded in 1980 and is located in San Jose, California (USA); the company entered the Indian market in early 2000 with its head office in Chennai.

	EMS Products Manufactured	(† ®)	Key Business Segments
· ·	PCB Circuit Boards & Assembly	· ·	Communications networks
•	SMT capability	•	Computing and storage
•	Medical devices	•	Healthcare
•	RF products & enclosures	•	Defense and Aerospace
•	LED Lighting	•	Industrial
•	Cables	•	Automotive
		•	Clean technology sectors
$(\uparrow \downarrow)$	Key Services Offered		Manufacturing Facilities
—	Design & Engineering	—	The company has global operations in 21
•	Prototyping		countries.
•	Test Services	•	In India, Sanmina has a complete end-to-
•	New Product Development		end design service and a high-tech
•	Systems Manufacturing		manufacturing facility located in Chennai
•	Global Services and Logistics		
•	PCB Assembly		
•	SMT		

Comparative Analysis of Leading ESDM Companies in India

Comparison of Presence of key ESDM Companies in the Application Segments, India, Fiscal 2022

Name of the ESDM Company	Mobile Phones	CEA*	Automotive	Industrial	Telecom	A&D**	ΙΤ	Medical	Railway	Others"
Kaynes Technology India Ltd		0	0	0	0	0	0	0	0	0
Bharat FIH Ltd	0	0	0		0	0	0			0
Dixon Technologies India Ltd	0	0						0		0
Amber Enterprises India Ltd		0							0	0
SFO Technologies Pvt Ltd			0	0	0	0				0
Elin Electronics Ltd		0								0
Avalon Technologies Pvt Ltd			0	0	0	0		0	0	0
Syrma SGS Technology Ltd		0	0	0	0			0		0
VVDN Technologies Pvt Ltd			0	0	0		0			0
Sanmina-SCI Technology India Pvt Ltd			0	0	0	0	0	0		0

*CEA – Consumer electronics and appliances; **A&D – Aerospace & Defence *Others include: Energy, Power, Lighting, etc.; #*IoT is a part of CEA segment Source: Company websites; Frost & Sullivan Analysis

	Reven	ue (INR m	illion)	EBIDT	A (INR mill	ion)	E	BIDTA (%)	
Name of the ESDM Company	FY20	FY21	FY22	FY20	FY21	FY22	FY20	FY21	FY22
Kaynes Technology India Ltd "	3,682.4	4,206.3	7,062.5	413.3	408.9	936.7	11.2%	9.7%	13.3%
Bharat FIH Ltd	2,66,355.6	1,58,548.6	1,81,492.0	6,932.8	3,869.3	4,927.8	2.6%	2.4%	2.7%
Dixon Technologies India Ltd *	44,001.2	64,481.7	1,06,970.8	2,230.6	2,865.9	3,791.1	5.1%	4.4%	3.5%
Amber Enterprises India Ltd *	39,627.9	30,305.2	42,064.0	3,092.7	2,202.9	2,753.8	7.8%	7.3%	6.5%
SFO Technologies Pvt Ltd	17,889.7	16,593.4	NA	1,578.8	1,562.8	NA	8.8%	9.4%	NA
Elin Electronics Ltd	7,855.8	8,623.8	10,937.5	554.6	664.8	790.2	7.1%	7.7%	7.2%
Avalon Technologies Pvt Ltd	6,418.7	6,904.7	8,407.2	644.8	661.4	975.5	10.0%	9.6%	11.6%
Syrma SGS Technology Ltd	8,656.5	8,874.0	12,666.5	1,365.6	999.1	1,259.8	15.8%	11.3%	9.9%
VVDN Technologies Pvt Ltd	3,090.9	6,659.9	NA	197.1	787.3	NA	-6.4%	11.8%	NA
Sanmina-SCI Technology India Pvt Ltd	861.5	908.5	834.2	226.9	289.1	207.7	26.3%	31.8%	24.9%

Comparative Analysis – Revenue, EBIDTA and EBIDTA %, India, Fiscal 2020 to Fiscal 2022

Source: Annual Reports of Companies published in RoC, MCA; Frost & Sullivan Analysis

* Listed companies

NA - Required data not available in Annual Report

[#] Financial information of Kaynes Technology India Limited have been obtained from Restated Consolidated Financial Statements for Fiscal 2020 to Fiscal 2022.

EBIDTA = Profit before exceptional items and tax + Finance cost + Depreciation & Amortisation - Other income

EBIDTA [Formula considered for Kaynes Technology India Limited] = Profit before exceptional items and tax + Finance cost + Depreciation ammortisation - Finance Income - Other Income

	PAT	(INR millio	n)	-	PAT (%)		Export Sales (%)		
Name of the ESDM Company	FY20	FY21	FY22	FY20	FY21	FY22	FY20	FY21	FY22
Kaynes Technology India Ltd *	93.6	97.3	416.8	2.5%	2.3%	5.9%	20.5%	25.6%	20.0%
Bharat FIH Ltd	3,897.1	1,619.2	1,950.6	1.5%	1.0%	1.1%	0.0%	0.0%	0.0%
Dixon Technologies India Ltd *	1,205.0	1,597.9	1,903.3	2.7%	2.5%	1.8%	0.1%	0.1%	0.1%
Amber Enterprises India Ltd *	1,641.4	832.8	1,113.2	4.1%	2.7%	2.6%	0.9%	0.7%	0.8%
SFO Technologies Pvt Ltd	758.0	373.4	NA	4.2%	2.3%	NA	41.1%	38.3%	NA
Elin Electronics Ltd	274.9	348.6	391.8	3.5%	4.0%	3.6%	1.0%	0.8%	0.3%
Avalon Technologies Pvt Ltd	123.3	230.8	681.6	1.9%	3.3%	8.1%	39.7%	44.1%	39.9%
Syrma SGS Technology Ltd	915.0	655.4	764.6	10.6%	7.4%	6.0%	57.6%	53.3%	43.6%
VVDN Technologies Pvt Ltd	-166.5	433.4	NA	-5.4%	6.5%	NA	54.3%	35.1%	NA
Sanmina-SCI Technology India Pvt Ltd	178.9	201.2	148.3	20.8%	22.2%	17.8%	16.9%	84.0%	80.9%

Comparative Analysis – PAT, PAT% and Export Sales, India, Fiscal 2020 to Fiscal 2022

NA - Required data not available in Annual Report

Source: Annual Reports of Companies published in RoC, MCA; Frost & Sullivan Analysis

* Listed companies

* Financial information of Kaynes Technology India Limited have been obtained from Restated Consolidated Financial Statements for Fiscal 2020 to Fiscal 2022.

Comparative Analysis – Assets, Debt and RoCE, India, Fiscal 2020 to Fiscal 2022

	Asset	s (INR mill	ion)	Debt	(INR milli	on)		RoCE (%)	
Name of the ESDM Company	FY20	FY21	FY22	FY20	FY21	FY22	FY20	FY21	FY22
Kaynes Technology India Ltd *	3,781.2	4,193.7	6,224.2	1,438.3	1,394.7	1,695.5	14.4%	13.5%	24.4%
Bharat FIH Ltd	86,231.5	87,120.9	97,073.7	•	8		18.8%	7.8%	9.1%
Dixon Technologies India Ltd *	16,972.2	28,456.5	42,771.7	828.2	1,560.9	4,579.9	30.7%	27.4%	20.5%
Amber Enterprises India Ltd *	29,008.1	35,865.5	49,124.6	3,205.1	3,494.8	10,318.3	15.2%	8.0%	7.0%
SFO Technologies Pvt Ltd	14,832.3	15,325.3	NA	3,284.1	3,387.5	NA	14.1%	13.5%	NA
Elin Electronics Ltd	3,876.3	5,083.1	5,326.6	698.9	1,137.7	1,023.3	15.7%	15.2%	16.2%
Avalon Technologies Pvt Ltd	4,496.5	5,124.8	5,879.6	2,484.8	2,953.3	2,940.5	23.9%	17.3%	23.9%
Syrma SGS Technology Ltd	8,259.0	9,067.5	11,542.1	1,134.1	925.0	1,942.4	23.1%	14.8%	15.3%
VVDN Technologies Pvt Ltd	4,017.8	6,081.2	NA	2,230.1	2,185.7	NA	-5.9%	19.8%	NA
Sanmina-SCI Technology India Pvt Ltd	1,890.3	2,122.6	2,399.4	() a	- 23	<u>م</u> ،	13.6%	13.8%	9.2%

* Listed companies

* Financial information of Kaynes Technology India Limited have been obtained from Restated Consolidated Financial Statements for Fiscal 2020 to Fiscal 2022.

Debt = Long term borrowing (or Non-current borrowing) + Short term borrowing (or Current borrowing)

RoCE (Return on Capital Employed) = EBIT / Total capital employed

* EBIT (Earnings before interest & tax) = Profit before exceptional items and tax + Finance cost

* Total capital employed = (Non-current borrowings + Current borrowings + Total equity)

RocE (Return on Capital Employed) [Forumula considered for Kaynes Technology India Limited] = EBIT / Capital Employed * EBIT = Restated Profit before Tax + Finance cost

* Capital Employed = Tangible net worth + non-current borrowings + current borrowings.

* Tangible Net worth = Total Assets - Total Non current liabilities (except Non current lease liabilities and deferred tax liabilities) -Total current liabilities(except Current lease liabilities) - Intangible Assets - Intangible Assets under development - Right of Use Assets - Goodwill

Comparative Analysis - RoE, RoA, NAV, India, Fiscal 2020 to Fiscal 2022

		RoE (%)			RoA (%)		NAV (INR)		
Name of the EMS Company	FY20	FY21	FY22	FY20	FY21	FY22	FY20	FY21	FY22
Kaynes Technology India Ltd [#]	10.5%	8.1%	24.5%	2.5%	2.3%	6.7%	23.5	29.6	43.1
Bharat FIH Ltd	14.6%	5.7%	6.4%	4.5%	1.9%	2.0%	11.1	11.9	12.7
Dixon Technologies India Ltd *	22.3%	21.7%	19.1%	7.1%	5.6%	4.4%	92.3	126.8	169.3
Amber Enterprises India Ltd *	14.0%	5.1%	6.3%	5.7%	2.3%	2.3%	369.9	501.9	526.2
SFO Technologies Pvt Ltd	13.4%	6.2%	NA	5.1%	2.4%	NA	6,204.4	6,612.0	NA
Elin Electronics Ltd	13.3%	14.5%	13.9%	7.1%	6.9%	7.4%	334.6	385.3	74.2
Avalon Technologies Pvt Ltd	23.2%	26.9%	46.5%	2.7%	4.5%	11.6%	0.7	5.3	15.6
Syrma SGS Technology Ltd	21.6%	12.8%	12.6%	11.1%	7.2%	6. 6 %	33.3	39.4	51.2
VVDN Technologies Pvt Ltd	-23.0%	36.9%	NA	-4.1%	7.1%	NA	73.7	119.4	NA
Sanmina-SCI Technology India Pvt Ltd	10.4%	10.4%	7.1%	9.5%	9.5%	6.2%	20.1	22.5	24.3

NA – Required data not available in Annual Report

Source: Annual Reports of Companies published in RoC, MCA; Frost & Sullivan Analysis

* Financial information of Kaynes Technology India Limited have been obtained from Restated Consolidated Financial Statements for Fiscal 2019 to Fiscal 2022;

RoE (*Return on Equity*) = (*Profit attributable to owners of the company*) / (*Total equity excluding non-controlling interest and capital reserve*)

* Profit attributable to owners of the company = Profit after tax - Profit attributable to non-controlling interest

* Total equity excluding non-controlling interest and capital reserve = Total equity - non-controlling interest - capital reserve

RoE (Return on Equity) [Formula considered for Kaynes Technology India Limited] = Profit attributable to owners of the co. / Average net worth

* Profit attributable to owners of the co = PAT - Profit attributable to Non controlling interestNet Worth = The aggregate value of the paid-up share capital and all reserves created out of the profits + securities premium account + debit or credit balance of profit and loss account - aggregate value of the accumulated losses - deferred expenditure - miscellaneous expenditure not written off - revaluation reserve - write-back of depreciation and amalgamation - debenture redemption reserve - foreign currency translation reserve.

RoA (Return on Assets) = Profit after tax / Total assets

NAV (Net Asset Value) = Total equity / Weighted average number of equity shares outstanding

NAV (*Net Asset Value*) [*Formula considered for Kaynes Technology India Limited*] = *Restated net worth attributable to owners of the co. / No. of shares outstanding (after considering conversion of CCPS)*

^{*} Listed companies

Net Worth = The aggregate value of the paid-up share capital and all reserves created out of the profits + securities premium account + debit or credit balance of profit and loss account - aggregate value of the accumulated losses - deferred expenditure - miscellaneous expenditure not written off - revaluation reserve - write-back of depreciation and amalgamation - debenture redemption reserve - foreign currency translation reserve

-	Deb	t to Equity Ratio			ed Assets Nover Ratio		Inven	tory Turno Ratio	ver
Name of the EMS Company	FY20	FY21	FY22	FY20	FY21	FY22	FY20	FY21	FY22
Kaynes Technology India Ltd #	1.50	1.02	0.84	4.02	3.68	4.79	2.7	2.7	3.6
Bharat FIH Ltd			-	33.9	20.8	28.7	10.1	6.8	7.4
Dixon Technologies India Ltd *	0.18	0.24	0.53	13.7	13.5	13.7	9.7	10.4	11.3
Amber Enterprises India Ltd *	0.30	0.25	0.60	5.3	3.8	3.6	6.5	4.4	5.4
SFO Technologies Pvt Ltd	0.61	0.58	NA	8.5	7.0	NA	3.9	3.7	NA
Elin Electronics Ltd	0.33	0.46	0.36	5.1	5.4	5.8	9.7	8.8	9.3
Avalon Technologies Pvt Ltd	53.53	18.66	5.10	8.8	8.4	9.3	4.2	4.6	4.4
Syrma SGS Technology Ltd	0.29	0.18	0.35	4.3	4.5	4.7	6.1	5.5	5.4
VVDN Technologies Pvt Ltd	2.80	2.30	NA	6.0	3.7	NA	10.6	7.8	NA
Sanmina-SCI Technology India Pvt Ltd		s#s	-	4.0	4.6	4.5			

Comparative Analysis – Debt to equity ratio, fixed asset turnover ratio, inventory turnover ratio, India, Fiscal 2020 to Fiscal 2022

NA – Required data not available in Annual Report Source: Annual Reports of Companies published in RoC, MCA; Frost & Sullivan Analysis

* Listed companies

* Financial information of Kaynes Technology India Limited have been obtained from Restated Consolidated Financial Statements for Fiscal 2020 to Fiscal 2022.

Debt to Equity ratio = (Long term borrowing (or) Non-current borrowing + Short term borrowing (or) Current borrowing) / Average equity

* Average equity = (Total equity of current year + Total equity of previous year) / 2

Debt to Equity ratio [Formula considered for Kaynes Technology India Limited] = Debt / Equity attributable to owners of the co. * Debt = Long term borrowing (or) Non-current borrowing + Short term borrowing (or) Current borrowing * Equity attributable to owners of the co. = Total Equity excluding NCI - Non Free reserves (debenture redemption reserve & foreign currency translation reserve)

Fixed Assets Turnover Ratio = Total income* / Property, plant & equipment (Net block) + Capital work in progress *Total income = Revenue from Operations + Other income

Fixed Assets Turnover Ratio [Formula considered for Kaynes Technology India Limited] = *Revenue from operations / Property, plant & equipment*

Inventory Turnover Ratio = Revenue from operations / Average inventory

Comparative Analysis – Recieavbles turnover ratio and payables turnover ratio, India, Fiscal 2020 to Fiscal 2022

	Receivables Turnover ratio			Payat	er	
Name of the EMS Company	FY20	FY21	FY22	FY20	FY21	FY22
Kaynes Technology India Ltd *	3.4	3.9	4.4	3.0	3.2	4.3
Bharat FIH Ltd	7.2	4.3	4.2	4.7	3.0	3.0
Dixon Technologies India Ltd *	8.5	8.0	8.7	4.7	3.8	4.6
Amber Enterprises India Ltd *	4.8	3.2	3.5	3.6	2.3	2.5
SFO Technologies Pvt Ltd	5.1	4.7	NA	4.2	4.4	NA
Elin Electronics Ltd	6.9	6.3	6.1	11.5	8.3	11.0
Avalon Technologies Pvt Ltd	4.3	4.7	4.7	4.8	5.5	7.2
Syrma SGS Technology Ltd	4.8	4.6	5.3	5.1	4.8	5.3
VVDN Technologies Pvt Ltd	5.0	6.9	NA	8.9	6.8	NA
Sanmina-SCI Technology India Pvt Ltd	1.0	1.0	1.4	18.0	16.7	17.5

NA – Required data not available in Annual Report Source: Annual Reports of Companies published in RoC, * Listed companies MCA; Frost & Sullivan Analysis

* Financial information of Kaynes Technology India Limited have been obtained from Restated Consolidated Financial Statements for Fiscal 2020 to Fiscal 2022.

Receivables Turnover ratio = Revenue from Operations / Average Trade Receivables

* Average Trade Receivables = (Trade payables of current year + trade payables of previous year) / 2

Payables Turnover ratio = Credit Purchases of Raw material/Average Trade Payables *Average Trade Payables = (Trade payables of current year + trade payables of previous year)/2

Payables Turnover ratio [Formula considered for Kaynes Technology India Limited] = Total Credit purchases / Average Trade Payables

* Average Trade Payables = (Trade payables of current year + trade payables of previous year) / 2

Payables Turnover ratio [Formula considered for Sanmina SCI Technology India Private Limited] = Total Income / Average Trade Payables

* Average Trade Payables = (Trade payables of current year + trade payables of previous year) / 2

FUTURE OPPORTUNITIES IN THE ESDM MARKETS

Summation of Opportunities from Select Business Segments

INDUSTRY	MARKET DYNAMICS	ESDM ADDRESSABLE MA (INR BILLION)		
INDUSIKI	WARKET DTIVAWICS	FY21	FY26E	CAGR (%
Telecom and Networking products	 India is one of the largest exporter of telecom equipment and this trend expected to increase Increased outsourcing to companies with design, logistics and after sales support services 	42	118	23%
Electric Mobility	 Electric mobility is in a growth phase and India is equally competing with the global leaders The Indian government's strict measures in response to rising levels of vehicular emissions will boost demand for electric vehicles. 	4	23	43%
Medical Electronics	 Rapid growth and demand in the remote diagnostics, cardiovascular, neurology and other medical products The huge gap between demand and supply of medical devices in India creates a huge opportunity for manufacturers. 	15	90	43%
loT and Embedded Systems	 India's IoT ecosystem is likely to flourish, opening up new revenue sources for IoT providers The rapid expansion of the IOT market is driven by increased customer demands, cloud computing, and analytics 	65	311	37%
Strategic Electronics (Aerospace)	 Despite only 2% of the global space industry, India has one of the world's most successful and cost-effective space programmes New policy initiatives have allowed private firms and start-ups to establish and operate 	15	93	44%
Green Energy (LED Lighting)	 Regulations on energy efficiency, widespread manufacturing, and reduced prices of LED light have propelled India's LED lighting market Proliferation of IoT devices has further paved way for the growth of the smart LED lighting market 	30	109	29%
Wearables	 India is currently world's third largest wearable market Gaining popularity due to features such as internet connectivity and data exchange between a network and a device 	4	36	53%
Smart meters	 India ranks third in global electricity production. India's utility sector is changing with advanced metering solutions. Government initiatives on energy saving, smart cities, and modernization of electricity grid are expected to drive the industry. 	10	21	17%

Note: E refers to Estimate

Source: Frost & Sullivan Analysis

OUR BUSINESS

Some of the information in this section, including information with respect to our plans and strategies, contain forward-looking statements that involve risks and uncertainties. You should read "Forward-Looking Statements" on page 20 for a discussion of the risks and uncertainties related to those statements and also "Risk Factors", "Financial Information" and "Management's Discussion and Analysis of Financial Condition and Results of Operations" on pages 37, 280 and 356, respectively, for a discussion of certain factors that may affect our business, financial condition or results of operations. Our actual results may differ materially from those expressed in or implied by these forward-looking statements.

Unless otherwise indicated or the context otherwise requires, in this section, references to "the Company" or "our Company" are to Kaynes Technology India Limited on a standalone basis, and references to "the Group", "we", "us", "our", are to Kaynes Technology India Limited on a consolidated basis.

Unless otherwise indicated, industry and market data used in this section has been derived from industry publications, in particular, the report titled "Assessment of Electronics System Design & Manufacturing, Skill Development (ESDM) In India" dated October 21, 2022 (the "F&S Report"), prepared and issued by Frost & Sullivan (India) Private Limited appointed on November 16, 2021, and exclusively commissioned by and paid for by us in connection with the Offer. A copy of the F&S Report is available on the website of our Company at https://kaynestechnology.co.in/investors. There are no parts, data or information (which may be relevant for the proposed issue), that has been left out or changed in any manner. Unless otherwise indicated, financial, operational, industry and other related information derived from the F&S Report and included herein with respect to any particular year refers to such information for the relevant calendar year. For more information, see "Risk Factors – Industry information included in this Red Herring Prospectus has been derived from an industry report prepared by Frost & Sullivan (India) Private Limited exclusively commissioned and paid for by us for such purpose." on page 55. Also see, "Certain Conventions, Presentation of Financial, Industry and Market Data and Currency of Presentation – Industry and Market Data" on page 18.

OVERVIEW

We are an end-to-end and IoT solutions enabled integrated electronics manufacturing player, having capabilities across the entire spectrum of electronics system design and manufacturing ("**ESDM**") services. We have experience in providing conceptual design, process engineering, integrated manufacturing and life-cycle support for major players in the automotive, industrial, aerospace and defence, outer-space, nuclear, medical, railways, Internet of Things ("**IoT**"), Information Technology ("**IT**") and other segments.

Our business is classified based on the stage of services that we provide to our customers. We classify our operations under the following business verticals:

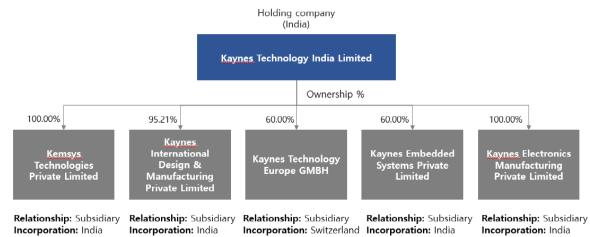
OEM – Turnkey Solutions – Box Build ("OEM – Box Build"): We undertake "Build To Print" or "Build to Specifications" of complex box builds, sub-systems and products across various industry verticals.

OEM – Turnkey Solutions – Printed Circuit Board Assemblies ("PCBAs") ("OEM – Turnkey Solutions"): We undertake turnkey electronics manufacturing services of PCBAs, cable harness, magnetics and plastics ranging from prototyping to product realization including mass manufacturing.

ODM: We offer ODM services in smart metering technology, smart street lighting, brush less DC ("**BLDC**") technology, inverter technology, gallium nitride based charging technology and providing IoT solutions for making smart consumer appliances or devices IoT connected.

Product Engineering and IoT Solutions: We offer conceptual design and product engineering services in industrial and consumer segments. Our services include PCB cladding or electrical schematics to embedded design and submitting proof of concept to prototyping. We also offer connected product engineering and solutions. We have a portfolio of hardware, software accelerators and proprietary sensors along with cloud platform based service and solution offerings in asset tracking, remote device management and smart product development. Our digital engineering offerings leverage latest technologies including IoT, big data, machine learning, cloud and media to improve customers' efficiency. We also provide end-to-end IoT and cloud enablement solutions and offer IoT data and analytics platform and vertical IoT solutions.

Our Organisational Structure:



The below table shows details of operations of our Subsidiaries and the revenue from operations generated by such Subsidiaries for the periods indicated:

Name of the	Operations	Rev	enue from op	erations (₹ mi	illion)
Subsidiary		Fiscal 2020	Fiscal 2021	Fiscal 2022	For the three months ended June 30, 2022
Kemsys Technologies Private Limited	It provides IOT solutions such as sensors and IO, edge processing, connectivity and monitoring solutions through device engineering, digital engineering, manufacturing and firmware engineering.	68.53	43.43	48.23	6.10
Kaynes International Design & Manufacturing Private Limited	It is involved in end-to-end procurement, assembly, manufacturing and testing of HVAC controllers.	112.66	317.63	334.98	69.57
Kaynes Technology Europe GMBH	It is engaged in consultancy and sales of manufacturing services and related technical services for the electronic manufacturing services industry.	8.98	16.01	15.37	3.97
Kaynes Embedded Systems Private Limited	Currently there are no business operations. However, it was incorporated for dealing in embedded computer software technology allied equipment including for computer aided design, manufacturing and telecommunications and to install or hire computer and allied equipment and to run and conduct bureau of computer service and in particular develop, design, programme, conduct feasibility studies and act as advisors in matters relating to management, marketing, and manufacturing	_	-	_	_

Kaynes Electronics	Our Company intends to set up a	-	-	-	-
Manufacturing	new facility at Chamarajanagar,				
Private Limited	Karnataka under this Subsidiary				
	as disclosed in the section				
	"Objects of the Offer".				

The table below shows our revenue from operations across various service segments for the periods indicated:

Services			Fi	scal			Three months	s ended June
	2	020	20)21	20)22	30, 2	022
	Amount (₹ million)	Percentage of Revenue from	Amount (₹ million)	Percentage of Revenue from	Amount (₹ million)	Percentage of Revenue from	Amount (₹ million)	Percentage of Revenue from
	iiiiiiiiiii)	Operations		Operations		Operations		Operations
		(%)		(%)		(%)		(%)
OEM –	942.07	25.58%	1,276.25	30.34%	1,988.21	28.15%	468.68	23.52%
Turnkey								
Solutions – Box Build								
OEM –	2,290.02	62.19%	2,509.07	59.65%	4,436.19	62.81%	1,326.96	66.59%
Turnkey								
Solutions –								
Printed Circuit								
Board								
Assemblies								
ODM	76.18	2.07%	184.21	4.38%	278.04	3.94%	98.99	4.97%
Product	374.11	10.16%	236.74	5.63%	360.06	5.10%	98.03	4.92%
Engineering								
and IoT								
solutions								
Total	3,682.38	100.00%	4,206.27	100.00%	7,062.49	100.00%	1,992.67	100.00%

We operate eight strategically located manufacturing facilities across India in the states of Karnataka, Haryana, Himachal Pradesh, Tamil Nadu, and Uttarakhand. Our facilities are located in proximity to our customers, allowing us to service their requirements efficiently and cost-effectively. Certain of our manufacturing facilities are approved under the Electronics Hardware Technology Park Scheme of Software Technology Park of India, Bengaluru and 100% Export Oriented Unit Scheme of Madras Export Processing Zone, Chennai, Tamilnadu that offer incentives similar to a special economic zone. As of June 30, 2022, we had a combined capacity to assemble over 1,500 million (on an annualized basis) components for the period and have an exclusive line for 'Green Manufacturing' that is compliant with Directive 2002/95/EC Restriction of Hazardous Substances ("**RoHS**"). As of June 30, 2022, our manufacturing infrastructure also includes one design facility and two service centres.

We lay significant emphasis on research and development. This has enabled us to address our consumers' diverse needs, enhance existing products with emerging technologies, introduce new and innovative products in the market, enhance existing products with emerging technologies, and optimize costs across our products through value analysis and value engineering. We have a dedicated research and development facility located within our facility at Mysuru, Karnataka – Unit - I. Our research and development efforts are focused on development of new products and improvement of the quality of our existing products; and driving the design and engineering capabilities and original design manufacturing capabilities. As of June 30, 2022, our research and development team comprised 19 employees, including engineers, designers and other workers.

Over the years, we have focused on creating robust manufacturing systems and processes that comply with health and safety, as well as environmental and social and governance requirements. Our operations comply with global standards and our facilities have 10 global accreditations, making us the most certified ESDM company in India (*Source: F&S Report*). We are an ISO 9001/14001/45001 BVCI certified company. Our facilities are approved by global product certification agencies including Underwriters Laboratories, Canadian Standards Association and TUV Rhineland. In addition, we have separate vertical specific certifications including EN/AS 9100 for defence and aerospace products, International Railway Industry Standard ("**IRIS**") (ISO/TS 22613) for railway signalling, IATF 16949 for automotive, and ISO:13485 for medical systems. We are the first company in the ESDM industry to be National Aerospace and Defense Contractors Accreditation Program ("**NADCAP**") accredited for aerospace products and are among the few Indian companies to maintain this accreditation (*Source: F&S Report*).

We have long-term relationships with a large customer base diversified across verticals and geographies. In the three months ended June 30, 2022, we served 229 customers in 21 countries globally and multiple industry verticals such as automotive, aerospace and defence, industrial, railways, medical and IT / ITES. Of the customers contributing 80.00% of our revenue from operations in the three months ended June 30, 2022, 37.50% of our customers (by value) have been associated with us for over seven years and accounted for 31.45%, 33.95%, 30.17% and 27.66%, respectively, of our revenue from operations in Fiscal 2020, 2021 and 2022, and the three months ended June 30, 2022. We collaborate with our customers through the entire product life-cycle and after-sales and end-of-life services including assisting with concept creation, product development, prototyping, testing and mass manufacturing. This results in customers shortening their product development and time-to-market cycles. We are well positioned to increase the number of different products that we manufacture for them, increase the volume of our shipments to them of each particular product and expand our coverage to other areas where they require similar solutions.

We are led by experienced Promoters with significant experience in the ESDM industry. Our Promoter and Managing Director, Ramesh Kunhikannan, started Kaynes Technology as a sole proprietorship in 1989. Ramesh Kunhikannan is a technocrat and has over 33 years of experience in the electronic manufacturing services industry. Savitha Ramesh, our Promoter and Whole-time Director has been associated with our Company since 1996 and is responsible for the overall implementation of process and control across our operations. Under their leadership we have been able to expand our operations and have established a significant presence in India. We also have a qualified and experienced Key Managerial Personnel that has demonstrated its ability to anticipate and capitalize on changing market trends, manage and grow our operations and leverage and deepen customer relationships.

The following table sets forth certain information relating to certain key financial performance metrics as of the dates and for the periods indicated:

Particulars	As of ar	nd for the year ended M	arch 31,	As of and for the three months ended June 30,
	2020	2021	2022	2022
	(₹ 1	nillion, except percenta	ges)	
Revenue from Operations	3,682.38	4,206.27	7,062.49	1,992.67
Gross Margins ⁽¹⁾	34.37%	31.98%	30.70%	29.48%
EBITDA ⁽²⁾	413.33	408.91	936.71	245.66
EBITDA Margin ⁽³⁾	11.22%	9.72%	13.26%	12.33%
Restated Profit After Tax	93.55	97.33	416.75	100.46
Restated Profit After Tax	2.54%	2.31%	5.90%	5.04%
Margin ⁽⁴⁾				
Return on Equity (" ROE ") ⁽⁵⁾	10.51%	8.08%	24.50%	4.78%*
Return on Capital Employed (" ROCE ") ⁽⁶⁾	14.42%	13.47%	24.44%	5.54%*
Net Worth ⁽⁷⁾	957.58	1,365.10	2,018.18	2,120.03
Asset Turnover Ratio ⁽⁸⁾	4.02	3.68	4.79	1.34*
Net Working Capital Days ⁽⁹⁾	121	117	98	122#
Debt to Equity Ratio ⁽¹⁰⁾	1.50	1.02	0.84	0.88
Inventory Turnover Ratio ⁽¹¹⁾	2.70	2.67	3.62	3.10

Notes:

* Not annualized

Annualised

(1) Gross margin is calculated as revenue from operations less cost of materials consumed and changes in inventories of finished goods and traded goods divided by revenue from operations.

(2) EBITDA is calculated as profit before tax plus depreciation and amortization expense plus finance cost less finance income and other income.

(3) EBITDA margin is calculated as EBITDA divided by revenue from operations.
 (4) Restated Profit After Tax Margin is calculated as restated profit after tax divided by revenue

(4) Restated Profit After Tax Margin is calculated as restated profit after tax divided by revenue from operations.
 (5) BOE is calculated as restated profit ((loss) of minorin interest divided by guarantee)

⁽⁵⁾ ROE is calculated as restated profit after tax less share of profit / (loss) of minority interest divided by average Net Worth. Average Net Worth is calculated as average of Net Worth as of the first day of the relevant period and as of the last day of the relevant period.
 ⁽⁶⁾ ROCE is calculated as EBIT divided by canital amplayed EBIT is calculated as restated profit before tax plus finance part. Total amplayed EBIT is calculated as restated profit before tax plus finance part.

⁽⁶⁾ ROCE is calculated as EBIT divided by capital employed. EBIT is calculated as restated profit before tax plus finance cost. Total capital employed is calculated as tangible net worth plus non-current borrowings plus current borrowings. Tangible net worth is calculated as total assets less total non-current liabilities (except non-current lease liabilities and deferred tax liabilities), total current liabilities (except current lease liabilities), intangible assets, intangible assets under development, goodwill and right of use asset.

(7) Net Worth is the aggregate value of the paid-up share capital and all reserves created out of the profits, securities premium account and debit or credit balance of profit and loss account, after deducting the aggregate value of the accumulated losses, deferred expenditure and miscellaneous expenditure not written off, as per the restated balance sheet, but does not include reserves created out of revaluation of assets, write-back of depreciation and amalgamation, debenture redemption reserve and foreign currency translation reserve.

⁽⁸⁾ Asset Turnover Ratio is calculated as revenue from operations divided by gross block of assets.

(9) Net Working Capital Days is calculated as average inventory days plus average receivable days less average payable days.
(10) Debt to Equip Pations calculated as total debt divided by Net Worth Total debt is calculated as non-current horizontal payable days.

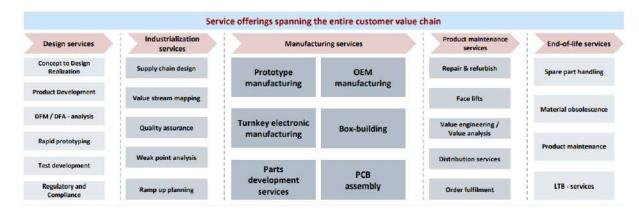
(10) Debt to Equity Ratio is calculated as total debt divided by Net Worth. Total debt is calculated as non-current borrowings plus current borrowings.

STRENGTHS

The following competitive strengths have contributed to and will continue to drive our business growth:

Internet of Things ("IoT") solutions enabled integrated electronics manufacturing player with end-to-end capabilities across the Electronics System Design and Manufacturing spectrum

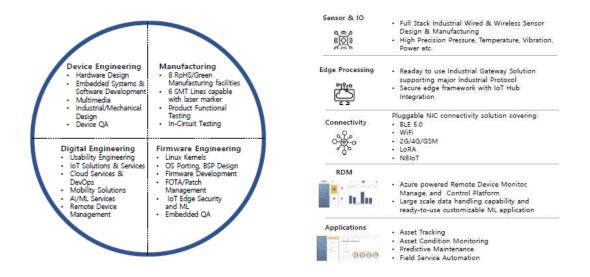
We are an end-to-end and IoT solutions enabled integrated electronics manufacturing player, having capabilities across the spectrum of ESDM services (*Source: F&S Report*). We are engaged in concept co-creation with our customers followed by product realization and life-cycle support.



We also provide various value-added services such as obsolescence management, warehousing support, value engineering and value analysis, last time buy services that include purchase of electronic components that are either being discontinued or have been discontinued in larger quantities than immediately required for manufacturing continuity, regulatory and compliance and DFM / DFA analysis. Our ODM capabilities include hardware, software and firmware design, mechanical design, product integration and testing, amongst others. We have also evolved to offer customers in-house developed IoT technology consisting of hardware, software, and firmware design and tools which accelerate time-to-market and de-risk our customer's product development lifecycle. We have developed designs for miniaturized Bluetooth modules, smart lighting with embedded Bluetooth, ceiling fans and remotes with embedded Bluetooth, various industrial sensors, wireless gateways with Bluetooth, Wi-Fi and 4G, streetlight controller working on wireless area network ("WAN") technology, smart meters compliance 4G WAN and connected vending machines.

We possess the ability to manufacture complex products through innovative engineering across various industry verticals. We offer optimised product realization solutions to customers in flexible volumes and higher complexity products across industry verticals (*Source: F&S Report*). We also provide integrated manufacturing that include manufacturing plastics, wiring and cable harnesses, magnetics, PCB assemblies and box builds. In addition, we also implement testing solutions. Our technology infrastructure complements our in-house testing capabilities to ensure quality products.

We operate our canvas-to-cloud industrial internet of things ("**HoT**") solutions through our Subsidiary, Kemsys. Our value proposition is to assist OEMs to transform their legacy products into smart systems by incorporating combination of sensors, micro-processors, software, and connectivity technologies in multiple ways. We differentiate our self by providing in-house developed IoT IPs and tools which accelerate time to market and de-risk our customer's product development lifecycle. As of June 30, 2022, we have a dedicated facility with a team of 49 engineers and employees who possess indepth technical knowledge and expertise in assisting customers of our Subsidiary, Kemsys, in their solutions. We have portfolio of hardware and software accelerators, cloud platform based service and solution offerings which includes ODM product design, IoT data and analytics platform, and vertical IoT solutions.



Our key capabilities are as below:

Platform: We offer a customizable remote device and data management platform, ready to white label, making it convenient for OEMs to securely register, organize, monitor, collect and remotely manage IoT devices and all relevant data at scale.

Solutions: We offer IoT solutions in vertical applications for asset tracking, asset performance monitoring, and predictive maintenance solutions targeting industrial OEMs both in Asia Pacific region, and USA.

Devices: We have built IoT ODM products including sensors, gateways, HMIs, connectivity modules targeting industrial and consumer IoT market.

Diversified business model with portfolio having applications across industry verticals

We have a wide-ranging product portfolio having applications across industry verticals such as automotive, telecom, aerospace and defence, space, medical, IoT and industrial, each of which are individually growing (*Source: F&S Report*). Our diverse portfolio limits our exposure to downturns associated with a particular vertical. It also ensures that our revenues are consistent across periods on account of our customers serving different industry verticals with different business or industry cycles. The table below sets forth our revenue from operations across the various end-use industry verticals we serve for the periods indicated:

Industry	Fiscal						Three months ended	
	2	2020	2	2021 2022		2022	June	30, 2022
	Amount (₹ million)	Percentage of Revenue from Operations						
		(%)		(%)		(%)		(%)
Automotive	747.41	20.30%	1,003.59	23.86%	2,370.38	33.56%	822.99	41.30%
Industrial	1,178.06	31.99%	1,393.84	33.14%	2,104.78	29.80%	531.73	26.68%
Aerospace, Defence, Outer-space and Nuclear	200.02	5.43%	135.53	3.22%	177.71	2.52%	6.78	0.34%
Medical	229.66	6.24%	462.17	10.99%	711.74	10.08%	110.82	5.56%
Railways	630.86	17.13%	596.03	14.17%	731.12	10.35%	202.08	10.14%
IoT / IT and Others	403.13	10.95%	247.33	5.88%	375.38	5.32%	98.84	4.96%
Consumer	293.24	7.96%	367.78	8.74%	591.38	8.37%	219.44	11.01%
Total	3,682.38	100.00%	4,206.27	100.00%	7,062.49	100.00%	1,992.67	100.00%

Long-standing relationships with marquee customer base

We have, through our business operations, established long-term relationships with well-known customers across industries we cater to. We have a diversified customer base and we served 229 customers in 21 countries across three continents in the three months ended June 30, 2022. Our customers span multiple sectors, ranging from electronics, to automotive, to healthcare, industrial and IoT. We have a balanced mix of domestic and international customers including certain Fortune 500 companies, multinational corporations and start-ups. We believe that our continued success is, in part, due to our customer centric practices such as open book costing, internal and external audits, and direct shipments to end-customers. Our customers include Agappe Diagnostics Limited, Canyon Aero (*formerly* Cobham Aerospace Communications) ("Canyan AERO"), Frauscher Sensor Technology India Private Limited, Hitachi Rail STS India Private Limited, India Japan Lighting Private Limited, Siemens Rail Automation Private Limited, Iskraemeco India Private Limited and Tonbo Imaging India Private Limited.

The table below sets out certain information about our various customers in different industry verticals for the periods indicated::

Industry Vertical		Number of CustomersNumber of Customers(Fiscal 2022)(for the 3 months ended June 30, 2022)			Average period of business
	Domestic	International	Domestic	International	relationship of top 10 customers (years)*
Automotive	67	5	45	2	5.20
Industrial	179	29	105	21	8.78
Aerospace and Defence, Outer- space and Nuclear	23	2	10	2	7.00
Medical	23	6	15	5	6.30
Railways	10	5	13	1	8.80
IoT / IT and Others	16	7	6	5	7.44
Consumer	6	1	6	0	3.67

Notes: Certain customers are present across multiple verticals.

* Average period of business relationship is determined based on the length of relationship of top 10 customers in each vertical.

We have low customer revenue concentration and our reliance on any single customer is limited. No customer contributed to over 15% of our revenue from operations in the last three Fiscals and in the three months ended June 30, 2022. In Fiscal 2020, 2021 and 2022, and in the three months ended June 30, 2022, our top 10 customers generated \gtrless 1,974.20 million, $\end{Bmatrix}$ 1,936.20 million, $\end{Bmatrix}$ 3,603.07 million and $\end{Bmatrix}$ 1,251.52 million, of our revenue from operations, respectively and accounted for 53.61%, 46.03%, 51.02% and 62.81%, respectively, of our revenue from operations in such periods. The value of each customer order has been increasing from an average order size of $\end{Bmatrix}$ 1.49 million in Fiscal 2020 to an average order size of $\end{Bmatrix}$ 5.53 million in Fiscal 2022, at a CAGR of 92.44%.

Our business footprint spans across geographies and as of June 30, 2022, we serve customers across 21 countries and we have a sales and business development team of 36 employees that allow us to generate business across such geographies. The table below sets forth details of our exports and revenues generated from export sales for the periods indicated:

Particulars	As of / fo	arch 31,	As of / for the three	
	2020	2021	2022	months ended June 30, 2022
No. of Countries Products Exported	17	18	20	20
Revenue from Operations (₹ million)	755.24	1,078.48	1,411.77	252.59
Percentage of Total Revenue from Operations (%)	20.51%	25.64%	19.99%	12.68%

The table below sets forth details of the geographies where we export our products and revenues generated for the periods indicated:

Particulars	As of / f	As of / for the year ended March 31,					
	2020	2021	2022				
		(₹ million)					
North America	276.09	306.45	443.20	45.02			
Europe	311.58	360.67	790.68	165.45			
South East Asia	37.04	62.92	51.66	10.60			
Others	130.53	130.53 348.44 126.22					
Total	755.24	755.24 1,078.48 1,411.77					

Our manufacturing capabilities allow us to develop designs which are based on customer specific requirements through our ODM capabilities. We believe our quality products, internationally recognized and certified manufacturing facilities, and customized services have enabled us to serve and retain our customers. Our customer acquisition process involves analyses of the market to understand OEMs looking at ESDM players for either conceptual designing or OEM turnkey manufacturing or OEM box build and thereafter engaging our vertical specialist business development executives with such potential clients. Our customer acquisition process requires understanding customer requirements and pitching our capabilities to design both product and process for either design or manufacturing with detailed techno-commercial proposal, undergoing customer audits, preparing proto-builds or proof of concepts, undertaking joint review of quality standards, preparation of production plans to include first article for inspection and ensuring long-term engagement with customers for the complete life cycle of the product.

Global certifications for each industry vertical catered to and multiple facilities across India with advanced infrastructure

Global Certifications

Over the years, we have focused on creating robust manufacturing systems and processes. We adhere to global standards and have obtained various global certifications. This ensures that our processes comply with customer specific, industry specific, statutory health and safety, as well as environmental and social and governance requirements.

Our systems and processes are also certified by global certification bodies that helps us to serve our customers stringent quality specifications and assists in new customer acquisition. For further information regarding our certifications, see "*– Certifications*" on page 223. We are also part of the Maruti Center For Excellence ("MACE") and have been consistently participating and getting approved as part of the Supplier Excellence Programme. This allows us to be seen by potential customers as a MACE approved supplier for electronic assemblies. Further, we have qualified as a "Green" partner for a certain customer and accredited for electronic assemblies for space craft applications from U.R. Rao Satellite Centre, ISRO. We have also received the Certification of Military Airworthiness documents or CEMILAC for instrumentation electronics repair, which enables us to perform avionics repair. We are also certified by the Center for Design and Development of Chittaranjan Locomotive Works of the Indian Railways for the repair and rehabilitation of three phase locomotives.

As part of our services offerings, we undertake repairs and provide rehabilitation of electronic cards in the railways, aerospace and defense and industrial verticals at our servicing and maintenance business unit at Navi Mumbai. The said business unit also specializes in re-engineering at component and PCBA level in order to meet obsolescence and discontinuance issues, along with design and development of cards edge level test set up for electronic assemblies. This third-party service support is extended in electronics repair for railways, and aerospace and defence establishments. In addition to our Mysuru, Karnataka – Unit I which is EN 9100/ AS 9100 D certified, this business unit is EN 9110/ AS 9110 certified for avionics repairs. This certification allows for critical electronics repair and maintenance of commercial, private, and military aircrafts.

Within each facility, all of our systems and processes are backed by our own fully customized full-stack ERP that assists in automating our business operations. Our ERP platform is comprehensive, and has modules to manage lead generation, engineering, material requirement planning, purchase, inventory and costing, manufacturing, dispatch and logistics, servicing and accounting and finance, real-time management dashboards for analysis, review and monitoring, amongst other functions. Our ERP platform also enables us to track all processes from procurement to production, handle batch and series production, and other processes in terms of the number of component parts and complexity of products within the same system. Across facilities, we have an integrated management system which allows us to continually comply with the standards expected with our certifications. We are able to face our customers' system audits or compliance requirements quickly and successfully. Our focus on internal systems and processes have provided us with ease of customer acquisition, and culminated in our obtaining of various certifications and awards, which acts as potential entry barriers for future competitors.

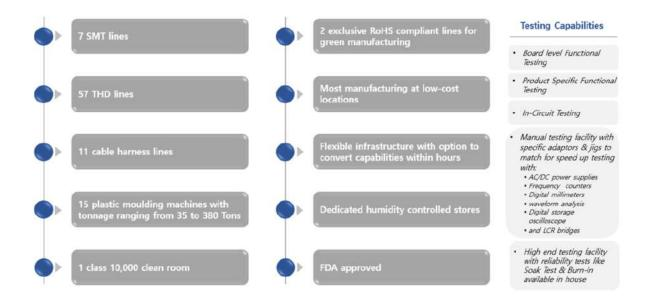
Manufacturing Facilities

As of June 30, 2022, we operate various facilities comprising eight manufacturing facilities, one design facility, two service centers and one packaging and dispatch facility across located in Karnataka, Haryana, Himachal Pradesh, Tamil Nadu, Uttarakhand, Kerala and Maharashtra. Our facilities at Manesar, Haryana, Chennai, Tamil Nandu and Parwanoo, Himachal Pradesh are strategically located in close proximity to our customers which in our experience helps reduce logistics costs, increase our efficiency and ensure minimal capital expenditures. Major automotive OEMs are located in Gurgaon, Haryana and Chennai, Tamil Nadu. This helps in reducing the logistics time and support our clients in their operations to the OEM. Our Mysuru, Karnataka – Unit – I facility is approved under Electronics Hardware Technology Park Scheme of Software Technology Park of India, Bengaluru our manufacturing facility at Chennai, Tamil Nadu is approved under 100% Export Oriented Unit Scheme of Madras Export Processing Zone, Chennai, both such schemes offer incentives similar to a special economic zone. Being a part of the ESDM Cluster of Reliability Lab that was started under the modified cluster scheme by the Ministry of Electronics and Information Technology, we benefit from access to electromagnetic interference testing and electromagnetic compatibility testing, component testing, reliability testing, and environmental testing laboratories.

We have capability in manufacturing RoHS compliant products and have set up an environmentally friendly and exclusive "lead free" manufacturing line for PCBAs at our Mysuru, Karnataka Unit – I, Mysuru, Karnataka – Unit – II and Manesar, Haryana facilities. We also have the capability to make engineering changes through component engineering to convert a product into being RoHS compliant.

As of June 30, 2022, our manufacturing infrastructure includes 269,000 square feet of electrostatic discharge free facilities with seven robotics surface mount lines which possess the ability to populate more than 1,500 million components, 57 through-hole devices ("**THD**") and exclusive clearance lines, class 10,000 cleanrooms, humidity controlled component stores, flying probes, in-circuit testers, X-ray machines, automatic optical testing machines and walk-in thermal cycling chambers. have obtained product approvals on behalf of customers for several safety related requirements, for example, Underwriters Laboratories, Canadian Standards Association and TUV Rhineland approved for supplying toggle switches, dental chair control units and medical diagnostic machines.

We possess customised lines for box building, integration and testing, with facilities for manufacturing cable forms and harnesses, plastic moulding and fabrication facility infrastructure as well as a burn-in / soak-test facility. We also possess build-capabilities for customised designing of testing hardware for a wide range of automated test equipment, functional testers right from firmware flashing fixture, PCBA fixture, end of line tester and product functional testers. These test equipment are designed and built in-house and custom firmware supporting various platforms, processors and microcontrollers. Test application software for automated testing, analysis, report generation, alert generation and data push to the server is also in-house designed based on specific requirements. These advanced service of in-house development of test fixture, provides customers with increase in productivity by reduction of time and skilled resources.



Our facilities are scalable allowing us to expand our capacity within a short time period without incurring significant capital expenditure This is primarily on account of relatively short procurement and installation time for surface mount technology ("**SMT**") lines and ability to augment manual lines without requiring incremental real estate. As such, our capacity can be

scaled. All our manufacturing lines are fungible with the flexibility to service customers across industry verticals and across diverse product requirements. We also have the capability to manufacture the new generation SMT technology-based boards containing ceramic columnar grid array, ball grid array, land grid array and quad flat package.

Strong supply chain and sourcing network

We possess a mature and reliable supply chain network. We have long-term relationships with our vendors within India and outside India, that has led to improvement in credit terms over the years. As of June 30, 2022, we work with over 871 vendors and source materials from various regions including North America, Europe, Singapore as well as locally within India. Our top 10 suppliers have an average relationship period of over 10.80 years, as of June 30, 2022.

We do not rely on a single source or vendor for components, instead, have alternative sources for vendors for each component category. This offers us leverage to ensure availability of materials and negotiate better credit terms at cost-effective rates. We utilise specialized dealers for niche verticals. For example, for railway projects, there are only a select few vendors who have the requisite sourcing network to supply the required components to us. In such verticals, we foster good relationships with these suppliers for us to get the required components without any disruption or issues. We also possess the technical expertise to re-engineer components that are difficult to source, or components that are on the verge of becoming obsolete or has been discontinued by the various vendors.

Track record of consistent financial performance

We have been delivering consistent financial performance, despite the impact of the COVID-19 pandemic on our business operations. Our revenue from operations has grown at a CAGR of 38.49% from ₹ 3,682.38 million in Fiscal 2020 to ₹ 7,062.49 million in Fiscal 2022 and was ₹ 1,992.67 million in the three months ended June 30, 2022, while our EBITDA has grown at a CAGR of 50.54% from ₹ 413.33 million as of March 31, 2020 to ₹ 936.71 million as of March 31, 2022 and was ₹ 245.66 million, respectively, in the three months ended June 30, 2022.

We have been profitable for every year since inception. We believe that our operational and financial performance will allow us to capitalize on the tailwinds in the electronics industry. The following table sets forth certain information relating to certain key financial performance metrics as of the dates and for the periods indicated:

Particulars	As of and	As of and for the year ended March 31,					
	2020	2021	2022	2022			
	(₹ mil	lion, except percentag	jes)				
Revenue from Operations	3,682.38	4,206.27	7,062.49	1,992.67			
Gross Margins ⁽¹⁾	34.37%	31.98%	30.70%	29.48%			
EBITDA ⁽²⁾	413.33	408.91	936.71	245.66			
EBITDA Margin ⁽³⁾	11.22%	9.72%	13.26%	12.33%			
Restated Profit After Tax	93.55	97.33	416.75	100.46			
Restated Profit After Tax Margin ⁽⁴⁾	2.54%	2.31%	5.90%	5.04%			
Return on Equity (" ROE ") ⁽⁵⁾	10.51%	8.08%	24.50%	4.78%*			
Return on Capital Employed (" ROCE ") ⁽⁶⁾	14.42%	13.47%	24.44%	5.54%*			
Net Worth ⁽⁷⁾	957.58	1,365.10	2,018.18	2,120.03			
Asset Turnover Ratio ⁽⁸⁾	4.02	3.68	4.79	1.34*			
Net Working Capital Days ⁽⁹⁾	121	117	98	122#			
Debt to Equity Ratio ⁽¹⁰⁾	1.50	1.02	0.84	0.88			
Inventory Turnover Ratio ⁽¹¹⁾	2.70	2.67	3.62	3.10			

Notes:

* Not annualized

Annualised

(1) Gross margin is calculated as revenue from operations less cost of materials consumed and changes in inventories of finished goods and traded goods divided by revenue from operations.

(2) EBITDA is calculated as profit before tax plus depreciation and amortization expense plus finance cost less finance income and other income.

(3) EBITDA margin is calculated as EBITDA divided by revenue from operations.

(4) Restated Profit After Tax Margin is calculated as restated profit after tax divided by revenue from operations.

(5) *ROE* is calculated as restated profit after tax less share of profit / (loss) of minority interest divided by average Net Worth. Average Net Worth is calculated as average of Net Worth as of the first day of the relevant period and as of the last day of the relevant period.

(6) ROCE is calculated as EBIT divided by capital employed. EBIT is calculated as restated profit before tax plus finance cost. Total capital employed is calculated as tangible net worth plus non-current borrowings plus current borrowings. Tangible net worth is calculated as total assets less total non-current liabilities (except non-current lease liabilities and deferred tax liabilities), total current liabilities (except current

lease liabilities), intangible assets, intangible assets under development, goodwill and right of use asset.

- (7) Net Worth is the aggregate value of the paid-up share capital and all reserves created out of the profits, securities premium account and debit or credit balance of profit and loss account, after deducting the aggregate value of the accumulated losses, deferred expenditure and miscellaneous expenditure not written off, as per the restated balance sheet, but does not include reserves created out of revaluation of assets, write-back of depreciation and amalgamation, debenture redemption reserve and foreign currency translation reserve.
- (8) Asset Turnover Ratio is calculated as revenue from operations divided by gross block of assets.
- (9) Net Working Capital Days is calculated as average inventory days plus average receivable days less average payable days.
- (10) Debt to Equity Ratio is calculated as total debt divided by Net Worth. Total debt is calculated as non-current borrowings plus current borrowings.
- (11) Inventory Turnover Ratio is calculated as revenue from operations divided by average inventory.

Experienced Promoters and senior management with extensive knowledge of the sector

We are led by an experienced management team. Our Managing Director and Promoter, Ramesh Kunhikannan, is a firstgeneration entrepreneur, and has more than three decades of experience in the ESDM industry. Our management team includes our Chairperson and Whole-time Director, Savitha Ramesh, who has over two decades of experience in operations management, and our Whole-time Director and Chief Financial Officer, Jairam Paravastu Sampath, who possesses over three decades of experience in manufacturing, operations, sales and marketing. Our other key management personnel have been with our Company for more than 15 years and head the functions of Market Development, Plant Operations and Commercial and have been instrumental in managing our rapidly expanding growth, implementing strategic marketing with overseas business initiatives and improving financial performance. We have a well-qualified senior management team with extensive experience in the EMS industry, which positions us well to capitalize on future growth opportunities. The quality of our management team is enhanced with specific yet extensive industry experience. For further information, see "Our Management" on page 256.

Strategies

Focus on full product / box build capabilities

As an ESDM player catering to OEMs through in-house build of test fixtures, provide product reliability at closer proximity with faster turn-around time, delivering complex prototypes in shorter lead times and setting-up product or box build manufacturing with zero defects will ensure more customers with larger revenue share. In addition as an integrated manufacturing player, providing almost all the services in-house from electronics to tooling, sheet metal, magnetics, cable harness, test benches will increase the share of box build which we believe will positively impact revenue and margins. To fulfil this aspect of integrated manufacturing, our new plant at Chamarajanagar, Karnataka is being prepared with integrated inhouse and onsite infrastructure with specialized skills to do complete product or Box Build. As an ODM, we are responsible for products we manufacture, from initial design stage and subsequently all the aspects of manufacturing, including planning and sourcing of raw materials and components. Although, the ODM model of business requires additional investment in research and development as well as working capital, it results in higher margins, recurring business with high customer retention, as compared to the OEM model. (*Source: F&S Report*)

Outsourcing of design and manufacturing of electronic components have been adopted in the industry for more than three decades. This trend is expected to continue among OEMs and most of the design and manufacturing is expected to be outsourced to contract manufacturers and ODMs in the long-term. This would contribute to the growth of the ESDM industry. (*Source: F&S Report*) In Fiscal 2020, 2021 and 2022, and in the three months ended June 30, 2022, our box build customers contributed ₹ 942.07 million, ₹ 1,276.25 million, ₹ 1,988.21 million and ₹ 468.68 million, and accounted for 25.58%, 30.34%, 28.15%, and 23.52% of our revenue from operations in the respective periods. In Fiscal 2020, 2021 and 2022, our ODM capabilities have allowed us to service 17, 17, 22 and 7 customers, respectively.

We intend to deploy up to ₹ 2,482.30 million from the Net Proceeds to fund capital expenditure towards upgrading and expanding our existing facility at Mysuru, Karnataka – Unit - I, and near our existing facility at Manesar, Haryana, and to set up a new facility at Chamarajanagar, Karnataka. We believe this will allow us to build high value-added consumer electronic product portfolio, and expand our business with customers for full box build. We intend to expand our box build clientele for a more expansive reach. We have already built capabilities in BLDC motor controllers, invertors, IoT modules integration, smart energy meters and applied products such as street light controllers and biometric add-ons. We propose to grow our customer base in these areas and add newer product categories going forward.

Leverage our research and development capabilities to continue to diversify product portfolio and provide value-added services

As an ODM, we have the ability to provide product design and development services and even whole product lifecycle services. We intend to leverage on our experience and capabilities of our in-house design and research and development team to further our ODM capabilities. ODM services allows us to design and develop a product for a customer as per stated

specifications and features and thereby develop and control supply chain along with the manufacturing process. We believe, this results in deeper customer relationship with constant improvement in product features and introduction of newer variants. We are increasing our product design competency in our chosen areas of technological competency and trying to introduce newer applications with increased focus in developing collaboration with chip manufacturers and building stronger team with skills in embedded hardware design, firmware and software. This is a continuous process of up-skilling and adding infrastructure by investing in newer licenses, testing equipment and application software. We have a dedicated team of engineers focusing on our ODM strategy. As of June 30, 2022, our design, research and development team comprised 19 employees and has capabilities to provide end-to-end support, including verifying and developing conceptual designs received from customers and converting such designs into deliverable products by improving the designs, recommending suitable raw materials and testing of trial products. The team also provides solutions to improve manufacturing efficiency on the existing products, reduce production costs and assists our customers in designing durable products by providing design and engineering support. We believe that our focus on research and development will allow us to focus on ODM capabilities on new business verticals like consumer electronics. Our expansion strategies also include customer acquisition for smart meter ODM, appliance electronics ODM, solar panel cleaners as ODM, BLDC electric motor ODM as part of our diversified product portfolio. Our endeavour is to identify newer technology applications in consumer appliances, smart technology, IT accessories and cloud based, sensor driven IoT solutions which can easily be scaled, leading to growth in revenue with better margins. We also have a separate design team which offers non-intellectual property design and engineering services in consumer and industrial segments. This team provides hardware or device design and can contribute towards design led manufacturing.

Focus on expansion across each vertical to capitalize on industry opportunity

We intend to undertake vertical-focused expansion, to expand our business using different strategies for our different business verticals.

Aerospace, Defence and Outer-Space: The aerospace segment appears promising because of the increasing trend in the budget allocation, modernization and the procurement of state of the art electronic equipment and technology (Source: F&S Report). We intend to set up dedicated infrastructure, skills and competencies to address complex avionics assembly and testing. This will be done by undergoing expansion in this segment by focusing on key strategic customer accounts, and by focusing on building specific original equipment manufacturing relationships to get full box build and emerge as a system integrator in the long run. This will allow us to increase our wallet share and move up the value chain to manufacture incrementally complex products for space electronics. To this end, we have been qualified by an aerospace OEM for a long-term contract with an annual value of ₹ 350.00 million and on final qualification, we would be a part of approved global suppliers eligible for major global contracts. In addition we are approved for repair and maintenance of electronics cards for Dornier fixed wing aircrafts.

Automotive: We have been partnering in the programme with Maruti Center for Excellence since Fiscal 2017 and have been certified as a 'Green Supplier' and have been able to accelerate our growth in the automotive segment. Automotive is one of the key growth opportunity verticals for ESDM providers in the next five years, due to the technology transformation currently underway with autonomous cars development and electric car commercialization activities. Moreover, the rapidly growing electronics content will accelerate the growth of ESDM revenue from this vertical. The Indian passenger vehicle industry is estimated to post a growth of 22% - 25% in Fiscal 2022 (*Source: F&S Report*). We have established ourselves as a major supplier to OEMs for electronics in automotive lighting, passive entry passive start, electronic control units, door switches, clusters, sensors, electric vehicle electronics, convertors, battery management system and electronic drives. We intend to strengthen our relationship with our customer base by offering our design in conversion of mechanical function into electronics in steering control system, offering our designed infotainment, two and three wheeler universal electric vehicle cluster, inverter technology and wireless chargers.

Healthcare: We have been associated with number of medical startups where the biggest challenge is taking the idea from a concept stage to complete product realization. In our experience, not many companies in India offer these services as it involves early engagement, design, engineering, supply chain, reliability, test and manufacturing support. India has developed into a key centre for high-end diagnostic services as a result of large capital expenditure, therefore serving a large population (*Source: F&S Report*). and we intend to focus on this segment by creating additional teams in product realization, leveraging our existing relationships with customers and acquire larger businesses in the hospital equipment sector. We also propose to tap into our existing relationships with customers who have presence across multiple industry segments, but for whom we currently do not service their healthcare segment requirements.

Industrials: We intend to enhance our presence in the smart energy meter segment, through ODM products with strategic customers. We have a relationship with a number of customers in the power electronics and instrumentation segment which we can leverage to gain higher wallet share in the smart energy meter segment. We also intend to expand our customer base in the low voltage power switchgear segment as a part of import substitution and strategically develop our business in the large volume ODM electronics segment, on BLDC motor controllers and inverters in particular, various types of

dispensing technology and focusing on solar energy related electronics like robotic automated AI driven solar panel cleaning machine.

IoT: The adoption of IoT solutions for digital utilities and Smart Cities, as well as industries like manufacturing, and automotive, will fuel demand for industrial IoT applications in the future. The IoT market in India is expected to continue expanding at a CAGR of 16% from 2021 to reach ₹ 135 billion in 2026, backed by strong connectivity and coverage, rising internet penetration, surge in smart applications adoption, new business models, and government initiatives (*Source: F&S Report*). We intend to expand our ODM products under our current KPTR, KemPaas and KemSight platforms, build capabilities across communication technologies and develop communication modules for smart meters. For further information, see "– *Platforms*" on page 218. Certain customers use our modules for applications such as smart lighting, which we intend to further expand. We propose to scale our business in ODM products such as street light controllers, smart meters, IoT devices and solutions.

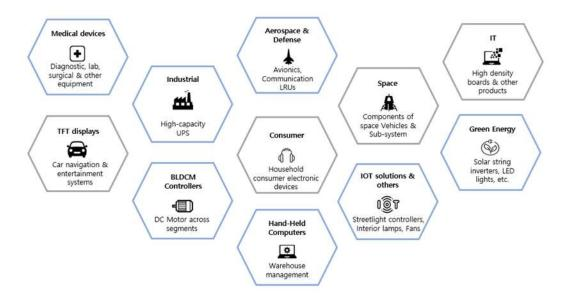
Railways: There are currently a number of global OEMs in signalling innovations and the Indian market is controlled by global OEMs. We work with most of the major global OEM (*Source: F&S Report*). We are also approved by Chittaranjan Locomotive Works for restoration of three phase locomotive electronics and are one of the few companies approved by Research Design and Standards Organisation and metro rail authorities for onsite factory acceptance testing (*Source: F&S Report*). We intend to tap into installation and maintenance of electronics equipment, branch out to traction electronics, on-board electronics, rolling stock lighting and information systems. We intend to invest in design for the Research Design and Standards Organization of certain select product categories, enhance capabilities to strengthen our market share in signalling vertical, and explore potential strategic technological alliances either with our existing clients or through strategic tie-ups, for bringing global next generation technologies into India in passenger safety, passenger comfort and internet connectivity.

Consumer Electronics: We intend to grow the consumer electronics and appliances segment in the areas of personal electronic devices such as consumer audio and wearables, lighting components and controls, components for consumer appliances, which require electronics solutions to make the device energy efficient and connected, home security and surveillance, communication modules as a connected technology for providing indigenous solutions for various applications, IT accessories to provide locally designed and manufactured product for brands to increase local manufacturing component and connected devices and platforms. We intend to leverage our ODM capabilities in wireless technologies, BLDC motor controllers and IoT driven smart solutions by working with customers from concept, design, product realization to bulk manufacturing. We have the capability for providing full box build solutions including PCBAs, plastic injection mouldings and wiring and metal fabrication, which will help our customers in localizing the manufacturing which was earlier dependent on international vendors. We believe our experience in providing complex box build solutions in other segments including medical systems, industrial and railways will enable us to provide services and solutions in this segment to our customers.

We believe that our diverse customer base and our relationships with them across verticals, along with recent Indian government schemes including loan schemes like the Karnataka New Industry Policy and other government grants, significantly aids in our vertical focused expansion strategy.

We intend to expand our order book by scaling our opportunity across our customer verticals. Our diversified products and customer base over the years, backed by our end-to-end integrated business model and our manufacturing capabilities has led to our order book growing from ₹ 3,521.69 million as of March 31, 2020 to ₹ 15,166.34 million, as of March 31, 2022. As on June 30, 2022, we had an order book of ₹ 22,662.64 million, with orders from several customers across business verticals. Currently, we are involved in several projects in our different business verticals like smart-meters, automotive lighting, electronic control units, hand-held diagnostic hardware, IOT driven smart solutions, dispensing solutions and avionic electronics.

We intend to develop a path with specific focus on new projects and transformative strategic initiatives, which possess significant revenue opportunities for us. These initiatives will be from different verticals, as shown below:



Continue to expand our customer base to focus on large customers

Over the last three Fiscals and in the three months ended June 30, 2022, we have been able to consistently grow our customer base. In Fiscal 2020, 2021 and 2022, and in the three months ended June 30, 2022, we served 283, 292, 346 and 229 customers, respectively, across our different business verticals. With the growing customer demand for our products, we intend to capitalize on this strong industry tailwind by continuing to grow our customer base.

Our expansion of customer base is generally four-pronged. We intend to acquire customers that can provide higher value business, to increase the wallet share with our existing customers through a combined means of marketing strategies and capacity enhancement of our manufacturing facilities to improve our services to our customers, and to attract customers who can provide to us higher margins. As we look to expand our operations both domestically and internationally, we intend to have additional sales and business development representatives in geographies outside India to acquire new and larger customers in such geographies. To generate brand awareness, we intend to continue to utilize content-based marketing through content articles, search engine optimization, email newsletters, social media, press mentions and media partners. We intend to increase the share of our export sales as these offer better margins. To further this strategy, we intend to set up sales and marketing offices in the United States, Japan and Europe in order to grow our exports. As of June 30, 2022, we have 36 employees in our sales and business development team who specialise in assisting us in customer acquisition efforts.

To better serve our customers, we also intend to expand our geographical footprint by enhancing current manufacturing capacities in Mysuru, Karnataka and Manesar, Haryana and setting up a new manufacturing facility in Chamarajanagar, Karnataka. Our proposed facility in Chamarajanagar, Karnataka is strategically located in proximity to our existing facility. As we expand our manufacturing capacities and set up new manufacturing facilities to enhance our business in India and globally, we will continue to develop new customer relationships in a wider range of geographic markets, further decreasing our single market dependency and customer revenue concentration.

Expand manufacturing capacity at our existing facilities and set-up additional strategically located facilities

As of June 30, 2022, we have eight manufacturing facilities located in Karnataka, Haryana, Himachal Pradesh, Tamil Nadu, and Uttarakhand. For further information, see "*Our Business - Manufacturing Facilities*" on page 204. In order to support our growth strategy across India, we intend to set up an additional manufacturing facility at Chamarajnagar, Karnataka and undertake significant expansion at our current facility at Mysuru, Karnataka – Unit - I and near our existing facility at Manesar, Haryana. We also intend to expand our existing manufacturing facilities to increase our manufacturing capacity. The following table sets forth further information relating to our proposed manufacturing facilities.

Locations	Verticals	Area (sq. ft.)	Proposed Capacity (PCB Assemblies per annum)*	
Mysuru, Karnataka – Unit I	Defence, Railways, Medical and Industrial	98,243	13.74 million	
Manesar, Haryana	Automotive and Industrial	88,000	7.74 million	

Locations	Verticals	Area (sq. ft.)	Proposed Capacity (PCB Assemblies per annum)*	
Chamarajnagar, Karnataka	Consumer electronics and Smart Meters	200,000	12.55 million	
То	34.04 million			

* As certified by K. L. Arun, Independent Chartered Engineer, by certificate dated October 19, 2022.

[#] For risks associated with the estimated schedule commercial date of our proposed manufacturing facilities, see "Risk Factors - Our proposed capacity expansion plans relating to our manufacturing facilities are subject to the risk of unanticipated delays in implementation and cost overruns. Further, the installed capacities at our manufacturing facilities were not fully utilised in Fiscal 2020, 2021 and 2022 and in the three months ended June 30, 2022." on page 50.

To support our growth strategy, land has been allotted for the construction of our facility at Chamarajnagar, Karnataka. Certain of these facilities will also benefit from subsidized land grants and tax incentives. We believe that our strategy will allow us to better serve our existing customers, assist us in better addressing the business requirements of large customers, and allow us to expand into new business verticals, in particular, consumer electronics and smart meters.

Further improve operational efficiency through backward integration of manufacturing facilities

In order to improve our operational efficiency, we intend to implement comprehensive backward integration measures by manufacturing in-house components like bare printed circuit boards and get into deep competencies in design of integrated circuits, chip sets and system on chips to leverage complete backward integration for supporting component development. We believe these backward integration measures will allow us to reduce our dependence on third party components, reduce lead time on account of synchronization of actual requirements leading to faster utilization of remaining components, better management of our material inventory, and contribute to higher margins. We are also looking to participate in the Design Linked Incentive scheme of the Government of India. Further, our Company has received approval under the Production Linked Incentive Scheme for White Goods (Air Conditioner and LED Lights whereby our Company has committed to make an investment of ₹ 500.00 million. In addition, our Subsidiary, Kaynes International Design and Manufacturing Private Limited has submitted an application under the Scheme Design Led Manufacturing of Telecom and Networking Equipments which is under consideration. With backward integration, we will have greater control on the manufacturing process, quality standards and benefit from cost efficiencies. As a result, we expect to fulfil our customers' needs in a timely manner, increase our sales per customer and improve our working capital and supply chain processes.

Pursue inorganic growth through selective partnerships and acquisitions

We intend to pursue inorganic growth opportunities through selective strategic acquisitions to complement the scale of our operations and growth in recent periods. As part of our foray into the consumer electronics segment, we intend to pursue strategic acquisitions and investments and other strategic alliance partnerships within the ESDM sector that are complementary to our current and future business verticals. We believe that these partnerships will complement our existing marketing approach, expand into newer geographies such as the United States and Middle East and North Africa by addressing additional business verticals and augment our coverage of electronic product servicing into the consumer segment. Our extensive industry experience and insights enables us to identify suitable target companies for acquisition and effectively evaluate and execute potential opportunities. Our senior management along with external experts evaluate potential inorganic opportunities and assists us in evaluating each potential acquisition in determining how their business model or solution will integrate with our existing product portfolio, and how both the companies can mutually benefit from such potential investments or acquisitions.

BUSINESS OPERATIONS

Product Development Life Cycle	OEM -Turnkey / OEM – Box Build	ODM	Product Engineering and IoT Solutions	
Identification of customer need	N.A.	N.A.	Yes	
Current technology and state of the art	N.A.	N.A.	Yes	
Finalization of specification both generic and customized	N.A.	Yes (Generic Specification)	Yes	
Engineering design	N.A.	Yes	Yes	
Prototyping user testing and finalization	Yes	Yes	Yes	

We engage along the entire product development lifecycle for our customers as summarized below:

Product Development Life Cycle	OEM -Turnkey / OEM – ODM Box Build		Product Engineering and IoT Solutions	
Product realization / industrialization – development of supply chain, manufacturing process, testing infrastructure, including part obsolescence / end of life actions	Yes	Yes	Yes	
Pilot and Series production	Yes	Yes	Yes	
Post-sales – Warranty and out of warranty	Yes	Yes	Yes	
After-Market	N.A.	N.A.	Yes	

N.A.: Not Applicable

Business Verticals

The table below shows our revenue from operations across various service segments for the periods indicated:

Services	Fiscal					Three months ended June		
	2020		2021		2022		30, 2022	
	Amount (₹	Percentage of Revenue	Amount (₹ million)	Percentage of Revenue	Amount (₹ million)	Percentage of Revenue from		Percentage of Revenue
	million)	from	· · ·	from	· · · ·	Operations	`	from
		Operations		Operations		(%)		Operations
		(%)		(%)				(%)
OEM –	942.07	25.58%	1,276.25	30.34%	1,988.21	28.15%	468.68	23.52%
Turnkey								
Solutions –								
Box Build								
OEM –	2,290.02	62.19%	2,509.07	59.65%	4,436.19	62.81%	1,326.96	66.59%
Turnkey								
Solutions –								
Printed Circuit								
Board								
Assemblies								
ODM	76.18	2.07%	184.21	4.38%	278.04	3.94%	98.99	4.97%
Product	374.11	10.16%	236.74	5.63%	360.06	5.10%	98.03	4.92%
Engineering								
and IoT								
solutions								
Total	3,682.38	100.00%	4,206.27	100.00%	7,062.49	100.00%	1,992.67	100.00%

Original Equipment Manufacturer ("OEM") – Box Build

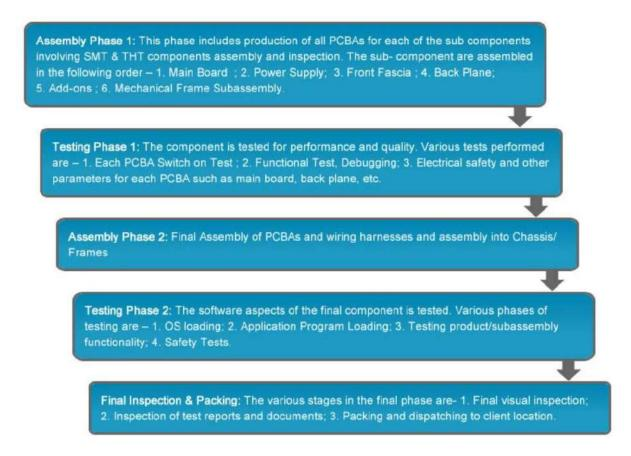
We work with our customers to offer complete "Build To Print" or "Build to Specifications" of complex Box Builds, subsystems and products in the defence and aerospace, transportation, healthcare, IT and industrial verticals.

We have customised manufacturing lines for box building, integration and testing, with facilities for manufacturing cable forms and harnesses, plastic moulding and fabrication facility infrastructure as well as a burn-in / soak-test facility. We also possess build-capabilities for customised designing of testing hardware for a wide range of automated test equipment, functional testers right from firmware flashing fixture, PCBA fixture, end of line tester and product functional testers. Our OEM products are shipped directly to the warehouse of our customers.

We have a dedicated 'New Product Introduction' team that is capable of localizing custom built parts including tooling for plastics. As of June 30, 2022, we completed over 40 transfers of technology from overseas customers, wherein both the process and the complete product has been qualified and approved for manufacturing for global requirements.

We offer services from the concept to design stage and undertake prototyping and pilot and thereafter mass manufacturing. As part of our project management services, we undertake product reliability, validation and approvals. Type tests required for reliability of products are also carried out at external labs.

The infographic below sets forth the typical process for our end-to-end OEM – Box Build and OEM – Turnkey solutions:



OEM – Turnkey Solutions

We provide end-to-end turnkey solutions in manufacturing of PCB assemblies. We undertake prototyping, sourcing including supplier development for bare PCBs, building test jigs and designing processes for PCBAs. We then manufacture at our SMT lines and deliver tested and validated boards to customers globally.

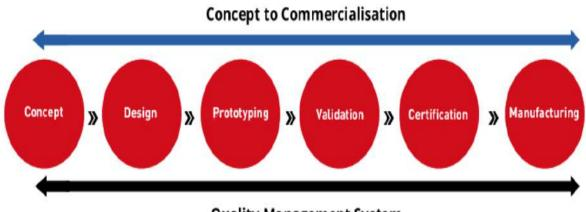
We focus on high mix, high technology, flexible volume production, and provide value added services to customer across aerospace, defence and outer-space, railways, medical, IT/ITES, industrial and automotive electronics verticals.

We have machines and capabilities for SMT devices and THD boards with latest packaging of QFPs, BGAs, LGAs / QFNs, 0402/0201/01005 chips, and handle all types of boards – processes based RF, power electronics and discrete logic boards.

We also have complete testing facilities for the PCB assembly and products including AOI, flying probe, x-ray, ICT and high precision voltmeter, frequency controls, digital oscilloscopes, spectrum analyzers, signal generators and customer specific test jigs and automated testing equipment.

Original Design Manufacturing ("ODM")

Concept to Commercialization



Quality Management System

Software Services: We assist customers in creating new technology solutions. Our Kaynes Embedded Systems service develops customized products for our customers as per their requirements.

PCB Design Services: We specialise in high-speed, multi-layer, mixed signals, RF PCB designing along with fabrication and assembly. We offer two stage design reviews, either offline or interactive online. Designs are provided using industry standard PCB design software. We also offer RoHS compliant designs for new layouts and conversions of existing assemblies.

Mechanical Designs and Engineering Services: We provide product design solutions, enclosures design, remastering jigs and fixtures.

Prototyping: We provide turnkey prototyping solutions and rely on DFM, DFT and DFS review for transition of prototypes to bulk production. We have capabilities to manufacture prototype of small quantity of two to 10 numbers with expertise in handling SMT technology based boards, BGAs, LGAs, QFNs, QFPs and chip bonding.

We offer complete testing facility of basic measurements like oscilloscope, frequency counters, spectrum analyzer, power supply and specific test like the JTAG based testing for DSP designs. We provide prototypes on a turnkey basis; tests involving mechanical boxing for demo package design and door- to-door logistic services like ship to bill to where the end-user directly gets a technical product reducing time to market for customers.

Validation and Regulatory Compliance

We provide solutions for testing, verification, validation of products for quality assurance. We also support reliability demonstration through a series of reliability tests on prototype before release to manufacturing.

We evaluate the product for compliance to national and international regulatory standards (BIS, CE, FCC and others). We also provide end-to-end support for identifying requirements, pre-compliance and compliance testing, documentation and certification.

Products	Vertical	Description
Smart meter	Industrial	Our customer is a European company that has entered the Indian market and have supported with a design and qualification of smart meters suitable for the Indian standards.
Home diagnostic products	Medical	Start-up entering into at-home diagnostic market. We undertake the design, prototype and bulk manufacturing
Streetlight controllers IoT and IT		Customer has its own long range network for which we designed and developed a street- light controller which has a built-in energy meter. The product has qualified for reliability and taken up for bulk manufacturing including exports.
IoT appliance Consumer		Looking for support in IoT driven smart solutions for appliance. Handled design, proto and currently doing bulk manufacturing.

Use cases of certain of our ODM applications are set out below:

Products	Vertical	Description
Consumer audio	Consumer	Customer looking to localize manufacturing through assembly of semi-knockdown unit. We supported in SKU and localizing for complete knockdown unit.

Product Engineering and IoT solutions

Our service offerings in this vertical are set out below:

Device Engineering: We offer turnkey solutions for product companies across verticals requiring custom embedded system development. Device engineering is an interplay of hardware, embedded and mechanical designs involving advanced technologies such as high-end processors, sensors, connectivity, and advanced embedded software and device

Digital Engineering: We bring a one-stop-shop for our customers looking for an end-to-end IoT and Cloud enablement solution offering. We have a comprehensive remote device management IP and cloud platforms to accelerate our customer solution journey.

Quality Engineering: We provide quality assurance services across the entire connected product lifecycle spectrum, covering quality assurance consulting services, IoT quality assurance implementation services, to end-of-life quality assurance support services. Through our comprehensive suite of service offerings and best practices, we ensure high product quality, operational excellence, and agility to meet our customer's dynamic and complex end-to-end solution testing needs.

Prototype and Bulk Manufacturing: We manage product development and product certifications, mechanical casing design, BOM optimization, and mass manufacturing services. This results in time saving for customers and in better control.

Manufacturing Processes

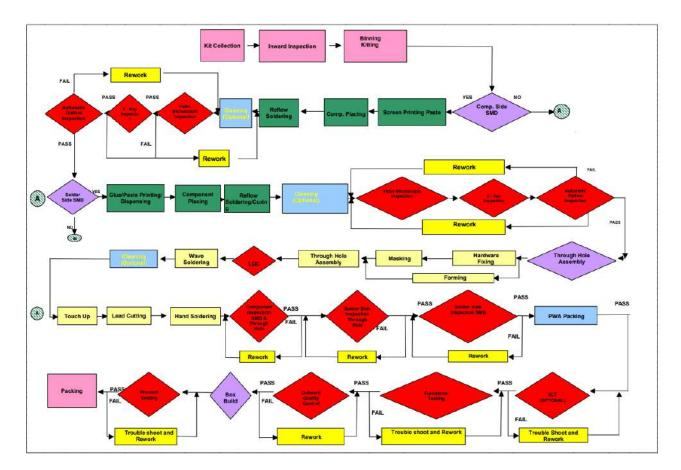
Manufacturing

Our manufacturing activities primarily comprise the SMT process and module assembly process.

SMT Process

SMT process is an automated process with specific machines performing the job as per pre-set programs. The different sub processes in SMT are performed serially in process specific machines. The unit under assembly are moved from one machine to another thro' an automated conveyor. All the machines in the line as well as the connecting conveyors are conforming to SMEMA Electrical Equipment Interface Standard. This ensures proper sequencing of entry and exit of the unit under assembly from each individual machine.

The sequence of operations in SMT section and the machines used in each of them are as per the manufacturing process flow chart below:



<u>Screen Printing</u>: A bare PCB is passed through the machine and the solder paste (a combination of lead, tin and in certain cases silver powder suspended in thick flux) is deposited on the board through a stencil. The stencil is specific to the product and will have openings corresponding to the solder-able pads on the bare PCB. The machine operation parameters like squeegee movement speed and pressure are set in the machine through different programs.

<u>Component Placement</u>: After solder paste printing is brought into the machine through conveyor and the components to be placed on the PCB are loaded in bulk packages through different feeders. The feeder and the location where the component is to be placed on the board are defined in a program.

<u>Reflow Oven</u>: During re-flow process, the PCB with components placed on solder paste deposits is moved through a conveyor. There are multiple heating zones in the oven. The temperature of each of the zone is set based on the temperature profile measured on the PCB during the movement of the PCB through the oven. The speed of the movement also is fixed based on the temperature profile measured on the board. By the time the PCB comes out of the oven, the solder paste get converted from paste form to solid form and the electrical connection from components to the pad on the board is established.

<u>Wave Soldering and Selective Soldering</u>: This process is used when any through hole components are to be soldered. Here the PCB after mounting the components is passed over a bath of molten solder. Due to capillary action, the molten solder passes through the plated holes in the PCB and once solidified, the electrical connection is established. If the component to be soldered is sensitive to heat, selective soldering process is adopted, where instead of a solder bath, a small solder wave is used and the board is moved in different axes so that the area to be soldered alone comes into contact with the wave.

Module Assembly Process

This process is also known as the box build process or final assembly process. In this process, all the sub-assemblies are assembled together to get a final product which is then tested and packaged for shipment. This stage may include some assembly processes, some testing processes, and final testing and quality control processes. At this stage all quality documentation and production documentation that is required for shipment is collated.

Inspection Systems and Processes

There are different stages of inspections for ensuring products are defect free and the processes followed are in compliance with the standards / guidelines adopted for manufacturing. In addition to the manual inspections, there are automated inspection systems also.

After reflow soldering, the PCB from reflow oven is passed onto automatic optical inspection system. Here the soldering qualities as well as the identity of the components are verified with reference to the reference data available in the system.


For certain customers, there is a requirement that they require fully-assembled and tested OK boards. In such assembly lines, at the end of the line there will be an automatic test equipment, In-Circuit Tester ("**ICT**"). The final product is loaded onto the machine and connected through a customized testing jig specific to the product. Once connected, the assembly will power up from the ICT machine and all functionalities of the assembly are verified by electronic means through output from different test points.

In certain PCBs, the electrical connection will be from beneath the component. In such cases, no visual inspection can be undertaken to ensure soldering quality. In such cases, the inspection is conducted with the help of an inspection system employing X-ray.


Once the product is ready, there are additional tests undertaken to ensure reliability. These include vibration tests and temperature cycling. To ensure mechanical stability, the product undergoes a vibration test for a specified time at specified amplitude of vibration on a vibration table of suitable capacity. To ensure functionality of the product under varied operating conditions, the unit is kept in Power ON or OFF condition in a thermal cycling chamber, where temperature is varied between -30° C and 80° C. Temperature ramp up and down is done in different cycles and rates based on product requirement and application.

Products

The table below sets forth details of the products we manufacture based on the verticals for which they are manufactured:



Industry		Type of Products	
Aerospace, Defence,	HH Sonar	Negotiator	ESAF
Outer-space and Nuclear		IRobot	
		ATE and LRU Cable Assemblies	
Medical	Single & multi-bed PMS	Endoscopy cart & ICP sensor module	Fetal monitoring systems
	X-ray machine with display & Dental X-ray	1	
		Tube sealers, incubators & agitator	VAP care & flip devices
	Specific protein analyzes & clinical chemistry analyzers	Controller units	Foreign body extractors & diagnostic devices
	\$		
Railways	UM71-Receiver	SDTC Cubicle - In	itegrated & Tested waiting for packing
	ETCS - On board Cubic	le SC	DTC Card File - Integrated



Platforms

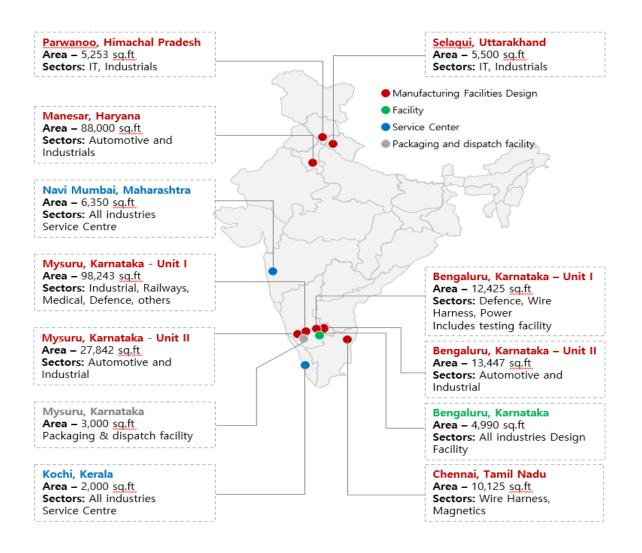
KPTR – IIoT Products and Accelerators: The Smart Edge platform powers our array of ODM products including industrial sensors and multi-protocol gateways. These devices are essential to make assets smart by capturing and contextualizing the machine data in real-time. KPTR designs are field-proven and have industry certifications. They support varied industrial protocol and IoT connectivity stack out-of-box.

KemPaaS – Remote Device Management Platform: KemPaaS provides a managed and secure cloud platform to capture, store, and analyse industrial machine data at scale. KemPaaS extends IoT data as an API for building vertical applications and enabling OT-IT data integration with known IT platforms. The platform also offers turnkey remote device management, rule-based workflow automation, and a notification engine.

KemSights – Analytical Applications: Connected industrial applications targeted for various IIoT use cases including condition monitoring, asset tracking, predictive maintenance, energy optimization, and equipment rental. KemSight offers the opportunity to use out-of-box applications, build custom applications, or port third-party application on KemPaaS data APIs.

Facilities

The map below sets forth details of our facilities, as of June 30, 2022.



[Map not to scale]

Manufacturing Facilities

As of June 30, 2022, our Company has eight manufacturing facilities situated in India at various locations as set out below:

S. No.	Location	Verticals	Area	Owned / Leased
			(Square Feet)	
1.	Mysuru, Karnataka – Unit I	Railways, Defence and Aerospace,		Owned
2.	Mysuru, Karnataka – Unit	Medical and Industrials	126,085	Leased
	П			
3.	Parwanoo, Himachal Pradesh	IT, Telecom, Industrial, Medical and	5,253	Owned
		Automotive	5,255	Owned
4.	Selaqui, Uttarakhand	IT and Industrial	5,500	Leased
5.	Bengaluru, Karnataka – Unit I	Automotive, Medical, IOT, IT and	12,425	Leased
		Industrial	12,423	Leased
6.	Bengaluru, Karnataka – Unit II	Automotive and Industrial	13,447	Leased
7.	Chennai, Tamil Nadu	Automotive, Medical and Industrial	10,125	Leased
8.	Manesar, Haryana	Industrial, Medical and Automotive	88,000	Leased

Our facilities are routinely audited and approved by our customers including various multinational corporations as a part of their approval process.

Service Centers

As of June 30, 2022, our Company has two service facilities situated in India as set out below:

S. No.	Location	Verticals	Area (in Square Meters)	Owned / Leased
1.	Kochi, Kerala	Aerospace and Defence	185.80	Leased
2.	Navi Mumbai,	Railway, Aerospace, Defence	589.93	Leased
	Maharashtra	and Industrial		

Design Facility

As of June 30, 2022, our Subsidiary, Kemsys Technologies Private Limited, has one design facility in India as set out below:

S. No.	Location	Verticals	Area (in Square Feet)	Owned / Leased
1.	Bengaluru,	Automotive, Industrial, Aerospace, Defence, Outer-space	4,990	Leased
	Karnataka	and Nuclear, Medical, Railways, IoT / IT and Others and		
		Consumer		

Packaging and Dispatch Facility

As of June 30, 2022, our Subsidiary, Kaynes International Design & Manufacturing Private Limited has one packaging and dispatch facility in India as set out below:

S. No.	Location	Verticals	Area (in Square Feet)	Owned / Leased
1.	Mysuru, Karnataka	Industrial	3,000	Leased

The table below sets forth details of our facilities and service centers and their operations within our organisational structure as of June 30, 2022:

Name of the Entity	Facility/ Service Centre				
Kaynes Technology India Limited*	 Operates the following manufacturing facilities which are located at: Mysuru, Karnataka – Unit – I Mysuru, Karnataka – Unit II Bengaluru, Karnataka – Unit I Bengaluru, Karnataka – Unit II Parwanoo, Himachal Pradesh Selaqui, Uttarakhand Chennai, Tamil Nadu Manesar, Haryana Operates the below service centres which are located at: Navi Mumbai, Maharashtra 				
Kemsys Technologies Private Limited	2. Kochi, Kerala Operates the design facility which is located at Bengaluru, Karnataka.				
Kenisys Technologies I IIvate Emitted	Operates the design facility which is located at bengaturu, Kamataka.				
Kaynes International Design & Manufacturing Private Limited	Operates the packaging and dispatch facility which is located at Mysuru, Karnataka				
Kaynes Embedded Systems Private Limited	Does not operate any facility or service centre.				
Kaynes Technology Europe GMBH	Does not operate any facility or service centre.				
Kaynes Electronics Manufacturing Private Limited	Currently does not operate any facility or service centre, however, a new manufacturing facility will be set up at Chamarajnagar, Karnataka which will be operated by Kaynes Electronics Manufacturing Private Limited, as disclosed in the section " <i>Objects of the Offer</i> " on page 120.				

*The proposed expansion to Mysuru, Karnataka – Unit I and setting up of Manesar, Haryana – Unit II, as disclosed under "Objects of the Offer" on page 120, will be operated by the issuer Company.

Aggregate Installed Capacity and Capacity Utilization

The following tables sets forth certain information relating to the installed capacity and capacity utilisation (on the basis of total installed capacity and actual production) of SMT components placement/ assembly and PCB assemblies at our manufacturing facilities located at (i) Mysuru, Karnataka – Unit I and Mysuru, Karnataka – Unit II; (ii) Parwanoo, Himachal Pradesh; and (iii) Manesar, Haryana. The two facilities at Mysuru, Karnataka are used interchangeably for the assembly of SMT components. Accordingly, the facility-wise data cannot be determined for individual capacity utilization calculations and have been clubbed for the purpose of determination of capacity utilization.

The installed and utilized capacity of our facilities located at: (i) Selaqui, Uttarakhand; (ii) Bengaluru, Karnataka – Unit I; (iii) Bengaluru, Karnataka – Unit II; and (iv) Chennai, Tamil Nadu cannot be specified these facilities are engaged in ancillary placement/assembling activities. Since these facilities are not involved in SMT component assembly and PCB assemblies, an estimate with respect to installed or utilised capacity cannot be specified. The capacity of the placement/assembly operations varies significantly depending on products manufactured and hence an estimate of the installed / utilized capacity cannot be provided accurately.

The capacity is measured in two ways: (i) number of SMT components placed on a PCB (in million SMT components places per annum); and (ii) number of PCB assembled (in million PCB assembles per annum).

Facility	As of and for the financial year ended March 31,									As of and for the three months ended				
	2020		2021			2022			June 30, 2022					
	Installed	Actual	Utilisation	Installed	Actual	Utilisation	Installed	Actual	Utilisation	Installed	Actual	Utilisation		
	Capacity*(1)	Production	(%)* ⁽²⁾	Capacity*(1)	Production	(%)* ⁽²⁾	Capacity*(1)	Production	(%)* ⁽²⁾	Capacity*(1)	Production	(%)* ⁽²⁾		
										SMT Con	nponents			
										Placement/ A	• •			
	(SMT Co	mponents		(SMT Co	mponents		(SMT Co	mponents		Annum)	(Million)			
	Placement/ A	Assembly per			Assembly per		Placement/ Assembly		Placement/ Assembly					
	Annum)	(Million)		Annum)	(Million)		per Annun	n) (Million)						
Mysuru,	464.94	360.87	77.62%	458.26	377.78	82.44%	652.55	587.76	90.07%	240.12	175.90	73.25%		
Karnataka														
– Unit I														
and Unit														
II														
Parwanoo,	72.64	30.80	42.40%	60.53	27.43	45.32%	72.64	26.82	36.92%	18.16	8.61	47.40%		
Himachal														
Pradesh														
Manesar,	178.40	100.76	56.48%	148.67	102.44	68.91%	196.24	184.01	93.76%	119.15	83.53	70.10%		
Haryana														

SMT Components Placement/ Assembly

PCB Assembly

Facility	As of and for the financial year ended March 31,									As of and fo	r the three mo	nths ended
	2020		2021			2022			June 30, 2022			
	Installed	Actual	Utilisation	Installed	Actual	Utilisation	Installed	Actual	Utilisation			
	Capacity*(1)	Production	(%)* ⁽²⁾	Capacity*(1)	Production	(%)* ⁽²⁾	Capacity*(1)	Production	(%)* ⁽²⁾			
	(PCB Asse	emblies per		(PCB Asse	emblies per		(PCB Asso	emblies per		Installed	Actual	Utilisation
	Annum)	(Million)		Annum)	(Million)		Annum)	(Million)		Capacity*(1)	Production	(%)* ⁽²⁾
										(PCB Asse	mblies per	
										Annum)	(Million)	
Mysuru,	14.34	11.13	77.62%	29.24	24.1	82.44%	37.12	33.44	90.07%	10.37	7.59	73.25%
Karnataka												
– Unit I												
and Unit												
II												
Parwanoo,	1.75	0.74	42.40%	1.96	0.89	45.32%	3.21	1.19	36.92%	0.41	0.19	47.40%
Himachal												
Pradesh												
Manesar,	3.00	1.69	56.48%	3.30	2.28	68.91%	4.94	4.64	93.76%	2.90	2.03	70.10%
Haryana												

*As certified by K. L. Arun, Independent Chartered Engineer, by certificate dated October 19, 2022.

Notes:

(1) The information relating to the existing installed capacity of our manufacturing facilities as of dates indicated above are based on various assumptions and estimates that have been taken into account for calculation of the installed capacity. These assumptions and estimates include the standard capacity calculation practice of the component manufacturing industry after examining the calculations and explanations provided by our Company and the capacities and other ancillary equipment installed at the manufacturing facilities.

(2) Capacity utilization has been calculated on the basis of actual production during the relevant period divided by the aggregate installed capacity of relevant manufacturing plant as of at the end of the relevant period. In the case of capacity utilization for the period ending June 30, 2022, the capacity utilization has been calculated by dividing the actual production for the period with the proportionate installed capacity for the relevant period.
 (3) The assumptions and estimates taken specifically into account include the following:

a. Number of working hours per day taken at 22 hours per day; Number of working days per month taken at 25 days per month; and Number of months in a year taken at 12 months per year; and

b. The SMT machines have a rated capacity in terms of number of components placements per hour ("CPH") and based upon 3(a) above, the rated CPH for the year was determined for each of the machines in terms of total number of component placements in a year which is the rated theoretical capacity for each machine.

c. Due to COVID-19 lock down, all facilities were operational only for 10 months out of 12 months. Accordingly, the effective Installed Capacity for Fiscal 2021 was 10/12th of the annual capacity for Fiscal 2021.

(4) Actual production levels and utilization rates may vary significantly from the capacity information of our manufacturing facilities included in this Red Herring Prospectus and undue reliance should not be placed on such information.

Also, see "Risk Factors – Information relating to our production capacities and the historical capacity utilization of our manufacturing facilities included in this Red Herring Prospectus is based on various assumptions and estimates and future production and capacity utilization may vary." on page 69.

Research, Development and Technological Capabilities

We believe that R&D is critical in maintaining our competitive position in the ESDM industry, including in order to address changing customer trends, be updated with technological advancements, industry developments and business models. Our R&D capabilities focus on technology development, costs and operating efficiencies, product design and development, production processes and environmental management by understanding current market demands and evolving customer trends. We believe that the ESDM industry is rapidly evolving due to technological advancements and deeper penetration of information technology.

Manpower: As of June 30, 2022, we have 120 personnel engaged as part of our R&D and engineering operations. Through our R&D and innovation capabilities, we have successfully designed and developed a portfolio of wide ranging products that are used across various industry verticals. We have the ability to manufacture most of our products from the concept and design stage until the final delivery thereby covering the entire manufacturing value chain.

Quality Control, Testing and Certifications

Our quality policy is focused on fulfilling customer requirements through reliable products and services aimed at meeting all regulatory requirements and through continual improvement of our quality management systems. Our products undergo a qualification process throughout the entire value chain to ensure that quality products are being provided to customers. Our quality control programs at most of our manufacturing facilities involve subjecting the manufacturing processes and quality management systems to periodic reviews and observations for various periods. In addition, our manufacturing facilities are subject to compliance audits in relation to quality management by third party agencies as well as by our customers.

IATF 16949 is the required QMS standard for the global automotive supplier base. Any automotive supplier who supplies a component or system that ends up in an automobile must be certified, along with any automotive supplier who is contractually required by an automotive OEM to be certified.

ISO 9001 certification provides us with tools to improve our business performance, such as defining policy and objectives, monitoring and measuring processes and product characteristics, specifying corrective and preventive actions and encouraging continuous improvement. We have also obtained ISO 14001:2015 certifications to ensure compliance with environmental standards.

To complement our existing quality certifications, we have also obtained ISO 13485: 2016 registration to support our activities in the manufacture of medical devices and implants as well as AS 9100 - Rev D to validate our quality system for the aerospace and defence applications.

Other accreditations and certifications pertaining to quality and health and safety standards obtained by us include NADCAP certification for our aerospace products.

Our customers expect us to undertake extensive product approvals and/or certification process and some of our customers also perform their own quality checks to ensure that our products meet their demands and comply with the requirements.

Certain information regarding our certifications are shown in the table below.

Certifications	Certification Type	Vertical	Description
EN 9100	Industry specific	Aerospace, Defence and Nuclear	 Mandatory for all electronic and mechanical supplies to aerospace industry Assists in vendor selection by a global MNC. Certification to manufacture and service populated PCBs, electromechanical assemblies, and cable harnesses for aerospace application.
National Aerospace and Defense Contractors Accreditation	Industry specific	Aerospace, Defence and Nuclear	 Certification is managed by a consortium of all aerospace and defence contractors in the United States for suppliers who need to be accredited before any supplies for Aerospace industry. We are NADCAP accredited for all electronic processes for delivering products compliant with EN 9100 standards.

Certifications	Certification Type	Vertical	Description
Program ("NADCAP")			
International Railway Industry Standard (" IRIS ")/ ISO TS22163	Industry specific	Railways	 Required standard for any supplies to railway authorities or companies in Europe. Scope of the certification comprises design, development, and manufacturing of components for populated PCBAs, electromechanical assemblies, and services.
IATF 16949	Industry specific	Automotive	• Manufacturing permitted exclusions, design and development of products and services for the Automotive electronics.
ISO 9001	Industry specific	Industrial	 Minimum standard required for supplies of industrial products Design, manufacture, and service of populated PCBAs, electromechanical assemblies, and transformers for electronic assemblies.
ISO 13485	Industry specific	Medical	 The management system is applicable for: Manufacturing of PCBAs, electromechanical assemblies, cable assemblies for active and in-vitro diagnostics, medical devices and laboratory equipment, High level assembly of in-vitro diagnostic and medical devices Designs and engineering / value engineering support for manufacture of parts and assemblies used in medical devices
EN 9110/ AS 9110C	Industry specific	Aerospace, Defence and Nuclear	• Repair and maintenance of PCB assemblies for aerospace and other industries
SA 8000	Social Accountability	Various	• Certification to develop, maintain, and apply socially acceptable practices in the workplace.
ANSI S 20.20	Generic	Various	• Certification for implementing and maintaining electrostatic discharge control program.
IEC 61340	Generic	Various	• Certification for implementing and maintaining electrostatic discharge control program.
ISO 14001	Regulatory	Various	• Adhering to environmental standards and regulations.
ISO 45001	Regulatory	Various	• Adhering to safeguarding health and safety in workplace.

Customers

We have a diversified customer base and we served 229 customers across industries and geographies in the three months ended June 30, 2022. We have long-established relationships with most of our customers. We have low customer concentration. The table below sets forth details of revenues generated from our single largest customer, top 5 customers and our top 10 customers for the periods indicated.

	Fiscal					Three months ended June		
	2020		2021		2022		30, 2022	
Customer	Amount (₹ million)	Percentage of Revenue from Operations (%)	Amount (₹ million)	Percentage of Revenue from Operations (%)	Amount (₹ million)	Percentage of Revenue from Operations (%)	Amount (₹ million)	Percentage of Revenue from Operations (%)
Top 1	455.87	12.38%	498.69	11.86%	728.06	10.31%	279.20	14.01%
Top 5	1,441.67	39.15%	1,349.41	32.08%	2,629.57	37.23%	888.74	44.60%
Top 10	1,974.20	53.61%	1,936.20	46.03%	3,603.07	51.02%	1,251.52	62.81%

The table below sets forth details of some of our major customers and products supplied by us to them:

Segment	Customer	Major Products Supplied		
Automotive	India Japan Lighting Private Limited	Cluster PCBAs, all types of electronics for automotive lighting, passenger entry passenger exit, electronic control units, switches for steering control, doors, windows, HVAC and lumbar support.		
Industrial	Leading global manufacturer of electronic instruments and electromechanical devices	Engine control panels, biometric add-ons, surge protectors, accelerometers, street light controller, BLE modules, precision bridges, test equipment, temperature controllers, switch gear electronics, instrumentation, power electronics, control systems, energy metering and controls, process control electronics, machinery electronics, security and surveillance systems, BLDC motor controllers, HVAC system electronic and alternate energy electronics.		
Aerospace, Defence and Nuclear	Tonbo Imaging Private Limited and Canyon Aero	Electronics for navigation and sensors, airborne radio communication systems, thermal imaging systems and line replaceable unit for power supplies.		
Medical	Agappe Diagnostics Limited and Health ARX Technologies Private Limited	Ventilators, respirators, controller units for dental chairs, smart glucometers, single and multiple-bed patient management systems, endoscopy carts, fetal monitoring systems, X-ray machines with display, tube sealers, incubators and agitators, Specific protein analyzers and clinical chemistry analyzers, foreign body extractors and diagnostic devices.		
Railways	Siemens Rail Automation Private Limited, Hitachi Rail STS India Private Limited and Frauscher Sensor Technology India Private Limited	Audio frequency track circuits, short distance track circuits, cubicles, electronics for interlocking, axel counters, passenger information systems.		
IoT / IT and Others	Iskraemeco India Private Limited	Bar code scanners, industrial tablets, industrial human machine interface, programmable logic controller gateways, gateway – asset condition monitoring, artificial intelligence IIoT gateway, magnetics, relays, plastic moulding, high complex and high mix PCBAs, printer electronics, robotics, development kits, infotainment systems, street- light controllers, vending and dispensing machines, industrial display electronics, semi-conductors based products, IoT solutions, IoT modules and remote asset management.		
Consumer	Leading owner of consumer audio accessories	Wired headsets, wireless headsets, accessories, true wireless stereo, smart watches and Bluetooth speakers.		
Non-Automotive	Leading provider of global digital infrastructure	PCBAs, high end test instruments, integrated circuit card readers, BLE modules, streetlights, energy meters, controllers, and night vision cameras.		

Customer Service and Support

We endeavour to ensure customer satisfaction not only by delivering customized products to make our customers achieve their intended goals but also by assisting customers through their journey during the envisaged products life span and beyond. We consider customer satisfaction and feedback as a critical measure of our business success and use the valuable information for improve our processes and procedures.

Our customer service and support team has 37 qualified engineers, as of June 30, 2022. We also periodically advice our customers on product life cycle updates and upgrades to keep pace with technological changes and also to circumvent obsolescence.

Repair and Maintenance

We schedule regular repair and maintenance programs for our facilities, including maintenance of machinery and equipment, to maximize production efficiency and avoid unexpected interruption of our operations. We also have periodic scheduled

shutdowns for maintenance. Our machinery and electrical repair teams carry out day-to-day maintenance and repair of the facilities and machinery on an as-needed basis.

Raw Materials and Suppliers

The primary raw materials used in the manufacture of our products are:

Electronic Components (micro controllers, IC, resistors, capacitors, LED, PCB and other semiconductors): We procure these components directly from overseas manufacturers or their authorized distributors.

Wound Components: Wound components or magnetic components are either manufactured in-house, sourced from approved vendors. Periodic and non-periodic audits are conducted to ensure quality.

Wiring Harness: These are critical for long-term quality of our products since these carry actual electrical load in our products. Wiring harness for export products are manufactured in-house while those required for domestic markets are procured from approved vendors. Drawings of wiring harness specifying the gauge of wires, number of strands in each wire, insulation strength, make and material of crimping pins, and the make and specification of the insulation tape are detailed in the drawings provided by us. Periodic and non-periodic audits are conducted to ensure quality.

Plastic Parts: These are procured from dedicated plastic moulding companies. The drawings and specifications for the moulds are provided by us, and the moulds for these parts are owned by us. Strict quality control procedures, including third party testing, are carried out to ensure compliance with our quality specifications.

Sheet Metal Parts: These are made based on our drawings.

Process consumables: These are sourced from various third-party manufacturers. We rely on certified and recognized laboratories to verify the quality of these components.

Our cost of materials consumed constituted a significant component of our expenditure and in Fiscal 2020, 2021 and 2022, and in the three months ended June 30, 2022, was ₹ 2,603.38 million, ₹ 2,822.99 million, ₹ 4,931.07 million and ₹ 1,585.27 million, respectively, and constituted 72.54%, 68.22%, 75.71% and 84.98%, respectively, of our total expenses.

We have a centralized system across our manufacturing facilities for procurement of raw material. We procure raw material from various domestic and foreign vendors. Majority of our raw materials are sourced from 871 vendors based on our engineering designs, as of June 30, 2022. Further, we subject our suppliers to a qualification process to ensure that the supplied raw materials are of appropriate quality.

The purchase price of our raw materials generally follows market prices. We typically purchase raw materials based on the historical levels of sales, actual sales orders on hand and the anticipated production requirements taking into consideration any expected fluctuation in raw material prices and delivery delay. Moreover, we do not rely on a single source or vendor for components, instead, have alternative sources for vendors for each component category. This offers us leverage to ensure availability of materials and negotiate better credit terms at cost-effective rates.

The table below sets forth details of our supplier concentration (based on value of purchases) in the periods indicated and the average relationship period with such suppliers:

Supplier Concentration (%)	Fiscal 2020	Fiscal 2021	Fiscal 2022	Three months ended June 30, 2022	Average Relationship Period (Years)
Top 1	7.37%	6.97%	8.42%	10.54%	17.00
Top 5	26.53%	27.99%	29.03%	31.45%	12.20
Top 10	39.07%	38.24%	36.74%	42.24%	10.80
Top 15	45.87%	44.44%	42.89%	48.28%	8.53

The table below sets forth details of our suppliers in the periods indicated:

Suppliers	Fiscal 2020	Fiscal 2021	Fiscal 2022	Three months ended June 30, 2022		
	Number of Suppliers					
Domestic	818	814	933	624		
International	392	395	447	247		

Utilities

We consume a substantial amount of power and fuel for our business operations. Our manufacturing processes require uninterrupted supply of power and fuel in order to ensure that we are able to manufacture high quality products. Our power requirement for our manufacturing facilities is sourced from local providers. We have also installed generators in our manufacturing facilities to ensure constant supply of power.

For further information, see "Risk Factors - Our manufacturing facilities are dependent on adequate and uninterrupted supplies of electricity, water and fuel; shortage or disruption in electricity or fuel supplies may lead to disruption in operations, higher operating cost and consequent decline in operating margins." on page 73.

Marketing, Sales and Distribution

Our principal markets are India, North America, Europe and South East Asia. Our diversified customer base enables us to reduce our dependence on any particular segment or market. Our marketing activities involve our development and engineering teams working closely with customers or prospective customers, and our design and manufacturing facilities to design products tailored to meet specific customer requirements.

We supply our products and services directly to the Indian and global OEMs. Further, our sales and marketing team is regularly in contact with our OEM customers, distributors, sales representatives and agents to understand the evolving needs of customers as well as market trends. We also engage in a variety of marketing and promotional activities tailored to different customers groups to promote brand recognition of our products, including by participating in technical shows and events as well as through periodic interactions and by direct marketing to existing and potential OEM customers.

Exports

A portion of our revenue is generated from export of our products to North America and Europe. In Fiscal 2020, 2021 and 2022, and in the three months ended June 30, 2022, our revenue from operations from exports were ₹ 755.24 million, ₹ 1,078.48 million, ₹ 1,411.77 million and ₹ 252.59 million, respectively, and accounted for 20.51%, 25.64%, 19.99% and 12.68% of our revenue from operations, respectively.

Environmental, Social and Corporate Governance

Our financial performance allows us to make investments in order to ensure responsible and safe operations and help us enrich the communities we work and live in. We believe in caring and nurturing the environment and the community. We work collectively and individually towards a sustainable and green environment.

Environment

We are focused on conserving the environment, and have made various contributions and undertaken initiatives towards environmental sustainability. We seek to integrate our business values and operations ethically to improve our fulfilment of environmental practices to positively impact society. We have implemented sustainable practices across all our operations, such as, responsible use of natural resources, well-calibrated processes to reduce wastage, optimized the raw material mix to reuse waste materials and debottlenecking operations.

We deploy modern and sophisticated equipment, which allows us to reduce emissions, minimize our carbon footprint and help us operate more sustainably. We comply and aim to continue to comply with all regulatory policies and frameworks. We regularly undertake plantation programmes to revive the quality of soil and air near our facilities. Our waste management systems incorporate sustainable practices in the ESDM industry. We also deploy technological solutions to ensure minimal environmental impact.

Social

We believe that our responsibility is to positively impact society and endeavour towards imparting the basics of livelihood to our villages and the community, *i.e.* food, water, shelter and education. We have contributed to the betterment of the quality of lives in the villages surrounding our manufacturing facilities. We have obtained a voluntary certification under SA8000, the international standard for social accountability, which confirms our compliance with labour rights and our commitment to established social standards of corporate governance. We are one of the biggest companies that have been certified by Global Standards for Social Accountability Standards (*Source: F&S Report*).

Governance

We are committed to following the best governance practices relevant to our industry and aim to achieve high levels of transparency, accountability and ethical behaviour in all aspects of our operations. Our Board consists of experienced professionals in their respective fields, bringing in specialized experiences and adding to the diversity of our Board. Our Directors are well qualified and have significant experience in accounting, manufacturing, operations, engineering, power, governance, administrative services, mergers, and acquisitions. Our Board's performance is evaluated annually, based on the Directors' key responsibilities during appointment/ re-appointment. We have also implemented a robust mechanism for managing compliances and ensure that all the applicable rules and regulations are followed.

We believe that transparency, accountability, inclusiveness and integrity constitute the basic building blocks of good governance practice. We have built a governance framework with well-defined codes of conduct and procedures, with an experienced and diverse leadership driving our operations.

Sustainability

We believe in incorporating ethical corporate practices and undertake initiatives in the areas of accountability of suppliers, transparency, professional development cum growth of employees, employee productivity, community building and reduction in attrition and operational risks.

Product Compliance Requirements for Suppliers: All international regulations and voluntary standards for safety, health and environmental protection are complied with.

Training and Awareness: We provide training to our core and key suppliers covering the latest updates in worldwide compliance.

Professional Development Programs: We undertake training programmes for employees.

Community Building and Philanthropy: We comply with the standards on social awareness and create a social infrastructure, environmental and ethical issues in the electronics industry supply chain.

Health, Safety and Environment

Our activities are subject to the environmental laws and regulations of India, which govern, among other things, air emissions, waste water discharges, the handling, storage and disposal of hazardous substances and wastes, the remediation of contaminated sites, natural resource damages, and employee health and employee safety.

We are environmentally friendly and have set up an exclusive "Lead free" manufacturing line for PCB Assemblies, with the expertise on manufacturing RoHS compliant products.

We continually aim to comply with the applicable health and safety regulations and other requirements in our business operations. This is further driven by our ESG focussed practices within our organisation. To this end, we have accreditations such as the ISO and OHSAS.

We aim to ensure safe and healthy environment and further provide for medical checkups and safety measures in order to achieve zero accidents on a sustainable basis. We take initiatives to reduce the risk of accidents at our manufacturing facilities including by providing training and safety manuals to our employees and conducting safety audits periodically. We implement work safety measures to ensure a safe working environment including general guidelines for health and safety at our offices and branches, accident reporting, wearing safety equipment and maintaining clean and orderly work locations. To ensure workplace safety, we also provide personal protective equipment to our employees, which include safety shoes and goggles.

Environmental requirements imposed by the regulatory authorities in India will continue to have an effect on our operations. We believe that we have materially complied, and will continue to comply, with all applicable environmental laws, rules and regulations. We have obtained, or are in the process of obtaining or renewing, environmental consents and licenses from the relevant governmental agencies that are necessary for us to carry on our business.

For information regarding applicable health, safety and environmental laws and regulations, see "Key Regulations and Policies" on page 233.

Inventory Management

Our finished products are stored on-site at our manufacturing facilities. The raw materials are also stored at our warehouses on-site. We typically keep up to three to four months of inventory including raw materials, work in progress and finished good at our facilities to mitigate the risk of raw material price movements. These inventory levels are planned based on historical trends and expected orders, which are confirmed due to our long-standing relationships with customers. We maintain a leadtime material requirement planning system and utilize our ERP system to manage our levels of inventory on a real-time basis.

Logistics

We transport our finished products by road, sea and air. We rely on freight forwarders to deliver our products. We do not have formal contractual relationships with our freight forwarders. The pricing for freight is negotiated and agreed.

We sell our products on a cost, insurance and freight basis, on a consignee basis and on a door delivery/ delivery at place basis. Where we are responsible for shipping the products to the customer, our freight forwarders arrange for the finished products to be trucked to our customers in India or to the port for export, as applicable. Our custom house agents handle the requisite clearance procedures. For exports, our freight forwarders co-ordinate with the shipping line/ airline to file and release the necessary bills of lading/ air waybills. Incoterms determine the exact delivery terms, which would include how the goods will be delivered, who pays, who is responsible and who handles specific procedures such as loading and unloading.

Information Technology

Our information technology systems support key aspects of our business, from manufacturing, sales, planning, operations and documentation to accounts and customer service. We have implemented enterprise resource planning system to leverage business value by centralizing accounting systems across all locations in India, leading to cost optimization. Our IT infrastructure enables us to track procurement of raw materials, sale of finished goods, payments to vendors and contract suppliers, receivables from customers and distribution network. We also utilize an enterprise resource planning solution that covers production, finance, sales, marketing logistics, purchase and inventory, across all our offices and facilities.

Intellectual Property

As of the date of this Red Herring Prospectus, our Company together with our Subsidiary have been granted four trademark registrations. For further information, see "Government and Other Approvals – Intellectual Property Rights" on page 403.

Insurance

We maintain an insurance policy that insures against material damage to buildings, facilities and machinery, furniture, fixtures, fittings, stocks, and machinery breakdown. We also maintain product liability insurance, a marine cargo insurance policy that insures consignments of goods by sea, air and by courier until delivery to the customer's warehouse and inland movement of bulk cargo in road tankers. In addition, we maintain a commercial general liability insurance that covers liability in claims for bodily injury (and medical payments), property damage, personal and advertising injury. Our insurance coverage for our employees covers pre and post-hospitalization expenses and emergency road ambulance expenses.

We believe that our insurance coverage is in accordance with industry custom, including the terms of and the coverage provided by such insurance.

Also see, "Risk Factors – An inability to maintain adequate insurance cover in connection with our business may adversely affect our operations and profitability" on page 71.

Awards and Recognition

We have been recognised with several awards by various industry bodies and association for the quality of our products. We have been awarded the Award for "Excellence in Manufacturing – Components, MSME Category" by ELCINA - Electronic Industries Association of India in 2018. In addition, we have been awarded the "Export Excellence Award (in less than ₹100 million category)" by Madras Export Processing Zone, Government of India in 2018 and ELCINA defEnnovation Award for Excellence in Manufacturing – Product (large scale) in 2022. For further information, see "*History and Certain Corporate Matters – Key Awards, Accreditations and Recognition*" on page 244.

Competition

We operate in the ESDM industry, which is highly competitive. Our competition varies by market, geographic areas and type of products manufactured. As a result, to remain competitive in our markets, we must continuously strive to reduce our costs of production, transportation and distribution and improve our operating efficiencies. We compete with a variety of independent suppliers and distributors, as well as the in-house operations of certain OEMs. We compete primarily on the basis of product quality, technology, cost, delivery and service, as well as quality and depth of senior level relationships as well as the operating level relationships.

As per the F&S Report, Key ESDM Companies in India are Bharat FIH, Dixon Technologies India Limited, Amber Enterprises India Limited, SFO Technologies Private Limited, Elin Electronics Limited, Syrma SGS Technology Limited, Elin Electronics Limited, Avalon Technologies Private Limited, VVDN Technologies Private Limited and Sanmina – SCI Technology India Private Limited.

Due to our diversified product portfolio, we cater to various segments in the automotive, medical products, consumer goods, defense and aerospace industries, and as a result, we compete with various companies for each of our business segments. For further information, see, "*Risk Factors - Increasing competition in the electronics system design and manufacturing industry may create pressures of pricing and market share that may adversely affect our business, prospects, results of operations, cash flows and financial condition.*" on page 39.

Human Resources

As of June 30, 2022, we have 1,651 permanent employees and 65 persons employed as contract employees. The following table provides information about our full-time employees, as of June 30, 2022:

Vertical	Headcount
Manufacturing	972
HR and Admin	74
Materials	104
Quality Assurance	132
R&D and Engineering	120
Operations	78
Finance and Accounts	38

Vertical	Headcount
Security	3
Servicing	37
Business Development	24
Maintenance	22
Systems, EHS and Training	15
Corporate	11
Sales	12
IT / ERP	9
Total	1,651

Our human resource practices are aimed at recruiting talented individuals, ensuring continuous development and addressing their grievances, if any, in a timely manner. We conduct training workshops for our employees to develop a variety of skill sets and organize modules at regular intervals to promote teamwork and personal growth of employees. We train all our employees in our manufacturing operations, including machine utilization, operations flow, quality management and work safety.

Our human resource department continuously focuses on employee engagement and motivation, which further helps in achieving the strategic objectives of the organization. Our human resource practices are aimed at recruiting individuals with good potential and ensuring their continuous development and addressing their grievances, if any, in a timely manner.

Our employees are not unionised into any labour or workers' unions and have not experienced any major work stoppages due to labour disputes or cessation of work in the last three years. For further information, see "*Risk Factors – We may be subject to labour unrest and slowdowns.*" on page 72.

Corporate Social Responsibility

We have constituted a Corporate and Social Responsibility Committee of our Board and have adopted and implemented a CSR policy, pursuant to which we carry out various CSR activities. Our CSR activities include, among others:

- *Technical training for economically weaker sections*: Kaynes Technical Training Foundation runs a technical institute for the social cause since 2007. People from economically weaker sections are given the opportunity for their two year diploma programme in electronics and mechanics duly approved by National Council for Vocational Training.
- *Encouragement and employment of differently abled*: We employ differently abled people and they are specially trained and groomed to do repetitive jobs under the guidance of a trained mentor. We also teach yoga and other measures of physical and mental developmental exercises to these employees as part of their daily routine.
- *Road safety awareness programme*: We conduct safety awareness programmes with the police and civil administration during the road safety week.
- *Environmental day programmes*: We undertake awareness programmes on ecological and environmental protection and educating people on hygiene, including planting of saplings.
- *Socio-cultural exhibit programmes*: We regularly conduct cultural programmes on social themes with involvement of school and college students.
- *Indian cultural developmental programmes*: We undertake activities to display the cultural heritage of various arts and music in various public forum and by conducting state level dance competition programme. We also support artists and their talent building for the children of various groups.
- *Youth programme on nation building*: Programmes are organized with the help of people of eminence for interactive session with the youth from colleges and young employees for knowledge exchange and conceptual clarity.
- *Activities for Spastic Society:* We contribute to the wellbeing of the spastic society by supporting the organization "Sneha Kiran" who are running a school especially for children of cerebral palsy.

• *Disaster Relief:* As a citizen of India, it is every individual's responsibility to extend our supporting hand especially during disasters.

Properties

Our registered and corporate office is owned by us and is located at #23 - 25, Belagola Food Industrial Area, Metagalli PO, Mysuru – 570 016, Karnataka, India. We operate eight manufacturing facilities, one design facility, one packaging and dispatch facility and two service centres in India. Each of our manufacturing facilities, design facility and service centres are located on land that is owned or leased by us. For further information, see "*– Manufacturing Facilities*" on page 65.

Also see, "Risk Factors – Certain of our manufacturing facilities, design facility, service centres and offices are located on leased premises." on page 66.

KEY REGULATIONS AND POLICIES IN INDIA

The following description is a summary of certain key statutes, rules, regulations, notifications, memorandums, circulars and policies which are applicable to our Company, and the business undertaken by our Company.

The information detailed in this chapter, is based on the current provisions of key statutes, rules, regulations, notifications, memorandums, circulars and policies, as amended, and are subject to future amendments, changes and/or modifications. The information detailed in this chapter has been obtained from sources available in the public domain. The regulations set out below may not be exhaustive and are only intended to provide general information to the investors and are neither designed nor intended to substitute professional legal advice. The statements below are based on the current provisions of Indian law, and remain subject to judicial and administrative interpretations thereof, which are subject to change or modification by subsequent legislative, regulatory, administrative or judicial decisions.

Industry specific laws

The Information Technology Act, 2000 (the "IT Act") and the rules made thereunder

The IT Act seeks to: (i) provide legal recognition to transactions carried out by various means of electronic data interchange involving alternatives to paper-based methods of communication and storage of information; (ii) facilitate electronic filing of documents; and (iii) create a mechanism for the authentication of electronic documentation through digital signatures. The IT Act provides for extraterritorial jurisdiction over any offence or contravention under the IT Act committed outside India by any person, irrespective of their nationality, if the act or conduct constituting the offence or contravention involves a computer, computer system or computer network located in India. Additionally, the IT Act empowers the Government of India to direct any of its agencies to intercept, monitor or decrypt any information in the interest of sovereignty, integrity, defence and security of India, among other things. The Information Technology (Procedure and Safeguards for Blocking for Access of Information by Public) Rules, 2009 specifically permit the Government of India to block access of any information generated, transmitted, received, stored or hosted in any computer resource by the public, the reasons for which are required to be recorded by it in writing.

The IT Act prescribes civil and criminal liability including fines and imprisonment for computer related offences including those relating to unauthorized access to computer systems, tampering with or unauthorised manipulation of any computer, computer system or computer network and damaging computer systems, and creates liability for negligence in dealing with or handling any sensitive personal data or information in a computer resource and in maintaining reasonable security practices and procedures in relation thereto, among others.

In exercise of this power, the Department of Information Technology, ("DoIT") Ministry of Electronics and Information Technology, Government of India, in April 2011, notified the Information Technology (Reasonable Security Practices and Procedures and Sensitive Personal Data or Information) Rules, 2011 ("IT Security Rules") which prescribe directions for the collection, disclosure, transfer and protection of sensitive personal data by a body corporate or any person acting on behalf of a body corporate. The IT Security Rules require every such body corporate to provide a privacy policy for handling and dealing with personal information, including sensitive personal data, ensuring security of all personal data collected by it and publishing such policy on its website. The IT Security Rules further require that all such personal data be used solely for the purposes for which it was collected, and any third party disclosure of such data is made with the prior consent of the information provider, unless contractually agreed upon between them or where such disclosure is mandated by law.

The DoIT also notified the Information Technology (Intermediaries Guidelines and Digital Media Ethics Code) Rules, 2021 ("IT Intermediary Rules") requiring intermediaries receiving, storing, transmitting, or providing any service with respect to electronic messages to not knowingly host, publish, transmit, select or modify any information prohibited under the IT Intermediaries Rules, to disable hosting, publishing, transmission, selection or modification of such information once they become aware of it, as well as specifying the due diligence to be observed by intermediaries.

The Legal Metrology Act, 2009 ("Legal Metrology Act")

The Legal Metrology Act, along with the relevant rules, establishes and enforces standards of weights and measures, regulates trade and commerce in weights, measures and other goods which are sold or distributed by weight, measure or numbers. Any transaction relating to goods or a class of goods shall be as per the weight, measurements or numbers prescribed by the Legal Metrology Act. The Central Government is empowered to appoint a director to exercise the powers and to discharge duties. The Legal Metrology Act prohibits the manufacture, packing, selling, importing, distributing, delivering, offer for sale of any pre-packaged commodity if such does not adhere to the standard regulations set out.

Legal Metrology (Packaged Commodities) Amendment Rules, 2017 ("Packaged Commodity Rules")

The Packaged Commodity Rules have amended the Legal metrology (Packaged Commodities) Rules, 2011, and lays down specific provisions applicable to packages intended for retail sale, whole-sale and for export and import. Pursuant to the packaged Commodity Rules, any pre-packaged commodity sold for use and consumption by the citizens must properly mention several details such as, the description and quantity of ingredients, date of manufacturing, date of expiry (for items prone to expiration), weight, statutory warnings, manufacturer address, contact and some other info like consumer care details, country of origin, etc.

Bureau of Indian Standards Act, 2016

The Bureau of Indian Standards Act, 2016 ("BIS Act") provides for the establishment of a national standards body for the harmonious development of the activities of standardization, conformity assessment and quality assurance of goods, articles, processes, systems and services. Under the BIS Act, the Central Government, after consulting the Bureau of Indian Standards ("BIS"), can notify which precious metal articles or other goods or articles are required to be marked with a 'Hallmark' or 'Standard Mark', subject to certain conditions for sale and testing of such articles. Under the BIS Scheme, the Government of India has identified the 'Bureau of Indian Standards' as the sole agency in India to operate the BIS Scheme which aims to ensure that quality control is built in the system in alignment with the international criteria on hallmarking. Functions of the bureau include, inter-alia, (a) recognizing as an Indian standard, any standard established for any article or process by any other institution in India or elsewhere; (b) specifying a standard mark which shall be of such design and 150contain such particulars as may be prescribed to represent a particular Indian standard; and (c) conducting such inspection and taking such samples of any material or substance as may be necessary to see whether any article or processing relation to which the standard mark has been used conforms to the Indian Standard or whether the standard mark has been improperly used in relation to any article or process with or without a license. The Bureau of Indian Standards is also the licensing authority for quality standards.

Electronics and Information Technology Goods (Requirements for Compulsory Registration) Order, 2012 ("Compulsory Registration Order")

The Compulsory Registration Order mandates that the manufacturing, storage, import, sale or distribution of goods which do not meet the specified standard and/or bear a self-declaration confirming conformance to relevant Indian Standard is prohibited. The only exception is for those goods which are manufactured for export. Further, any sub-standard or defective goods must be deformed beyond use by the manufacturer and disposed of as scrap. The Compulsory Registration Order is issued by the Department of Electronics and Information Technology, Ministry of Communication and Information Technology, Government of India ("DEIT"). The DEIT vide notification no. S.O. 2905(E) dated November 7, 2014 amended the Compulsory Registration Order to include self-ballasted light-emitting diode ("LED") lamps for general lighting services and fixed general purpose luminaires, as well as issued mandatory directions to the manufacturers of LED lamps/general lighting services to obtain BIS registration.

The Electrical Wires, Cables, Appliances and Protection Devices and Accessories (Quality Control) Order, 2003 ("Quality Control Order")

The Quality Control Order sets out directions and specified standards for a manufacturer for the manufacture, storage for sale, sale and distribution of electrical wires, cables, appliances, protection devices (including low voltage switchgear and fuses) and accessorises. It prohibits those products which do not conform to standards specified and those which do not near the standard mark issued by the Bureau of Indian Standards ("BIS"), and further requires any sub-standard or defective electrical wires, cables, appliances, protection devices to be deformed by such manufacturer beyond use and disposed of as scrap.

Further, it directs that the commencement of manufacturing of such electrical equipment can only after obtaining a license from the BIS for the use of standard mark. The Quality Control Order is issued by the Department of Industrial Policy and Promotion, Ministry of Commerce and Industry, Government of India ("DIPP"). The Central Government is authorized to appoint an officer who shall be empowered to inspect any books or documents, search any premises, seize any electric equipment, as well as require any person engaged in the manufacture, storage, sale or distribution of electrical equipment to furnish information and samples, in the case of contravention of the Quality Control Order.

Production Linked Incentive Scheme for Large Scale Electronics Manufacturing, 2020 ("PLI Scheme")

The PLI Scheme was introduced by the Ministry of Electronics and Information Technology to boost domestic manufacturing and attract large investments in mobile phone manufacturing and specified electronic components. The PLI Scheme extends an incentive of 4% to 6% on incremental sales of goods manufactured in India and covered under target segments to eligible companies. Approvals under the PLI Scheme are granted to a certain number of eligible applicants pursuant to applications made in each round of the PLI Scheme. Applicants are selected on the basis of having the highest consolidated global manufacturing revenue in the target segment. The target segment for the second round of the PLI scheme, for which applications were accepted in 2021, is specified electronic components, including printed circuit boards, micro/nano-electronic components, passive components for electronic applications, and discrete semiconductor devices.

The National Policy on Electronics, 2019 ("NPE")

The NPE is issued by the Ministry of Electronics and Information Technology, Government of India. The NPE envisions positioning India as a global hub for Electronics System Design and Manufacturing - (ESDM) by encouraging and driving capabilities in the country for developing core components, including chipsets, and creating an enabling environment for the industry to compete globally.

Motor Vehicles Act, 1988 (the "Motor Vehicles Act")

The Motor Vehicles Act and the rules prescribed thereunder regulate all aspects of motor vehicles in India, including licensing of drivers, registration of motor vehicles, control of motor vehicles through permits, special provisions relating to state transport undertakings, insurance, liabilities, offences and penalties. Accordingly, the Motor Vehicles Act places a liability on every owner of, or person responsible for, a motor vehicle to ensure that very person who drives a motor vehicle holds an effective driving license. Further, the Motor Vehicles Act requires that an owner of a motor vehicle bears the responsibility of ensuring that the vehicle is registered in accordance with the provisions of the Motor Vehicles Act and that the certificate of registration of the vehicle has not been suspended or cancelled. Further, the Motor Vehicles Act prohibits a motor vehicle from being used is a transport vehicle unless the owner of the vehicle has obtained the required permits authorising him to use the vehicle for transportation purposes. In 2019, by way of an amendment, Central Government has introduced a mandatory recall provision for automobiles if any defects were found in the vehicle or a component of the vehicle, which were harmful to the environment, driver or occupant or road users or defects which are reported to the Central Government.

The Central Motor Vehicles Rules, 1989, a rule prescribed under the Motor Vehicles Act, sets out the procedures for licensing of drivers, driving schools, registration of motor vehicles and control of transport vehicles through issue of tourist and national permits. It also lays down rules concerning the construction, equipment and maintenance of motor vehicles and insurance of motor vehicles against third party risks.

Batteries (Management & Handling) Rules, 2001 ("Rules")

The Batteries Management and Handling Rules were notified in the year 2001 with the primary objective of channelizing the used lead acid batteries for environmentally sound recycling. The Rules mandates State Pollution Control Boards to seek data on sale, import, generation, collection and recycling of used batteries from manufacture, assembler, re-conditioners, and importer, auctioneers and batteries recyclers for keeping track of used batteries. Responsibilities have been fixed on manufacturers, importers, re-conditioners and assemblers to ensure that used batteries are collected back and sent to registered recyclers. Responsibilities were also fixed on other stake holders such as dealers, recyclers, bulk-consumers and auctioneers to maintain records and file annual returns. The regulatory authorities involved are State Pollution Control Boards ("SPCB"), customs authorities, Central Pollution Control Board ("CPCB") and Ministry of Environment, Forest and Climate Change.

The Rules provide that manufacturers, dealers, assemblers, re-conditioners, auctioneers, bulk consumers, authorized recyclers and importers have to file half yearly returns on sale, collection of used batteries and quantity sent to registered/authorized recyclers. The rules also provide for registration/authorization of dealers by SPCBs and registration of importers by CPCB. Dealers, who are key stakeholders in these roles have to file half yearly returns to manufacturers, who in turn have to file compiled half yearly returns to SPCBs. Manufacturers are required to manage channelization through their dealer network and also through their collection centres. One of the main responsibilities of manufacturers is also to create awareness among the consumers and to implement take-back system for the end of life batteries. produced by them.

The Gas Cylinder Rules 2016 (Amended in 2019)

The Department of Labour, Government of India has declared compressed gas filled in metallic containers as explosives under Section 17 of the Explosives Act, 1884 (IV of 1884) ("Act"). The Central Government in exercise of powers under Section 5 and Section 7 of the said Act had promulgated the Gas Cylinder Rules, 2016 ("Rules") to regulate filling, possession, transport and import of such gases. The objective of these Rules is to ensure safety of the public engaged in the activity of filling, possession, transport and import of such gases in compressed or liquefied state. A person can fill or possess such cylinders filled with compressed gas only unless they have duly obtained the license from Chief Controller certifying the compliance with the construction standards along with availability of necessary test and inspection certificates. It is further stated that if a compressed gas filling station acts in a manner dangerous and defective to endanger public safety or bodily safety of any person in opinion of the Chief Controller, then the Chief Controller can order for such act to be remedied within the period so specified in the order. The licenses can be transferred or amended by Chief Controller on application with fee submitted by the licensee. The license shall be suspended or cancelled if there is any non-compliance with the provisions of Explosives Act, 1884, the Gas Cylinder Rules and other rules framed under the said Act or the conditions of the licence or any order by Central Government.

The Electricity Act, 2003, ("Electricity Act") and The Electricity Rules, 2005 ("Electricity Rules")

The Electricity Act regulates and governs the generation, transmission and distribution of electricity in India, including by specification of safety standards in relation to the same. The Electricity Act also controls the transmission and use of electricity, including through specifying action to be taken in relation to any electric line or appliance under the control of a consumer, for the purpose of eliminating or reducing the risk of personal injury and damage to property. Pursuant to the Electricity Act, every licensee must supply electricity only through the installation of a correct meter in accordance with the regulations as prescribed by the Central Electricity Authority. The Central and State Electricity Regulatory Commissions, are empowered to adjudicate upon matters relating to any non-compliance in this regard. Additionally, the Electricity Act levies penalties, including imprisonment, for tampering with electricity meters and for the use of unauthorized electricity meters.

Foreign Exchange Laws

Foreign Exchange Management Act, 1999 (the "FEMA")

The primary exchange control legislation in India is the FEMA. Pursuant to FEMA, the GoI and the RBI have promulgated various regulations, rules, circulars and press notes in connection with various aspects of foreign exchange control.

Foreign Trade (Development and Regulation) Act, 1992 ("FTA")

In India, the main legislation concerning foreign trade is FTA. The FTA read along with relevant rules provides for the development and regulation of foreign trade by facilitating imports into, and augmenting exports from, India and for matters connected therewith or incidental thereto.

As per the provisions of the Act, the Government: (i) may make provisions for facilitating and controlling foreign trade; (ii) may prohibit, restrict and regulate exports and imports, in all or specified cases as well as subject them to exemptions; and (iii) is authorized to formulate and announce an export and import policy and also amend the same from time to time, by notification in the Official Gazette.

FTA read with the Indian Foreign Trade Policy 2015 - 2020 (extended up to September 30, 2021) provides that no export or import can be made by a company without an Importer-Exporter Code "IEC" Number unless such person or company is specifically exempt. An application for an importer exporter code number has to be made to the office of the Joint Director General of Foreign Trade, Ministry of Commerce. An importer-exporter code number allotted to an applicant is valid for all its branches, divisions, units and factories. Failure to obtain the IEC number shall attract penalty under the FTA.

Export Promotion Capital Goods Scheme ("The EPCG Scheme")

The EPCG Scheme provides that importers can benefit from reduced duties on the import of capital goods provided that they fulfil an export obligation to export a prescribed amount of their goods manufactured or services rendered (such amount being a multiple of the duty saved) within a specified period. Export obligations can be fulfilled by physical exports or by way of "deemed exports", which are transactions deemed to be exports.

Customs Act, 1962 ("Customs Act")

The Customs Act, as amended, regulates import of goods into and export of goods from India by providing for levy and collection of customs duties on goods in accordance with the Customs Tariff Act, 1975. Any Company requiring to import or export goods is first required to get registered under the Customs Act and obtain an Importer Exporter Code under FTDR. Customs duties are administrated by Central Board of Indirect Tax and Customs under the Ministry of Finance.

Environmental laws

The Environment (Protection) Act, 1986 ("EPA") read with The Environment (Protection) Rules, 1986

The EPA has been enacted for the protection and improvement of the environment. It stipulates that no person carrying on any industry, operation or process shall discharge or emit or permit to be discharged or emit any environmental pollutant in excess of such standards as may be prescribed. Further, no person shall handle or cause to be handled any hazardous substance except in accordance with such procedure and after complying with such safeguards as may be prescribed. EPA empowers the Central Government to take all measures necessary to protect and improve the environment such as laying down standards for emission or discharge of pollutants, providing for restrictions regarding areas where industries may operate and generally to curb environmental pollution.

Water (Prevention and Control of Pollution) Act, 1974 ("Water Act")

The Water Act aims to prevent and control water pollution as well as restore water quality by establishing and empowering the relevant state pollution control boards. Under the Water Act, any individual, industry or institution discharging industrial or domestic waste into water must obtain the consent of the relevant state pollution control board, which is empowered to establish standards and conditions that are required to be complied with.

Air (Prevention and Control of Pollution) Act, 1981 ("Air Act")

Under the Air Act, the relevant state pollution control board may inspect any industrial plant or manufacturing process and give orders, as it may deem fit, for the prevention, control and abatement of air pollution. Further, industrial plants and manufacturing processes are required to adhere to the standards for emission of air pollutants laid down by the relevant state pollution control board, in consultation with the Central Pollution Control Board. The relevant state pollution control board is also empowered to declare air pollution control areas. Additionally, consent of the state pollution control board is required prior to establishing and operating an industrial plant. The consent by the state pollution control board may contain provisions regarding installation of pollution control equipment and the quantity of emissions permitted at the industrial plant.

The Noise Pollution (Regulation and Control) Rules, 2000 (Amended 2017) ("Noise Regulation Rules")

The Noise Regulation Rules regulate noise levels in industrial (75 decibels in day time and 70 decibels in night time), commercial (65 decibels in day time and 55 decibels in night time), residential zones (55 decibels in day time and 45 decibels in night time) and silence zone (50 decibels in day time and 40 decibels in night time) and set ambient air quality standards in respect of noise for different areas/ zones. The Noise Regulation Rules also establish zones of silence of not less than 100

meters near hospitals, educational institutions, courts etc. Penalty for non-compliance with the Noise Regulation Rules shall be under the provisions of the EPA.

The Hazardous Wastes (Management, Handling and Transboundary Movement) Rules, 1989 (Amended in 2016) ("Hazardous Waste Management Rules 2016")

The Hazardous Wastes Rules set out the regulations for management and disposal of environmental waste. It mandates that every facility generating hazardous waste must obtain prior approval from the relevant state pollution control board. Particular attention must be paid to the recycling the hazardous waste. In the case of improper handling and disposal, every occupier transporter and the operator of a facility generating hazardous waste are liable for environmental damage and penalties thereunder.

The Manufacture, Storage and Import of Hazardous Chemicals Rules, 1989 ("Hazardous Chemical Rules")

Pursuant to the Environment Protection Act, the Central Government is empowered to make rules pertaining to any industry which deals with any hazardous chemical, including flammable gases and liquids. An elaborate list of chemicals, and the quantity limits is provided under the Schedules of the rules. The Hazardous Chemical Rules also deal with the procedure to be followed in the case a major accident occurs, including whom to notify and how. Further, a full safety report on the concerned activity must be submitted with the information specified to the concerned authority, within the time limit.

Bio Medical Waste (Management & Handling) Rules (Amended 2016)

The Bio Medical Waste (Management & Handling) Rules (hereinafter "BMW") apply to all persons who generate, collect, receive, store, transport, treat, dispose or handle biomedical waste in any form. We are required to obtain an authorization under the BMW Rules for the generation of bio-medical waste to ensure that such waste is handled without any adverse effect to human health and the environment and to set up bio–medical waste treatment facilities as prescribed under the BMW Rules, including pre-treating laboratory and microbiological waste, and proving training to health care workers and others involved in handling bio-medical waste. We are also required to submit an annual report to the prescribed authority and also to maintain records related to the generation, collection, storage, transportation, treatment, disposal, and/ or any form of handling of biomedical waste in accordance with the BMW Rules and the guidelines issued thereunder. The prescribed authority may cancel, suspend or refuse to renew an authorization, if for reasons to be recorded in writing, the occupier/operator has failed to comply with any of the provisions of Environment Protection Act, 1986 or BMW Rules.

E-Waste (Management), 2016 ("E-Waste Rules")

The E-Waste Rules apply to every manufacturer, producer, consumer, bulk consumer, collection centres, dealers, e-retailer, refurbisher, dismantler and recycler involved in manufacture, sale, transfer, purchase, collection, storage and processing of e-waste or electrical and electronic equipment as classified under the E-Waste Rules, including their components, consumables, parts and spares which make the product operations. The E-Waste Rules mandate that a manufacturer must obtain an authorisation from the state pollution control board and also submit annual returns to the same Authority. Producers of such e-waste also have extensive responsibilities and obligations and may come under the scrutiny of either the central pollution control board. The manufacturer, producer, importer, transporter, refurbisher, dismantler and recycler shall be liable for all damages caused to the environment or a third party due to improper handling and management of the e-waste and may have to pay financial penalties as levied for any violation of the provisions under these rules by the state pollution control board with the prior approval of the central pollution control board.

The Public Liability Insurance Act, 1991 ("Public Liability Act")

The Public Liability Act, along with the Public Liability Insurance Rules, 1991, require the owner to contribute towards the environment relief fund of a sum equal to the insurance premium paid to the insurer. Further, a liability is imposed on the owner or controller of hazardous substances, in relation to death/injury of a person, or any damage to property arising out of an accident involving such hazardous substances. Vide notification, the Central Government has enumerated a list of hazardous substances covered by the legislation

Special Economic Zones Act, 2005 ("SEZ Act") and Special Economic Zones Rules, 2006 ("SEZ Rules")

The SEZ Act provides for the establishment, development and management of special economic zones for the promotion of exports. The SEZ Act constitutes a Board of Approval to whom any person wishing to establish a special economic zone may make a proposal. The Central Government has the power to notify specially identified areas as special economic zones, based on communications received from the Board of Approval regarding such a proposal and the fulfilment of certain requirements by the person making such a proposal. The SEZ Act empowers the Central Government to appoint a development commissioner to ensure the speedy development of a special economic zone and the promotion of exports therefrom. Any person intending to set up a unit for carrying on authorised operations in a special economic zone may submit a proposal to the development commissioner. Any goods or services exported out of, or imported into, or procured from the rest of India excluding special economic zones, by a unit in a special economic zone or a developer of a special economic zone, shall, subject to the terms and conditions prescribed, be exempt from the payment of taxes, duties or cess under the specified enactments. The SEZ Rules prescribe the procedure for the establishment of a special economic zone, the procedure for the establishment of a unit within a special economic zone, and the terms and conditions for the grant of permission to operate within a special economic zone by the development commissioner.

Plastic Waste Management Rules, 2016

The Ministry of Environment, Forest and Climate Change published the Plastic Waste Management Rules, 2016 with the aim of facilitating collection and recycling of plastic waste. It delegates responsibility to the waste generators for waste segregation and disposal. Plastic Waste Management (Amendment) Rules, 2018 prescribed a central registration system for the registration of the producer/importer/brand owner. Recently, the government has proposed draft Plastic Waste Management Rules, 2021 which aims to ban the manufacture, import, stocking, distribution, sale and use of specific single use plastic from January 1,2022. The draft has also extended the applicability of rules to brand owner, plastic waste processor, including the recycler and co-processor etc.

Labour laws

Factories Act, 1948

The Factories Act, 1948, as amended (the "Factories Act"), defines a "factory" to cover any premises which employs 10 or more workers on any day of the preceding 12 months and in which manufacturing process is carried on with the aid of power or any premises where at least twenty workers are employed in a manufacturing process. Each state government has enacted rules in respect of the prior submission of plans and their approval for the establishment of factories and registration and licensing of factories. The Factories Act provides that an occupier of a factory i.e. the person who has ultimate control over the affairs of the factory and in the case of a company, any one of the directors, must ensure the health, safety and welfare of all workers. There is a prohibition on employing children below the age of fourteen years in a factory. The Factories Act also provides for imposition of fines and imprisonment of the manager and occupier of the factory in case of any contravention of the provisions of the Factories Act.

Other Employment Laws

In order to rationalize and reform labour laws in India, the Government has enacted four labour codes that would subsume primarily all of the central labour laws and would collectively form the governing labour legislations, as and when brought into effect. These four codes are:

- (a) Code on Wages, 2019, which regulates and amalgamates wage and bonus payments and subsumes four existing laws namely the Payment of Wages Act, 1936, the Minimum Wages Act, 1948, the Payment of Bonus Act, 1965, Professional Tax Act, 1975, Workmen Compensation Act, 1923, and the Equal Remuneration Act, 1976. It regulates, *inter alia*, the minimum wages payable to employees, the manner of payment and calculation of wages and the payment of bonus to employees.
- (b) Industrial Relations Code, 2020, which consolidates and amends laws relating to trade unions, the conditions of employment in industrial establishments and undertakings, and the investigation and settlement of industrial disputes. It subsumes and simplifies the Trade Unions Act, 1926, the Industrial Employment (Standing Orders) Act, 1946 and the Industrial Disputes Act, 1947.

- (c) Code on Social Security, 2020, which amends and consolidates laws relating to social security, and subsumes various social security related legislations, *inter alia* including the Employee's State Insurance Act, 1948, the Employees' Provident Funds and Miscellaneous Provisions Act, 1952, the Maternity Benefit Act, 1961 and the Payment of Gratuity Act, 1972. It governs the constitution and functioning of social security organisations such as the Employee's Provident Fund and the Employee's State Insurance Corporation, regulates the payment of gratuity, the provision of maternity benefits and compensation in the event of accidents that employees may suffer, among others.
- (d) **The Occupational Safety, Health and Working Conditions Code, 2020**, consolidates and amends the laws regulating the occupational safety and health and working conditions of the persons employed in an establishment. It replaces 13 old central labour laws including the Contract Labour (Regulation and Abolition) Act, 1970 and received the presidential assent on 28 September 2020.
- (e) Sexual Harassment of Women at Workplace (Prevention, Prohibition and Redressal) Act, 2013 (the "Prevention of Sexual Harassment Act") and rules thereunder: In order to curb the rise in sexual harassment of women at workplace, the Prevention of Sexual Harassment Act was enacted for prevention and redressal of complaints and for matters connected therewith or incidental thereto. Every employer should also constitute an "Internal Complaints Committee" and every officer and member of the company shall hold office for a period of not exceeding three years from the date of nomination, to allow for women to file complaints with ease.

These codes shall become effective on the day that the Government shall notify for this purpose.

Intellectual Property Law

The Trade Marks Act, 1999 ("Trademarks Act")

The Trademarks Act provides for the application and registration of trademarks in India for granting exclusive rights to marks such as a brand, label and heading and obtaining relief in case of infringement. The Trademarks Act also prohibits any registration of deceptively similar trademarks or compounds, among others. It also provides for infringement, falsifying and falsely applying trademarks.

Taxation related Laws

The Goods and Services Tax ("GST") is levied on supply of goods or services or both jointly by the Central Government and State Governments. GST provides for imposition of tax on the supply of goods or services and will be levied by the Central Government and by the state government including union territories on intra-state supply of goods or services. Further, Central Government levies GST on the inter-state supply of goods or services. The GST is enforced through various acts viz. Central Goods and Services Act, 2017 ("CGST"), relevant state's Goods and Services Act, 2017 ("SGST"), Union Territory Goods and Services Act, 2017 ("UTGST"), Integrated Goods and Services Act, 2017 ("IGST"), Goods and Services (Compensation to States) Act, 2017 and various rules made thereunder.

Further, the Income-tax Act, 1961 (the "Income Tax Act") is applicable to every company, whether domestic or foreign whose income is taxable under the provisions of the Income Tax Act or rules made there under depending upon its "Residential Status" and "Type of Income" involved. The Income Tax Act provides for the taxation of persons resident in India on global income and persons not resident in India on income received, accruing or arising in India or deemed to have been received, accrued or arising in India. Every company assessable to income tax under the Income Tax Act is required to comply with the provisions thereof, including those relating to tax deduction at source, advance tax, minimum alternative tax, etc. In 2019, the Government has also passed an amendment act pursuant to which concessional rates of tax are offered to a few domestic companies and new manufacturing companies.

HISTORY AND CERTAIN CORPORATE MATTERS

Brief history of our Company

Our Company was incorporated on March 28, 2008 at Mysore, Karnataka as a private limited company under the Companies Act, 1956, with the name 'Kaynes Technology India Private Limited' pursuant to a certificate of incorporation granted by the RoC. Subsequently, the name of our Company was changed to 'Kaynes Technology India Limited' upon conversion of our Company into a public company pursuant to a special resolution passed by our Shareholders on March 24, 2022 and the fresh certificate of incorporation was issued by the RoC consequent upon change of name on conversion to public limited company on March 31, 2022.

Changes in the Registered Office of our Company

There has been no change in the registered office of our Company since incorporation.

Main Objects of our Company

The main objects contained in the Memorandum of Association of our Company are as follows:

- 1. To takeover the business of Kaynes Technology (Proprietary concern) with all its assets & liabilities as a going concern.
- 2. To carry on the business as designers, developers, manufacturers, subcontractors, assemblers, consultants, outsourcing agents, marketing agents, advisors, procurers, traders and any other function in mechanical, electrical, electromechanical, electro-pneumatic, electronic, semiconductor and/or hybrid technology equipments, subassemblies, components, parts, consumables etc.
- 3. To carry on the business of designers, developers, manufacturers, contract manufacturers, assemblers, proto-type developers, integrators, subcontractors, market consultants, agents, advisors, suppliers, procurer, traders, importers, exporters and any other functionary in all kinds of Software, analog and digital signal generation, processing, measurement, transmission, storage and display devices including but not restricted to Hardware, software, peripherals, Auxiliary and ancillary equipment for; computers, computer peripherals, software, process equipment, defence, strategic electronics, logistics, transportation, avionics, space and satellite equipments, telecommunication (fixed line and mobile), radio, wireless communication, satellite communication, test and measurement equipments, industrial control and signalling, audio & video equipments, entertainment and gaming equipments etc., used in Industrial, home, government, defence sector, etc, for domestic and overseas customers.
- 4. To undertake system design, system architecting, prototyping, development, computer aided design, programming, maintenance, integration, system implementation, program/data compilation, data validation and verification, system security, network & data security, statistical analysis, testing, certifications, etc. of Hardware & software for domestic and overseas customer on assignment and/or turnkey basis and to set up, acquire, operate manufacturing, assembling, programming, development facilities or plants in India and other countries for the above activities and to undertake & act as consultants, technical advisors, service providers, etc. for the activities listed above.
- 5. To provide, establish, maintain, run, develop and manage or take over and administer institutions or other bodies of all descriptions to impart education and to aid, assist in the establishment, maintenance of all types of industrial, technical, vocational and other arts, crafts, science schools and colleges and institutions, hostels, book banks, and libraries for the benefit of the students and generally, all acts of educational institutions, whether general, technical, vocational, professional or of all description whatsoever for the welfare and uplift of the general public and for this purpose, to provide greater educational opportunities to the growing needs of the community by developing full-fledged school, college or polytechnic and establish auxiliary institutions such as automobile workshop, training school, printing press, canteen, hostels, mess and facilitate up-gradation of skill.
- 6. To promote, establish, run, support, manage and administrate entrepreneur development initiatives to support

entrepreneurs/other institutions to foster entrepreneurial abilities and to help foster industrialization and provide employment through such initiatives, and to associate with foreign research institutions and to promote research and development, to do such other lawful things as are incidental and ancillary or conducive to the attainment of any of the objects.

- 7. To promote, establish, run, support, manage, and administrate centres of excellence, training and research institutions, institutions for management studies and business schools and education, polytechnic institutions, college of engineering and technology, vocation and industrial training institutions, college of arts, science, schools, and research institutions for the activities in the above area.
- 8. To institute, establish, run and maintain a separate research and development wing/s for the purpose of conducting research and development of appropriate curriculum material in various subject areas including environmental protection with a view to increase the general level of education among the interior rural public and in various trades like machinist, mechanical, electrical, electronic, computers, dye and tool making metal work, manufacturing systems, software and information technology, which would lead to improved and effective manufacturing processes and systems of any industry in India and promotion of action research projects in all subject areas, trades and technical fields.

The main objects clause as contained in the Memorandum of Association enables our Company to undertake its existing business.

Amendments to the Memorandum of Association

Set out below are the amendments that have been made to our Memorandum of Association in the ten years preceding the date of this Red Herring Prospectus.

Date of Shareholders' Resolution	Nature of Amendment
March 14, 2016	Clause V of the MoA was amended to reflect the increase in the authorized share capital of our Company from ₹50,000,000 divided into 5,000,000 Equity Shares of ₹10 each, to ₹70,000,000 divided into 7,000,000 Equity Shares of ₹10 each
September 28, 2018	 Clause III of the MoA was amended by addition of the following new sub clauses after the existing sub-clause 4: 5. To provide, establish, maintain, run, develop, and manage or takeover and administer institutions or other bodies of all descriptions to impart education and to aid, assist in the establishment, maintenance of all types of industrial, technical, vocational, and other arts, crafts, science, schools, and colleges and institutions, hostels, banks, libraries for the benefit of the students and generally, all acts of educational institutions, whether general technical, vocational, professional, or of all description whatsoever for the welfare and uplift of the general public and for this purpose, to provide greater educational opportunities to the growing needs of the community by developing full-fledged school, college, polytechnic and establish auxiliary institutions such as automobile workshop, training school, printing press, canteen, hostel, mess, and facilitate upgradation of skill. 6.To promote, establish, run, support, manage, and administrate entrepreneur development initiatives to support entrepreneurs/other institutions to foster entrepreneurial abilities and to help foster industrialization and provide employment through such initiatives, and to associate with foreign research institutions and to promote research and development, to do such other lawful things as are incidental and ancillary or conducive to the attainment of any of the objects. 7.To promote, establish, run, support, manage and administrate centres of excellence, training, and research institutions for management studies and business schools and education, polytechnic institutions, college of engineering and technology, vocation and industrial training institutions, college of arts, science, schools and research institutions for the activities in the above areas. 8.To institute, establish, run, and maintain a separate research and development wing for the purpose of conducting rese

	environmental protection with a view to increase the general level of education among the interior rural public and in various traits like mechanist, mechanical, electrical, electronic, computers, dye and tool making metal work, manufacturing systems, software and information technology which would lead to improved and effective manufacturing processes and systems of any industry in India and promotion of action research projects in all subject areas, trades, and technical fields."
June 5, 2020	Clause V of the MoA was amended to reflect the increase in the authorized share capital of the Company from ₹70,000,000 divided into 7,000,000 Equity Shares of ₹10 each, to ₹100,000,000 divided into 9,000,000 Equity Shares of ₹10 each and 1,000,000 Preference Shares of ₹10 each.
November 11, 2020	Clause V of the MoA was amended to reflect the reclassification in the authorized share capital of the Company from ₹100,000,000 divided into 9,000,000 Equity Shares of ₹10 each and 1,000,000 Preference Shares of ₹10 each to 8,000,000 Equity Shares of ₹10 each and 2,000,000 Preference Shares of ₹10 each.
February 21, 2022	Clause V of the MoA was amended to reflect the increase in the authorized share capital of the Company from ₹100,000,000 divided into 8,000,000 Equity Shares of ₹10 each and 2,000,000 Preference Shares of ₹10 each to ₹65,000,000 divided into 63,000,000 Equity Shares of ₹10 each and 2,000,000 Preference Shares of ₹10 each.
March 24, 2022	The name of our Company was changed from "Kaynes Technology India Private Limited" to "Kaynes Technology India Limited", consequent upon conversion of our Company from a private limited company to a public limited company.
April 8, 2022	Clause V of the MoA was amended to reflect the increase in the authorized share capital of the Company from ₹65,000,000 divided into 63,000,000 Equity Shares of ₹10 each and 2,000,000 Preference Shares of ₹10 each to ₹72,000,000 divided into 70,000,000 Equity Shares of ₹10 each and 2,000,000 Preference Shares of ₹10 each.

Major events and milestones of our Company

The table below sets forth the major events and milestones in the history of our Company:

Calendar Year	Particulars
1988	Established as a manufacturing enterprise
1995	Obtained ISO 9001:2000 certification for printed circuit board assemblies and electronic manufacturing services.
2000	Obtained approval for setting up of 100% hardware export oriented unit under the electronic hardware technology park scheme of government of India for manufacture of populated printed circuit boards
2001	Commenced our exporting operations
2004	New unit in Himachal Pradesh for resale of printed circuits board assemblies
2006	Established manufacturing facility (micro enterprise) in Uttarakhand
2006	Entered into memorandum of understanding with NS-SBU Bharat Electronics Limited, Bengaluru for contract manufacturing of PCB assemblies, modules and sub-units
2008	Incorporation of our Company
2008	Established our Subsidiary, Kaynes Technology Europe GmbH, a limited liability corporation at Hunenberg, Switzerland
2008	Takeover of Kaynes Technology, a Proprietorship firm of Ramesh Kunhikannan, by our Company
2009	Established unit in Chennai for undertaking services related to solenoids, electromagnetic relays, inductors, transformers and electro mechanical parts
2009	Expanded our customer base in Europe in line of the purchase orders received.
2010	Received Industry Vertical Specific Quality Management System Certifications for manufacturing and servicing of populated printed circuit boards, electromechanical assemblies and transformer for electronic assemblies
2010	Established a unit at Bengaluru, Karnataka, India
2010	Received Industry Vertical Specific Quality Management System Certifications for manufacturing and servicing of populated printed circuit boards, electromagnetic assemblies and cable harness for electronic assemblies for aerospace application
2011	Received Industry Vertical Specific Quality Management System Certifications for the custom manufacture of populated printed circuit board assemblies, electromechanical assemblies and Patient Monitoring Systems
2012	Established manufacturing facility in Mysore, Karnataka, India
2013	Commenced exporting of our products to Australia and Malaysia
2016	Established manufacturing facility in Manesar, Gurugram, Haryana, India
2016	Collaboration with Qualcomm Technologies Incorporation for design and manufacturing of software tools and hardware tools for various devices
2020	Impetus towards embedded system, design and IOT solutions and design skills enhancement
2021	Commenced exporting of sensor electric assembly to Phoenix, Arizona

Calendar Year	Particulars
2021	Growth in aerospace, defence, power electronics and expansion into consumer electronics
2022	Received approval under the Production Linked Incentive Scheme for White Goods (Air Conditioner and LED Lights)

Key Awards, Accreditations and Recognition

The table below sets forth the some of the key awards, accreditation, and recognition:

Calendar Year	Particulars			
2005-2006	State Export Excellence Award, Government of Karnataka presented by the Visvesvaraya Industrial Trade			
	Centre			
2007-2008	State Export Excellence Award, Government of Karnataka presented by the Visvesvaraya Industrial Trade			
	Centre			
2007	Special recognition Award "National Award – 2007 for outstanding entrepreneurship efforts" by Ministry of			
	Micro, Small and Medium Enterprises, Government of India			
2013	Plaque of honour for outstanding achievements in manufacturing and corporate social responsibility by the			
	Mysore District Parents association for empowering developmentally disabled			
2014	Platinum Award for being rated as the highest scoring SMEs in India by the SKOCH Group			
2014	SKOCH merit certificate for qualifying amongst India's Best SMEs by the SKOCH-2014 Group			
2015	Award for Best Electronics Manufacturing Company at the IESA- Technovation Awards by India Electronics			
	& Semiconductor Association			
2015-2016	Award for High Growth in Electronic Hardware Exports - Tier II & III region at the STPI Export Awards 2015-			
	2016 by Software Technology Parks of India			
2016	Make in India -Emerging Entrepreneur Award by India Today Group			
2016	Excellence Award by NCQC, Raipur Quality Circle Forum of India			
2017-2018	Export Excellence Award for highest exports in electronics hardware sector presented by Ministry of Commerce			
	& Industry, Government of India			
2018	First Prize (MSE) in the Excellence in Manufacturing component at the Elcina defEnnovation Awards			
2018	Winner at the Hand Soldering Competition by IPC India			
2018	Award for Entrepreneur of the Year (Trendsetter-Manufacturing) by CII Connect			
2018	ELCINA defEnnovation Award for Excellence in Manufacturing - Components, MSME Category by Elcina			
2022	ELCINA defEnnovation Award for Excellence in Manufacturing – Product (large scale)			

Details regarding material acquisitions or divestments of business/undertakings, mergers, amalgamation, or revaluation of assets in the last 10 years

Our Company has not acquired any business/ undertakings, and has not undertaken any mergers, amalgamations or any revaluation of assets, in the last ten years.

Details of Guarantees given to third parties by our Promoter participating in the Offer for Sale

As on the date of this Red Herring Prospectus, Ramesh Kunhikannan, the Promoter Selling Shareholder, has issued the following guarantees to third parties. These guarantees are in the nature of personal guarantees and have been issued towards contractual obligations in respect of loans availed by our Company and our Subsidiaries:

Sr. No.	Lender	Borrower (s)	Type of facility	Sanctioned amount (₹ in million)
1	Canara Bank	Kaynes Technology India Limited	Cash credit	360.00
3	Canara Bank	Kaynes Technology India Limited	Customer Bill Discounting	100.00
4	Canara Bank	Kaynes Technology India Limited	Packing Credit	100.00

Total				2,703.18
14	The South Indian Bank Limited	Kaynes Technology India Limited	Term loan	2.98
13	The Saraswat Co-op Bank Limited	Kaynes Technology India Limited	Term loan	11.59
12	Sundaram Finance Limited	Kaynes Technology India Limited	Term loan	75.21
11	State Bank of India	Kaynes Technology India Limited	Term loan	33.40
10	State Bank of India	Kaynes Technology India Limited	Cash credit	170.00
9	IndusInd Bank	Kaynes Technology India Limited	Cash credit	300.00
8	HDFC Bank Limited	Kaynes Technology India Limited	Term loan	150.00
7	HDFC Bank Limited	Kaynes Technology India Limited	Customer Bill Discounting	400.00
6	HDFC Bank Limited	Kaynes Technology India Limited	Cash credit	900.00
5	Canara Bank	Kaynes Technology India Limited	Letter of Credit	100.00

The abovementioned guarantees are typically effective for a period till the underlying loan is repaid by the respective borrower. The financial implications in case of default by the relevant borrower would entitle the lenders to invoke the personal guarantee given by respective guarantors to the extent of outstanding loan amount.

Time and cost over-runs

There have been no time and cost over-runs in respect of our business operations.

Defaults or re-scheduling, restructuring of borrowings with financial institutions/banks

There have been no defaults or re-scheduling/ re-structuring in relation to borrowings availed by our Company from any financial institutions or banks.

For further information of our financing arrangements, please see the section entitled "Financial Indebtedness" on page 392.

Lock-out and strikes

As on the date of this Red Herring Prospectus, there have been no lockouts or strikes at any time in our Company.

Accumulated Profits or Losses

There are no accumulated profits and losses of any Subsidiaries that are not accounted for by our Company in the Restated Consolidated Financial Statements.

Significant financial and strategic partners

As of the date of this Red Herring Prospectus, our Company does not have any significant financial or strategic partners.

Details of shareholders' agreements

Except as disclosed below, there are no subsisting shareholders' agreements as on the date of this Red Herring Prospectus.

Share subscription cum shareholders' agreement dated October 22, 2021 between the Company, Ramesh Kunhikannan, Savitha Ramesh, Freny Firoze Irani ("Investor 1") and Ganesh Cherapuram Balasubramanian ("Investor 2" and together with Investor 1 "Investors")

Our Company has entered into a share subscription cum shareholders' agreement dated October 22, 2021 ("SHA 1"), for

subscription and allotment of securities' of our Company to the Investors. Pursuant to the terms of the SHA 1, certain investments were made in our Company aggregating to ₹ 200 million: (i) Investor 1 subscribed to 250,000 CCPS and (ii) Investor 2 subscribed to 10 Equity Shares of face value of ₹10 each and 83,323 CCPS.

Under the SHA 1, the Investors have been provided certain rights relating to the Company including information right, right to appoint a nominee director, right to appoint observer, transfer restrictions on the Promoters and tag along rights.

Certain provisions of the SHA 1 have been amended by the amendment agreement dated March 22, 2022 ("**SHA Amendment Agreement 1**"). Pursuant to the SHA Amendment Agreement, the Investors have agreed to waive and/or suspend certain rights, obligations and restrictions under the SHA 1 including (i) information rights; (ii) the right to disclose confidential information; (iii) right to appoint a nominee director or observer and (iv) transfer restrictions including the tag-along rights. Additionally, the Investors have consented to certain matters and actions to be undertaken in relation to the Offer. The SHA 1 terminates upon listing of the Equity Shares and all rights thereunder fall away.

Under the SHA Amendment Agreement 1, unless otherwise agreed in writing, in the event the grant of final approval by the Stock Exchanges for listing and trading of the Equity Shares pursuant to the Offer does not occur on or before July 31, 2023 or an earlier date on which the Board decides not to undertake the Offer or such other date as may be agreed by the parties to the SHA Amendment Agreement in writing or if the Offer process has been formally abandoned or cancelled or discontinued or withdrawn or postponed by the Board, the SHA 1, existing as of the date immediately prior to the SHA Amendment Agreement, will continue to be valid.

Share subscription cum shareholders' agreement dated December 24, 2021 between the Company, Ramesh Kunhikannan, Savitha Ramesh, and Bharadwaj Turlapati ("Investor 3")

Our Company has entered into a share subscription cum shareholders' agreement dated December 24, 2021 ("SHA 2") for subscription and allotment of securities of our Company to Investor 3. Pursuant to the terms of the SHA 2, certain investments were made in our Company by Investor 3 aggregating to \gtrless 2,75,00,000 by subscribing to (i) 10 Equity Shares of face value of $\end{Bmatrix}$. 10 each and (ii) 45,823 compulsorily convertible cumulative participating preference shares of face value of $\end{Bmatrix}$ 10 each ("CCPS").

Under the SHA 2, the Investors have been provided certain rights relating to the Company including information right, transfer restrictions on the Promoters and tag along rights.

Certain provisions of the SHA 2 have been amended by the amendment agreement dated March 22, 2022 ("**SHA Amendment Agreement 2**"). Pursuant to the SHA Amendment Agreement, the Investor 3 has agreed to waive and/or suspend certain rights, obligations and restrictions under the SHA 2 including (i) information rights; (ii) the right to disclose confidential information; and (iii) transfer restrictions including the tag-along rights. Additionally, the Investor 3 has consented to certain matters and actions to be undertaken in relation to the Offer. The SHA 2 terminates upon listing of the Equity Shares.

Under the SHA Amendment Agreement 2, unless otherwise agreed in writing, in the event the grant of final approval by the Stock Exchanges for listing and trading of the Equity Shares pursuant to the Offer does not occur on or before July 31, 2023 or an earlier date on which the Board decides not to undertake the Offer or such other date as may be agreed by the parties to the SHA Amendment Agreement in writing or if the Offer process has been formally abandoned or cancelled or discontinued or withdrawn or postponed by the Board, the SHA 2, existing as of the date immediately prior to the SHA Amendment Agreement, will continue to be valid.

Share Subscription Agreement dated October 10, 2022 between our Company and Acacia Banyan Partners

Our Company entered into a share subscription agreement dated October 10, 2022, with Acacia Banyan Partners ("**Subscriber** 1") (together with our Company, the "**Parties**") ("**SSA** 1"), pursuant to which the Subscriber 1 has subscribed to 1,439,237 Equity Shares of our Company, on a fully diluted basis, for an aggregate consideration of approximately ₹800.00 million as part of the Pre-IPO Placement.

In terms of SSA 1, in the event the IPO is not undertaken by the Company within 3 (three) months from the closing date (or such extended period agreed between the Parties) or if the Board or its appointed committee determines that the Company shall

not proceed with the IPO, the Company shall provide such shareholding rights to the Subscriber 1 in the Company as mutually agreed.

The SSA 1 shall be terminated, *inter alia*, if the closing is not achieved within 6 (six) business days from the date of execution, or such additional period as may be mutually agreed between the Parties and upon listing of the Equity Shares of the Company pursuant to the IPO.

Share Subscription Agreement dated October 14, 2022 between our Company and Volrado Venture Partners Fund II

Our Company entered into a share subscription agreement dated October 14, 2022, with Volrado Venture Partners Fund II ("**Subscriber 2**") (together with our Company, the "**Parties**") ("**SSA 2**"), pursuant to which the Subscriber 2 has subscribed to 899,523 Equity Shares of our Company, on a fully diluted basis, for an aggregate consideration of approximately ₹500.00 million as part of the Pre-IPO Placement.

In terms of SSA 2, in the event the IPO is not undertaken by the Company within 3 (three) months from the closing date (or such extended period agreed between the Parties) or if the Board or its appointed committee determines that the Company shall not proceed with the IPO, the Company shall provide such shareholding rights to the Subscriber 2 in the Company as mutually agreed.

The SSA 2 shall be terminated, *inter alia*, if the closing is not achieved within 6 (six) business days from the date of execution, or such additional period as may be mutually agreed between the Parties and upon listing of the Shares of the Company pursuant to the IPO.

Share purchase agreement amongst IIFL Special Opportunities Fund Series-9, IIFL Special Opportunities Fund Series-10 and IIFL High Conviction Fund Series-1 ("Purchasers") and Ramesh Kunhikannan ("Promoter Selling Shareholder") dated October 18, 2022 ("SPA 1")

Our Promoter Selling Shareholder entered into SPA 1 with the Purchasers pursuant to which the Purchasers acquired 807,668 Equity Shares (the "**Sale Shares**") of our Company at ₹619.07 per Equity Share, for an aggregate sale consideration of ₹500 million, of which IIFL Special Opportunities Fund Series-9 acquired 323,067 Equity Shares, IIFL Special Opportunities Fund Series-10 acquired 161,534 Equity Shares and IIFL High Conviction Fund Series-1 acquired 323,067 Equity Shares from the Promoter Selling Shareholder. In terms of SPA 1, our Promoter Selling Shareholder sold and transferred the Sale Shares to the Purchasers along with all legal and beneficial interest, rights, and title therein, free, and clear of all encumbrances.

Share purchase agreement amongst Ashoka India Equity Investment Trust PLC ("Ashoka") and Ramesh Kunhikannan ("Promoter Selling Shareholder") dated October 19, 2022 ("SPA 2")

Our Promoter Selling Shareholder entered into SPA 2 with Ashoka pursuant to which Ashoka is purchasing 807,668 Equity Shares (the "**Sale Shares**") of the Promoter Selling Shareholder at ₹619.07 per Equity Share, for an aggregate sale consideration of ₹500 million. In terms of SPA 2, the Promoter Selling Shareholder has agreed to sell and transfer the Sale Shares to Ashoka along with all legal and beneficial interest, rights, and title therein, free, and clear of all encumbrances.

Other material agreements

Except as disclosed below, our Company has not entered into any subsisting material agreements, other than in the ordinary course of business of our Company. For details on business agreements of our Company, see "*Our Business*" on page 196.

Joint venture agreement dated October 17, 2018 between our Company, Mohlenhoff GMBH and Business Guardian (together referred to as the "Parties" and individually as "Party") (the "JV Agreement 1")

Our Company has entered into the JV Agreement 1 with Mohlenhoff GMBH and Business Guardian to set up a joint venture as per the terms and conditions stipulated in the JV Agreement 1. In terms of the JV Agreement 1, our Company along with Mohlenhoff GMBH and Business Guardian shall incorporate a new company namely Kaynes International Design & Manufacturing Private Limited, which is designated as our Subsidiary for manufacturing exclusively for the international market. In accordance with the terms of the JV Agreement 1, our Company initially shall hold 100% of the equity share capital but on completion of 24 months, if Mohlenhoff GMBH decides the equity will be allotted to Mohlenhoff GMBH on converting

its trade advance as mentioned in the JV Agreement 1. Further, the total stake to be held by Mohlenhoff GMBH and Business Guardian shall not exceed 33.16% and 60.81% will be with our Company. The board of directors shall be nominated by the Parties in accordance with the JV Agreement. During the term of the JV Agreement, the Parties shall be governed by the non-compete clauses which prohibit them, including, among other things, from directly or indirectly investing or participating in any business or activity as that of the joint venture.

Joint venture agreement dated May 17, 2018 between our Company and Radha Madhav Inc. (together referred to as the "Parties" and individually as "Party") (the "JV Agreement 2")

Our Company has entered into the JV Agreement 2 with Radha Madhav Inc to set up a joint venture as per the terms and conditions stipulated in the JV Agreement 2. In terms of the JV Agreement 2, our Company along with Radha Madhav Inc shall incorporate a new company to undertake business activities in the United States of America. We have incorporated a company namely Kaynes Technology Inc. in USA. This Company has not yet been funded. In accordance with the terms of the JV Agreement 2, our Company shall hold 51% of the equity share capital and 49% of the equity share capital shall be held by Radha Madhav Inc. The board of directors shall be nominated by the Parties in accordance with the JV Agreement 2. During the term of the JV Agreement 2, the Parties shall be governed by the non-compete clauses which prohibit them, including, among other things, from directly or indirectly investing or participating in any business or activity as that of the joint venture.

Memorandum of understanding dated October 13, 2022 between our Company and KEMPL (the "MoU")

Our Company was originally allotted plot no. 27 in Badanguppe Kellamballi Industrial Area in SY No. 388, 387, 118, 241 & 517 of Kellanballi Village, Kasaba hobli, Chamarajanagar, Karnataka, India ("**KTIL Space**") by Karnataka Industrial Area Development Board ("**KIADB**") vide an allotment letter dated August 1, 2022 ("Allotment Letter"). Subsequently, our Company decided to transfer this lease to KEMPL for setting up the new manufacturing facility at Chamarajanagar, Karnataka and accordingly applied to KIADB for effecting such transfer. Upon receipt of such approval, our Company shall transfer/assign the correspondence documents with KIADB, including the Allotment Letter, in the name of KEMPL.

Additionally, our company has also entered into this MoU, in terms of which, if the aforesaid approvals are not received, our Company shall sub-lease the KTIL Space on a long-term lease to KEMPL and KEMPL shall make monthly payments to our Company. Further, the MoU shall remain valid from the date of execution, unless terminated by either of the Parties by providing a written notice of 180 days to any other person. The MoU was entered into between the Parties on an arm's length basis.

Launch of key products or services, entry into new geographies or exit from existing markets, capacity/ facility creation or location of plants

For information on key products or services launched by our Company, or entry into new geographies, capacity/ facility creation or location of plants, please see the section entitled "*Our Business*" on page 196.

Agreements with Key Managerial Personnel, Promoter, Director, or any other employee

There are no agreements entered into by a Key Managerial Personnel or Director or Promoter or any other employee of our Company, either by themselves or on behalf of any other person, with any Shareholder or any other third party with regard to compensation or profit sharing in connection with dealings in the securities of our Company.

Inter-se Arrangement/Agreement

Except as disclosed in "- Other Material Agreements" on page 247, there are no other subsisting inter-se agreements/ arrangements and clauses / covenants which are material and that there are no other clauses / covenants which are adverse / pre-judicial to the interest of the minority / public shareholders. Also, that there are no other subsisting agreements, deed of assignments, acquisition agreements, shareholders' agreement, inter-se agreements, agreements of like nature other than disclosed in this Red Herring Prospectus.

Holding Company

As on the date of this Red Herring Prospectus, our Company does not have a holding company.

Subsidiaries

As of the date of this Red Herring Prospectus, our Company has five Subsidiaries including one foreign subsidiary (incorporated pursuant to a joint venture agreement). For details, see "*Our Subsidiaries*" on page 250.

Joint Ventures

One of our Subsidiaries, Kaynes International Design & Manufacturing Private Limited, has been incorporated pursuant to a joint venture agreement. Additionally, our Company has entered into a joint venture agreement with Radha Madhav Inc., a company based in the United States to form a joint venture, Kaynes Technology Inc. in the United States and the joint venture is engaged in the business of IT staffing, SAP implementation and consultation and product development. For details, see "-*Joint venture agreement dated October 17, 2018 between our Company, Mohlenhoff GMBH and Business Guardian and -Joint venture agreement dated May 17, 2018 between our Company and Radha Madhav Inc.*" on page 248.

Associate Companies

As on the date of this Red Herring Prospectus, our Company does not have an associate company.

OUR SUBSIDIARIES

As of the date of this Red Herring Prospectus, in terms of the Companies Act, 2013, our Company has the following five Subsidiaries including one foreign Subsidiary:

- 1. Kaynes International Design & Manufacturing Private Limited;
- 2. Kemsys Technologies Private Limited;
- 3. Kaynes Technology Europe GMBH;
- 4. Kaynes Embedded Systems Private Limited; and
- 5. Kaynes Electronics Manufacturing Private Limited

Our Organizational Structure:



Relationship: Subsidiary Incorporation: India

Relationship: Subsidiary Incorporation: India

Relationship: Subsidiary Incorporation: Switzerland Incorporation: India

Relationship: Subsidiary Incorporation: India

Further, please see below additional details and ranking (basis the revenue) of our Subsidiaries:

Ranking	Subsidiary	Facility	Operations	Revenue	PAT	EBITDA	EBITDA Margins	Total Borrowings
1	Kaynes International Design & Manufacturing Private Limited	101, 8th Main Road, Hebbal Industrial Area, Mysore – 570016, Karnataka, India	It is involved in end-to- end procurement, assembly, manufacturing and testing of HVAC controllers.	69.57	1.39	2.50	as ended June 3.59%	42.77
2	Kemsys Technologies Private Limited	Address - 1: 2nd Floor, L.K.S Complex 309, 10th Main, 1st Block, Kalyan Nagar, HRBR Layout, Bengaluru – 560043, Karnataka, India Address – 2: Tower-A, 3rd floor, Golden Enclave, HAL Old airport Road,	It provides IOT solutions such as sensors and IO, edge processing, connectivity and monitoring solutions through device engineering, digital engineering, manufacturing and firmware engineering.	6.10	(15.34)	(12.01)	(196.89%)	155.39

		Bangalore- 560017						
3	Kaynes Technology Europe GMBH	Schulhausgässli, 4, CH3098, Köniz-Bern, Suisse, Switzerland No manufacturing facility	It is engaged in consultancy and sales of manufacturing services and related technical services for the electronic manufacturing services industry.	3.97	3.60	0.33	8.28%	-
4	Kaynes Embedded Systems Private Limited	No manufacturing facility	Currently there are no business operations. However, it was incorporated for dealing in embedded computer software technology allied equipment including for computer aided design, manufacturing and telecommunications and to install or hire computer and allied equipment and to run and conduct bureau of computer service and in particular develop, design, programme, conduct feasibility studies and act as advisors in matters relating to management, marketing, and manufacturing	-	-	(0.03)	0.00%	-
5	Kaynes Electronics Manufacturing Private Limited	23-25, Belagola, Food Industrial Estate, Metagalli P.O., Mysuru- 570016, Karnataka, India.	Our Company intends to set up a new facility at Chamarajanagar, Karnataka under this Subsidiary as disclosed in the section "Objects of the Offer".	-	-	-	-	-

(1) Kaynes International Design & Manufacturing Private Limited ("KIDM")

Corporate Information

KIDM was incorporated as a private limited corporation under the laws of the Companies Act, 2013 pursuant to a certificate of incorporation issued by the Registrar of Companies, Central Registration Centre on November 21, 2018. Its corporate identity number is U74999KA2018PTC118692. It has its registered office 23-25, Belagola, Food Industrial Estate, Metagalli PO, Mysuru, Karnataka, India – 570 016.

KIDM is authorized to be engaged in the business of exporting of mechanical, electrical, electromechanical, semi-conductor, and/or hybrid technology equipments, sub assembles, components, parts, consumables, designing, developing, manufacturing, all kinds of software, including analog and digital signal generation as authorized under the objects clause of its memorandum of association.

Capital Structure

The capital structure of KIDM as on the date of this Red Herring Prospectus is as follows:

Particulars	No of equity shares of face value of ₹10 each		
Authorised share capital	10,000,000		
Issued, subscribed and paid-up share capital	157,533		

Shareholding Pattern

The shareholding pattern of KIDM as on the date of this Red Herring Prospectus is as follows:

Name of the Shareholder	Number of shares	Percentage of total shareholding (%)
Kaynes Technology India Limited	149,990	95.21
Ramesh Kunhikannan	10	Negligible
Mohlenhoff GMBH	3,709	2.35
Business Guardians GMBH	3,824	2.42
Total	157,533	100.00

For further details, please see "Our History and Certain Corporate Matters - Joint venture agreement dated October 17, 2018 between our Company, Mohlenhoff GMBH and Business Guardia" on page 247.

Accumulated Profits or Losses

There are no accumulated profits and losses of KIDM, not accounted for, by our Company in the Restated Consolidated Financial Statements.

(2) Kemsys Technologies Private Limited ("KTPL")

Corporate Information

KTPL was incorporated as a private limited company under the Companies Act, 1956 pursuant to a certificate of incorporation issued by the Registrar of Companies, Tamil Nadu, Andaman and Nicobar Islands at Chennai on October 20, 2009. Its corporate identification number is U72900KA2009PTC101281 and currently its registered office is situated at 2nd Floor, L.K.S. Complex 309, 10th Main, 1st Block, Kalyan Nagar, HRBR Layout, Bengaluru, Karnataka, India – 560 043.

KTPL is authorized to be engaged in the business of information technology, engineering services, solution provider and other related services for companies engaged in field of telecom, defense, automotive, embedded technology, product engineering, and to undertake data processing, data acquisition, data transmission, including development, implementation and of software, customised software development and other related activities.

Capital Structure

The capital structure of KTPL as on the date of this Red Herring Prospectus is as follows:

Particulars	No of equity shares of face value of ₹1 each
Authorised share capital	10,000,000
Issued, subscribed and paid-up share capital	5,000,000

Shareholding Pattern

The shareholding pattern of KTPL as on the date of this Red Herring Prospectus is as follows:

Name of the Shareholder	Number of shares	Percentage of total shareholding (%)
Kaynes Technology India Limited	4,999,990	100.00
Ramesh Kunhikannan (Nominee of Kaynes Technology India Limited)	10	Negligible
Total	5,000,000	100

Accumulated Profits or Losses

There are no accumulated profits and losses of KTPL, not accounted for, by our Company in the Restated Consolidated Financial Statements.

(3) Kaynes Technology Europe GMBH

Corporate Information

Kaynes Technology Europe GMBH was incorporated on May 30, 2008 as a limited liability corporation under Swiss Law. Its corporate identification number is CH-170.4.008.122-2. It has its registered office at Schulhausgässli, 4, CH-3098, Köniz-Bern, Suisse, Switzerland.

Kaynes Technology Europe GMBH is authorised to be engaged in consultancy and sales of manufacturing services and related technical services for the electronic manufacturing services industry, as authorized under the incorporation certificate.

Capital Structure

The capital structure of Kaynes Technology Europe GMBH as on the date of this Red Herring Prospectus is as follows:

Particulars	No of common shares of face value of CHF 100 each		
Authorised share capital	450		
Issued, subscribed and paid-up share capital	450		

Shareholding Pattern

The shareholding pattern of Kaynes Technology Europe GMBH as on the date of this Red Herring Prospectus is as follows:

Name of the Shareholder	Number of shares	Percentage of total shareholding (%)
Kaynes Technology India Limited	243	54.00
Sharath Kumar Bhat (Nominee of the Company)	27	6.00
Martin Jahrling	180	40.00
Total	450	100.00

Accumulated Profits or Losses

There are no accumulated profits and losses of Kaynes Technology Europe GMBH, not accounted for, by our Company in the Restated Consolidated Financial Statements.

(4) Kaynes Embedded Systems Private Limited ("KESPL")

Corporate Information

KESPL was incorporated as a private limited company under the Companies Act, 1956 pursuant to a certificate of incorporation issued by the Registrar of Companies, Karnataka at Bangalore on December 16, 2009. Its corporate

identification number is U72200KA2009PTC051856. It has its registered office at 23-25, Belagola, Food Industrial Estate, Metagalli – PO, Mysuru, Karnataka, India – 570 016.

KESPL is authorized to be engaged in dealing in embedded computer software technology allied equipment including for computer aided design, manufacturing and telecommunications and to install or hire computer and allied equipment and to run and conduct bureau of computer service and in particular develop, design, programme, conduct feasibility studies and act as advisors in matters relating to management, marketing, manufacturing, etc.

Capital Structure

The capital structure of KESPL as on the date of this Red Herring Prospectus is as follows:

Particulars	No of equity shares of face value of ₹100 each		
Authorised share capital	50,000		
Issued, subscribed and paid-up share capital	50,000		

Shareholding Pattern

The shareholding pattern of KESPL as on the date of this Red Herring Prospectus is as follows:

Name of the Shareholder	Number of shares	Percentage of total shareholding (%)
Kaynes Technology India Limited	30,000	60.00
Ramarathinam Ramakrishnan	20,000	40.00
Total	50,000	100.00

Accumulated Profits or Losses

There are no accumulated profits and losses of KESPL, not accounted for, by our Company in the Restated Consolidated Financial Statements.

(5) Kaynes Electronics Manufacturing Private Limited ("Kaynes Electronics Manufacturing" or "KEMPL")

Corporate Information

Kaynes Electronics Manufacturing was incorporated as a private limited corporation under the laws of the Companies Act, 2013 pursuant to a certificate of incorporation issued by the Registrar of Companies, Central Registration Centre on March 30, 2022. Its corporate identity number is U29299KA2022PTC159417. It has its registered office 23-25, Belagola, Food Industrial Estate, Metagalli PO, Mysuru, Karnataka, India – 570 016.

Kaynes Electronics Manufacturing is authorized to be engaged in the business as manufacturers, traders, dealers, wholesalers, retailers, importers, and exporters of electronics and electrical, electro-mechanical, electro-pneumatic, electronic, semiconductor and/or hybrid technology equipments, subassemblies, components, parts, consumables etc. Our Company proposes to invest in KEMPL, in order to set up a new manufacturing facility at Chamarajanagar, Karnataka. For further information, please see "*Objects of the Offer*" on page 120.

Capital Structure

The capital structure of Kaynes Electronics Manufacturing as on the date of this Red Herring Prospectus is as follows:

Particulars	No of common shares of face value of ₹ 10 each		
Authorised share capital	100,000		
Issued, subscribed and paid-up share capital	100,000		

Shareholding Pattern

The shareholding pattern of Kaynes Electronics Manufacturing as on the date of this Red Herring Prospectus is as follows:

Name of the Shareholder	Number of shares	Percentage of total shareholding (%)
Kaynes Technology India Limited	9,999	100.00
Ramesh Kunhikannan (Nominee of Kaynes Technology India Limited)	1	Negligible
Total	10,000	100.00

Accumulated Profits or Losses

There are no accumulated profits and losses of Kaynes Electronics Manufacturing, not accounted for, by our Company in the Restated Consolidated Financial Statements.

Interest in our Company

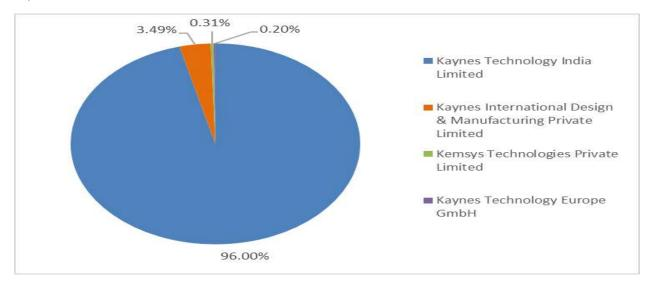
Except as disclosed in the section "*Related Party Transactions*" on page 355, our Subsidiaries do not have or propose to have any business interest in our Company.

Common Pursuits

KIDM and Kaynes Electronics Manufacturing, our Subsidiaries are/will be engaged in lines of business that are similar to our Company. However, we do not perceive any conflict of interest with our Subsidiaries as our Subsidiaries are owned and controlled by us. For details, see "*Our Business*" on page 196. We shall adopt necessary procedures and practices as permitted by law to address any conflict situations, as and when they may arise.

Other Confirmations

Below is the pie-chart for revenue contribution amongst our Company and its Subsidiaries, for the three months ended June 30, 2022:



Note: Kaynes Embedded Systems Private Limited and Kaynes Electronics Manufacturing Private Limited had nil revenue contributions due to non-operation, for the three months ended June 30, 2022

OUR MANAGEMENT

Board of Directors

In terms of the Companies Act and our Articles of Association, our Company is required to have not less than 3 (three) Directors and not more than 15 (fifteen) Directors. As on the date of this Red Herring Prospectus, our Board comprises of 8 (eight) Directors including 3 (three) Executive Director, 5 (five) Independent Directors, 2 (two) of whom are woman Directors.

The following table sets forth details regarding our Board of Directors as of the date of this Red Herring Prospectus:

Sl. No.	Name, date of birth, designation, address, occupation, current term, period of directorship and DIN	Age (years)	Other directorships
1.	Ramesh KunhikannanDesignation: Managing DirectorAddress: 128/11, Rukmini, Emerald Enclave, Belavadi, Mandya – 571606, Karnataka, IndiaDate of birth: February 28, 1964Occupation: BusinessCurrent Term: Period of five years from April 1, 2019 to March 31, 2024Period of Directorship: Since March 28, 2008	58	 Kemsys Technologies Private Limited Kaynes Embedded Systems Private Limited Mvsore ESDM Cluster Kaynes Electro-Plast Private Limited* Wendorhub Solutions Private Limited* Kaynes International Design &Manufacturing Private Limited Kaynes Circuits Private Limited Kaynes Electronics Manufacturing Private Limited
	DIN : 02063167		
2.	 Savitha Ramesh <i>Designation:</i> Chairperson and Whole-time Director <i>Address:</i> 128/11, Rukmani, Emerald Enclave, Belavadi Post, Mandya -571606, Karnataka, India <i>Date of birth:</i> March 4, 1972 <i>Occupation:</i> Business <i>Current Term:</i> Period of five years from April 1, 2019 to March 31, 2024. <i>Period of Directorship:</i> Since March 28, 2008 <i>DIN:</i> 01756684 	50	 Kemsvs Technologies Private Limited Cheyyur Real Estates Private Limited Cheyyur Properties Private Limited Nambi Reality Private Limited Kaynes International Design & Manufacturing Private Limited Kaynes Circuits Private Limited Kaynes Electronics Manufacturing Private Limited
3.	 Jairam Paravastu Sampath Designation: Whole-time Director and Chief Financial Officer Address: 103, Bougainvilla, Sankalp Central Park, Jawa Main Road, Old Jawa Factory, Yadavagiri, Mysuru- 570020, Karnataka, India Date of birth: December 9, 1964 Occupation: Service 	57	 Kaynes Electro-Plast Private Limited* Kaynes Embedded Systems Private Limited

Sl. No.	Name, date of birth, designation, address, occupation, current term, period of directorship and DIN	Age (years)	Other directorships
	<i>Current Term:</i> Period of five years from March 31, 2022 to March 30, 2027		
	Period of Directorship: Since March 10, 2018		
	DIN: 08064368		
4.	Anup Kumar Bhat	65	Metlok Precoat Services Private Limited
	Designation: Independent Director		Metlok Private LimitedKEMS Forgings Limited
	<i>Address:</i> 361, Rainbow Drive, Doddakennahalli, Sarjapur Road, Bengaluru Rural – 560035, Karnataka, India		
	Date of birth: February 21, 1957		
	Occupation: Professional		
	<i>Current Term</i> : Period of five years from January 12, 2022 to January 11, 2027		
	Period of Directorship: Since January 12, 2022		
	DIN: 06470857		
5.	Vivekanandah Ramasamy	63	Tata Electronics Private LimitedMindox Techno India Private Limited
	Designation: Independent Director		Windox Techno India Private Emitted
	Address: Plot no 16 & 17, Maruthi Nagar, Krishnagiri Main Road Hosur, Krishnagiri – 635109, Tamil Nadu, India		
	Date of birth: June 15, 1959		
	Occupation: Professional		
	<i>Current Term:</i> Period of five years from January 12, 2022 to January 11, 2027		
	Period of Directorship: Since January 12, 2022		
	DIN : 06563820		
6.	Koshy Alexander	62	Nil
	Designation: Independent Director		
	<i>Address:</i> 59, 2 nd Main, Jaladarshini Bel Layout, New Bel Road, Bengaluru – 560094, Karnataka		
	Date of birth: July 15, 1960		
	Occupation: Professional		
	<i>Current Term:</i> Period of five years from February 21, 2022 to February 20, 2027		
	Period of Directorship: Since February 21, 2022		

Sl. No.	Name, date of birth, designation, address, occupation, current term, period of directorship and DIN	Age (years)	Other directorships
	DIN : 07896084		
7.	Murali S GDesignation: Independent DirectorAddress: No 8 Shruthi, 515 Housing Colony, Hal 3rd Stage, Bengaluru – 560075, KarnatakaDate of birth: September 26, 1950Occupation: ProfessionalCurrent Term: Period of five years from February 21, 2022 to February 20, 2027Period of Directorship: Since February 21, 2022DIN: 00348902	72	 Sundaram Auto Components Limited Green Infra BTV Limited Green Infra Wind Energy Theni Limited Emerald Haven Development Limited Emerald Haven Realty Limited Emerald Haven Town and Country Private Limited Emerald Haven Towers Limited TVS Housing Limited Emerald Haven Realty Developers (Paraniputhur) Private Limited
8.	Poornima RanganathDesignation: Independent DirectorAddress: No. 187, 37th Cross, 18th Main, 4th T Block, Jayanagar, Bangalore – 560 041, Karnataka, IndiaDate of birth: March 23, 1970Occupation: ProfessionalCurrent Term: Period of five years from March 31, 2022 to March 30, 2027Period of Directorship: Since March 31, 2022DIN: 00349450	52	 Nestoria India Property Search Services Private Limited Xitadel CAE Technologies India Private Limited MCNK Consulting Services Private Limited Avigna Consultancy Services Private Limited

*in the process of striking off

Relationship between our Directors

Except Ramesh Kunhikannan who is the spouse of Savitha Ramesh, none of our Directors are related to each other as on the date of this Red Herring Prospectus.

Brief Biographies of Directors

Ramesh Kunhikannan, is the Promoter and Managing Director of our Company. He has been associated with our Company since incorporation. He holds a bachelor's degree in electrical engineering from National Institute of Engineering, Mysore. He has over 33 years of experience in the electronic manufacturing services industry. He oversees the management function of our Company and together with our senior management is responsible for the implementation of strategy in respect of such management function.

Savitha Ramesh, is the Promoter, Chairperson and Whole-time Director of our Company. She has been associated with our Company since incorporation. She holds a bachelor's degree in commerce from the University of Madras. She has over 25

years of experience in electronic manufacturing services industry. She is responsible for the overall implementation of the manufacturing process and controls compliant with different standard across the Company.

Jairam Paravastu Sampath, is the Whole-time Director and Chief Financial Officer of our Company. He has been associated with our Company since 2011. He holds a bachelor of technology degree in mechanical engineering from the Indian Institute of Technology Madras and a post graduate diploma in management from the Indian Institute of Management, Ahmedabad. He has been leading the finance function of the Company during the recent years. He has over 30 years of experience in manufacturing, operations, sales and marketing. He was the vice president of TVS Group and the chief marketing officer of iPath Technologies Private Limited. He was also associated with Hindustan Motors Limited, TVS Electronics Limited and Sundaram-Clayton Limited.

Anup Kumar Bhat, is an Independent Director of our Company. He has been associated with our Company since 2022. He holds a bachelor's degree in metallurgical engineering from Banaras Hindu University. He has several years of experience and was previously associated with the Ashok Leyland as senior vice president (subsidiary support).

Vivekanandah Ramasamy, is an Independent Director of our Company. He has been associated with our Company since 2022. He holds a bachelor's degree of engineering in electrical and electronics from University of Madras. He has over 30 years of experience and was previously associated with the Titan Engineering and Automation Limited.

Koshy Alexander is an Independent Director on the Board of our Company. He has been associated with our Company since 2022. He holds a bachelor's degree in law from Bangalore University and a post graduate degree of commerce from Bangalore University. He is also an associate member of the Institute of Chartered Accountants of India. He has approx. 34 years of experience in finance. He was previously associated with Bharat Electronics Limited as Director (Finance).

Murali S G is an Independent Director on the Board of our Company. He has been associated with our Company since 2022. He holds a bachelor's degree in commerce from University of Madras. He is also an associate member of the Institute of Chartered Accountants of India. He has over 45 years of experience in finance. He was the Group CFO of TVS Motor Company. He was also associated with Voltas and Unilever group.

Poornima Ranganath is an Independent Director on the Board of our Company. She has been associated with our Company since 2022. She is a law graduate from the National Law School of India University, Bangalore. She has several years of experience. She is Managing Partner of Law Assist, a full-service law firm advising clients on corporate laws, contract negotiations, human resource laws with special focus on foreign companies operating in India.

Details regarding directorships of our Directors in listed companies

None of our Directors is or was a director of any company listed on any stock exchange, whose shares have been or were suspended from being traded on any of the stock exchanges during the five years preceding the date of this Red Herring Prospectus, during the term of his/her directorship in such company.

None of our Directors is, or was a director of any listed company, which has been or was delisted from any stock exchange, during the term of his/her directorship in such company.

Confirmations

Except in their capacity as Promoters of the Company and their shareholding in our Subsidiaries as disclosed in this Red Herring Prospectus, our Directors are not interested as a member in any firm or company which has any interest in our Company.

No consideration in cash or shares or otherwise has been paid or agreed to be paid to any of our Directors or to the firms, trusts or companies in which they are interested as a member by any person either to induce them to become, or to help them qualify as a Director, or otherwise for services rendered by them or by the firm, trust or company in which they are interested, in connection with the promotion or formation of our Company.

Further, none of our Directors have been identified as Wilful Defaulters or Fraudulent Borrowers as defined under the SEBI ICDR Regulations.

None of our Directors has been declared a fugitive economic offender in accordance with the Fugitive Economic Offenders Act, 2018.

Terms of appointment of Executive Directors and Non – Executive Directors and Independent Directors

(1) Remuneration to Executive Directors

Ramesh Kunhikannan

Ramesh Kunhikannan was re-appointed as the Managing Director pursuant to the board resolution dated March 28, 2019. The details of remuneration as approved by the Board in their meeting held on March 31, 2022 and the Shareholders in their meeting held on April 1, 2022 are as follows:

((₹	in	million)	

Particulars	Remuneration
Gross Remuneration (including fixed	18.00 per annum
salary, incentives & increments	
thereto and	
retirement benefits)	

Savitha Ramesh

Savitha Ramesh was re-appointed as the Whole-time Director pursuant to the board resolution dated March 28, 2019. The details of remuneration as approved by the Board in their meeting held on March 31, 2022 and the Shareholders in their meeting held on April 1, 2022 are as follows:

-	(₹ in million)
Particulars	Remuneration
Gross Remuneration (including fixed salary, incentives & increments thereto and retirement benefits)	18.00 per annum

Jairam Paravastu Sampath

Jairam Paravastu Sampath was appointed as the Whole-time Director pursuant to the Board resolution dated March 10, 2018 and shareholders resolution dated June 26, 2018. He was reappointed as the Whole- time Director pursuant to Board resolution dated March 31, 2022 and Shareholders resolution dated April 1, 2022. Later, he was also appointed as the Chief Financial Officer pursuant to the Board resolution dated April 8, 2022. The details of remuneration as approved by the Board in their meeting held on March 31, 2022 and the Shareholders in their meeting held on April 1, 2022 are as follows:

(₹ in million)

Particulars	Remuneration	
Fixed component	4.80	
Variable component	1.20	
Total	6.00	

Further, he is entitled to receive stock options under the ESOP Scheme and has as on date received options in our Company. For further details, please see "*Capital Structure - Employee Stock Option Scheme*" on page 116.

(2) Remuneration to Non - Executive Directors

Pursuant to the Board resolution dated March 31, 2022, each Independent Director is entitled to receive sitting fees of \gtrless 0.04 million per meeting for attending meetings of the Board and sitting fees of \gtrless 0.02 million per meeting for attending meetings of committees of the Board, within the limits prescribed under the Companies Act, 2013, and the rules made thereunder.

Payments or benefits to Directors

In Fiscal 2022, our Company has not paid any compensation or granted any benefit on an individual basis to any of our Directors (including contingent or deferred compensation) other than the remuneration paid to them for such period. The remuneration paid to our Directors in Fiscal 2022 is as follows:

(1) Executive Directors

The managerial remuneration paid to our Executive Directors, for the Financial Year 2022 is as follows:

	(<i>Chi multion</i>)
Name of Director	Remuneration for Financial Year 2022
Ramesh Kunhikannan	13.14
Savitha Ramesh	11.54
Jairam Paravastu Sampath	4.80

(₹ in million)

(2) Non-Executive and Independent Directors

Anup Kumar Bhat, Vivekanandah Ramasamy, Koshy Alexander, Murali S G and Poornima Ranganath were appointed Independent Directors on January 12, 2022, January 12, 2022, February 21, 2022, February 21, 2022 and March 31, 2022, respectively. Accordingly, they were not paid any sitting fees in Financial Year 2022.

Remuneration paid or payable to our Directors by our Subsidiary

There is no remuneration, sitting fees or commission paid or payable by our Subsidiaries to our Directors during Fiscal 2022.

Arrangement or understanding with major Shareholders, customers, suppliers or others

None of our Directors have any arrangement or understanding with the major Shareholders, customers, suppliers or others, pursuant to which any of our Directors were appointed on our Board or as a member of the senior management.

Shareholding of Directors in our Company

As per our Articles of Association, our Directors are not required to hold any qualification shares.

Other than as disclosed under "*Capital Structure – Shareholding of our Directors and Key Managerial Personnel in our Company*" on page 115, none of our Directors hold any Equity Shares as on the date of this Red Herring Prospectus. Our Directors (excluding Independent Directors) may be deemed to be interested to the extent of options granted to them pursuant to ESOP Scheme. For details, see "*Capital Structure – Employee Stock Options Scheme*" on page 116.

Interest of Directors

All our Directors may be deemed to be interested to the extent of remuneration and reimbursement of expenses, if any, payable to them by our Company as well as sitting fees, if any, payable to them for attending meetings of our Board or Committees thereof. Further, our Directors may also be deemed to be interested to the extent of any variable pay as per the terms of their appointment, as applicable. For further details, see "*– Terms of appointment of Executive Director*" and "*– Payment or benefit to Directors*" above.

Our Directors may also be interested to the extent of Equity Shares, if any (together with dividends and other distributions in respect of such Equity Shares), held by them or their relatives or entities in which they are associated, directly or indirectly, as promoters, directors, partners, proprietors or trustees or held by their relatives. Certain of our Directors may be deemed to be interested to the extent of options granted to them pursuant to ESOP Scheme. For details, see "*Capital Structure - Employee Stock Options Scheme*" beginning on page 116.

Some of our Directors may hold positions as directors on the board of directors of our Subsidiaries. In consideration for these services, they may be paid managerial remuneration in accordance with the provisions of the applicable law.

Except for the loans given to Ramesh Kunhikannan and Savitha Ramesh under a scheme of loan to Managing Director and Whole-time Director, approved pursuant to the Shareholders resolution dated March 28, 2016, no other loans have been availed by our Directors from our Company or the Subsidiaries.

None of our Directors are interested in the contracts, transactions, agreements or arrangements entered into or to be entered into by our Company with any company in which they hold directorships or any partnership firm in which they are partners as declared in their respective capacity. For details, see "*Related Party Transactions*" on page 355.

Except as mentioned in this RHP, no amount or benefit has been paid or given within the two preceding years or is intended to be paid or given to any of our Directors except the normal remuneration for services rendered as Directors.

Interest in property

Except as disclosed below, none of our Directors have any interest in any property acquired or proposed to be acquired by our Company or transaction for acquisition of land, construction of building and supply of machinery, etc.

Our Company acquired leasehold property located at Plot No. 119 in Sy. No. 45 and 52 of Metagalli Village, Mysuru, Karnataka, India, from KIADB, which was originally leased to Kaynes Packaging, a partnership firm in which Savitha Ramesh, our Chairperson, Promoter and Whole Time Director was a partner. This lease was granted to our Company with the approval of KIADB, the lessor, with a right to convert a freehold at the end of two years starting from June 18, 2019, provided certain conditions mentioned in the agreement were met. Currently, this property is occupied by the mechanical development team of our Company and also contains an industrial shed for our use. Further, our Company has also made a request for converting this lease to sale under the relevant provisions of the lease deed which has been acknowledged by KIADB and is currently under process. For further information see "*Risk Factors- Certain of our manufacturing facilities, design facility, service centres and offices are located on leased premises*" on page 66.

Interest in the promotion and formation of our Company

Other than Ramesh Kunhikannan and Savitha Ramesh who are interested in the promotion of our Company as disclosed in "Our Promoters and Promoter Group" on page 272, none of our Directors have any interest in the promotion of our Company other than in the ordinary course of business.

Business interest

Except as stated in "*Related Party Transactions*" on page 355, and to the extent set out above under "- *Interests of Directors*" on page 261, our Directors do not have any other interest in our business.

Contingent and deferred compensation payable to the Directors

There is no contingent or deferred compensation accrued for Financial Year 2022 and payable to our Directors and Key Managerial Personnel, which does not form a part of their remuneration.

Bonus or profit-sharing plan for the Directors

None of the Directors is party to any bonus or profit-sharing plan of our Company.

Service contracts with Directors

Our Company has not entered into any service contracts with any Director, which provide for benefits upon termination of employment.

For details of stock options held by our Directors under the ESOP Scheme, see "*Capital Structure – Employee Stock Option Schemes*" on page 116.

Changes in the Board in the last three years

Name	Date of Appointment/Change/ Cessation	Reason	
Sateesh Kumar Gopakumar	March 3, 2021	Appointment as the Whole-time Director	
Sateesh Kumar Gopakumar	October 21, 2021	Resigned as the Whole-time Director due to medical emergencies	
Anup Kumar Bhat	January 12, 2022	Appointed as the Independent Director	
Vivekanandah Ramasamy	January 12, 2022	Appointed as the Independent Director	
Lakshminarayana Nutheti	January 12, 2022	Appointed as the Independent Director	
Lakshminarayana Nutheti	Nutheti February 1, 2022 Resigned as the Independent Director due to certain other pre-occupation		
Koshy Alexander	February 21, 2022	Appointed as the Independent Director	
Murali S G	February 21, 2022	Appointed as the Independent Director	
Poornima Ranganath	March 31, 2022	Appointed as the Independent Director	

Borrowing Powers of Board

Pursuant to our Articles of Association, the applicable provisions of the Companies Act, 2013, and a resolution passed by our Shareholders at their extra ordinary general meeting held on April 1, 2022, our Board has been authorized to borrow any sum or sums of monies (including by way of advances, loans, issue of debentures or bonds and/or other instruments), notwithstanding that the moneys to be borrowed by our Company together with monies already borrowed (apart from temporary loans obtained or to be obtained from our Company's bankers in the ordinary course of business), will or may exceed our Company's aggregate paid-up capital, free reserves and securities premium, provided that the total amount of money so borrowed by the Board shall not at any time together with interest payable exceed a sum of ₹ 5,000 million.

Corporate Governance

The provisions relating to corporate governance prescribed under the SEBI Listing Regulations will be applicable to us immediately upon listing of the Equity Shares on the Stock Exchanges. Our Company is in compliance with the requirements of the applicable regulations in respect of corporate governance in accordance with the SEBI Listing Regulations, and the Companies Act, 2013, pertaining to the constitution of the Board and committees thereof.

Our Board has been constituted in compliance with the Companies Act, 2013 and the SEBI Listing Regulations. The Board of Directors function either as a full board, or through various committees constituted to oversee specific operational areas.

As on the date of this Red Herring Prospectus, our Board has 8 Directors comprising of 3 Executive Directors and 5 Non – Executive and Independent Directors including 2 woman Directors of which 1 is woman Independent Director.

Committees of the Board

Our Board may constitute committees to delegate certain powers as permitted under the Companies Act, 2013.

In terms of the SEBI Listing Regulations and the provisions of the Companies Act, 2013, our Company has constituted the following Board-level committees:

Audit Committee

The Audit Committee was constituted by a meeting of the Board of Directors held on February 21, 2022.

The members of the Audit Committee are:

1. Murali S G, Independent Director (Chairperson);

- 2. Koshy Alexander, Independent Director (Member);
- 3. Anup Kumar Bhat, Independent Director (Member); and
- 4. Ramesh Kunhikannan, Managing Director (Member).

The scope and functions of the Audit Committee is in accordance with Section 177 of the Companies Act, 2013, Regulation 18 of the SEBI Listing Regulations and its terms of reference include the following:

A. Powers of Audit Committee

The Audit Committee shall have powers, including the following:

- (1) to investigate any activity within its terms of reference;
- (2) to seek information from any employee;
- (3) to obtain outside legal or other professional advice; and
- (4) to secure attendance of outsiders with relevant expertise, if it considers necessary.

The Company Secretary of our Company shall serve as the secretary of the Audit Committee.

Role of Audit Committee

The role of the Audit Committee shall include the following:

- (1) oversight of financial reporting process and the disclosure of financial information relating to Company to ensure that the financial statements are correct, sufficient and credible;
- (2) recommendation for appointment, re-appointment, replacement, remuneration and terms of appointment of auditors of the Company and the fixation of the audit fee;
- (3) approval of payment to statutory auditors for any other services rendered by the statutory auditors;
- (4) formulation of a policy on related party transactions, which shall include materiality of related party transactions;
- (5) reviewing, at least on a quarterly basis, the details of related party transactions entered into by the Company pursuant to each of the omnibus approvals given
- (6) examining and reviewing, with the management, the annual financial statements and auditor's report thereon before submission to the Board for approval, with particular reference to:
 - a. Matters required to be included in the director's responsibility statement to be included in the Board's report in terms of clause (c) of sub-section 3 of section 134 of the Companies Act, 2013;
 - b. Changes, if any, in accounting policies and practices and reasons for the same;
 - c. Major accounting entries involving estimates based on the exercise of judgment by management;
 - d. Significant adjustments made in the financial statements arising out of audit findings;
 - e. Compliance with listing and other legal requirements relating to financial statements;
 - f. Disclosure of any related party transactions; and
 - g. Modified opinion(s) in the draft audit report.
- (7) reviewing, with the management, the quarterly, half-yearly and annual financial statements before submission to the Board for approval;
- (8) reviewing, with the management, the statement of uses / application of funds raised through an issue (public issue, rights issue, preferential issue, etc.), the statement of funds utilized for purposes other than those stated in the offer document / prospectus / notice and the report submitted by the monitoring agency monitoring the utilisation of proceeds of a public or rights issue, and making appropriate recommendations to the board of directors of the Company to take up steps in this matter;

- (9) reviewing and monitoring the auditor's independence and performance, and effectiveness of audit process;
- (10) approval or any subsequent modification of transactions of the Company with related parties and omnibus approval for related party transactions proposed to be entered into by the Company, subject to the conditions as may be prescribed;
- (11) laying down the criteria for granting omnibus approval in line with the Company's policy on related party transactions and such approval shall be applicable in respect of transactions which are repetitive in nature
- (12) scrutiny of inter-corporate loans and investments;
- (13) valuation of undertakings or assets of the Company, wherever it is necessary;
- (14) evaluation of internal financial controls and risk management systems;
- (15) reviewing, with the management, performance of statutory and internal auditors, adequacy of the internal control systems;
- (16) reviewing the adequacy of internal audit function, if any, including the structure of the internal audit department, staffing and seniority of the official heading the department, reporting structure coverage and frequency of internal audit;
- (17) discussion with internal auditors of any significant findings and follow up there on;
- (18) reviewing the findings of any internal investigations by the internal auditors into matters where there is suspected fraud or irregularity or a failure of internal control systems of a material nature and reporting the matter to the Board;
- (19) discussion with statutory auditors before the audit commences, about the nature and scope of audit as well as post-audit discussion to ascertain any area of concern;
- (20) looking into the reasons for substantial defaults in the payment to depositors, debenture holders, shareholders (in case of non-payment of declared dividends) and creditors;
- (21) reviewing the functioning of the whistle blower mechanism;
- (22) monitoring the end use of funds raised through public offers and related matters;
- (23) overseeing the vigil mechanism established by the Company, with the chairman of the Audit Committee directly hearing grievances of victimization of employees and directors, who used vigil mechanism to report genuine concerns in appropriate and exceptional cases;
- (24) approval of appointment of chief financial officer (i.e., the whole-time finance Director or any other person heading the finance function or discharging that function) after assessing the qualifications, experience and background, etc. of the candidate;
- (25) reviewing the utilization of loans and/or advances from/investment by the holding company in the subsidiary exceeding ₹ 1,000,000,000 or 10% of the asset size of the subsidiary, whichever is lower including existing loans/ advances/ investments;
- (26) to consider the rationale, cost benefits and impact of schemes involving merger, demerger, amalgamation etc. of the Company and provide comments to the Company's shareholders; and
- (27) carrying out any other functions required to be carried out by the Audit Committee as contained in the SEBI Listing Regulations or any other applicable law, as and when amended from time to time."

Nomination and Remuneration Committee

The Nomination and Remuneration Committee was constituted as the Compensation Committee by a meeting of the Board of Directors held on February 21, 2022.

The members of the Nomination and Remuneration Committee are:

- 1. Anup Bhat, Independent Director (Chairperson);
- 2. Koshy Alexander, Independent Director (Member); and
- 3. Vivekanandah Ramasamy, Independent Director (Member).

The scope and functions of the Nomination and Remuneration Committee is in accordance with Section 178 of the Companies Act, 2013 and Regulation 19 of the SEBI Listing Regulations. The terms of reference of the Nomination and Remuneration Committee include the following:

- 1. Formulation of the criteria for determining qualifications, positive attributes and independence of a director and recommend to the board of directors of the Company (the "**Board**" or "**Board of Directors**") a policy relating to the remuneration of the directors, key managerial personnel and other employees ("**Remuneration Policy**");
- 2. Formulation of criteria for evaluation of independent directors and the Board;
- 3. Devising a policy on Board diversity;
- 4. Identifying persons who are qualified to become directors and who may be appointed in senior management in accordance with the criteria laid down, and recommend to the Board their appointment and removal and shall specify the manner for effective evaluation of performance of Board, its committees and individual directors to be carried out either by the Board, by the Nomination and Remuneration Committee or by an independent external agency and review its implementation and compliance
- 5. Whether to extend or continue the term of appointment of the independent director, on the basis of the report of performance evaluation of independent directors;
- 6. making recommendations to the Board in relation to the appointment, promotion and removal of the senior management;
- 7. Recommend to the board, all remuneration, in whatever form, payable to senior management;
- 8. Carrying out any other functions required to be carried out by the Nomination and Remuneration Committee as contained in the SEBI Listing Regulations or any other applicable law, as and when amended from time to time."
- 9. The Nomination and Remuneration Committee, while formulating the Remuneration Policy, should ensure that
 - the level and composition of remuneration be reasonable and sufficient to attract, retain and motivate directors of the quality required to run the Company successfully;
 - relationship of remuneration to performance is clear and meets appropriate performance benchmarks; and
 - remuneration to directors, key managerial personnel and senior management involves a balance between fixed and incentive pay reflecting short and long term performance objectives appropriate to the working of the Company and its goals.
- 10. Perform such functions as are required to be performed by the Nomination and Remuneration Committee under the Securities and Exchange Board of India (Share Based Employee Benefits and Sweat Equity) Regulations, 2021, including the following:
 - (a) administering the employee stock option schemes (the "**Plan**");
 - (b) determining the eligibility of employees to participate under the Plan;
 - (c) granting options to eligible employees and determining the date of grant;

- (d) determining the number of options to be granted to an employee;
- (e) determining the exercise price under the Plan; and
- (f) construing and interpreting the Plan and any agreements defining the rights and obligations of the Company and eligible employees under the Plan, and prescribing, amending and/or rescinding rules and regulations relating to the administration of the Plan.
- 11. Frame suitable policies, procedures and systems to ensure that there is no violation of securities laws, as amended from time to time, including:
 - (a) the Securities and Exchange Board of India (Prohibition of Insider Trading) Regulations, 2015; and
 - (b) the Securities and Exchange Board of India (Prohibition of Fraudulent and Unfair Trade Practices Relating to the Securities Market) Regulations, 2003, by the trust, the Company and its employees, as applicable.
- 12. Perform such other activities as may be delegated by the Board or specified/ provided under the Companies Act, 2013 to the extent notified and effective, as amended or by the Securities and Exchange Board of India (Listing Obligations and Disclosure Requirements) Regulations, 2015, as amended or by any other applicable law or regulatory authority.

Stakeholders' Relationship Committee

The Stakeholders' Relationship Committee was constituted by our Board of Directors at their meeting held on February 21, 2022.

The members of the Stakeholders' Relationship Committee are:

- 1. Koshy Alexander, Independent Director (Chairperson);
- 2. Vivekanandah Ramasamy, Independent Director (Member); and
- 3. Jairam Paravastu Sampath, Whole-time Director and Chief Financial Officer (Member).

The scope and functions of the Stakeholders' Relationship Committee is in accordance with Section 178 of the Companies Act, 2013 and Regulation 20 of the SEBI Listing Regulations. The terms of reference of the Stakeholders' Relationship Committee include the following:

- 1. Resolving the grievances of the security holders of the Company including complaints related to transfer/transmission of shares or debentures including non-receipt of share or debenture certificates and review of cases for refusal of transfer / transmission of shares and debentures, depository receipt, non-receipt of annual report, balance sheet or profit and loss account, non-receipt of declared dividends, issue of new/duplicate certificates, general meetings etc.;
- 2. Review of measures taken for effective exercise of voting rights by shareholders;
- 3. Review of adherence to the service standards adopted by the Company in respect of various services being rendered by the Registrar & Share Transfer Agent;
- 4. Review of the various measures and initiatives taken by the Company for reducing the quantum of unclaimed dividends and ensuring timely receipt of dividend warrants/annual reports/statutory notices by the shareholders of the Company;
- 5. Carrying out any other functions contained in the Companies Act, 2013 and/or equity listing agreements (if applicable), as and when amended from time to time; and
- 6. To further delegate all or any of the power to any other employee(s), officer(s), representative(s), consultant(s), professional(s), or agent(s).

Corporate Social Responsibility Committee

The Corporate Social Responsibility Committee was constituted by our Board of Directors at their meeting held on April 2, 2014 and was last reconstituted by the Board at their meeting held on February 21, 2022.

The members of the Corporate Social Responsibility Committee are:

- 1. Savitha Ramesh, Whole Time Director and Chairperson (Chairperson);
- 2. Murali S G, Independent Director (Member); and
- 3. Anup Bhat, Independent Director (Member).

The terms of reference of the Corporate Social Responsibility Committee of our Company are as per Section 135 of the Companies Act, 2013 and the applicable rules thereunder, including:

- (a) formulate and recommend to the Board, a "Corporate Social Responsibility Policy" which shall indicate the activities to be undertaken by the Company in areas or subject, specified in Schedule VII of Companies Act, 2013.
- (b) review and recommend the amount of expenditure to be incurred on the activities referred to in clause (a);
- (c) assist the Board to ensure that our Company spends towards the corporate social responsibility activities in every Fiscal, such percentage of average net profit/ amount as may be prescribed in the Companies Act, 2013 and/ or rules made thereunder;
- (d) provide explanation to the Board if the Company fails to spend the prescribed amount within the financial year;
- (e) provide updates to our Board at regular intervals of six months on the corporate social responsibility activities;
- (f) monitor the corporate social responsibility policy of the Company and its implementation from time to time; and
- (g) any other matter as the Corporate Social Responsibility Committee in terms of the provisions of Section 135 of the Companies Act and as may deem appropriate after approval of the Board or as may be directed by the Board from time to time.

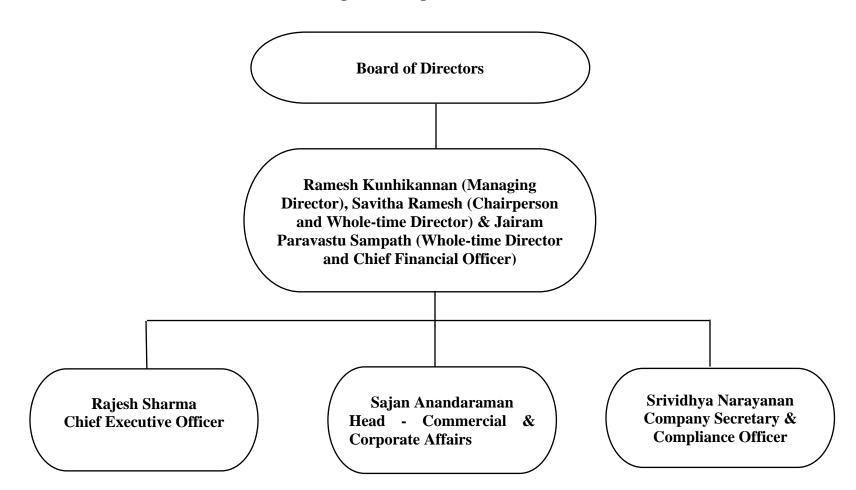
IPO Committee

The IPO Committee was constituted by our Board of Directors on April 4, 2022.

The members of the IPO Committee are:

- 1. Ramesh Kunhikannan, Managing Director (Chairperson);
- 2. Savitha Ramesh, Whole Time Director and Chairperson (Member) and;
- 3. Jairam Paravastu Sampath, Whole-time Director and Chief Financial Officer (Member).

Management Organization Chart



Key Managerial Personnel

Ramesh Kunhikannan, Savitha Ramesh and Jairam Paravastu Sampath are Key Managerial Personnel of our Company. For details, see "– *Brief Biographies of Directors*" on page 219. For details of compensation paid during Financial Year 2022, see "– *Payment or benefit to Directors*" on page 221. The details of the Key Managerial Personnel, in addition to Ramesh Kunhikannan, Savitha Ramesh and Jairam Paravastu Sampath are set out below:

Rajesh Sharma, is the Chief Executive Officer of our Company. He has been a part of our Company since December 20, 2021. He holds a bachelor's degree in commerce from Bangalore University. He is also an associate member of the Institute of Chartered Accountants of India. He has over 15 years of experience in accounting and finance. He was previously associated with the Syngene International Limited as the vice-president, Allergan India Private Limited as director-finance, Cryo Save (India) Private Limited as the managing director, Siemens VDO Automotive Limited. During Fiscal 2022, he was paid a gross remuneration of ₹ 3.35 million.

Srividhya Narayanan, is the Company Secretary and Compliance Officer of our Company. She has been associated with our Company since January 31, 2018. She holds a bachelor's degree in commerce from University of Madras. She is also a member of the Institute of Company Secretaries of India. She has over 11 years of experience in legal and secretarial matters. She was previously associated with the Beta Wind Farm Private Limited. During Fiscal 2022, she was paid a gross remuneration of $\gtrless 0.85$ million.

Sajan Anandaraman, is the Head of Commercial and Corporate Affairs of our Company. He has been associated with our Company since April 10, 1995. He holds a bachelor's degree in electrical and electronics engineering from University of Calicut and has also completed executive general management program from the Indian Institute of Management, Bangalore. In his twenty years of experience in our Company, he has been involved in various functions like business management system & audit, commercial operations, export & import, indirect taxation, MIS and management audit. During Fiscal 2022, he was paid a gross remuneration of ₹ 2.00 million.

Except Ramesh Kunhikannan and Savitha Ramesh, none of our Key Managerial Personnel are related to each other or to the Directors of our Company.

All the Key Managerial Personnel are permanent employees of our Company.

Shareholding of Key Managerial Personnel

Other than as disclosed under "*Capital Structure – Shareholding of our Directors and Key Managerial Personnel in our Company*" on page 115, none of our Key Managerial Personnel hold any Equity Shares as on the date of this Red Herring Prospectus.

Service Contracts with Key Managerial Personnel

No officer of our Company, including our Directors and the Key Managerial Personnel has entered into a service contract with our Company pursuant to which they are entitled to any benefits upon termination of employment or retirement except to the extent of their interest in the employee stock options that have been granted or may be granted to them from time to time under the ESOP Scheme.

Payment or Benefit to our Key Managerial Personnel

No non – salary amount or benefit has been paid or given to any of our Key Managerial Personnel within the two preceding years or is intended to be paid or given.

Bonus or profit sharing plan of the Key Managerial Personnel

Other than as disclosed in "Our Management – Bonus or profit-sharing plan for our Directors" on page 262, our Company does not have a performance linked bonus or profit sharing plan for our Executive Directors.

None of our Key Managerial Personnel (other than our Director) is party to any bonus or profit-sharing plan of our Company, other than the performance linked incentives given to Key Managerial Personnel.

Interests of Key Managerial Personnel

For details of the interest of our Executive Directors in our Company, see "Our Management - Interest of Directors" on page 261.

Our Key Managerial Personnel (other than our Directors and Promoter) do not have any interest in our Company other than to the extent of the remuneration or benefits to which they are entitled to as per the terms of their appointment, reimbursement of expenses incurred by them during the ordinary course of business and statutory benefits such as gratuity, provident fund and pension entitled to our Key Managerial Personnel.

The Key Managerial Personnel may also be deemed to be interested to the extent of any dividend payable to them and other distributions in respect of Equity Shares held in our Company, if any. Except as disclosed in "*Our Management - Interest of Directors*" on page 261, none of the Key Management Personnel have been paid any consideration of any nature from our Company other than their remuneration. Our Key Managerial Personnel may be interested to the extent of the employee stock options that have been granted or may be granted to them from time to time under the ESOP Scheme and other employee stock option schemes formulated by our Company from time to time. For details of the ESOP Scheme of our Company, see "*Capital Structure – Employee Stock Option Scheme*" on page 116.

Arrangement or understanding with major shareholders, customers, suppliers or others

There is no arrangement or understanding with the major shareholders, customers, suppliers or others, pursuant to which any Key Management Personnel was selected as a Key Managerial Personnel or member of senior management.

Contingent and deferred compensation payable to Key Managerial Personnel

As on the date of this Red Herring Prospectus, there is no contingent or deferred compensation payable to Key Managerial Personnel, which does not form a part of their remuneration.

Payment or Benefit to officers of our Key Managerial Personnel (non-salary related)

Except as stated in this section, no non-salary amount or benefit has been paid or given to any of our Company's officers including Key Managerial Personnel within the two preceding years or is intended to be paid or given as on the date of this Red Herring Prospectus, other than in the ordinary course of their employment.

Attrition rate of Key Managerial Personnel

The attrition of the Key Managerial Personnel of our Company is not high compared to the industry. For details, please see "Risk Factors - Our business is manpower intensive. Our business may be adversely affected by work stoppages, increased wage demands by our employees, or increase in minimum wages across various states, and if we are unable to engage new employees at commercially attractive terms. We have experienced high attrition rates and an increase in our employee benefit expenses. In addition, our Statutory Auditor, in their audit reports, have included observations in relation to outstanding dues towards provident fund and employee state insurance due to error/omission" on page 54.

Changes in the Key Managerial Personnel

Except as disclosed under "*—Changes in the Board during the Last Three Years*" on page 262, the changes in the Key Managerial Personnel in the last three years is as follows:

Name of Key Managerial Personnel	Date	Reason
Rajesh Sharma	a December 20, 2021 Appointed as the Chief Executive Of	
Venkata Ramana Manapragada	December 20, 2021	Appointed as the Chief Financial Officer
Venkata Ramana Manapragada	April 8, 2022 Resigned as the Chief Financial Officer du	
		personal reason
Jairam Paravastu Sampath	April 8, 2022	Appointed as the Chief Financial officer

Employee Stock Option Plans

For details of our Company's employee stock option plan, see "*Capital Structure – Employee Stock Option Scheme*" on page 116.

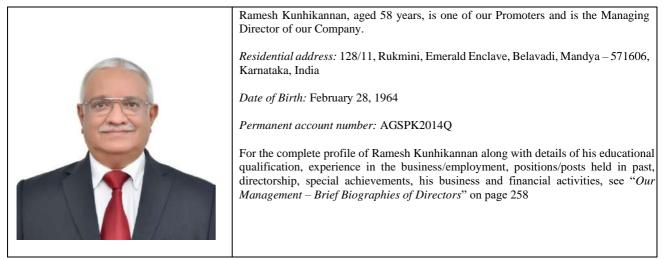
OUR PROMOTERS AND PROMOTER GROUP

Ramesh Kunhikannan, Savitha Ramesh and RK Family Trust are the Promoters of our Company.

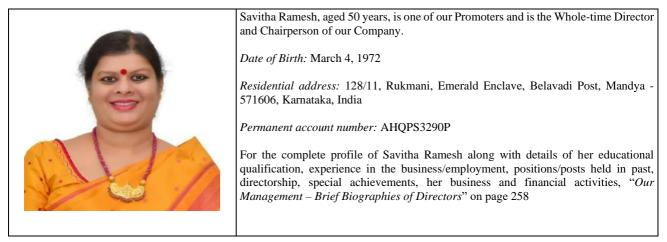
As on the date of this Red Herring Prospectus, our Promoters hold an aggregate of 39,184,484 Equity Shares, equivalent to 79.78% of the pre-Offer issued, subscribed and paid-up Equity Share capital of our Company. For further details on shareholding of our Promoters and Promoter Group, see the section entitled "*Capital Structure - Shareholding of our Promoters and Promoter Group*" on page 111.

Our Promoters

1. Ramesh Kunhikannan



2. Savitha Ramesh



Our Company confirms that the PAN details, bank account numbers, passport numbers, driving licence numbers and aadhaar card numbers of Ramesh Kunhikannan and Savitha Ramesh has been submitted to the Stock Exchanges at the time of filing the Draft Red Herring Prospectus.

3. **RK Family Trust**

RK Family Trust, a private and irrevocable trust was formed pursuant to deed of trust dated January 27, 2022 in accordance with the provisions of the Indian Trust Act, 1882 between Ramesh Kunhikannan and Kotak Mahindra Trusteeship Services Limited ("**Trust Deed**").

The principal place of office of RK Family Trust is situated at 27 BKC, 6th Floor, Plot Number C-27, G Block, Bandra Kurla Complex, Bandra (East), Mumbai – 400 051.

The Trustees of RK Family Trust consists of:

- 1. Kotak Mahindra Trusteeship Services Limited is the Managing Trustee; and
- 2. Ramesh Kunhikannan is the Family Trustee

Beneficiaries and Settlor

Beneficiaries of RK Family Trust consists of:

- 1. Savitha Ramesh
- 2. Premita Ramesh
- 3. Govind S Menokee

Ramesh Kunhikannan, is the Settlor of RK Family Trust

Objects and Function

The purpose of RK Family Trust is to provide, inter-alia, a suitable succession planning structure to ensure seamless intergenerational transfer of the trust fund amongst the beneficiaries and to ensure harmony and avoid conflicts between the beneficiaries of RK Family Trust.

Our Company confirms that the permanent account number and bank account number(s) of RK Family Trust has been submitted to the Stock Exchanges at the time of filing the Draft Red Herring Prospectus.

Experience of our Promoters

Our Promoters have adequate experience in the business activities undertaken by our Company. For further details please see section titled "*Our Management*" beginning on page 256.

Other ventures of our Promoters

Other than as disclosed in "- Our Promoter Group" below and in section "Our Management - Other Directorships" on page 256, our Promoters are not involved in any other ventures.

Interests of our Promoters

Interest of our Promoters in the promotion of our Company

Our Promoters are interested in our Company to the extent that they have promoted our Company and to the extent of their respective shareholding in our Company and the dividends payable and any other distributions in respect of their respective shareholding in our Company. Our individual promoters are interested to the extent of any remuneration, or reimbursement received by them from our Company or its Subsidiaries, in the capacity of Directors of our Company and our Subsidiaries and payments made for services rendered by entities in which are our Promoters have been interested in. Additionally, our Promoters may be interested in transactions entered into by our Company with other entities including Subsidiaries (i) in which our Promoters hold shares, or (ii) controlled by our Promoters. For details regarding the shareholding of our Promoters and other interests in our Company, see the sections entitled "*Capital Structure*", "*Our Management*" and "*Financial Statements – Annexure VI- Note 30- Related Party Disclosures*" on pages 103, 256 and 326, respectively.

Interest of our Promoters in the property of our Company

Except as disclosed below, our Promoters have no interest in any property acquired in the three years preceding the date of the Red Herring Prospectus or proposed to be acquired by our Company, or in any transaction by our Company for acquisition of land, construction of building or supply of machinery.

Our Company acquired leasehold property located at Plot No. 119 in Sy. No. 45 and 52 of Metagalli Village, Mysuru, Karnataka, India, from KIADB, which was originally leased to Kaynes Packaging, a partnership firm in which Savitha Ramesh, our Chairperson, Promoter and Whole Time Director was a partner. This lease was granted to our Company with the approval of KIADB, the lessor, with a right to convert a freehold at the end of two years starting from June 18, 2019, provided certain conditions mentioned in the agreement were met. Currently, this property is occupied by the mechanical development team of our Company and also contains an industrial shed for our use. Further, our Company has also made a request for converting this lease to sale under the relevant provisions of the lease deed which has been acknowledged by KIADB and is currently under process. For further information see "*Risk Factors- Certain of our manufacturing facilities, design facility, service centres and offices are located on leased premises*" on page 66.

Interest of our Promoters in the promotion of our Subsidiaries

Further, our Promoters are interested in our Subsidiaries (i) to the extent of the equity shares held by them in our Subsidiaries, directly or indirectly and the benefits accruing therefrom; and (ii) to the extent that they are a director on the board of directors of our Subsidiaries. For details on how these business interests may impact the interest of our Company, please see the section entitled "*Risk Factors*" on page 37.

Interest of our Promoters in our Company arising out of being a member of a firm or company

Our Promoters are not interested as a member in any firm or company which has any interest in our Company. Further, no sum has been paid or agreed to be paid to our Promoters or to any firm or company in which our Promoters are interested as members, in cash or shares or otherwise by any person either to induce our Promoters to become, or qualify them as a director or promoter, or otherwise for services rendered by our Promoters or by such firm or company in connection with the promotion or formation of our Company.

Payment of benefits to our Promoters or our Promoter Group

Except as stated in "*Financial Statements –Related party disclosures*" and "*Our Management*" on pages 326 and 256 respectively, no amount or benefit has been paid or given to our Promoters or members of our Promoter Group during the two years preceding the filing of this Red Herring Prospectus nor is there any intention to pay or give any amount or benefit to our Promoters or members of our Promoter Group.

Pursuant to the resolution dated April 1, 2022, our Shareholders have approved the appointment of Premita Ramesh, member of the Promoter Group, holding an office or place of profit as contemplated under applicable provisions of the Companies Act, 2013, as Head - Human Resource of the Company with effect from January 1, 2022 at a remuneration for an amount not exceeding ₹ 5.40 million per annum.

Material Guarantees

Except as disclosed below, our Promoters have not given any material guarantee to any third party with respect to the Equity Shares, as on the date of this Red Herring Prospectus.

As on the date of this Red Herring Prospectus, please see below table for details of pledged shares:

Name of the Promoter	Name of the Lender	Shares pledged	Sanction letter date
Ramesh Kunhikannan	Canara Bank	1,019,999	December 22, 2021

The total pledged Equity Shares shall constitute 2.08 % of the pre-Offer Equity Share capital of the Company and 2.60% of the pre-Offer shareholding of Ramesh Kunhikannan, our Promoter. The Company confirms that 20% of the post-Offer Equity Share capital of our Company shall be available for the promoter contribution.

For details of guarantees given by the Promoters, in relation to certain borrowings of our Company, as on the date of this Red Herring Prospectus, see "*History and Certain Corporate Matters - Details of Guarantees given to third parties by a promoter participating in the Offer for Sale*" on page 244.

Companies or Firms with which our Promoters have disassociated in the last three years

Except as stated below, our Promoters have not disassociated themselves from any company or firm in the three years immediately preceding the date of this Red Herring Prospectus:

Sr. No.	Name of the company/firm disassociated from	Name of the Promoter	Date of disassociation	Reasons for and circumstances leading to disassociation and terms of disassociation
1.	A-ID Systems (India) Private Limited	Savitha Ramesh	March 22, 2021	Dissociation due to sale of investment
2.	Atlab Education India Private Limited	Savitha Ramesh	March 22, 2021	Dissociation due to sale of investment
3.	Centena International Services Private Limited	Savitha Ramesh	March 22, 2021	Dissociation due to sale of investment
4.	Maritronics India Private Limited	Savitha Ramesh	March 22, 2021	Dissociation due to sale of investment

Sr. No.	Name of the company/firm disassociated from	Name of the Promoter	Date of disassociation	Reasons for and circumstances leading to disassociation and terms of disassociation	
5.	Screen Check (India) Private Limited	Savitha Ramesh	March 22, 2021	Dissociation due to sale of investment	
6.	Kaynes Interconnection Systems India Private Limited	Ramesh Kunhikannan	July 4, 2022	Dissociation due to sale of investment	
7.	Kaynes Interconnection Systems India Private Limited	Savitha Ramesh	July 4, 2022	Dissociation due to sale of investment	

Change in the control of our Company

While there has been no change in control of our Company in the last five years immediately preceding the date of this Red Herring Prospectus. RK Family Trust has been identified as the Promoter of our Company pursuant to the resolution dated March 31, 2022 approved by our Board.

Our Promoter Group

Details of the Promoter Group of our Company (excluding our Promoters and Subsidiaries) are provided below:

A. Natural persons who are forming part of the Promoter Group

Name of Promoter	Name of Relative	Relationship with Promoter		
Ramesh Kunhikannan	Savitha Ramesh	Spouse		
	Kandoth Puthemveettil Shantha	Mother		
	Suresh Kunhikannan	Brother		
	Vijaya Jayaprakash	Sister		
	Premita Ramesh	Daughter		
	Leela Raghunath	Spouse's Mother		
	Sanjay Raghunath	Spouse's Brother		
Savitha Ramesh	Ramesh Kunhikannan	Spouse		
	Leela Raghunath	Mother		
	Sanjay Raghunath	Brother		
	Premita Ramesh	Daughter		
	Kandoth Puthemveettil Shantha	Spouse's Mother		
	Suresh Kunhikannan	Spouse's Brother		
	Vijaya Jayaprakash	Spouse's Sister		

B. Entities forming part of the Promoter Group

- (i) Kaynes Circuits Private Limited
- (ii) Wendorhub Solutions Private Limited (in the process of striking off)
- (iii) Cheyyur Real Estates Private Limited
- (iv) Cheyyur Properties Private Limited
- (v) Nambi Reality Private Limited
- (vi) A-ID Systems (India) Private Limited
- (vii) Atlab Education India Private Limited
- (viii) Centena International Services Private Limited
- (ix) Maritronics India Private Limited
- (x) Screen Check (India) Private Limited
- (xi) Emphor Industrial Systems India Private Limited

Other Confirmations

Our Promoters and members of our Promoter Group have not been declared Wilful Defaulters or Fraudulent Borrowers by any bank or financial institution or consortium thereof, in accordance with the guidelines on wilful defaulters or fraudulent borrowers issued by Reserve Bank of India.

None of our Promoters has been declared a fugitive economic offender in accordance with the Fugitive Economic Offenders Act, 2018.

Our Promoters and members of our Promoter Group have not been prohibited from accessing or operating in capital markets under any order or direction passed by SEBI or any other regulatory or governmental authority.

Our Promoters are not and have never been promoters, directors or person in control of any other company which is prohibited from accessing or operating in capital markets under any order or direction passed by SEBI or any other regulatory or governmental authority.

OUR GROUP COMPANIES

In terms of the SEBI ICDR Regulations, the term "group companies", includes (i) companies (other than promoter(s) and subsidiary(ies)) with which there were related party transactions during the period for which financial information is disclosed, as covered under applicable accounting standards, and (ii) any other companies considered material by the board of directors of the relevant issuer company.

Accordingly, all such companies with which our Company had related party transactions as per the Restated Consolidated Financial Statements, as covered under the relevant accounting standard (i.e. Ind AS 24) have been considered as Group Companies in terms of the SEBI ICDR Regulations.

Additionally, pursuant to the Materiality Policy, a company shall be considered material and shall be disclosed as a Group Company in this Red Herring Prospectus if: (i) such company is a member of the Promoter Group; and (ii) our Company has entered into one or more transactions with such company during the last completed Financial Year and the most recent period (if applicable) of the Restated Consolidated Financial Statements, which individually or cumulatively in value exceeds 10% of the total restated revenue of our Company as per the Restated Consolidated Financial Statements of the last financial year.

Accordingly, in terms of the Materiality Policy adopted by our Board for determining group companies pursuant to its resolution February 21, 2022, Kaynes Interconnection Systems India Private Limited, Kaynes Technology Inc. and Kemsys Technologies Inc. have been identified as the group companies.

The details of our Group Companies are provided below:

A. Details of our Group Companies

In terms of the SEBI ICDR Regulations, the following information based on the audited financial statements, in respect of Group Companies, for the last three years shall be hosted on the website of our Company:

- reserves (excluding revaluation reserve)
- sales
- profit after tax
- earnings per share
- diluted earnings per share; and
- net asset value

1. Kaynes Interconnection Systems India Private Limited ("Kaynes Interconnection")*

Registered Office

The registered office of Kaynes Interconnection is situated at Survey No. 8, Khatha No. 3, Vijinapura Extension Near Ramamurthy Nagar PS, Doorvaninagar Bangalore - 560016, Karnataka.

Financial Information

The financial information derived from the audited financial statements of Kaynes Interconnection for the last three financial years, as required by the SEBI ICDR Regulations, are available on https://kaynestechnology.co.in/investors.

2. Kaynes Technology Inc ("Kaynes Technology")

Registered Office

The registered office of Kaynes Technology at 39 Jaime CT, Morris Plains, NJ - 07950

Financial Information

The financial information derived from the audited financial statements of Kaynes Technology for the last three financial years, as required by the SEBI ICDR Regulations, are available on https://kaynestechnology.co.in/investors.

3. Kemsys Technologies Inc ("Kemsys")

Registered Office

The registered office of Kemsys is situated at 539, W Commerce St # 2943, Dallas, TX 75208.

Financial Information

The financial information derived from the audited financial statements of Kemsys for the last three financial years, as required by the SEBI ICDR Regulations, are available on https://kaynestechnology.co.in/investors.

It is clarified that such details available on the websites of our Company do not form part of this Red Herring Prospectus. Anyone placing reliance on any other source of information, including the websites of our Group Companies, would be doing so at their own risk.

* Our Company has not entered into any related party transactions with Kaynes Interconnection post the period for which the Restated Consolidated Financial Statements are disclosed in this Red Herring Prospectus. Post disassociation, we understand that the name of the entity has been changed to Aaviza Electronics Private Limited.

Nature and extent of interest of our Group Companies

a. Interest in the promotion of our Company

Our Group Companies do not have any interest in the promotion of our Company.

b. Interest in the properties acquired by our Company in the preceding three years before filing of this Red Herring Prospectus or proposed to be acquired by our Company

Our Group Companies are not interested, directly or indirectly, in the properties acquired or proposed to be acquired by our Company in the three years preceding the filing of this Red Herring Prospectus.

c. Interest in transactions for acquisition of land, construction of building and supply of machinery

Our Group Companies are not interested, directly or indirectly, in any transaction for the acquisition of land, construction of building, supply of machinery, or any other contract, agreement or arrangement entered into by our Company and no payments have been made or are proposed to be made in respect of these contracts, agreements or arrangements, by any of our Group Companies.

Common Pursuits between our Group Companies and our Company

None of the Group Companies are involved in the same line of business as our Company and accordingly none of our Group Companies have any common pursuits with our Company.

Related Business Transactions with the Group Companies and significance on the financial performance of our Company

Except as disclosed in "*Related Party Transactions*" on page 355, there are no other related business transactions with our Group Companies.

Business interest of our Group Companies in our Company

Except in the ordinary course of business and "*Related Party Transactions*" on page 355, our Group Companies have no business interest in our Company.

Litigation involving our Group Companies

As on the date of this Red Herring Prospectus, our Group Companies are not party to any pending litigation which will have a material impact on our Company.

Other confirmations

None of our Group Companies have securities listed on any stock exchange in India or abroad. Our Group Companies have not made any public / rights / composite issue of securities (as defined under the SEBI ICDR Regulations) in the last three years.

DIVIDEND POLICY

The declaration and payment of dividends on our Equity Shares, if any, is recommended by the Board of Directors and approved by our Shareholders, at their discretion, subject to the provisions of our Articles of Association, Companies Act and other applicable law. The dividend policy of our Company was adopted pursuant to the resolution of our Board dated February 21, 2022 ("**Dividend Policy**"). The dividend, if any, will depend on a number of factors, including but not limited to the earnings, capital requirements, contractual obligations, applicable legal restrictions, our Company's liquidity position and future cash flow needs, the prevailing taxation policy or any amendments expected thereof, with respect to distribution of dividend, capital expenditure requirements considering opportunities for expansion and acquisition, cost and availability of alternative sources of financing, prevailing macroeconomic and business conditions, and overall financial position of our Company and other factors considered relevant by our Board. We may retain all our future earnings, if any, for use in the operations and expansion of our business. For further details, see "*Risk Factors – Our Company may not be able to pay dividends in the future. Our ability to pay dividends in the future will depend on our earnings, financial condition, working capital requirements, capital expenditures and restrictive covenants of our financing arrangements*" on page 76.

In addition, our ability to pay dividends may be impacted by a number of factors, including restrictive covenants under the loan or financing arrangements our Company is currently availing of or may enter into to finance our fund requirements for our business activities. For further details, see "*Financial Indebtedness*" on page 392. Our Company may pay dividend by cheque, or electronic clearance service, as will be approved by our Board in the future. Our Board may also declare interim dividend from time to time.

Our Company has not declared any dividends on the Equity Shares during the last three Fiscals, preceding the filing of this Red Herring Prospectus, the three months period ended June 30, 2022, and the period from July 1, 2022, until the date of this Red Herring Prospectus. Further, cumulative dividend on CCPS has been mentioned in "*Financial Statements – Note no. 29. – Contingent Liabilities and Commitments*" on page 326, amounting to nil for the period ended June 30, 2022 and $\gtrless 0.15$ million for year ended March 31, 2022. However, these dividends were not declared by our Board and were provided based on the instrument which were issued by our Company pursuant to SHA-1 and SHA-2 (collectively referred to as "SHAs"). Subsequently, both SHAs were amended vide Waiver and Termination Agreements each dated March 22, 2022, the investors (as stated therein) have given up their right to receive such dividend on preference shares and accordingly there is no such dividend paid by our Company.

SECTION V – FINANCIAL INFORMATION

FINANCIAL STATEMENTS

[The remainder of this page has been intentionally left blank]

INDEPENDENT AUDITOR'S EXAMINATION REPORT ON RESTATED CONSOLIDATED FINANCIAL INFORMATION

То

The Board of Directors Kaynes Technology India Limited (Formerly known as Kaynes Technology India Private Limited) 23-25, Belagola, Food Industrial Estate Metagalli P.O., Mysore– 570016 Karnataka, India

Dear Sirs,

1) We, K. P. Rao & Co, Chartered Accountants have examined the attached Restated Consolidated Financial Information of Kaynes Technology India Limited (formerly known as Kaynes Technology India Private Limited) (the "Company" or the "Holding Company") and its subsidiaries (the Company and its subsidiaries – are together referred to as the "Group" as listed in Annexure 1), comprising the Restated Consolidated Statement of Assets and Liabilities as at June 30, 2022, March 31, 2022, March 31, 2021 and March 31, 2020 the Restated Consolidated Statement of Profit and Loss (including other comprehensive income), the Restated Consolidated Statement of Changes in Equity, the Restated Consolidated Cash Flow Statement for the three months period ended June 30, 2022 and for the years ended March 31, 2022, March 31, 2020 and the Statement of Significant Accounting Policies, and other explanatory information (collectively, the "Restated Consolidated Financial Information"), as approved by the Board of Directors of the Company at their meeting held on September 17 2022 for the purpose of inclusion in the red herring prospectus ("RHP") and the Prospectus prepared by the Company in connection with its proposed initial public offering ("IPO") of equity shares of face value of ₹ 10 of the Company ("Offering").

The Restated Consolidated Financial Information has been prepared in terms of the requirements of:

- a. Section 26 of Part I of Chapter III of the Companies Act, 2013, as amended (the "Act");
- b. The Securities and Exchange Board of India (Issue of Capital and Disclosure Requirements) Regulations, 2018, as amended ("SEBI ICDR Regulations"); and
- c. The Guidance Note on Reports in Company Prospectuses (Revised 2019) issued by the Institute of Chartered Accountants of India ("ICAI"), as amended from time to time (the "Guidance Note").
- d. E-mail dated 28 October 2021 from Securities and Exchange Board of India ("SEBI") to Association of Investment Bankers of India instructing lead managers to ensure that companies provide consolidated financial statements prepared in accordance with Indian Accounting Standards (Ind AS) for all the three years and stub period (hereinafter referred to as the "SEBI E-mail").

Management's Responsibility for the Restated Financial Information

2) The management of the Company is responsible for the preparation of the Restated Consolidated Financial Information for the purpose of inclusion in the RHP and Prospectus to be filed with the Securities and Exchange Board of India ("SEBI"), the National Stock Exchange of India Limited ("NSE") and the BSE Limited ("BSE" and collectively with NSE referred as the 'Stock Exchanges') and the Registrar of the Companies, Karnataka at Bangalore ("RoC") in connection with the proposed IPO. The Restated Consolidated Financial Information has been prepared by the management of the Company on the Basis of Preparation as stated in Note 1 to the Restated Consolidated Financial Information. The respective board of directors of the companies included in the Group has a responsibility which includes designing, implementing, and maintaining adequate internal control relevant to the preparation and presentation of the Restated Consolidated Financial Information. The management of the Company is also responsible for identifying and ensuring that the Group complies with the Act, SEBI ICDR Regulations, Guidance Note and the SEBI E-mail.

Auditors Responsibility

- 3) We have examined the Restated Consolidated Financial Information taking into consideration:
 - a. The terms of reference and terms of our engagement agreed upon with you in accordance with our engagement letter dated December 15, 2021, in connection with the proposed IPO of equity shares of the Company;
 - b. The Guidance Note also requires that we comply with the ethical requirements of the Code of Ethics issued by the ICAI;
 - c. Concepts of test checks and materiality to obtain reasonable assurance based on verification of evidence supporting the Restated Consolidated Financial Information; and
 - d. The requirements of Section 26 of the Act and the SEBI ICDR Regulations.

Our work was performed solely to assist you in meeting your responsibilities in relation to your compliance with the Act, the SEBI ICDR Regulations, the Guidance Note, the SEBI E-mail and the aforesaid directions in connection with the IPO.

- 4) These Restated Consolidated Financial Information have been compiled by the management of the Company from:
 - a. Audited special purpose interim IND AS consolidated financial statements of the Group as at and for the three month period ended 30 June 2022 prepared in accordance with recognition and measurement principles under Indian Accounting Standard ("Ind AS") 34 "Interim Financial Reporting", specified under section 133 of the Act read with Companies (Indian Accounting Standards) Rules 2015, as amended and other accounting principles generally accepted in India (the "Special Purpose Interim Consolidated Ind AS Financial Statements") which have been approved by the Board of Directors at their meeting held on September 17, 2022 and

- b. Audited consolidated Ind AS financial statements of the Group as at and for the year ended 31 March 2022 prepared by the management in accordance with Ind AS, as prescribed under Section 133 of the Act read with Companies (Indian Accounting Standards) Rules 2015, as amended, and other accounting principles generally accepted in India (the "2022 Consolidated Ind AS Financial Statements"), which has been approved by the Board of Directors at their meeting held on May 20, 2022
- c. Audited special purpose consolidated Ind AS financial statements of the Group as at and for the year ended 31 March 2021 prepared by the management in accordance with Ind AS, as prescribed under Section 133 of the Act read with Companies (Indian Accounting Standards) Rules 2015, as amended, and other accounting principles generally accepted in India (the "2021 Special Purpose Consolidated Ind AS Financial Statements"), which has been approved by the Board of Directors at their meeting held on April 04, 2022; and
- d. Audited special purpose consolidated Ind AS financial statements of the Group as at and for the year ended 31 March 2020 prepared by the management in accordance with Ind AS, as prescribed under Section 133 of the Act read with Companies (Indian Accounting Standards) Rules 2015, as amended, and other accounting principles generally accepted in India (the "2020 Special Purpose Consolidated Ind AS Financial Statements"), which has been approved by the Board of Directors at their meeting held on April 04, 2022.
- 5) For the purpose of our examination, we have relied on:
 - a. Auditors' report issued by us dated September 17, 2022, on the Special Purpose Interim Consolidated Ind AS Financial Statements of the Group as referred in Paragraph 4 (a) above;
 - b. Auditor's report issued by us dated May 20, 2022, on the 2022 Consolidated Ind AS Financial Statements of the Group, as referred in Para 4 (b) above;
 - c. Auditor's report issued by us dated April 04, 2022, on the 2021 Special Purpose Consolidated Ind AS Financial Statements of the Group, as referred in Para 4 (c) above;
 - d. Auditor's report issued by us dated April 04, 2022, on the 2020 Special Purpose Consolidated Ind AS Financial Statements of the Group, as referred in Para 4 (d) above
 - e. As informed to us by the management, M/s. Varma & Varma, Chartered Accountants ("**Previous Auditor**") completed their tenure as Auditors as per Section 139(2) of The Companies Act, 2013. Accordingly, in accordance with SEBI ICDR Regulations and the Guidance Note, and the SEBI E-mail, as shared with us subsequently, we have audited the financial statements for the year ended March 31, 2021 and March 31, 2020, as referred in Para 4(c) and 4(d) above and issued our special purpose IND AS audit reports thereon.
 - f. We did not audit the financial statements / financial information of the subsidiaries for Fiscal 2020 and Fiscal 2021 whose share of total assets, total revenues, net worth, net cash inflows / (outflows) included in the Restated Consolidated Financial Information, for the relevant periods/years is tabulated below. The financial statements of Kemsys Technologies Private Limited, Kaynes International Design & Manufacturing Private Limited, Kaynes Embedded Systems Private Limited and Kaynes Electronics Manufacturing Private Limited for the year ended 31st March 2022 and the quarter ended 30th June 2022 have been audited by us. The financial statements of Kaynes Technology Europe GMBH for

Fiscal 2020, 2021 and 2022 and for the three months ended June 30, 2022 were prepared in accordance with accounting principles generally accepted in its jurisdiction and the financial statements of the Indian subsidiaries were prepared as per Indian GAAP. The Company's management has converted the financial statements of Kaynes Technology Europe GMBH from the accounting principles generally accepted in that country and the converted the financial statements of the Indian subsidiaries from Indian GAAP to Ind AS and we have audited such conversion adjustments. We have been informed that as per local regulations, the financial statements of Kaynes Technology Europe GMBH are not required to be audited. The financial statements of Kaynes Technology Europe GMBH are not material to the consolidated financial statements of Kaynes Technology India Limited.

6) As indicated in our audit reports referred above, please find below the details of our subsidiary financials

		(Rs. in millions)				
Name of the Company	Nature of the relationship	Year / quarter Ended	Total assets	Net worth	Total revenues	Net cash inflow/ (outflows)
Kemsys Technologies Private Limited	Subsidiary	June 30, 2022	140.20	(84.48)	6.13	(2.41)
		March 31, 2022	144.49	(68.59)	48.61	(0.21)
		March 31, 2021	108.54	(45.37)	43.46	2.28
		March 31, 2020	103.11	(25.84)	69.11	(3.51)
Kaynes International Design & Manufacturing Private	Subsidiary	June 30 2022	229.37	63.51	69.77	2.37
Limited		March 31, 2022	211.84	62.13	336.02	0.06
		March 31, 2021	189.34	40.80	323.64	(3.36)
		March 31, 2020	85.37	7.87	112.70	4.13
Kaynes Embedded Systems Private Limited	Subsidiary	June 30 2022	0.20	0.10	-	0.30
		March 31, 2022	-	-	0.03	-
		March 31, 2021	-	-	0.03	-
		March 31, 2020	-	-	3.79	-
Kaynes Electronics Manufacturing Private	Subsidiary	June 30 2022	0.1	0.1	-	-
Limited		March 31, 2022	-	-	-	-
		March 31, 2021	NA	NA	NA	NA
		March 31, 2020	NA	NA	NA	NA

Name of the Company	Nature of the relationship	Year / quarter Ended	Total assets	Net worth	Total revenues	Net cash inflow/ (outflows)
Kaynes Technology Europe GMBH	Subsidiary	June 30 2022	23.11	21.47	3.97	-
		March 31, 2022	22.76	21.11	15.36	-
		March 31, 2021	19.41	17.48	16.42	-
		March 31, 2020	17.61	13.06	8.62	-

7) We report that:

- a. the Restated Consolidated Financial Information has been prepared after incorporating adjustments for the changes in accounting policies, any material errors, and regroupings/ reclassifications retrospectively in the financial years as at and for the years ended March 31, 2022, March 31, 2021, and March 31, 2020, to reflect the same accounting treatment as per the accounting policies and grouping/classifications followed as at and for the three months period ended June 30, 2022, as more fully described in Note 1 of Annexure V to the Restated Consolidated Financial Information;
- b. there are no qualifications in the auditor's reports which require any adjustments to the Restated Consolidated Financial Information; and
- c. the Restated Consolidated Financial Information has been prepared in accordance with the Act, the SEBI ICDR Regulations, Guidance Note and the SEBI E-mail.
- 8) The Restated Consolidated Financial Information does not reflect the effects of events that occurred subsequent to the respective dates of the reports on the special purpose interim consolidated financial statement and special purpose consolidated financial statements mentioned in paragraph [5] above.
- 9) We have no responsibility to update our report for events and circumstances occurring after the date of the report.
- 10) Our report is intended solely for use of the Board of Directors for inclusion in the RHP and Prospectus to be filed with SEBI, Stock Exchanges and RoC in connection with the proposed IPO. Our report should not be used, referred to, or distributed for any other purpose except with prior intimation. Accordingly, we do not accept or assume any liability or any duty of care for any other purpose or to any other person to whom this report is shown or into whose hands it may come without our prior consent in writing.

For K. P. Rao & Co Chartered Accountants Firm Registration No: 003135S

Mohan R Lavi Partner Membership Number: 029340 UDIN:22029340BAFQDH3945

Place: Mysore Date: 17 September 2022

Annexure 1:

List of entities included in the Restated Consolidated Ind AS Financial Statements for the period/year ended June 30, 2022, March 31, 2022, March 31, 2021, and March 31, 2020.

Subsidiaries:

- 1. Kemsys Technology Private limited
- 2. Kaynes International Design and Manufacturing Private Limited
- 3. Kaynes Embedded Private Limited
- 4. Kaynes Technology Europe GMBH
- 5. Kaynes Electronics Manufacturing Private Limited (commencing from the period 30th March 2022

Kaynes Technology India Limited (Formerly Kaynes Technology India Private Limited) CIN No: U29128KA2008PLC045825

Annexure I-Restated Consolidated Statement of Assets and Liabilities

(All amounts are in INR Millions, unless otherwise stated)

Particulars	Note	As at June 30, 2022	As at March 31, 2022	As at March 31, 2021	As at March 31, 2020
ASSETS					
NON-CURRENT ASSETS					
Property, plant and equipment	3(a)	636.24	639.58	570.65	502.22
Capital work-in-progress	3(b)	45.60	44.20	10.06	49.75
Intangible assets	3(a)	272.51	289.73	126.94	45.14
Intangible under development	3(c)	67.23	39.09	116.17	69.70
Rights-of-Use Assets	3(d)	196.56	180.62	78.58	86.40
Goodwill		23.44	23.44	23.44	23.44
Financial assets					
i)Investments	4	17.66	15.16	16.89	15.97
ii)Loans and deposits	5(a)	57.74	58.28	31.48	26.14
iii)Other financial assets	5(b)	32.67	35.28	13.00	12.96
Other non-current assets	6	67.76	35.17	14.51	44.90
Total Non-Current Assets (A)		1,417.41	1,360.55	1,001.72	876.62
CURRENT ASSETS					
Inventories	7	2,901.04	2,263.78	1,638.65	1,511.10
Financial asset					
i)Trade receivables	8(a)	2,321.92	1,977.26	1,217.48	936.49
ii)Cash and cash equivalents	8(b)	23.11	68.74	30.50	7.43
iii)Bank balances other than cash and cash	8(c)	151.04	147.20	112.05	115.37
equivalents	(L) 9	20.04	16.91	18.20	E1 10
iv)Loans and deposits	8(d)	28.84 4.85	2.74	2.02	51.18 6.79
v)Other financial assets Other current assets	8(e) 9	4.85 784.42	387.02	173.05	276.17
Total Current Assets (B)	9	6,215.22	4,863.65	3,191.95	2,904.53
TOTAL ASSETS (A + B)		7,632.63	6,224.20	4,193.67	3,781.15
EQUITY AND LIABILITIES EQUTIY					
Equity Share Capital	10(a)	461.58	461.58	68.00	68.00
Instruments entirely equity in nature	10(b)	3.79	3.79	10.80	-
Other Equity	11	1,661.85	1,560.48	1,307.78	958.98
Non-controlling Interest	12	12.86	11.32	9.05	5.49
Total Equity (A)	_	2,140.08	2,037.17	1,395.63	1,032.47
LIABILITIES NON-CURRENT LIABILITIES Financial Liabilities					
- Borrowings	13	325.45	292.79	170.86	97.96
- Lease liabilities	35	191.72	163.35	64.36	90.17
Deferred Tax Liabilities (Net)	14	80.32	67.75	52.41	79.06
Long Term Provisions	15	51.80	41.75	32.01	27.14
Total Non-current Liabilities (B)		649.29	565.64	319.64	294.33

Kaynes Technology India Limited (Formerly Kaynes Technology India Private Limited) CIN No: U29128KA2008PLC045825

Annexure I-Restated Consolidated Statement of Assets and Liabilities

(All amounts are in INR Millions, unless otherwise stated)

Particulars	Note	As at	As at	As at	As at
		June 30, 2022	March 31, 2022	March 31, 2021	March 31, 2020
CURRENT LIABILITIES					
Financial Liabilities					
- Short-term borrowings	16 (a)	1,538.31	1,402.67	1,223.81	1,340.31
- Trade payables	16 (b)		_,	_,	_,
- Total outstanding dues of micro enterprises and small enterprises	- (-)	74.30	47.92	66.34	52.90
- Total outstanding dues to other than micro enterprises and small enterprises		2,632.59	1,592.64	887.98	867.91
- Other financial liabilities	16 (c)	84.54	77.29	65.90	59.89
- Lease liabilities	34	22.45	31.96	25.43	3.57
Current tax liabilities (net)	17	171.80	155.53	16.45	7.85
Other current liabilities	18	308.18	303.29	185.82	119.36
Short-term provisions	19	11.09	10.09	6.67	2.56
Total Current Liabilities (C)	_	4,843.26	3,621.39	2,478.40	2,454.35
Total Liabilities (B+C)	_	5,492.55	4,187.03	2,798.04	2,748.68
TOTAL EQUITY AND LIABILITIES (A+B+C)		7,632.63	6,224.20	4,193.67	3,781.15
Significant accounting policies and notes to financial statements	1 to 2				

Note: The above Annexure should be read with the Basis of Preparation and Significant Accounting Policies appearing in Annexure V, Notes to the Restated Consolidated Financial Information appearing in Annexure VI and Statement of Adjustments to the Restated Consolidated Financial Information appearing in Annexure VII.

As per our report of even date	
For K.P. Rao & Co	For and on behalf of the board of directors of
Chartered Accountants	Kaynes Technology India Limited
Firm Registration Number: 003135S	(Formerly Kaynes Technology India Private Limited)

Mohan R Lavi Partner Membership No.029340 Ramesh Kunhikannan Managing Director (DIN: 02063167) Jairam P Sampath Whole Time Director & Chief Financial Officer (DIN: 08064368)

Place: Bengaluru Date: September 17, 2022 **Rajesh Sharma** Chief Executive Officer N Srividhya Company Secretary Membership No. A26168

Place: Mysuru Date: September 17, 2022

Kaynes Technology India Limited (Formerly Kaynes Technology India Private Limited) CIN:U29128KA2008PLC045825

Annexure II: Restated Consolidated Statement of Profit and Loss

(All amounts are in INR Millions, unless otherwise stated)

Particulars	Note	For the period ended June 30, 2022	For the year ended March 31, 2022	For the year ended March 31, 2021	For the year ended March 31, 2020
Income					
Revenue from operations	20	1,992.67	7,062.49	4,206.27	3,682.38
Finance Income	21	6.99	12.43	10.62	11.97
Other Income	22	0.11	28.62	29.74	7.31
Total Income (A)	-	1,999.77	7,103.54	4,246.63	3,701.66
Expenses					
Cost of materials consumed	23	1,585.27	4,931.07	2,822.99	2,603.38
Changes in inventories of Finished goods and traded goods	24	(179.97)	(36.77)	38.23	(186.58)
Employee Benefit Expenses	25	183.94	602.35	458.99	424.31
Finance Cost	26	72.67	255.87	239.79	236.02
Depreciation and amortization expense	27	45.70	131.62	100.76	83.79
Other Expenses	28	157.77	629.13	477.15	427.94
Total Expenses (B)	-	1,865.38	6,513.27	4,137.91	3,588.86
Restated profit before tax (A-B)=C	=	134.39	590.27	108.72	112.80
Tax Expenses	-				
Income taxes - Current tax		34.71	153.07	36.23	19.55
- Earlier year tax adjustments		-	-	-	(0.47)
Deferred tax Charge/ (Credit)		(0.78)	20.45	(24.84)	0.17
Total tax expense (D)	-	33.93	173.52	11.39	19.25
Restated profit after tax (C - D)=E	-	100.46	416.75	97.33	93.55
Related other comprehensive income / (loss)	_				
Items that will not be reclassified subsequently to profit or	loss				
Re-measurement gains/ (losses) on defined benefit plans		2.20	(1.68)	(5.41)	9.16
Exchange differences in translating financial statements of		(1.81)	-	(1.70)	0.06
operations Income tax effect		(1.01)	(0.15)	1.79	(3.22)
Other comprehensive income for the year, net of tax (F)	-	(0.62)	(1.83)	(5.32)	6.00
	=	· /			
Restated total comprehensive income for the year, net o		99.84	414.92	92.01	99.55
Less: Share of Profit / (Loss) of minority interest	_	1.54	2.27	3.56	(1.20)
Total comprehensive income for the year, net of tax	_	98.30	412.65	88.45	100.75
Earnings per share (nominal value of Rs. 10 each)					
Basic*	32	2.14	9.70	2.28	2.32
Diluted	32	2.11	8.93	2.15	2.32
Significant accounting policies and notes to financial	1 to 2				
Diluted	32				

statement

*The above EPS computation is after considering post bonus issue.

The above Annexure should be read with the Basis of Preparation and Significant Accounting Policies appearing in Annexure V, Notes to the Restated Consolidated Financial Information appearing in Annexure VI and Statement of Adjustments to the Restated Consolidated Financial Information appearing in Annexure VI.

As per our report of even date For K.P. Rao & Co Chartered Accountants Firm Registration Number: 0031355

For and on behalf of the board of directors of Kaynes Technology India Limited (Formerly Kaynes Technology India Private Limited)

Mohan R Lavi Partner Membership No.029340

Place: Bengaluru Date: September 17, 2022 Ramesh Kunhikannan

Managing Director (DIN: 02063167)

Rajesh Sharma Chief Executive Officer

Place: Mysuru Date: September 17, 2022 Jairam P Sampath Whole Time Director & Chief Financial Officer (DIN: 08064368)

N Srividhya Company Secretary Membership No. A26168 (All amounts are in INR Millions, unless otherwise stated)

A. Equity Share Capital

Particulars	No. of	Amount
	Shares	
As at April 01, 2019	67,99,992	68.00
Change during the year	-	-
As at March 31, 2020	67,99,992	68.00
Change during the year	10	-
As at March 31, 2021	68,00,002	68.00
Change during the year	3,93,58,004	7.68
As at March 31, 2022	4,61,58,006	75.68
Change during the year	-	-
As at June 30, 2022	4,61,58,006	75.68

B. Instruments Entirely of Equity Nature

	CCPS Se	ries A	CCPS	Series B	CCPS Series C		
Particulars	No. of	Amount	No. of	Amount	No. of	Amount	
	Shares		Shares		Shares		
As at April 01, 2019	-	-	-	-	-	-	
Change during the year	-	-					
As at March 31, 2020	-	-	-	-	-	-	
Change during the year	10,79,990	10.80					
As at March 31, 2021	10,79,990	10.80	-	-	-	-	
Change during the year	(10,79,990)	(10.80)	3,33,323	3.33	45,823	0.46	
As at March 31, 2022	-	-	3,33,323	3.33	45,823	0.46	
Change during the year	-	-	-	-	-	-	
As at June 30, 2022	-	-	3,33,323	3.33	45,823	0.46	

C. Other Equity

For the year ended June 30, 2022

Particulars		Reserves	s & Surplus		Other Com	prehensive Income	Total	Non	Total
	Securities	General	Surplus in	Debenture	Foreign	Remeasurement of	Other	Controlling	
	premium	Reserve	the profit	Redemption	Currency	defined benefit	Equity	Interest	
			and loss	Reserve	Translation	obligations			
			statement	(DRR)	Reserve				
As at April 01, 2022	107.64	124.69	1,310.60	5.31	2.36	9.88	1,560.48	11.32	1,571.80
Profit for the year	-	-	98.92				98.92	1.54	100.46
Foreign currency translation difference					0.25		0.25		0.25
Utilized towards redemption of debentures				(0.74)			(0.74)		(0.74)
Transfer from Debenture redemption reserve		0.74					0.74		0.74
Re-measurement of the net defined benefit			(4.31)			6.51	2.20		2.20
liability/asset, net of tax effect			()			0.51	2.20		2.20
As at June 30, 2022	107.64	125.43	1,405.21	4.57	2.61	16.39	1,661.85	12.86	1,674.71

For the year ended March 31, 2022

Particulars		Reserves	& Surplus		Other Com	prehensive Income	Total	Non	Total
	Securities	General	Surplus in	Debenture	Foreign	Remeasurement of	Other	Controlling	
	premium	Reserve	the profit	Redemption	Currency	defined benefit	Equity	Interest	
			and loss	Reserve	Translation	obligations			
			statement	(DRR)	Reserve				
As at April 01, 2021	266.71	110.88	897.00	19.12	2.36	11.71	1,307.78	9.05	1,316.83
Profit for the year	-	-	412.65				412.65	2.27	414.92
On issue of New Preference shares	223.70						223.70		223.70
On issue of Equity shares	0.01						0.01		0.01
On issue of Bonus shares	(385.90)						(385.90)		(385.90)
On conversion of Preference shares into equity	3.12						3.12		3.12
Utilized towards redemption of debentures				(13.81)			(13.81)		(13.81)
Transfer from Debenture redemption reserve		13.81					13.81		13.81
Ind AS adjustments			0.10				0.10		0.10
Fair value adjustments of investments			(0.98)				(0.98)		(0.98)
Re-measurement of the net defined benefit			1.83			(1.83)	_		
liability/asset, net of tax effect			1.65			(1.65)	-		-
As at March 31, 2022	107.64	124.69	1,310.60	5.31	2.36	9.88	1,560.48	11.32	1,571.80

Kaynes Technology India Limited (Formerly Kaynes Technology India Private Limited) CIN:U29128KA2008PLC045825

Annexure III: Restated Consolidated Statement of Changes in Equity

(All amounts are in INR Millions, unless otherwise stated)

For the	year	ended	March	31, 2021
---------	------	-------	-------	----------

Particulars	Reserves & Surplus			Other Com	prehensive Income	Total	Non	Total	
	Securities	General	Surplus in	Debenture	Foreign	Remeasurement of	Other	Controlling	
	premium	reserve	the profit	Redemption	Currency	defined benefit	Equity	Interest	
			and loss	Reserve	Translation	obligations			
			statement	(DRR)	Reserve				
As at April 01, 2020	7.51	61.69	803.35	68.31	1.09	17.03	958.98	5.49	964.47
Restated Profit for the year	-	-	93.78			(5.32)	88.46	3.56	92.02
Foreign Currency translation reserve					1.27		1.27		1.27
Utilized towards redemption of debentures				(49.19)			(49.19)		(49.19)
Transfer from Debenture redemption reserve	-	49.19	-				49.19		49.19
Other Adjustments			(0.13)				(0.13)		(0.13)
On issuance of Preference share capital	259.20	-	-	-			259.20		259.20
As at March 31, 2021	266.71	110.88	897.00	19.12	2.36	11.71	1,307.78	9.05	1,316.83

For the year ended March 31, 2020

Particulars		Reserves	s & Surplus		Other Com	prehensive Income	Total	Non	Total
	Securities	General	Surplus in	Debenture	Foreign		Other	Controlling	
	premium	reserve	the profit	Redemption	Currency	Remeasurement of	Equity	Interest	
			and loss	Reserve	Translation	defined benefit			
			statement	(DRR)	Reserve	obligations			
As at April 01, 2019	7.51	50.00	709.76	80.00	1.13	11.03	859.43	6.62	866.05
Restated Profit for the year	-		94.75			6.00	100.75	(1.13)	99.62
Ind AS 116 Effect			(1.81)				(1.81)		(1.81)
Foreign Currency translation reserve					(0.04)		(0.04)		(0.04)
Utilized towards redemption of debentures				(11.69)			(11.69)		(11.69)
Fair value adjustments of investments			(0.98)				(0.98)		(0.98)
Other Adjustments			1.63				1.63		1.63
Transfer from Debenture redemption reserve		11.69					11.69		11.69
As at March 31, 2020	7.51	61.69	803.35	68.31	1.09	17.03	958.98	5.49	964.47

The above Annexure should be read with the Basis of Preparation and Significant Accounting Policies appearing in Annexure V, Notes to the Restated Consolidated Financial Information appearing in Annexure VII and Statement of Adjustments to the Restated Consolidated Financial information appearing in Annexure VII.

As per our report of even date For K.P. Rao & Co Chartered Accountants Firm Registration Number: 0031355

For and on behalf of the board of directors of Kaynes Technology India Limited (Formerly Kaynes Technology India Private Limited)

Mohan R Lavi Partner Membership No.029340

Place: Bengaluru Date: September 17, 2022 Ramesh Kunhikannan Managing Director (DIN: 02063167)

Rajesh Sharma Chief Executive Officer

Place: Mysuru Date: September 17, 2022 Jairam P Sampath Whole Time Director & Chief Financial Officer (DIN: 08064368)

N Srividhya Company Secretary Membership No. A26168

	Particulars		For the period ended June 30, 2022	For the year ended March 31, 2022	For the year ended March 31, 2021	For the year endeo March 31, 2020
A. Cash Flov	v from Operating Activities					
Net profit	before extraordinary items and tax		134.39	590.27	108.72	112.80
Adjustme	nts for :					
	on and Amortisation Expense		45.70	131.62	100.76	83.79
	foreign exchange gain (net)		0.03	0.03	(0.13)	1.63
Interest ex	pense		72.67	255.87	239.79	236.02
Interest ind	come		(6.83)	(10.59)	(6.71)	(7.63
Operating	Operating profit before working capital changes, extraordinary items		245.96	967.20	442.43	426.61
Adjustme	nts for:					
	decrease in Inventories		(637.26)	(625.13)	(127.55)	(293.28
· · · ·	Decrease in Trade receivables		(344.66)	(759.78)	(280.99)	293.1
(Increase)/	Decrease in Loans and Advances and other as	sets	(443.55)	(290.92)	160.48	(120.2)
· · · ·	Decrease) in Trade payable and other liabilitie		1,097.33	920.62	102.03	164.9
,	Decrease) in Provisions		11.05	13.16	8.98	(0.1
	erated (used in) / From Operations	-	(71.13)	225.15	305.38	471.0
	Received / (Paid)		-	(14.06)	(28.08)	(18.5)
Net Cash	from Operating Activities	(A)	(71.13)	211.09	277.30	452.42
B. Cash Flov	v from Investing Activities					
Purchase of	of fixed assets		(70.62)	(422.44)	(249.95)	(312.23
Interest Re	ceived		6.83	10.59	6.71	7.6
Proceeds f	rom Sale of investments / fixed deposits matur	red	(6.34)	(33.42)	2.40	205.3
Net Cash	used in Investing activities	(B)	(70.13)	(445.27)	(240.84)	(99.20
C. Net Cash	from/(used) in Financing Activities					
Proceeds f	rom issue of Share Capital :					
- Equity			-	0.00	0.00	-
- Preferen	nce		-	3.79	10.80	-
Share Pren	nium received :					
- Equity			-	0.01	-	-
- Preferen	nce		-	223.70	259.20	-
Repaymen	t of long term borrowings		32.66	121.93	72.90	(197.5
Proceeds f	rom short term borrowings		135.64	178.86	(116.50)	79.3
Interest ex	pense		(72.67)	(255.87)	(239.79)	(236.0
Net Cash	from/(used) in Financing Activities	(C)	95.63	272.42	(13.39)	(354.13
	ase in Cash and Cash Equivalents	(A)+(B)+(C)	(45.63)	38.24	23.07	(0.92
Net Increa						
	cash equivalents as on April 1		68.74	30.50	7.43	8.35

(All amounts are in INR Millions, unless otherwise stated)

Particulars	For the period ended June 30, 2022	For the year ended March 31, 2022	For the year ended March 31, 2021	For the year endeo March 31, 2020
Components of cash and cash equivalents				
Balance with scheduled banks on:				
- on Current Account	21.33	68.04	30.19	4.51
- on deposit accounts	-	-	0.18	0.15
Cash on Hand	1.78	0.70	0.13	2.77
	23.11	68.74	30.50	7.43

Notes

a) The Cash Flow Statement has been prepared under the indirect method as set out in Indian Accounting Standard (Ind AS) 7 "Statement of Cash flows" specified under Section 133 of the Companies Act, 2013 read with the Companies (Indian Accounting Standards) Rules, 2015 (as amended).

b) Figures have been regrouped/ rearranged wherever necessary.

Significant accounting policies and notes to financial statement 1 to 2

The above Annexure should be read with the Basis of Preparation and Significant Accounting Policies appearing in Annexure V, Notes to the Restated Consolidated Financial Information appearing in Annexure VI and Statement of Adjustments to the Restated Consolidated Financial information appearing in Annexure VII.

As per our report of even date For K.P. Rao & Co Chartered Accountants Firm Registration Number: 003135S

For and on behalf of the board of directors of Kaynes Technology India Limited (Formerly Kaynes Technology India Private Limited)

Mohan R Lavi Partner Membership No.029340

Place: Bengaluru Date: September 17, 2022 Ramesh Kunhikannan Managing Director (DIN: 02063167)

Rajesh Sharma Chief Executive Officer

Place: Mysuru Date: September 17, 2022 Jairam P Sampath Whole Time Director & Chief Financial Officer (DIN: 08064368)

N Srividhya Company Secretary Membership No. A26168

Notes to Restated Consolidated Financial Statements Annexure V - Basis of Preparation and Summary of Significant Accounting Policies

1 General Information

Kaynes Technology India Limited (Formerly known as Kaynes Technology India Private Limited) ("the Company" / "Parent Company"/ Holding Company") is a company domiciled in India and incorporated under the provisions of the Companies Act, 1956. The Company and its subsidiaries' (Collectively, "the Group") are primarily engaged in Design and Manufacturing of advanced electronic modules and solutions catering to a wide range of industries.

The Holding company has converted itself from Private Limited to Public Limited, pursuant to a special resolution passed in the extraordinary general meeting of the shareholders of the Company held on March 24, 2022 and consequently the name of the Company has changed to "Kaynes Technology India Limited" pursuant to a fresh certificate of incorporation by the Registrar of Companies on March 31, 2022.

The following entities are considered in these restated consolidated financial information
--

			О	wnership Int	erest in %	
	D 1 (* 1*	Country of	As at	As at	As at	As at
Name of Entity	Relationship	Incorporation	June 30,	June 30, March 31, March 31, 2022 2022 2021 100.00 100.00 100.00 95.21 95.21 95.21 100.00 100.00 100.00 60.00 60.00 60.00	March 31,	
		-	2022	2022	2021	March 31, 2020 100.00 95.21 100.00 60.00 NA
Kaynes Technology India Limited	Holding	India	100.00	100.00	100.00	100.00
Kaynes International Design & Manufacturing	Subsidiary	India	95.21	95.21	95.21	95.21
Private Limited						
Kemsys Technologies Private Limited	Subsidiary	India	100.00	100.00	100.00	100.00
Kaynes Embedded Systems Private Limited	Subsidiary	India	60.00	60.00	60.00	60.00
Kaynes Electronics Manufacturing Private	Subsidiary	India	100.00	NA	NA	NA
Limited						
Kaynes Technology Europe GmbH	Subsidiary	Switzerland	60.00	60.00	60.00	60.00

2 Basis of preparation

A. Statement of compliance

The Restated Consolidated Statement of Assets and Liabilities of the Group as at June 30,2022, March 31, 2022, March 31, 2021 and March 31, 2020 and the Restated Consolidated Statement of Profit and Loss (including Other Comprehensive Income), the Restated Consolidated Statement of Changes in Equity and the Restated Consolidated Statement of Cash flows for the years/period ended June 30,2022, March 31, 2022, March 31, 2021 and March 31, 2020, the Summary Statement of Significant Accounting Policies and other explanatory information (together referred to as 'Restated Consolidated Financial Information') has been prepared under Indian Accounting Standards ('Ind AS') notified under Section 133 of the Companies Act, 2013, (the 'Act') and other relevant provisions of the Act as amended from time to time.

These Restated Consolidated Financial Information have been prepared by the Management of the Group for the purpose of inclusion in the Red Herring Prospectus ('RHP') to be filed by the Company with the Securities and Exchange Board of India, National Stock Exchange of India Limited and BSE Limited in connection with proposed Initial Public Offering ("IPO") of its equity shares.

The Restated Consolidated Financial Information, which have been approved by the Board of Directors of the Company, have been prepared in accordance with the requirements of:

- Section 26 of part I of Chapter III of the Act;

- relevant provisions of the Securities and Exchange Board of India (Issue of Capital and Disclosure Requirements) Regulations, 2018, issued by the Securities and Exchange Board of India ('SEBI') as amended in pursuance of the Securities and Exchange Board of India Act, 1992; and

- Guidance Note on Reports in Company Prospectuses (Revised 2019) issued by the Institute of Chartered Accountants of India ("ICAI").

The restated consolidated financial information has been compiled by the Group from:

a) Audited Ind AS financial statements of the Company as at and for the period ended June 30, 2022 prepared in accordance with the Indian Accounting Standard (referred to as "Ind AS") as prescribed under Section 133 of the Act read with Companies (Indian Accounting Standards) Rules 2015, as amended and other accounting principles generally accepted in India, which have been approved by the Board of Directors at their meeting held on September 17,2022. The financial statements for the year ended March 31,2022 are the first financial statements that the company has prepared in accordance with Ind AS. The date of transition is April 1, 2018. The transition to Ind AS has been carried out from the accounting standards notified under section 133 of the Act read with Companies(Accounts) Rules,2014 (as amended), which is considered as the previous GAAP for the purpose of Ind AS 101. Refer to Note 41 to Restated Ind AS Summary Statements for the detail information on how the company transitioned to Ind AS.

Notes to Restated Consolidated Financial Statements Annexure V - Basis of Preparation and Summary of Significant Accounting Policies

b) Audited financial statements as at for the years ended March 31, 2021 and March 31, 2020 being prepared by the management in accordance with the Indian Accounting Standard (Ind AS) by making Ind AS adjustments to the audited financial statements of the Company as at and for the year ended March 31, 2021 and March 31, 2020 prepared in accordance with the accounting standards notified under the section 133 of the Act ("Indian GAAP" or "Previous GAAP")) and other accounting principles generally accepted in India, at the relevant time, which have been approved by the Board of Directors at their meeting held on November 01, 2021, December 17, 2020 and September 16, 2019, respectively. Special Purpose Ind AS Consolidated Financial Statements as at and for the years ended March 31, 2021 and March 31, 2021 and March 31, 2020 are approved by the Board of directors at their meeting held on April 04, 2022.

In accordance with Ind AS 101 First-time Adoption of Indian Accounting Standards, the Group has presented an explanation of how the transition to Ind AS has affected the previously reported financial position, financial performance and cash flows (Refer Note No. 41).

Functional and presentation currency

Items included in the Restated Consolidated Financial Information of each of the Group's entities are measured using the currency of the primary economic environment in which the entity operates ('the functional currency'). The Restated Consolidated Financial Information are presented in Indian rupee (INR), which is also the Group's functional currency. All amounts have been rounded-off to the nearest million, up to two places of decimal, unless otherwise indicated. Amounts having absolute value of less than INR 1,00,000 have been rounded and are presented as INR 0.00 Millions in the Restated Consolidated Financial Information.

Basis of measurement

The restated Consolidated financial information has been prepared on the historical cost basis except for the following items:

Items	Measurement Basis						
Certain financial assets (except trade receivables and contract	Fair Value						
assets which are measured at transaction cost) and liabilities							
Defined benefits liability	Fair value of plan assets less present value of defined benefit						
	obligations						

2.1 Current versus non-current classification

The Company presents assets and liabilities in the standalone balance sheet based on current/ non-current classification. An asset is treated as current when it is:

(a) Expected to be realised or intended to be sold or consumed in normal operating cycle,

- (b) Held primarily for the purpose of trading,
- (c) Expected to be realised within twelve months after the reporting period, or

(d) Cash or cash equivalent unless restricted from being exchanged or used to settle a liability for at least twelve months after the reporting period.

All other assets are classified as non-current.

A liability is current when:

- (a) It is expected to be settled in normal operating cycle,
- (b) It is held primarily for the purpose of trading,

(c) It is due to be settled within twelve months after the reporting period, or

(d) There is no unconditional right to defer the settlement of the liability for at least twelve months after the reporting period.

All other liabilities are classified as non-current.

Deferred tax assets and liabilities are classified as non-current assets and liabilities. Advance tax paid is classified as non-current assets.

The operating cycle is the time between the acquisition of assets for processing and their realisation in cash and cash equivalents.

2.2 Fair value measurement

The Company measures financial instruments at fair value at each balance sheet date.

Fair value is the price that would be received to sell an asset or paid to transfer a liability in an orderly transaction between market participants at the measurement date. The fair value measurement is based on the presumption that the transaction to sell the asset or transfer the liability takes place either:

(a) In the principal market for the asset or liability, or

(b) In the absence of a principal market, in the most advantageous market for the asset or liability.

The Group uses valuation techniques that are appropriate in the circumstances and for which sufficient data is available to measure fair value, maximising the use of relevant observable inputs and minimising the use of unobservable inputs.

Notes to Restated Consolidated Financial Statements

Annexure V - Basis of Preparation and Summary of Significant Accounting Policies

The principal or the most advantageous market must be accessible by the Company.

The fair value of an asset or a liability is measured using the assumptions that market participants would use when pricing the asset or liability, assuming that market participants act in their economic best interest.

A fair value measurement of a non-financial asset takes into account a market participant's ability to generate economic benefits by using the asset in its highest and best use or by selling it to another market participant that would use the asset in its highest and best use.

The Company uses valuation techniques that are appropriate in the circumstances and for which sufficient data are available to measure fair value, maximising the use of relevant observable inputs and minimising the use of unobservable inputs. Fair values are categorised into different levels in a fair value hierarchy based on the inputs used in the valuation techniques as follows.

Level 1 - Quoted (unadjusted) market prices in active markets for identical assets or liabilities; Level 2 — inputs other than quoted prices included in Level 1 that are observable for the asset or liability, either directly (i.e. as prices) or indirectly (i.e. derived from prices).;

Level 3 - inputs for the asset or liability that are not based on observable market data (unobservable inputs).

When measuring the fair value of an asset or a liability, the Group uses observable market data as far as possible. If the inputs used to measure the fair value of an asset or a liability fall into different levels of the fair value hierarchy, then the fair value measurement is categorised in its entirety in the same level of the fair value hierarchy as the lowest level input that is significant to the entire measurement. The Group recognizes transfers between levels of the fair value hierarchy at the end of the reporting period during which the change has occurred.

2.3 Use of estimates and judgements

The preparation of the restated consolidated financial statements in conformity with Ind AS requires the management to make judgments, estimates and assumptions that affect the reported amounts of revenues, expenses, assets and liabilities and the disclosure of contingent liabilities. Estimates include provision for employee benefits, allowances for uncollectible trade receivables / advances / contingencies, useful life of fixed assets, provision for taxation, etc., during and at the end of the reporting period. Although these estimates are based on the management's best knowledge of current events and actions, uncertainty about these assumptions and estimates could result in the outcomes requiring a material adjustment to the carrying amounts of assets or liabilities in future periods.

Assumptions and estimation uncertainties

Information about assumptions and estimation uncertainties that have a significant risk of resulting in a material adjustment within the next financial year are included in the following notes:

Note 37 - measurement of defined benefit obligations: key actuarial assumptions;

Notes 29 - recognition and measurement of provisions and contingencies: key assumptions about the likelihood and magnitude of an outflow of resources;

Note 39 - impairment of financial assets;

2.4 Foreign currency translation

The Company's financial statements are presented in INR, which is also the parent company's functional currency. For each foreign operation, the Company determines the functional currency and items included in the financial statements of each entity are measured using that functional currency. The Company uses the direct method of consolidation and on disposal of a foreign operation the gain or loss that is reclassified to profit or loss reflects the amount that arises from using this method.

Initial recognition

Transactions in foreign currencies entered into by the Company are accounted at the exchange rates prevailing on the date of the transaction or at the average rates that closely approximate the rate at the date of the transaction.

Conversion

Monetary assets and liabilities denominated in foreign currencies are translated at the foreign currency exchange rates at the reporting date. Non-monetary assets and liabilities that are carried at historical cost are translated using the exchange rates at the dates of initial transactions. Non-monetary items measured at fair value in a foreign currency are translated using the exchange rates at the date when the fair value is determined.

Treatment of Exchange Differences

Exchange differences are recognised in profit or loss, except exchange differences arising from the translation of the qualifying cash flow hedges, to the extent the hedges are effective, which are recognised in other comprehensive income (OCI).

Notes to Restated Consolidated Financial Statements Annexure V - Basis of Preparation and Summary of Significant Accounting Policies

2.5 Principles of consolidation

a. Subsidiaries

Subsidiaries are entities controlled by the Group. Control is achieved when the Group is exposed, or has rights, to variable returns from its involvement with the investee and has the ability to affect those returns through its power over the investee. Specifically, the Group controls an investee if, and only if, the Group has:

(i) Power over the investee (i.e. existing rights that give it the current ability to direct the relevant activities of the investee);(ii) Exposure, or rights, to variable returns from its involvement with the investee; and the ability to use its power over the investee to affect its returns.

(iii) The ability to use its power over the investee to affect its returns.

Generally, there is a presumption that a majority of voting rights result in control. To support this presumption and when the Group has less than a majority of the voting or similar rights of an investee, the Group considers all relevant facts and circumstances in assessing whether it has power over an investee, including:

(i) The contractual arrangement with the other vote holders of the investee;

- (ii) Rights arising from other contractual arrangements;
- (iii) The Group's voting rights and potential voting rights;
- (iv) The size of the group's holding of voting rights relative to the size and dispersion of the holdings of the other voting rights holders.

The Group re-assesses whether or not it controls an investee if facts and circumstances indicate that there are changes to one or more of the three elements of control. Consolidation of a subsidiary begins when the Group obtains control over the subsidiary and ceases when the Group loses control of the subsidiary. Assets, liabilities, income and expenses of a subsidiary acquired or disposed of during the year are included in the Restated Consolidated Financial Statements from the date the Group gains control until the date the Group ceases to control the subsidiary.

Restated Consolidated Financial Statements are prepared using uniform accounting policies for like transactions and other events in similar circumstances. If a member of the Group uses accounting policies other than those adopted in the Restated Consolidated Financial Statements for like transactions and events in similar circumstances, appropriate adjustments are made to that Group member's financial statements in preparing the consolidated financial statements to ensure conformity with the Group's accounting policies.

The financial statements of all entities used for the purpose of consolidation are drawn up to same reporting date as that of the Parent Company, i.e. year ended on March 31 or period ended on June 30.

b. Consolidation Procedures:

a. Combine like items of assets, liabilities, equity, income, expenses and cash flows of the parent with those of its subsidiaries. For this purpose, income and expenses of the subsidiary are based on the amounts of the assets and liabilities recognized in the Restated Consolidated Financial Statements at the acquisition date.

b. Offset (eliminate) the carrying amount of the parent's investment in each subsidiary and the parent's portion of equity of each subsidiary. Business combinations policy explains how to account for any related goodwill.

c. Eliminate in full intragroup assets and liabilities, equity, income, expenses and cash flows relating to transactions between entities of the Group (profits or losses resulting from intragroup transactions that are recognized in assets, such as inventory and property, plant and equipment and intangible assets, are eliminated in full). Intragroup losses may indicate an impairment that requires recognition in the Restated Consolidated Financial Statements. Ind AS 12 Income Taxes applies to temporary differences that arise from the elimination of profit and losses resulting from intragroup transactions.

c. Non-controlling interests (NCI)

NCI are measured at their proportionate share of the acquiree's net identifiable assets at the date of acquisition. Changes in the Group's equity interest in a subsidiary that do not result in a loss of control are accounted for as equity transactions.

d. Loss of control

A change in the ownership interest of a subsidiary, without a loss of control, is accounted for as an equity transaction.

- If the Group loses control over a subsidiary, it:
- (i) Derecognises the assets (including goodwill) and liabilities of the subsidiary.
- (ii) Derecognises the carrying amount of any non-controlling interests.
- (iii) Derecognises the cumulative translation differences recorded in equity.
- (iv) Recognises the fair value of the consideration received.
- (v) Recognises the fair value of any investment retained.
- (vi) Recognises any surplus or deficit in profit or loss.

Notes to Restated Consolidated Financial Statements

Annexure V - Basis of Preparation and Summary of Significant Accounting Policies

(vii) Reclassifies the parent's share of components previously recognized in OCI to profit or loss or retained earnings, as appropriate, as would be required if the Group had directly disposed of the related assets or liabilities.

e. Subsidiaries considered in the Restated Consolidated Financial Statements:

			O	Ownership Interest in % As at As at As at As				
Name of Entity	Relationship	Country of	As at					
Ivalle of Entity	Relationship	Incorporation	June 30,	March 31,	March 31,	March 31,		
			2022	2022	2021	2020		
Kaynes Technology India Limited	Holding	India	100.00	100.00	100.00	100.00		
Kaynes International Design & Manufacturing	Cubaidian	India	95.21	95.21	95.21	95.21		
Private Limited	Subsidiary	India	95.21	95.21	95.21	95.21		
Kemsys Technologies Private Limited	Subsidiary	India	100.00	100.00	100.00	100.00		
Kaynes Embedded Systems Private Limited	Subsidiary	India	60.00	60.00	60.00	60.00		
Kaynes Electronics Manufacturing Private	Subsidiary	India	100.00	NA	NA	NA		
Limited								
Kaynes Technology Europe GmbH	Subsidiary	Switzerland	60.00	60.00	60.00	60.00		

2.6 Revenue recognition

Revenue from contracts with customers is recognised when control of the goods or services are transferred to the customer at an amount that reflects the consideration to which the Company expects to be entitled in exchange for those goods or services. The Company has generally concluded that it is the principal in its revenue arrangements because it typically controls the goods or services before transferring them to the customer.

The specific recognition criteria described below must also be met before revenue is recognised.

Sale of products and services:

Revenue from sale of products is recognised at the point in time when control of the asset is transferred to the customer, generally on delivery of the products. Revenue from sale of services is recognized as the service is performed and there are no unfulfilled obligations.

The Company considers whether there are other promises in the contract that are separate performance obligations to which a portion of the transaction price needs to be allocated if any. In determining the transaction price for the sale of goods, the Company considers the effects of variable consideration, the existence of significant financing components, noncash consideration, and consideration payable to the customer (if any).

Revenue towards satisfaction of a performance obligation is measured at the amount of transaction price (net of variable consideration) allocated to that performance obligation. The transaction price of goods sold and services rendered is net of variable consideration on account of various discounts and schemes offered by the Company as part of the contract. This variable consideration is estimated based on the expected value of outflow. Revenue (net of variable consideration) is recognized only to the extent that it is highly probable that the amount will not be subject to significant reversal when uncertainty relating to its recognition is resolved.

The company has ascertained that all performance obligations are performed at a point in time.

Contract balances

Contract assets

A contract asset is the right to consideration in exchange for goods or services transferred to the customer. If the Company performs by transferring goods or services to a customer before the customer pays consideration or before payment is due, a contract asset is recognised for the earned consideration that is conditional. Contract assets are transferred to receivables when the rights become unconditional and contract liabilities are recognized as and when the performance obligation is satisfied. Contract assets are subject to impairment assessment. Refer to accounting policies on impairment of financial assets in section (o) Financial instruments below.

A receivable is recognised if an amount of consideration that is unconditional (i.e., only the passage of time is required before payment of the consideration is due). Refer to accounting policies of financial assets in section (o) Financial instruments below.

Contract Liability

A contract liability is recognised if a payment is received or a payment is due (whichever is earlier) from a customer before the Company transfers the related goods or services. Contract liabilities are recognised as revenue when the Company performs under the contract (i.e., transfers control of the related goods or services to the customer).

Notes to Restated Consolidated Financial Statements

Annexure V - Basis of Preparation and Summary of Significant Accounting Policies

Interest income is recognized on time proportion basis and other income, if any, recognized on the basis of certainty of receipts and on accrual basis and this is included in the finance income in the statement of profit and loss.

For all financial instruments measured either at amortised cost or at fair value through other comprehensive income, interest income is recorded using the effective interest rate (EIR). EIR is the rate that exactly discounts the estimated future cash payments or receipts over the expected life of the financial instrument or a shorter period, where appropriate, to the gross carrying amount of the financial asset or to the amortised cost of a financial liability.

When calculating the effective interest rate, the Company estimates the expected cash flows by considering all the contractual terms of the financial instrument but does not consider the expected credit losses. Interest income is included in finance income in the statement of profit and loss.

Government Grant:

Government grants are recognised where there is reasonable assurance that the grant will be received and all attached conditions will be complied with. When the grant relates to an expense item, it is recognised as income on a systematic basis over the periods that the related costs, for which it is intended to compensate, are expensed. When the grant relates to an asset, it is recognised as income in equal amounts over the expected useful life of the related asset.

2.8 Employee Benefits

a) Short-term benefits

Short-term employee benefit obligations are measured on an undiscounted basis and are recorded as expense as the related service is provided. A liability is recognised for the amount expected to be paid, if the Company has a present obligation to pay this amount as a result of past service provided by the employee and the obligation can be estimated reliably.

b) Provident Fund

This is a defined benefit plan. Aggregate contributions along with interest thereon are paid at retirement, death, incapacitation or termination of employment. Both the employee and the Company make monthly contributions equal to a specified percentage of the employee's salary to the provident fund. The Company contributes to the government administered pension fund.

c) Gratuity

This is a defined benefit plan. The Company provides for Gratuity covering eligible employees in accordance with the Payment of Gratuity Act, 1972. The Gratuity Plan provides a lump sum payment to vested employees at retirement, death, incapacitation or termination of employment, of an amount based on the respective employee's salary and the tenure of employment.

d) Leave Encashment

The Company treats accumulated leave expected to be carried forward beyond twelve months, as long-term employee benefit for measurement purposes. Such long term compensated absences are provided for based on the actuarial valuation using the projected unit credit method at the reporting date. Actuarial gains/losses are immediately taken to the statement of profit and loss and are not deferred. The obligations are presented as current liabilities in the balance sheet if the entity does not have an unconditional right to defer the settlement for at least twelve months after the reporting date.

The Company's liability for Gratuity and Leave encashment are actuarially determined using the Projected Unit Credit method at the end of each year.

Actuarial gains and losses are recognised immediately in the retained earnings through Other Comprehensive Income (OCI) in the period in which they occur. Remeasurements are not reclassified to profit or loss in subsequent periods. The defined benefit obligation recognised in the balance sheet represents the present value of the defined benefit obligation less the fair value of plan assets out of which the obligations are expected to be settled.

2.9 Borrowing cost

Borrowing costs directly attributable to the acquisition, construction or production of an asset that necessarily takes a substantial period of time to get ready for its intended use or sale are capitalised as part of the cost of the asset until such time as the assets are substantially ready for the intended use or sale. All other borrowing costs are expensed in the period in which they occur. Borrowing costs consist of interest and other costs that an entity incurs in connection with the borrowing of funds. Borrowing cost also includes exchange differences to the extent regarded as an adjustment to the borrowing costs.

Notes to Restated Consolidated Financial Statements Annexure V - Basis of Preparation and Summary of Significant Accounting Policies

Financial instruments

2.10 Financial assets

Initial recognition and measurement

A financial asset (except trade receivable and contract asset) is recognised initially at fair value plus or minus transaction cost that are directly attributable to the acquisition or issue of financial assets (other than financial assets at fair value through profit and loss). Transaction costs directly attributable to the acquisition of financial assets or financial liabilities at fair value through profit or loss ('FVTPL') are recognised immediately in the Restated Consolidated Statement of Profit and Loss.

Subsequent measurement

For purposes of subsequent measurement financial assets are classified in two broad categories: Amortised cost; Fair Value through Other Comprehensive Income (FVOCI) – equity investment; or Fair Value through Profit or Loss (FVTPL)

Financial assets are not reclassified subsequent to their initial recognition, except if and in the period the Group changes its business model for managing financial assets.

Where assets are measured at fair value, gains and losses are either recognised entirely in the statement of profit and loss (i.e. fair value through profit or loss), or recognised in other comprehensive income (i.e. fair value through other comprehensive income).

A financial asset is measured at amortised cost if it meets both of the following conditions and is not designated as at FVTPL:

a) the asset is held within a business model whose objective is to hold assets to collect contractual cash flows; and

b) the contractual terms of the financial asset give rise on specified dates to cash flows that are solely payments of principal and interest on the principal amount outstanding.

Financial assets at FVTPL: These assets are subsequently measured at fair value. Net gains and losses, including any interest or dividend income, are recognised in profit or loss.

Financial assets at FVOCI: These assets are subsequently measured at fair value. Net gains and losses, including any interest or dividend income, are recognised in Other Comprehensive Income.

Financial assets at amortised cost: These assets are subsequently measured at amortised cost using the effective interest method. The amortised cost is reduced by impairment losses. Interest income, foreign exchange gains and losses and impairment are recognised in profit or loss. Any gain or loss on derecognition is recognised in profit or loss.

2.11 Derecognition

A financial asset (or, where applicable, a part of a financial asset or part of a Group of similar financial assets) is primarily derecognised (i.e. removed from the Group's statement of financial position) when:

The rights to receive cash flows from the asset have expired, or the Group has transferred its rights to receive cash flows from the asset or has assumed an obligation to pay the received cash flows in full without material delay to a third party under a 'pass-through' arrangement and either;

a. the group has transferred substantially all the risks and rewards of the asset, or

b. the Group has neither transferred nor retained substantially all the risks and rewards of the asset, but has transferred control of the asset.

When the Group has transferred its rights to receive cash flows from an asset or has entered into a pass-through arrangement, it evaluates if and to what extent it has retained the risks and rewards of ownership. When it has neither transferred nor retained substantially all the risks and rewards of the asset, nor transferred control of the asset, the Group continues to recognise the transferred asset to the extent of the Group's continuing involvement. In that case, the Group also recognises an associated liability. The transferred asset and the associated liability are measured on a basis that reflects the rights and obligations that the Group has retained.

2.12 Impairment of financial assets

The Group assesses impairment based on expected credit losses (ECL) model to the following:

(i) Financial assets measured at amortised cost;

(ii) Financial assets measured at fair value through other comprehensive income (FVTOCI);

Notes to Restated Consolidated Financial Statements

Annexure V - Basis of Preparation and Summary of Significant Accounting Policies

Expected credit losses are measured through a loss allowance at an amount equal to:

The 12-months expected credit losses (expected credit losses that result from those default events on the financial instrument that are possible within 12 months after the reporting date); or

Full lifetime expected credit losses (expected credit losses that result from all possible default events over the life of the financial instrument).

The Group follows 'simplified approach' for recognition of impairment loss allowance on trade receivables or contract revenue receivables.

Under the simplified approach, the Group does not track changes in credit risk. Rather, it recognises impairment loss allowance based on lifetime ECLs at each reporting date, right from its initial recognition.

For recognition of impairment loss on other financial assets and risk exposure, the Group determines that whether there has been a significant increase in the credit risk since initial recognition. If credit risk has not increased significantly, 12-months ECL is used to provide for impairment loss. However, if credit risk has increased significantly, lifetime ECL is used. If, in a subsequent period, credit quality of the instrument improves such that there is no longer a significant increase in credit risk since initial recognition, then the Group reverts to recognising impairment loss allowance based on 12-months ECL.

For assessing increase in credit risk and impairment loss, the Group combines financial instruments on the basis of shared credit risk characteristics with the objective of facilitating an analysis that is designed to enable significant increases in credit risk to be identified on a timely basis.

For investments in subsidiary companies, the company does not provide for impairment losses till indicators of impairment are confirmed.

2.13 Financial liabilities:

Initial recognition and measurement

All financial liabilities are recognised initially at fair value and, in the case of loans and borrowings and payables, net of directly attributable transaction costs. The Group's financial liabilities include trade and other payables, loans and borrowings.

Subsequent measurement

The measurement of financial liabilities depends on their classification, as described below:

Financial liabilities at fair value through profit or loss.

Financial liabilities at fair value through profit or loss include financial liabilities held for trading and financial liabilities designated upon initial recognition as at fair value through profit or loss. Financial liabilities are classified as held for trading if they are incurred for the purpose of repurchasing in the near term.

Gains or losses on liabilities held for trading are recognised in the statement of profit and loss. Financial liabilities designated upon initial recognition at fair value through profit or loss are designated at the initial date of recognition, and only if the criteria in Ind AS 109 are satisfied.

2.14 Loans and borrowings

After initial recognition, interest-bearing loans and borrowings are subsequently measured at amortised cost using the effective interest rate (EIR) method. Gains and losses are recognised in profit or loss when the liabilities are derecognised as well as through the EIR amortisation process.

Amortised cost is calculated by taking into account any discount or premium on acquisition and fees or costs that are an integral part of the EIR. The EIR amortisation is included as finance costs in the statement of profit and loss.

Derecognition

A financial liability is derecognised when the obligation under the liability is discharged or cancelled or expires. When an existing financial liability is replaced by another from the same lender on substantially different terms, or the terms of an existing liability are substantially modified, such an exchange or modification is treated as the derecognition of the original liability and the recognition of a new liability. The difference in the respective carrying amounts is recognised in the statement of profit and loss.

Offsetting of financial instruments:

Financial assets and financial liabilities are offset and the net amount is reported in the balance sheet if there is a currently enforceable legal right to offset the recognised amounts and there is an intention to settle on a net basis, to realise the assets and settle the liabilities simultaneously.

Notes to Restated Consolidated Financial Statements Annexure V - Basis of Preparation and Summary of Significant Accounting Policies

Property, plant and equipment and intangible assets 2.15

Capital work in progress includes cost of property, plant and equipment under installation / under development, net of accumulated impairment loss, if any, as at the balance sheet date. Plant and equipment are stated at cost, net of accumulated depreciation and accumulated impairment losses, if any. Such cost includes the cost of replacing part of the plant and equipment and borrowing costs for long-term construction projects if the recognition criteria are met. When significant parts of plant and equipment are required to be replaced at intervals, the Group depreciates them separately based on their specific useful lives. All other repair and maintenance costs are recognised in profit or loss as incurred.

Subsequent costs are included in the asset's carrying amount or recognised as a separate asset, as appropriate, only when it is probable that future economic benefits associated with the item will flow to the Company and the cost of the item can be measured reliably. The carrying amount of any component accounted for as a separate assets are derecognised when replaced. All other repairs and maintenance are charged to profit and loss during the reporting period in which they are incurred.

The Company identifies and determines cost of each component/ part of the asset separately, if the component / part has a cost which is significant to the total cost of the asset having useful life that is materially different from that of the remaining asset. These components are depreciated over their useful lives; the remaining asset is depreciated over the life of the principal asset.

Intangible assets acquired separately are measured on initial recognition at cost. The cost of intangible assets acquired in a business combination is their fair value at the date of acquisition. Following initial recognition, intangible assets are carried at cost less any accumulated amortisation and accumulated impairment losses, if any.

Internally generated intangibles, excluding capitalised development costs, are not capitalised and the related expenditure is reflected in profit or loss in the period in which the expenditure is incurred.

The useful lives of intangible assets are assessed as either finite or indefinite.

Intangible assets with finite lives are amortised over the useful economic life and assessed for impairment whenever there is an indication that the intangible asset may be impaired. The amortisation period and the amortisation method for an intangible asset with a finite useful life are reviewed at least at the end of each reporting period with the affect of any change in the estimate being accounted for on a prospective basis. Changes in the expected useful life or the expected pattern of consumption of future economic benefits embodied in the asset are considered to modify the amortisation period or method, as appropriate, and are treated as changes in accounting estimates. The amortisation expense on intangible assets with finite lives is recognised in the statement of profit and loss unless such expenditure forms part of carrying value of another asset.

Intangible assets with indefinite useful lives are not amortised, but are tested for impairment annually, either individually or at the cashgenerating unit level. The assessment of indefinite life is reviewed annually to determine whether the indefinite life continues to be supportable. If not, the change in useful life from indefinite to finite is made on a prospective basis.

An intangible asset is derecognised upon disposal (i.e., at the date the recipient obtains control) or when no future economic benefits are expected from its use or disposal. Any gain or loss arising upon derecognition of the asset (calculated as the difference between the net disposal proceeds and the carrying amount of the asset) is included in the statement of profit and loss when the asset is derecognised.

2.16 Depreciation and amortisation

Depreciation is provided using the straight-line method as per the useful lives of the assets estimated by the management in line with schedule II of the Companies Act, 2013 except in the case of moulds in respect of which the estimated useful life is ascertained as 6 years based on the independent technical evaluation carried out by the internal technical team which is different from the estimated useful life prescribed under Part C of Schedule II of the Companies Act 2013. Building in leasehold land will be depreciated over the remaining useful life of the building as ascertained by an independent valuer over the remaining lease period or life specified in the Companies Act for such building whichever is lower.

Asset Category	Management estimate of useful life & Useful life as per Schedule II
Land	Unlimited
Buildings	30
Plant & Equipment	15
Furniture & Fittings	10
Office Equipments	5
Electrical Fittings	10
Computers	3
Vehicles	8
Airconditioners	5
Leasehold Improvement	3
Software	5
Technical know-how	5

The amortisation of software development and intellectual property costs is allocated on a straight-line basis over the best estimate of its useful life of the product. The factors considered for identifying the basis include obsolescence, product life cycle and actions of competitors. The amortization period and the amortization method are reviewed at each year end.

Notes to Restated Consolidated Financial Statements

Annexure V - Basis of Preparation and Summary of Significant Accounting Policies

2.17 Impairment of tangible and intangible assets

The carrying amounts of assets are reviewed at each balance sheet date if there is any indication of impairment based on internal / external factors. An impairment loss is recognised wherever the carrying amount of an asset exceeds its recoverable amount. The recoverable amount is the greater of the assets net selling price and value in use. In assessing value in use, the estimated future cash flows are discounted to their present value using a pre-tax discount rate that reflects current market assessments of the time value of money and risks specific to the asset. After impairment, depreciation is provided on the revised carrying amount of the assets over its remaining useful life.

2.18 Government grants

Government grants are recognised where there is reasonable assurance that the grant will be received and all attached conditions will be complied with. When the grant relates to an expense item, it is recognised as income on a systematic basis over the periods that the related costs, for which it is intended to compensate, are expensed. When the grant relates to an asset, it is recognised as income in equal amounts over the expected useful life of the related asset.

2.19 Inventories

Inventories are valued at lower of cost and net realisable value. However, materials and other items held for use in the production of inventories are not written down below cost if the finished products in which they will be incorporated are expected to be sold at or above cost.

Costs incurred in bringing each product to its present location and condition are accounted for as follows:

a) Raw materials and stores and spares: cost includes cost of purchase and other costs incurred in bringing the inventories to their present location and condition.

b) Finished goods and work in progress: cost includes cost of direct materials and labour and a proportion of manufacturing overheads based on the normal operating capacity, but excluding borrowing costs.

Cost of raw materials, stores and spares, work-in-progress and finished goods is determined on a weighted average basis.

Net realisable value is the estimated selling price in the ordinary course of business, less estimated costs of completion and the estimated costs necessary to make the sale.

2.20 Leases

The Group has lease contracts for office spaces. The Group assesses at contract inception whether a contract is, or contains, a lease. That is, if the contract conveys the right to control the use of an identified asset for a period of time in exchange for consideration.

The Group applies a single recognition and measurement approach for all leases, except for shortterm leases and leases of low-value assets. The Company recognises lease liabilities to make lease payments and right-of-use assets representing the right to use the underlying assets.

As lessee

i) Right-of-use assets

The Group recognises right-of-use assets at the commencement date of the lease (i.e., the date the underlying asset is available for use). Right-of-use assets are measured at cost, less any accumulated depreciation and impairment losses, and adjusted for any remeasurement of lease liabilities. The cost of right-of-use assets includes the amount of lease liabilities recognised, initial direct costs incurred, and lease payments made

at or before the commencement date less any lease incentives received. Right-of-use assets are depreciated on a straight-line basis over the shorter of the lease term and the estimated useful lives of the assets. If ownership of the leased asset transfers to the Group at the end of the lease term or the cost reflects the exercise of a purchase option, depreciation is calculated using the estimated useful life of the asset. The right-of-use assets are also subject to impairment. Refer to the accounting policies in section (2.11) Impairment of non-financial assets.

ii) Lease liabilities

At the commencement date of the lease, the Group recognises lease liabilities measured at the present value of lease payments to be made over the lease term. The lease payments include fixed payments (including in substance fixed payments) less any lease incentives receivable, variable lease payments that depend on an index or a rate, and amounts expected to be paid under residual value guarantees. The lease payments also include the exercise price of a purchase option reasonably certain to be exercised by the Group and payments of penalties for terminating the lease, if the lease term reflects the Group exercising the option to terminate. Variable lease payments that do not depend on an indeor a rate are recognised as expenses (unless they are incurred to produce inventories) in the period in which the event or condition that triggers the payment occurs.

Notes to Restated Consolidated Financial Statements Annexure V - Basis of Preparation and Summary of Significant Accounting Policies

In calculating the present value of lease payments, the Group uses its incremental borrowing rate at the lease commencement date because the interest rate implicit in the lease is not readily determinable. After the commencement date, the amount of lease liabilities is increased to reflect the accretion of interest and reduced for the lease payments made. In addition, the carrying amount of lease liabilities is remeasured if there is a modification, a change in the lease term, a change in the lease payments (e.g., changes to future payments resulting from a change in an index or rate used to determine such lease payments) or a change in the assessment of an option to purchase the underlying asset.

2.21 Cash and cash equivalents

Cash and cash equivalent in the standalone balance sheet comprise cash at banks and on hand and short-term deposits with an original maturity of three months or less that are readily convertible to a known amount of cash and which are subject to an insignificant risk of changes in value.

For the purpose of the statement of cash flows, cash and cash equivalents consist of cash and short-term deposits, as defined above, as they are considered an integral part of the Company's cash management.

2.22 Taxes on Income

Current income tax

The current income tax charge is calculated on the basis of the tax laws enacted or substantively enacted at the end of the reporting period in the countries where the Parent Company and its subsidiaries operate and generate taxable income. Management periodically evaluates positions taken in tax returns with respect to situations in which applicable tax regulation is subject to interpretation. It establishes provisions where appropriate on the basis of amounts expected to be paid to the tax authorities.

Deferred tax

Deferred tax is the tax expected to be payable or recoverable on differences between the carrying values of assets and liabilities in the financial statements and the corresponding tax bases used in the computation of the taxable profit and is accounted for using the balance sheet liability model. Deferred tax liabilities are generally recognised for all the taxable temporary differences. In contrast, deferred tax assets are only recognised to the extent that is probable that future taxable profits will be available against which the temporary differences can be utilised.

Deferred tax assets are recognized for all deductible temporary differences, carry forward of unused tax credits and unused tax losses, to the extent that it is probable that taxable profit will be available against which the deductible temporary differences, and the carry forward of unused tax credits and unused tax losses can be utilized.

The carrying amount of deferred tax assets is reviewed at each balance sheet date and reduced to the extent that it is no longer probable that sufficient taxable profit will be available to allow all or part of the deferred tax asset to be utilized. Unrecognised deferred tax assets are re-assessed at each reporting date and are recognised to the extent that it has become probable that future taxable profits will allow the deferred tax asset to be recovered.

Deferred tax assets and liabilities are measured at the tax rates that are expected to apply in the year when the asset is realized or the liability is settled, based on tax rates (and tax laws) that have been enacted or substantively enacted at the balance sheet date. Deferred tax relating to items recognised outside profit or loss is recognised outside profit or loss (either in other comprehensive income or in equity). Deferred tax items are recognised in correlation to the underlying transaction either in OCI or directly in equity. Deferred tax assets and deferred tax liabilities are offset if a legally enforceable right exists to set off current tax assets against current tax liabilities and the deferred taxes relate to the same taxable entity and the same taxation authority.

Minimum Alternate Tax

Minimum Alternative Tax ('MAT') under the provisions of the Income-tax Act, 1961 ("the IT Act") is recognised as current tax in the statement of Profit and Loss. The credit availed under the IT Act in respect of MAT paid is recognised as an asset only when and to the extent there is convincing evidence that the Company will pay normal income tax during the period for which the MAT credit can be carried forward for set-off against normal tax liability. MAT credit recognised as an asset is reviewed at each balance sheet date and written down to the extent the aforesaid convincing evidence no longer exists.

2.23 Provisions

General

Provisions are recognised when the Group has a present obligation (legal or constructive) as a result of a past event, it is probable that an outflow of resources embodying economic benefits will be required to settle the obligation and a reliable estimate can be made of the amount of the obligation. When the Group expects some or all of a provision to be reimbursed, for example, under an insurance contract, the reimbursement is recognised as a separate asset, but only when the reimbursement is virtually certain. The expense relating to a provision is presented in the statement of profit and loss net of any reimbursement.

Notes to Restated Consolidated Financial Statements

Annexure V - Basis of Preparation and Summary of Significant Accounting Policies

If the effect of the time value of money is material, provisions are discounted using a current pre-tax rate that reflects, when appropriate, the risks specific to the liability. When discounting is used, the increase in the provision due to the passage of time is recognised as a finance cost.

Provisions are reviewed at each balance sheet.

2.24 Contingent liabilities and contingent assets:

A contingent liability exists when there is a possible but not probable obligation, or a present obligation that may, but probably will not, require an outflow of resources, or a present obligation whose amount cannot be estimated reliably. Contingent liabilities do not warrant provisions, but are disclosed unless the possibility of outflow of resources is remote.

Contingent Asset

Contingent assets has to be recognised in the financial statements in the period in which if it is virtually certain that an inflow of economic benefits will arise. Contingent assets are assessed continually and no such benefits were found for the current financial year.

2.25 Earnings per share (EPS)

Basic earnings per share is calculated by dividing the net profit or loss attributable to equity holder of the Group by the weighted average number of equity shares outstanding during the period. Partly paid equity shares are treated as a fraction of an equity share to the extent that they are entitled to participate in dividends relative to a fully paid equity share during the reporting period.

For the purpose of calculating diluted earnings per share, the net profit or loss for the period attributable to equity shareholders of the parent company and the weighted average number of shares outstanding during the period are adjusted for the effects of all dilutive potential equity shares. The conversion rate considered for computing dilutive potential equity shares is based on the terms and basis of the instrument as agreed under the shareholders agreement signed between the parties.

2.26 Cash flow statement

Cash flows are reported using the indirect method, whereby net profit/ (loss) before tax is adjusted for the effects of transactions of a non-cash nature and any deferrals or accruals of past or future cash receipts or payments and item of income or expenses associated with investing or financing cash flows. The cash flows from regular revenue generating (operating activities), investing and financing activities of the Group are segregated.

2.27 Events after reporting date

Where events occurring after the balance sheet date provide evidence of conditions that existed at the end of the reporting period, the impact of such events is adjusted within the financial statements. Otherwise, events after the balance sheet date of material size or nature are only disclosed.

2.28 Change in accounting policies

There have been no changes in the accounting policies of the Company during the last three financial years, except for with respect to Ind AS 116, which was effective for accounting periods beginning on or after April 1, 2019.

Ind AS 116

On March 30, 2019, the Ministry of Company Affairs ("MCA") notified that Ind AS 116 would be effective for accounting periods beginning on or after April 01, 2019. We adopted Ind AS 116 'Leases' with the date of initial application being April 01, 2019. Ind AS 116 replaces Ind AS 17 – Leases and related interpretation and guidance. We have used simplified transition approach under Ind AS 116, under which the difference between right-to-use asset and lease liabilities is adjusted against retained earnings as on the date of transition. For the purpose of Restated Financial Information, the proforma transition date has been considered as April 01, 2019, resulting in net impact of Rs. 1.81 million (net of deferred tax asset) in the restated 'Other equity' and 'Total comprehensive income'. The net effect of the above mentioned restatement adjustment in the 'other equity', 'right-of-use asset' and 'lease liabilities' balance as at March 31, 2019, have not been considered in the respective opening balances as at April 01, 2019. For further information, see "Restated Financial Information – Note 41: Restatement adjustments".

Annexure VI - Notes to Restated Consolidated Financial Information

(All amounts are in INR Millions, unless otherwise stated)

3(a) PROPERTY PLANT AND EQUIPMENT

		D					Tang	ible Assets					Sub Total	Intang	ible Assets	Sub Total	Grand
		Particulars	Land	Buildings	Plant & Equipment	Furniture & Fittings	Office Equipments	Electrical Fittings	Computers	Vehicles	Air conditioners	Leasehold Improvement	(A)	Software	Technical know-how	(B)	Total (A)+(B)
		As at April 01, 2019	18.85	89.39	478.50	35.66	13.79	13.62	25.19	51.52	9.28	12.47	748.27	17.85	41.44	59.29	807.56
		Additions during the year Adjustments	12.98 (6.96)	11.95 6.96	61.27 (6.00)	7.01	1.98 -	3.37	1.48 -	6.45 -	0.54	2.66	109.69 (6.00)	-	8.81 -	8.81 -	118.50 (6.00)
	2019-20	Adjustment for grant received [4]	-	-	(0.40)	-	-	-	-	-	-	-	(0.40)	-	-	-	(0.40)
	20	Deletions during the year	-	-	-	-	-	-	-	(1.49)	-	-	(1.49)	-	(2.54)	(2.54)	(4.03)
		Capitalised	-	-	-	-	-	-	-	-	-	-	-	-	-	-	-
		As at March 31, 2020	24.87	108.30	533.37	42.67	15.77	16.99	26.67	56.48	9.82	15.13	850.07	17.85	47.71	65.56	915.63
ck	2020-21	Additions during the year Deletions during the year	- -	62.33	48.51 -	3.47	1.35 -	1.64	2.12	6.58 -	0.91	1.90	128.81 -	0.41	97.09 -	97.50 -	226.31 -
Blo	20	Capitalised	-	-	-	-	-	-	-	-	-	-	-	-	-	-	-
Gross Block		As at March 31, 2021	24.87	170.63	581.88	46.14	17.12	18.63	28.79	63.06	10.73	17.03	978.88	18.26	144.80	163.06	1,141.94
Gr	2	Additions during the year Deletions during the year /	7.60	0.75	102.70	8.50	1.05	2.65	5.41	4.10	1.62	0.18	134.57	19.87	177.98	197.85	332.42
	2021-2	Written off Capitalised	-	-	-	-	-	-	-	(1.22)	-	-	(1.22)	-	-	-	(1.22)
									-						_	-	_
		As at March 31, 2022	32.47	171.38	684.58	54.64	18.17	21.28	34.20	65.94	12.35	17.21	1,112.23	38.13	322.78	360.91	1,473.14
	23	Additions during the year Deletions during the year /	-	-	11.93	0.54	0.09	0.01	0.94	-	-	-	13.51	-	-	-	13.51
	202-	Written off Capitalised	-	-	-	-	-	-	-	-	-	-	-	-	-	-	-
		As at June 30, 2022	32.47	171.38	696.51	55.18	18.26	21.29	35.14	65.94	12.35	17.21	1,125.74	38.13	322.78	360.91	1,486.65

Kaynes Technology India Limited (Formerly Kaynes Technology India Private Limited) CIN:U29128KA2008PLC045825

Annexure VI - Notes to Restated Consolidated Financial Information

(All amounts are in INR Millions, unless otherwise stated)

(1100		ints are in INK Mutions, unless c		uneu)			Tang	ible Assets					Sub Total	Intangi	ble Assets	Sub Total	Grand
		Particulars	Land	Buildings	Plant & Equipment	Furniture & Fittings	Office Equipments	Electrical Fittings	Computers	Vehicles	Air conditioners	Leasehold Improvement	(A)	Software	Technical know-how	(B)	Total (A)+(B)
		As at April 01, 2019	-	13.81	180.94	20.53	10.73	10.08	20.81	22.76	6.49	8.83	294.98	8.10	1.66	9.76	304.74
	C	Charge for the year	-	2.65	34.62	3.29	1.81	0.73	2.63	5.42	1.03	2.18	54.36	2.85	7.79	10.65	65.01
	2019-20	Deletions during the year/ written off	-	-	-	-	-	-	-	(1.49)	-	-	(1.49)	-	-	-	(1.49)
	.,	As at March 31, 2020	-	16.46	215.56	23.82	12.54	10.81	23.44	26.69	7.52	11.01	347.85	10.95	9.45	20.41	368.26
ation	21	Charge for the year	-	3.47	38.79	3.58	1.17	1.03	2.67	6.24	0.84	2.59	60.38	2.94	12.76	15.70	76.08
preci	2020-:	Deletions during the year/ written off	-	-	-	-	-	-	-	-	-	-	-	-	-	-	-
De		As at March 31, 2021	-	19.93	254.35	27.40	13.71	11.84	26.11	32.93	8.36	13.60	408.23	13.89	22.21	36.11	444.34
ılated	2	Charge for the year	-	5.79	40.28	3.82	1.15	1.17	3.12	6.44	0.96	2.19	64.92	2.37	32.70	35.07	99.99
Accumulated Depreciation	2021-2	Deletions during the year / written off	-	-	-	-	-	-	-	(0.50)	-	-	(0.50)	-	-	-	(0.50)
A		As at March 31, 2022	-	25.72	294.63	31.22	14.86	13.01	29.23	38.87	9.32	15.79	472.65	16.26	54.91	71.18	543.83
	23	Charge for the year	-	1.44	11.07	1.00	0.28	0.32	0.75	1.44	0.27	0.28	16.85	1.50	15.72	17.22	34.07
	2022-2	Deletions during the year / written off	-	-	-	-	-	-	-	-	-	-	-	-	-	-	-
		As at June 30, 2022	-	27.16	305.70	32.22	15.14	13.33	29.98	40.31	9.59	16.07	489.50	17.76	70.63	88.40	577.90
		Net Block															
Net Block		As at June 30, 2022	32.47	144.22	390.81	22.96	3.12	7.96	5.16	25.63	2.76	1.14	636.24	20.37	252.15	272.51	908.75
E B1		As at March 31, 2022	32.47	145.66	389.95	23.42	3.31	8.27	4.97	27.07	3.03	1.42	639.58	21.87	267.87	289.73	929.31
Net		As at March 31, 2021	24.87	150.70	327.53	18.74	3.41	6.79	2.68	30.13	2.37	3.43	570.65	4.37	122.59	126.95	697.60
		As at March 31, 2020	24.87	91.84	317.81	18.85	3.23	6.18	3.23	29.79	2.30	4.12	502.22	6.90	38.26	45.15	547.37
44 N T		As at April 01, 2019	18.85	75.58	297.56	15.13	3.06	3.54	4.38	28.76	2.79	3.64	453.29	9.75	39.78	49.53	502.82

** Note: Deletion represents removal of fully depreciated assets from the books of account

3(a) Capitalised Expenditure Borrowing cost:

Particulars	As at June 30, 2022	As at March 31, 2022	As at March 31, 2021	As at March 31, 2020
Balance brought down	0.54	1.38	3.86	-
Interest expenses	0.30	6.26	9.91	3.86
Sub-Total	0.84	7.64	13.77	3.86
Less: Allocated to property, plant and equipment	-	(7.10)	(12.39)	-
Balance carried over (included in capital work in progress)	0.84	0.54	1.38	3.86

Kaynes Technology India Limited (Formerly Kaynes Technology India Private Limited) CIN:U29128KA2008PLC045825

Annexure VI - Notes to Restated Consolidated Financial Information

(All amounts are in INR Millions, unless otherwise stated)

3(b) Capital Work in Progress

Particulars	Tangible Assets under Construction or Installation	Total
As at April 01, 2019	21.96	21.96
Additions/Adjustment	23.94	23.94
Capitalization of Interest	3.86	3.86
As at March 31, 2020	49.75	49.75
Additions/Adjustment	9.95	9.95
Capitalization of Interest	6.28	6.28
Capitalized in 2020-21	(55.93)	(55.93)
As at March 31, 2021	10.06	10.06
Additions/Adjustment	33.70	33.70
Capitalization of Interest	0.44	0.44
Capitalized in 2021-22	-	-
As at March 31, 2022	44.20	44.20
Additions/Adjustment	1.40	1.40
Capitalization of Interest	-	-
Capitalized in 2021-22	-	-
As at June 30, 2022	45.60	45.60

Capital work in progress ageing schedule

As at June 30, 2022

Particulars	Less than 1 year	1-2 years	2-3 years	More than 3	Total
				years	
Project in Progress	35.54	10.06	-	-	45.60
Total	35.54	10.06	-	-	45.60

As at March 31, 2022

Particulars	Less than 1 year	1-2 years	2-3 years	More than 3	Total
				years	
Project in Progress	34.14	10.06	-	-	44.20
Total	34.14	10.06	-	-	44.20

As at March 31, 2021

Particulars Less than 1 year		1-2 years	2-3 years	More than 3 years	Total
Project in Progress	10.06	-	-	-	10.06
Total	10.06	-	-	-	10.06

As at March 31, 2020

Particulars	Less than 1 year	1-2 years	2-3 years	More than 3	Total
				years	
Project in Progress	27.80	21.96	-	-	49.75
Total	27.80	21.96	-	-	49.75

* No projects are temporarily suspended as at June 30,2022, March 31,2022, March 31,2021 and March 31,2020 and March 31,2019.

(All amounts are in INR Millions, unless otherwise stated)

3(c) Intangible Assets under development

Particulars	Computer Software Under Development	Technical Knowhow (including Designs & Prototypes) Under Development	Total
As at April 01, 2019	_	_	-
Charge for the year/Adjustment	8.37	61.33	69.70
Capitalization of Interest	-	-	-
As at March 31, 2020	8.37	61.33	69.70
Additions/Adjustment	7.33	132.61	139.94
Capitalization of Interest	-	3.63	3.63
Capitalized in 2020-21	-	(97.09)	(97.09)
As at March 31, 2021	15.70	100.48	116.18
Additions/Adjustment	4.17	110.77	114.94
Capitalization of Interest	-	5.82	5.82
Capitalized in 2021-22	(19.87)	(177.98)	(197.85)
As at March 31, 2022	-	39.09	39.09
Additions/Adjustment	-	28.14	28.14
Capitalization of Interest	-	-	-
Capitalized in 2022-23	-	-	-
As at June 30, 2022	-	67.23	67.23

Intangible Assets under Development Ageing Schedule As at June 30, 2022

Particulars Less than 1 year		1-2 years	2-3 years	More than 3 years	Total
Project in Progress	38.63	28.60	-	-	67.23
Total	38.63	28.60	-	-	67.23

As at March 31, 2022

Particulars	Particulars Less than 1 year		2-3 years	More than 3 vears	Total
Project in Progress	10.49	28.60	-	-	39.09
Total	10.49	28.60	-	-	39.09

As at March 31, 2021

Particulars Less than 1 year		1-2 years	2-3 years	More than 3 years	Total
Project in Progress	91.65	24.53	-	-	116.18
Total	91.65	24.53	-	-	116.18

Kaynes Technology India Limited (Formerly Kaynes Technology India Private Limited) CIN:U29128KA2008PLC045825

Annexure VI - Notes to Restated Consolidated Financial Information

(All amounts are in INR Millions, unless otherwise stated)

As at March 31, 2020

Particulars Less than 1 year		1-2 years	2-3 years	More than 3 years	Total
Project in Progress	45.17	10.82	8.28	5.42	69.70
Total	45.17	10.82	8.28	5.42	69.70

* No projects are temporarily suspended as at June 30,2022, March 31,2022, March 31,2021 and March 31,2020 and March 31,2019.

Relevant line item in	Description	Gross	Title deeds	Whether title deed holder is a	Property held	Reason for not being held in the name of the
the Balance sheet	of item of	carrying	held in the	promoter, director or relative# of	since which	company**
	property	value	name of	promoter* / director or employee of	date	
				promoter / director		**also indicate if in dispute
PPE	Land	1.18	P.K. Bansal	NA	April 12, 2012	To be registered

3(d) <u>Right of Use Assets</u>

(IN					
Particulars	As at June		As at	As at March	
	30, 2022	31, 2022	March 31, 2021	31, 2020	
Balance at the beginning	180.62	78.58	86.40	68.65	
Additions during the year	27.57	134.21	16.87	36.55	
Deletions during the year	-	(0.55)	-	-	
Depreciation during the year	(11.63)	(31.62)	(24.69)	(18.80)	
Closing Balance	196.56	180.62	78.58	86.40	

	NON-CURRENT ASSETS	As at	As at	As at	As at
		June 30, 2022	March 31, 2022	March 31, 2021	March 31, 2020
	FINANCIAL ASSET				
4	Non-Current Financial Assets - Investments				
	Unquoted				
	Investments - Non-Trade				
	Investments in Equity instruments	13.44	10.83	10.83	10.83
	Investments in Others	4.22	4.33	6.06	5.14
	Total	17.66	15.16	16.89	15.97
4.1	Detail of Non-Current Investments				
	Financial assets measured at FVTOCI				
	(i) Investment in equity instruments - Equity Shares				
	Winfoware Technologies Limited	10.80	10.80	10.80	10.80
	Mysore ESDM Cluster	2.64	0.03	0.03	0.03
		13.44	10.83	10.83	10.83
	(ii)Financial assets measured at FVTPL				
	Investments in Mutual Funds (Quoted)	4.22	4.33	6.06	5.14
		4.22	4.33	6.06	5.14
4.2	Additional disclosure				
1	Aggregate carrying value of unquoted investments	13.44	10.83	10.83	10.83
	Aggregate amount of impairment in value of investments	-	-	-	-
	00 0 ····				
	Aggregate amount of quoted investments	4.22	4.36	6.06	5.14
	Aggregate amount of Cost of quoted investments	3.73	3.73	4.73	4.73

Investments in equity instruments- Others

a) Investment in Winfoware Technologies Limited 14,87,120 equity shares (March 31, 2022: 14,87,120, March 31, 2021: 14,87,120, March 31, 2020: 14,87,120 equity shares) face value of Rs.5/- each purchased at a premium, constitutes 18.98 % of the capital of that company.

b) Investment in Mysore ESDM Cluster (Company constituted under section 8 of the Companies Act 2013), 26,37,500 equity shares of Re. 1/- each (March 31, 2022: 25,000, March 31, 2021: 25,000, March 31, 2020: 25,000 equity shares) constitutes 11.00 % of the capital of that company.

Investments in Mutual Funds

	As at June	30, 2022	As at March 31, 2022	
Particulars	Units	Total NAV	Units	Total NAV
Canara Robeco Emerging Equities - Growth Fund	2,273.13	0.33	2,273.13	0.36
Canara Robeco Emerging Equities - Growth Fund	315.66	0.05	315.66	0.05
Canara Robeco Equity Hybrid Fund - Growth Fund	976.67	0.22	976.67	0.24
Canara Robeco Equity Hybrid Fund - Growth Fund	135.30	0.03	135.30	0.03
Canara Robeco Infrastructure - Growth Fund	1,711.00	0.12	1,711.00	0.13
Canara Robeco Blue Chip Equity Fund	6,474.13	0.24	6,474.13	0.27
Canara Robeco Large Capital Fund - Growth Fund	1,320.41	0.05	1,320.41	0.05
Canara Robeco Consumer Trends Fund - Regular Growth	1,083.76	0.07	1,083.76	0.07
Canara Robeco Flexi Cap Fund - Regular Growth	404.53	0.08	404.53	0.09
SBI Mutual Fund	49,997.50	0.50	49,997.50	0.51
SBI Magnum low duration Fund	890.56	2.54	890.56	2.53
		4.23	_	4.33

Investments in Mutual Funds

Particulars	As at March	31, 2021	As at March 31, 2020	
	Units	Total NAV	Units	Total NAV
Canara Robeco Capital Protection Oriented Growth Fund	4,00,000.00	4.98	4,00,000.00	4.48
Canara Robeco Emerging Equities - Growth Fund	2,273.13	0.29	2,273.13	0.17
Canara Robeco Emerging Equities - Growth Fund	315.66	0.04	315.66	0.02
Canara Robeco Equity Hybrid Fund - Growth Fund	976.67	0.21	976.67	0.14
Canara Robeco Equity Hybrid Fund - Growth Fund	135.30	0.03	135.30	0.02
Canara Robeco Infrastructure - Growth Fund	1,711.00	0.10	1,711.00	0.06
Canara Robeco Blue Chip Equity Fund	6,474.13	0.23	6,474.13	0.14
Canara Robeco Large Capital Fund - Growth Fund	1,320.41	0.05	1,320.41	0.03
Canara Robeco Consumer Trends Fund - Regular Growth	1,083.76	0.06	1,083.76	0.04
Canara Robeco Flexi Cap Fund - Regular Growth	404.53	0.07	404.53	0.05
	211	6.06		5.14

5 FINANCIAL ASSET NON-CURRENT

	NON-CURRENT	As at June 30, 2022	As at March 31, 2022	As at March 31, 2021	As at March 31, 2020
5(a)	Loans and deposits, carried at amortized cost Unsecured considered good (Unless Otherwise stated)				
	о (
	Rental Deposits	20.58	21.82	17.42	16.77
	Rental Deposits (Ind AS Adjustments)	(9.55)	(8.35)	(3.42)	(3.93)
	Rental Deposits	20.58	21.82	17.42	16.77
	Loans to related party	24.94	23.63	7.76	-
	Utility Deposits	3.71	3.58	3.17	3.17
	EMD Deposits	8.51	9.25	3.13	6.20
		57.74	58.28	31.48	26.14
5(b)	Other non current financial assets (At Amortised Cost) Unsecured considered good (Unless Otherwise stated)				
	Advances recoverable in cash, kind or to value to be received	32.67	35.28	13.00	12.96
		32.67	35.28	13.00	12.96
6	OTHER NON-CURRENT ASSETS				
	—	As at	As at	As at	As at
		June 30, 2022	March 31, 2022	March 31, 2021	March 31, 2020
	Unsecured, considered good				
	Capital Advances	58.60	27.17	5.53	35.22
	Balance with government authorities	-	-	0.35	3.97
	Deposits against performance guarantee	-	-	5.48	1.97
	Prepaid Rent	9.16	8.00	3.15	3.74
		67.76	35.17	14.51	44.90
	CURRENT ASSETS				
	—	As at	As at	As at	As at
		June 30, 2022	March 31, 2022	March 31, 2021	March 31, 2020
7	Inventories (at cost or net realisable value whichever is lower)*				
	Raw materials	2,245.65	1,748.30	1,208.90	1,055.37
	Work-in-progress	406.40	154.67	212.73	203.63
	Finished Goods	164.97	236.73	141.90	189.22
	Goods-in-transit	16.07	61.52	35.96	31.68
	Consumables, stores and spares	67.95	62.56	39.16	31.20
	Less: Provision for Diminution in value	-	-	-	-

*The inventory of the company has been pledged with banks for availing working capital and other facilities

8 Current Financial Assets

8(a)	Trade receivables	As at June 30, 2022	As at March 31, 2022	As at March 31, 2021	As at March 31, 2020
		, , , , , , , , , , , , , , , , ,			
	Unsecured, Considered Good(Unless otherwise stated)	2,321.92	1,977.26	1,217.48	936.49
	Unsecured, Considered Doubtful	76.72	76.71	67.76	41.47
	Less - expected credit loss allowance	(76.72)	(76.71)	(67.76)	(41.47)
	-	2,321.92	1,977.26	1,217.48	936.49
	Movement in the expected credit loss allowance of trade receivables are as follows:				
	Balance at the Beginning of the year / period	76.71	67.76	41.47	30.14
	Add: Provided during the year / period	0.01	8.95	26.29	11.33

2,901.04

2,263.78

1,638.65

1,511.10

8(a) (i)Trade Receivables Ageing Schedule:

Undisputed Trade receivables - considered good	As at	As at	As at	As at
	June 30, 2022	March 31, 2022	March 31, 2021	March 31, 2020
Less than 6 months	1,992.29	1,775.42	1,098.74	835.36
6 months - 1 year	267.26	150.51	20.84	38.54
1 -2 years	54.88	42.82	34.74	30.01
2 -3 years	19.22	21.98	33.14	17.04
More than 3 years	64.99	63.24	97.78	57.01
Total	2,398.64	2,053.97	1,285.24	977.96

Note:

a. No trade or other receivable are due from directors or other officers of the Company either severally or jointly with any other person. Nor any trade or other receivable are due from firms or private companies respectively in which any director is a partner, a director or a member. Trade receivables are non-interest bearing.

b.The trade receivables of the company has been pledged with banks for availing working capital and other facilities.

c. No trade receivables are disputed as at June 30,2022, March 31, 2022 and March 31, 2021 and March 31, 2020.

8(b)	Cash and cash equivalents	As at	As at	As at	As at
. ,	-	June 30, 2022	March 31, 2022	March 31, 2021	March 31, 2020
	Balance with banks				
	- In Current accounts	21.33	68.04	30.19	4.51
	- In EEFC accounts	-	-	0.18	0.15
	Cash on hand	1.78	0.70	0.13	2.77
		23.11	68.74	30.50	7.43
8(c)	Other Bank Balances				
	Cash Credit	1.49	0.01	0.01	0.01
	Deposits with original maturity for less than 12 months	97.10	95.26	87.80	77.76
	Margin Money and Other Deposits	52.45	51.93	24.24	37.59
		151.04	147.20	112.05	115.37

*Deposits held with banks for issue of bank guarantees, letters of credit and guarantees to customs authorities.

8(d) Loans and deposits, carried at amortized cost	As at June 30, 2022	As at March 31, 2022	As at March 31, 2021	As at March 31, 2020
Unsecured, Considered Good(Unless otherwise stated)				
Loans to related party	7.74	7.74	15.89	42.03
Deferred expenses for employee benefits-Ind AS	0.22	-	15.69	42.03
Loans to employees	20.88	9.17	2.31	9.15
Total	28.84	16.91	18.20	51.18
8(e) Other current financial assets (At Amortised Cost)	As at	As at	As at	As at
	June 30, 2022	March 31, 2022	March 31, 2021	March 31, 2020
Unsecured, Considered Good(Unless otherwise stated)				
Interest accrued	4.40	2.29	2.02	3.20
Grant Receivable	-	-		3.59
Insurance claim receivable	0.45	0.45	-	-
	4.85	2.74	2.02	6.79
9 OTHER CURRENT ASSETS				
	As at	As at	As at	As at
	June 30, 2022	March 31, 2022	March 31, 2021	March 31, 2020
Unsecured, considered good				
Advances for supply of goods	557.56	294.51	87.04	191.08
Prepaid Expenses	103.18	35.70	15.15	32.11
Balance with Government Authority	123.68	52.16	66.97	52.98
Contract Asset- Unbilled revenue	-	3.69	3.89	-
	784.42	387.02	173.05	276.17

10 A. Share Capital

10(a) Equity Share Capital i)Authorised

Particulars	Equity Share	Capital
ranculars	No of Shares	Amount
Balance as at April 01, 2019	70,00,000	70.00
Increase during the year	-	-
Balance as at March 31, 2020	70,00,000	70.00
Increase during the year	10,00,000	10.00
Balance as at March 31, 2021	80,00,000	80.00
Increase during the year	5,50,00,000	550.00
Balance as at March 31, 2022	6,30,00,000	630.00
Increase during the year / period	70,00,000	70.00
Balance as at June 30, 2022	7,00,00,000	700.00

Pursuant to a resolution of Board of Directors dated April 08, 2022 and the shareholders meeting dated April 08, 2022, the Authorized Share Capital of the Company has been increased from Rs. 630 millions consisting of 6,30,00,000 Equity Shares of Rs. 10/- (Rupees Ten only) each to Rs. 700 millions consisting of 7,00,00,000 Equity Shares of Rs. 10/- each (Rupees Ten only).

ii) Shares issued, subscribed and fully paid-up

Particulars	Equity Share	Capital
Particulars	No of Shares	Amount
Balance as at April 01, 2019	67,99,992	68.00
Add: Shares issued during the year	-	-
Add: Bonus shares issued during the year	-	-
Balance as at March 31, 2020	67,99,992	68.00
Add: Shares issued during the year	10	0.00
Add: Bonus shares issued during the year	-	-
Balance as at March 31, 2021	68,00,002	68.00
Add: Shares issued during the year	20	0.00
Add: Conversion of Preference shares into equity	7,67,866	7.68
Add: Bonus shares issued during the year	3,85,90,118	385.90
Balance as at March 31, 2022	4,61,58,006	461.58
Add: Shares issued during the year	-	-
Add: Conversion of Preference shares into equity	-	-
Add: Bonus shares issued during the year	-	-
Balance as at June 30, 2022	4,61,58,006	461.58

iii) Terms/rights attached to equity shares

The company has only one class of equity shares having a par value of Rs.10 per share. Each holder of equity shares is entitled to one vote per share. In the event of liquidation of the company, the holders of equity shares will be entitled to receive remaining assets of the company, after distribution of all preferential amounts. The distribution will be in proportion to the number of equity shares held by the shareholders.

iv) Shareholders holding more than 5 percent of Equity Shares

	As at	As at	As at	As at
Name of Share holder	June 30, 2022	March 31, 2022	Mar 31, 2021	Mar 31, 2020
Mr. Ramesh Kunhikannan	4,07,79,920	4,07,79,920	67,96,670	67,96,670
% of Share holding	88.35%	88.35%	99.95%	99.95%
Ms. Freny Firoz Irani	48,89,256	48,89,256	10	-
% of Share holding	10.59%	10.59%	0.00%	-

Note: For the period of five years immediately preceding June 30, 2022

(i) No shares were allotted as fully paid-up pursuant to contract(s) without payment being received in cash.

(ii) Aggregate Number and class of shares allotted as fully paid up by way of bonus shares.

Equity share of Rs. 10/- each	No. of shares	Amount (Rs.)
(i) Financial Year Ended March 31, 2022		
a) The company has issued 3,84,65,005 fully paid up equity shares of Rs.10 each during the financial year as bonus shares on approval accorded by the shareholders at the EGM held on February 25, 2022. 5 five shares of Rs. 10 each were allotted for every one equity shares held in the company.	3,84,65,005	38,46,50,050
b) The company has issued 55,605 fully paid up equity shares of Rs.10 each during the financial year as bonus shares on approval accorded by the shareholders at the EGM held on December 24, 2021. 11,121 Bonus shares of Rs. 10 each were allotted for every 95,998 Compulsory convertible preference shares held in the company.	55,605	5,56,050
c) The company has issued 69,508 fully paid up equity shares of Rs.10 each during the financial year as bonus shares on approval accorded by the shareholders at the EGM held on December 24, 2021. 17,377 Bonus shares of Rs.10 each was allotted for every 150,000 Compulsory convertible preference shares held in the company.	69,508	6,95,080
(ii) Financial Year Ended March 31, 2018		
The Company has issued 16,99,992 fully paid equity shares of Rs.10 each during that year as bonus shares based on approval accorded by the shareholders at the EGM held on September 14, 2017. One Bonus share of Rs.10 each was allotted for every three equity share held in the company.	16,99,992	1,69,99,920

(iii) No shares were bought back in any of the years.

(iv) No calls are unpaid by any director or officer of the company during the year.

v) Shareholding of Promoters

Promoter Name	As at	As at	As at	As at
Promoter Name	June 30, 2022	March 31, 2022	March 31, 2021	March 31, 2020
Mr. Ramesh Kunhikannan				
- No. of Shares held	4,07,79,920	4,07,79,920	67,96,670	67,96,670
- Percentage of holding	88.35%	88.35%	99.95%	99.95%
- Changes during the year	-	(11.61%)	-	-
Mrs. Savitha Ramesh				
- No. of Shares held	19,800	19,800	3,300	3,300
- Percentage of holding	0.04%	0.04%	0.05%	0.05%
- Changes during the year	-	(11.61%)	0.00%	-

10(b) Instruments entirely equity in nature

Compulsorily Convertible Preference Share Capital

Balance as at April 01, 2019	-	-
Increase during the year	-	-
Balance as at March 31, 2020	-	-
Increase during the year	20,00,000	20.00
Balance as at March 31, 2021	20,00,000	20.00
Increase during the year	-	-
Balance as at March 31, 2022	20,00,000	20.00
Increase during the year	-	-
Balance as at June 30, 2022	20,00,000	20.00

Pursuant to a resolution of the Board of Directors dated June 05, 2020 and the shareholders meeting dated June 05, 2020, the Authorized Share Capital of the Company has been reclassified to Rs. 10 millions consisting of 10,00,000 Preference Shares of Rs. 10/- (Rupees Ten only) and a resolution of Board of Directors dated October 11, 2020 and the shareholders meeting dated October 11, 2020, the Authorized Share Capital of the Company has been increased from Rs. 10 millions consisting of 10,00,000 Preference Shares of Rs. 10/- (Rupees Ten only) each to Rs.20 millions consisting of 20,00,000 Preference Shares of Rs. 10/- each (Rupees Ten only).

ii) Shares issued, subscribed and fully paid-up

Particulars	No of Shares	Amount
Balance as at April 01, 2019	-	-
Add: Shares issued during the year	-	-
Add: Bonus shares issued during the year	-	-
Less: Share bought back during the year	-	-
Balance as at March 31, 2020	-	-
Add: Shares issued during the year	10,79,990	10.80
Add: Bonus shares issued during the year	-	-
Less: Share bought back during the year	-	-
Balance as at March 31, 2021	10,79,990	10.80
Add: Shares issued during the year	3,79,146	3.79
Add: Bonus shares issued during the year	-	-
Less: Share converted into equity during the year	(10,79,990)	(10.80)
Balance as at March 31, 2022	3,79,146	3.79
Add: Shares issued during the year / period	-	-
Add: Bonus shares issued during the year / period	-	-
Less: Share converted into equity during the year / period	-	-
Balance as at June 30, 2022	3,79,146	3.79

Terms/rights attached to Preference shares:

During the year ended March 31, 2022, the Company has issued

(i)

83,323 0.01% Compulsorily Convertible Cumulative Participating Preference Shares (CCPS) of Rs. 10 each at a premium of Rs. 590 per share to a Resident Indian Mr. Ganesh Cherapuram Balasubramanian which carries cumulative dividend of 0.01% per annum on October 22, 2021.

(ii) 2,50,000 0.01% Compulsorily Convertible Cumulative Participating Preference Shares (CCPS) of Rs. 10 each at a premium of Rs. 590 per share to a Non-Resident Indian Mrs. Freny Firoze Irani which carries cumulative dividend of 0.01% per annum on November 01, 2021.

(iii) 45,823 0.01% Compulsorily Convertible Cumulative Participating Preference Shares (CCPS) of Rs. 10 each at a premium of Rs. 590 per share to a Resident Indian Mr. Bharadwaj Turlapati which carries cumulative dividend of 0.01% per annum on December 25, 2021.

During the previous year ended March 31, 2021, the Company has issued

(i) 4,79,990 0.01% Compulsorily Convertible Cumulative Participating Preference Shares (CCPS) of Rs. 10 each at a premium of Rs. 240 per share to a Non-Resident Indian Mrs. Freny Firoze Irani which carries cumulative dividend of 0.01% per annum on June 24, 2020.

(ii) 6,00,000 5% Compulsorily Convertible Cumulative Participating Preference Shares (CCPS) of Rs. 10 each at a premium of Rs. 240 per share to a Non-Resident Indian Mrs. Freny Firoze Irani which carries cumulative dividend of 5% per annum on November 19, 2020.

The issue of preference shares was based on the valuation report issued by a Registered Valuer.

The compulsorily convertible preference shares are convertible into such number of equity shares of Rs. 10 each as laid down in the Articles of Association ("the AOA") (as amended) of the Company and the shareholders agreement.

The conversion shall take place upon the occurrence of any of the events as mentioned in the Shareholders' agreement:

The equity shares allotted on conversion shall rank pari- passu with the outstanding equity shares.

The Preference Shareholders shall carry such voting rights as are exercisable by persons holding Equity Shares in the Company and shall be treated pari passu with the Equity Shares on all voting matters.

In the event of liquidation, the Preference Shareholders will carry a preferential right over the holder of equity shares for payment of dividend and for payment of capital, in proportion to their shareholding and are also eligible to participate in surplus funds.

Note on CCPS Conversion

Conversion Option as at June 30, 2022:

CCPS series C shall compulsorily convert into Equity shares of the Company, at the conversion valuation, upon occurrence of any of the following events:

a. At the latest time permitted under applicable laws, when considering the listing of the Equity shares of the company pursuant to an IPO;

b.Expiry of 120 months from the Execution Date ("Investment period") or

c. Any time prior to the expiry of the Investment period at the option of the holder of the CCPS series C Investor.

CCPS Series B shall compulsorily convert into Equity shares of the Company, at the conversion valuation, upon occurrence of any of the following events:

a. At the latest time permitted under applicable laws, when considering the listing of the Equity shares of the company pursuant to an IPO;

b.Expiry of 120 months from the Execution Date ("Investment period") or

c. Any time prior to the expiry of the Investment period at the option of the holder of the CCPS series B Investor

Conversion Option as at March 31, 2022:

CCPS series C shall compulsorily convert into Equity shares of the Company, at the conversion valuation, upon occurrence of any of the following events:

a. At the latest time permitted under applicable laws, when considering the listing of the Equity shares of the company pursuant to an IPO;

b.Expiry of 120 months from the Execution Date ("Investment period") or

c. Any time prior to the expiry of the Investment period at the option of the holder of the CCPS series C Investor.

CCPS Series B shall compulsorily convert into Equity shares of the Company, at the conversion valuation, upon occurrence of any of the following events:

a. At the latest time permitted under applicable laws, when considering the listing of the Equity shares of the company pursuant to an IPO;

b.Expiry of 120 months from the Execution Date ("Investment period") or

c. Any time prior to the expiry of the Investment period at the option of the holder of the CCPS series B Investor

Conversion Option as at March 31, 2021:

CCPS shall compulsorily convert into Equity shares of the Company, at the conversion valuation, upon occurrence of any of the following events:

a. At the latest time permitted under applicable laws, when considering the listing of the Equity shares of the company pursuant to an IPO;

b.Expiry of 120 months from the Execution Date ("Investment period") or

c. Any time prior to the expiry of the Investment period at the option of the Investor

CCPS Series A shall compulsorily convert into Equity shares of the Company, at the conversion valuation, upon occurrence of any of the following events:

a. At the latest time permitted under applicable laws, when considering the listing of the Equity shares of the company pursuant to an IPO;

b.Expiry of 120 months from June 18, 2020 being the Execution Date of Original SSHA ("Investment period") or

c. Any time prior to the expiry of the Investment period at the option of the Investor

iv) Shareholders holding more than 5 percent of Preference Shares

As at	As at
Mar 31, 2021	Mar 31, 2020
10,79,990	-
100.00%	-
-	-
-	-
-	-
-	-
	-

Kaynes Technology India Limited (Formerly Kaynes Technology India Private Limited) CIN:U29128KA2008PLC045825

Notes to Restated Consolidated Financial Statements (All amounts are in INR Millions, unless otherwise stated)

11	OTHER EQUITY	As at	As at	As at	As at
		June 30, 2022	March 31, 2022	March 31, 2021	March 31, 2020
		107.11			
	Securities premium (refer note i)	107.64	107.64	266.71	7.51
	General Reserve (refer note ii)	125.43	124.69	110.88	61.69
	Surplus in the profit and loss statement (refer note iii)	1,405.21	1,310.60	897.00	803.35
	Debenture redemption reserve (refer note iv)	4.57	5.31	19.12	68.31
	Foreign currency translation reserve (refer note v)	2.61	2.36	2.36	1.09
	Other Comprehensive income (refer note vi)	16.39 1,661.85	9.88 1,560.48	11.71 1,307.78	17.03 958.98
		1,001.03	1,500.40	1,307.78	938.98
i)	Securities Premium	As at June 30, 2022	As at March 31, 2022	As at March 31, 2021	As at March 31, 2020
	At beginning of the year	107.64	266.71	7.51	7.51
	Changes during the year	-	(159.07)	259.20	-
	As at end of the year	107.64	107.64	266.71	7.51
ii)	General Reserve	As at	As at	As at	As at
11)		June 30, 2022	March 31, 2022	March 31, 2021	March 31, 2020
	At beginning of the year	124.69	110.88	61.69	50.00
		0.74	13.81	49.19	
	Add: Transfer from Debenture redemption reserve As at end of the year	125.43	13.81	<u>49.19</u> 110.88	11.69 61.69
	As at the of the year	125.45	124.09	110.00	01.09
iii)	Surplus in the profit and loss statement	As at	As at	As at	As at
		June 30, 2022	March 31, 2022	March 31, 2021	March 31, 2020
	At beginning of the year	1,310.60	897.00	803.35	709.76
	Add: Profit for the year	98.92	414.48	93.78	94.75
	Less Effect of adoption of Ind AS 116 Leases	-	-	-	(1.81)
	Fair Value adjustment of Investment	-	(0.98)	-	(0.98)
	Other Adjustments	(4.31)	0.10	(0.13)	1.63
	As at end of the year	1,405.21	1,310.60	897.00	803.35
iv)	Debenture Redemption Reserve	As at June 30, 2022	As at March 31, 2022	As at March 31, 2021	As at March 31, 2020
		June 30, 2022	Watch 51, 2022	Watch 51, 2021	Watch 31, 2020
	At beginning of the year	5.31	19.12	68.31	80.00
	Less : Transferred to General Reserve on utilisation for redemption of debentures	(0.74)	(13.81)	(49.19)	(11.69)
	As at end of the year	4.57	5.31	19.12	68.31
v)	Foreign currency translation reserve	As at	As at	As at	As at
		June 30, 2022	March 31, 2022	March 31, 2021	March 31, 2020
	At beginning of the year	2.36	2.36	1.09	1.13
	Translation as per Non Integral Foreign Operations	0.25	-	1.27	(0.04)
	As at end of the year	2.61	2.36	2.36	1.09
vi)	Remeasurement of defined benefit obligations	As at	As at	As at	As at
		June 30, 2022	March 31, 2022	March 31, 2021	March 31, 2020
	At beginning of the year	9.88	11.71	17.03	11.03
	Add: Changes during the year	6.51	(1.83)	(5.32)	6.00
	As at end of the year	16.39	9.88	11.71	17.03

Note

1. Securities premium account is used to record the premium received on issue of share. It is utilised in accordance with the provisions of the Companies Act, 2013.

2. General reserve is the free reserve created out of the retained earnings of the group. The reserve is utilised in accordance with the provisions of the Companies Act, 2013.

3.The debenture redemption reserve is created as per Section 71 of the Companies Act-2013 read with rule 18(7) of the Companies (Share Capital and Debentures) Rules 2014.

4. The adequacy of Debenture Redemption Reserve has been reduced from 25% to 10% as per notification dated August 16, 2019. However the company has adopted the same during the current period and transferred the differential amount to General reserves.

	As at June 30, 2022	As at March 31, 2022	As at March 31, 2021	As at March 31, 2020	
2 Non Controlling Interest	12.86	11.32	9.05	5.49	
	12.86	11.32	9.05	5.49	

NON-CURRENT LIABILITIES FINANCIAL LIABILITIES As at As at As at June 30, 2022 March 31, 2022 March 31, 2021 March 31, 2020 Borrowings Term loans from banks & financial institutions 215.51 - Secured 358.09 326.50 - Unsecured Non-Convertible Debenture - Secured 22.31 29.75 76.50 Unsecured Vehicle loan - Secured 20.77 20.14 22.10 Less: Current maturities of Long term borrowings Term loans from banks & financial institutions - Secured (45.68)(43.00)(90.64)- Unsecured Non-Convertible Debenture - Secured (22.31)(34.00)(46.75)- Unsecured (7.73) Vehicle loan - Secured (6.60) (5.86) 325.45 292.79 170.86

As at

15.48

5.53

123.25 150.00

8.44

(7.55)

(5.53)

(46.75)

(150.00)

5.09

97.96

Term Loans from Banks

13

Term Loans have been availed from various banks. The Company has given primary hypothecation of inventory and Trade Receivables as security for these loans. In addition, the company has given collateral security of Factory Land and Building situated at Belagalo (Food) Industrial Area, Mysuru Interest rates on these loans vary from 8% to 18%. Repayment schedule of these loans vary from 24 months to 60 months .

Term Loans from Financial Institutions-Secured

Term Loans have been availed from various financial institutions. The Company has given primary hypothecation of inventory and Trade Receivables as security for these loans. In addition, the company has hypothecated plant and machinery and personal property as well as an insurance policy of the Director of the Company. Interest rates on these loans vary from 8% to 18%. Repayment schedule of these loans vary from 24 months to 60 months.

Term Loans from Financial Institutions-Unsecured

The Company has availed an unsecured term loan from a financial institution. The loan was closed in March 2019.

Non-Convertible Debentures- Secured

NCDS have been secured by specific plant and machinery and specific receivables. These are guaranteed by personal guarantee of promoter director of the company. 33% shares of the company held by one of the promoter/director has been pledged. These Debentures are repayable in 16 quarterly instalments.

Non-Convertible Debentures-Unsecured

Unsecured NCDS were issued in 2017 and closed during the financial year 2020-21

Vehicle Loans

Vehicle loan from banks are repayable in 48 to 72 monthly instalments along with the interest.

A break-up of the above loans is tabulated below:

Loan Type Term Loans from banks - Secured Sara	Loan Name aswat Bank	Repayment Terms Repayable in 12 months in 6 equal monthly instalments after a moratorium of 6 months	As at June 30, 2022 112.78	As at March 31, 2022	As at March 31, 2021	As at
	aswat Bank		, ,	March 31, 2022	March 21 2021	
	aswat Bank		110 70		March 31, 2021	March 31, 2020
banks - Secured			112.78	112.00	12.32	-
		from date of disbursement.				
Term loans from Bank Can	nara Bank	Repayable in 24 months in 18 equal	-	3.12	32.99	-
- Secured		monthly instalments after a moratorium of				
		6 months from date of disbursement.				
Can	nara Bank - GECL - 3	Repayable in 72 months in 48 equal	45.00	45.00	-	-
		monthly instalments after a moratorium of				
		24 months from date of disbursement.				
Can	nara Bank	Repayable in 60 months in 48 equal	102.67	109.67	152.45	-
State	te Bank of India	monthly instalments after a moratorium of	30.78	30.36	-	-
State	te Bank of India	12 months from date of disbursement.	16.92	16.91	-	-
State	te Bank of India	Repayable in 48 monthly instalments from	2.86	3.19	4.00	-
		the date of loan.				
Term loans - From Sund	ndaram Finance	Repayable in 47 monthly instalments from	-	-	0.78	1.69
	chinery Loan -1	the date of loan.				
	ndaram Finance	Repayable in 48 monthly instalments from	-	-	12.98	13.79
	chinery Loan - 2	the date of loan.				
	ndaram Finance		5.75	6.25	-	-
	chinery Loan - 3					
	ndaram Finance		7.92	-	-	-
	chinery Loan - 4 ndaram Finance	4 –	3.68			
	chinery Loan - 5		3.00	-	-	-
	<u>chinery Loan - 5</u> Idaram Finance	┥ ┝	29.73	-		-
	chinery Loan - 6		29.13	-	-	-
	ro Fincorp	4 F	-	-	-	5.53

Kaynes Technology India Limited (Formerly Kaynes Technology India Private Limited) CIN:U29128KA2008PLC045825 Notes to Restated Consolidated Financial Statements (All amounts are in INR Millions, unless otherwise stated)

				Amount outsta	anding	
Loan Type	Loan Name	Repayment Terms	As at June 30, 2022	As at March 31, 2022	As at March 31, 2021	As at March 31, 2020
Non-Convertible Debenture - Secured	IL & FS - 15% Secured Non- Convertible Debentures	Repayable in 16 quarterly instalments with the first repayment starting from June 30,	22.31	29.75	76.50	123.25
Non-Convertible Debentures - Unsecured	Anicut 18% Unsecured Non- Convertible Debentures	30 Months from the deemed date of Allotment.	-	-	-	150.00
Vehicle Loan - From	HDFC Bank - Zest	Repayable in 60 monthly instalments from	-	-	-	0.02
Bank - Secured	Jeep Loan	date of Loan.	0.13	0.17	0.32	0.40
	Hdfc Car Loan - Tata Nexon		0.33	0.39	0.61	0.70
	Hdfc Car Loan - Jeep Compas		0.83	0.97	1.50	1.72
	Hdfc Car Loan - Innova		0.81	0.94	1.43	1.64
	Hdfc Car Loan - Benz		2.83	3.31	5.13	5.91
	Hdfc Car Loan - Verna		-	-	0.70	0.80
	SBI Loan - Mini Cooper		1.38	1.55	2.25	2.29
	Saraswat Car Loan-Seltos		0.81	0.85	1.07	1.12
	Saraswat Car Loan-Nex		0.78	0.81	1.03	1.09
	Saraswat Car Loan - Bmw		3.25	3.37	4.13	-
	Saraswat Car Loan - Ertiga		0.77	0.81	0.99	-
	Saraswat Car Loan - Santro		0.48	0.50	0.62	-
	Sarawat Car Loan - Jeep Compass		3.01	3.17	-	-
	Saraswat Bus Loan - SML ISUZU		1.60	1.69	-	-
	Saraswat Car Loan - Tata Harrier		2.25	-	-	-
	Canara Car Loan-Skoda Octavia	Repayable in 72 monthly instalments from date of loan.	1.51	1.61	1.99	2.16
Vehicle Loan - From Others	Bajaj Finance Ltd-Bike	Repayable in 24 monthly instalments from date of loan.	-	-	0.33	0.77

14	DEFERRED TAX LIABILITIES (NET)	As at June 30, 2022	As at March 31, 2022	As at March 31, 2021	As at March 31, 2020
	Deferred Tax Liability				
	Property plant and equipment: timing differences on account of depreciation allowance.	86.03	78.61	72.39	95.12
	Actuarial Gain/Loss	0.57	1.87	1.71	3.07
	Employee loan	0.01			
	Fair Valuation of Mutual Funds	(0.03)	0.54	0.72	0.49
	Gross deferred tax liability	86.58	81.02	74.82	98.68
	Deferred Tax Asset				
	Security Deposits	0.02	(0.09)	(0.07)	(0.05)
	Actuarial Gain/Loss	0.02	(0.59)	(0.07)	(0.00)
	Effect of foreign exchange difference	-	(0.05)	(0.66)	(0.22)
	Provision for ECL	(7.04)	(7.04)	(7.04)	(4.68)
	Leases	0.74	(4.40)	(3.52)	(2.55)
	Expenses: timing differences on expenses allowable on payment basis.	-	(1.16)	(11.12)	(12.11)
	Gross deferred tax asset	(6.26)	(13.27)	(22.41)	(19.62)
	Net deferred tax liability	80.32	67.75	52.41	79.06
15	LONG TERM PROVISIONS	As at	As at	As at	As at
		June 30, 2022	March 31, 2022	March 31, 2021	March 31, 2020
	Provision for Gratuity	39.31	34.53	26.56	22.73
	Provision for compensated absences	12.49	7.22	5.45	4.41
		51.80	41.75	32.01	27.14
	CURRENT LIABILITIES				
16	FINANCIAL LIABILITIES	As at	As at	As at	As at
		June 30, 2022	March 31, 2022	March 31, 2021	March 31, 2020
16 (a)	Current borrowings (At Amortised Cost)				
	Credit Balance - Cash credit from banks (Secured)	1,322.14	1,158.19	912.21	961.48
	Loans from Others (Unsecured)	0.52	21.55	18.72	14.20
	Rupee demand loan (Secured)	-	-	29.62	29.60
	Foreign Currency Packing Credit (Secured)	-	-	-	20.00
	Rupee Packing Credit (Secured)	139.93	139.33	120.01	100.12
	Current maturities of Long term borrowings				
	- Term loans from banks & financial institutions				
	- Secured	45.68	43.00	90.64	7.55
	- Unsecured	-	-	-	5.53
	- Non-Convertible Debenture_Secured	22.31	34.00	46.75	46.75
	- Non-Convertible Debenture Unsecured		-	-	150.00
	- Vehicle loan	7.73	6.60	5.86	5.09

320

Cash credit/Packing Credit from banks (Secured)

Secured Cash credit and Packing credit from Banks are secured against the hypothecation of stock of raw materials, work-in-progress, finished goods, book debts outstanding and common collateral security of factory land and building, canteen building and plant and machinery. Canara Bank which has approved a cash credit, packing credit and bill discounting facility to the extent of Rs 56 Crores holds a paripassu charge along with Saraswat Co-operative Bank Limited and State Bank of India. Further these loans have been guaranteed by the personal guarantee of two promoter directors of the company and further secured by pledge of 30% shares of the company held by one of the promoter director.

Loans from Others (Unsecured)

Short term loans from shareholders are repayable in monthly instalments during the next year.

Rupee Demand Loan

Rupee demand loan amounting to Rs 3.0 crores from Oxyzo Financial Services Private Limited is secured by Unconditional and irrevocable bank guarantee amounting to Rs 3.0 Crores.

The Break up of above loans is tabulated below

Loan Type	Loan Name	Repayment Terms	Amount outstanding			
			As at June 30, 2022	As at March 31, 2022	As at March 31, 2021	As at March 31, 2020
Cash credit from	SBI Parwanoo	Repayable on Demand	4.56	(1.65)	-	-
banks (secured)	Canara Bank		407.55	354.64	367.13	370.97
, ,	Saraswat Bank		-	388.01	373.47	423.74
	HDFC Bank		457.12	-	-	-
	Indusind Bank		92.92	-	-	-
	State Bank of India		104.99	167.19	171.61	166.77
Term Loans from others - Unsecured	Loans from Others	12 or 10 months differs by Party	0.52	21.51	18.72	18.42
Working Capital Loan	HDFC Bank	Repayable within 180 days from the date of disbursement	255.00	250.00	-	-
Rupee demand loan -	Oxyzo Financial Services	Repayable on Demand	-	-	29.62	29.60
	Private Limited	-				
Rupee Packing Credit -		-	-	-	-	-
Secured	Canara Bank - Packing Credit FBE		100.02	99.12	100.02	100.12
	State of India - EPC		39.91	40.21	19.99	20.00

16 (b) Trade payables (At Amortised Cost)	As at	As at	As at	As at
	June 30, 2022	March 31, 2022	March 31, 2021	March 31, 2020
Dues to micro enterprises and small enterprises (refer note 46)	74.30	47.92	66.34	52.90
Dues to other than micro enterprises and small enterprises	2,632.59	1,592.64	887.98	867.91
Total trade payables	2,706.89	1,640.56	954.32	920.81

Ageing Schedule

As at June 30, 2022	Outstanding following for periods from due date of payment				
Particulars	Less than 1 year 1-2 years		2-3 years	More than 3	Total
				years	
MSME	72.77	0.50	1.03	-	74.30
Others	2,601.53	15.95	6.99	8.12	2,632.59

As at March 31, 2022	Outstanding following for periods from due date of payment						
Particulars	Less than 1 year	1-2 years	2-3 years	More than 3	Total		
				years			
MSME	47.20	0.72	-	-	47.92		
Others	1,478.35	84.73	12.23	17.33	1.592.64		

As at March 31, 2021	Outstanding following for periods from due date of payment					
Particulars	Less than 1 year	1-2 years	2-3 years	More than 3	Total	
				years		
MSME	64.63	1.19	0.37	0.15	66.34	
Others	856.69	21.27	4.95	5.07	887.98	

As at March 31, 2020 Outstanding following for periods from due date of payment					
Particulars	Less than 1 year	1-2 years	2-3 years	More than 3	Total
				years	
MSME	51.88	0.75	0.05	0.22	52.90
Others	852.18	8.45	3.89	3.39	867.91

No trade payables are disputed as at June 30,2022, March 31, 2022 and March 31, 2021 and March 31, 2020.

16 (c)	Other current financial liabilities carried at amortized cost	As at June 30, 2022	As at March 31, 2022	As at March 31, 2021	As at March 31, 2020
	Employee benefits payable*	79.74	70.44	52.15	42.20
	Interest accrued and due on borrowings	4.75	6.85	1.78	1.68
	Payables - Capital Goods	0.05	-	11.97	16.01
		84.54	77.29	65.90	59.89
	*Refer Related party disclosure for details on dues to employees				
17	CURRENT TAX LIABILITIES (NET)	As at	As at	As at	As at
		June 30, 2022	March 31, 2022	March 31, 2021	March 31, 2020
	Provision for income taxes (net of advance income taxes)	172.76	156.49	17.41	16.96
	Less: MAT Credit	(0.96)	(0.96)	(0.96)	(9.11)
		171.80	155.53	16.45	7.85
18	OTHER CURRENT LIABILITIES	As at	As at	As at	As at
10		June 30, 2022	March 31, 2022	March 31, 2021	March 31, 2020
	Advance from customers	123.77	139.17	87.34	16.58
	Statutory dues and related liabilities	26.11	22.45	50.49	31.14
	Other payables	158.30	141.67	47.99	71.64
	1.5	308.18	303.29	185.82	119.36
19	SHORT-TERM PROVISIONS	As at June 30, 2022	As at March 31, 2022	As at March 31, 2021	As at March 31, 2020
		i			
	Provision for employee benefits				
	Provision for Gratuity	9.20	7.70	6.19	2.21
	Provision for Compensated absence Other Provisions	1.89	1.25	0.48	0.35
	Other Provisions		1.14 10.09	6.67	2.56
		11.09	10.09	6.67	2.56

20 REVENUE FROM OPERATIONS	For the period ended June 30, 2022	For the year ended March 31, 2022	For the year ended March 31, 2021	For the year ended March 31, 2020
Sale of Goods	1,913.86	6,833.00	3,983.64	3,367.80
Sale of services	78.81	229.49	222.63	314.58
	1,992.67	7,062.49	4,206.27	3,682.38
The Group derives revenue from the transfer of goods & services in the following geographical regions				
India	1,740.08	5,650.72	3,127.79	2,927.14
Outside India	252.59	1,411.77	1,078.48	755.24
	1,992.67	7,062.49	4,206.27	3,682.38
Timing of Revenue Recognition				
Goods transferred at a point in time	1,913.86	6,833.00	3,983.64	3,367.80
Service transferred at a point in time	78.81	229.49	222.63	314.58
	1,992.67	7,062.49	4,206.27	3,682.38
21 FINANCE INCOME	For the period ended June 30, 2022	For the year ended March 31, 2022	For the year ended March 31, 2021	For the year ended March 31, 2020
Interest Income				
Interest received on deposits with banks	6.83	10.59	6.71	7.63
Interest received on Advances with others	0.05	-	1.84	3.52
Interest on Income Tax refund	0.01	0.01	0.03	
Interest on Security Deposit	-	1.57	1.12	0.75
Gain On Fair Valuation of Mutual Funds		0.26	0.92	0.07
	6.99	12.43	10.62	11.97
22 OTHER INCOME	For the period ended	For the year ended	For the year ended	For the year ended
	June 30, 2022	March 31, 2022	March 31, 2021	March 31, 2020
Profit on sale of investment	_	_	_	1.02
Profit on sale of property, plant & equipment (net)	_	0.08	-	0.05
Liabilities no longer required, written back	-	0.08	2.85	0.49
Export Incentives	-	0.28	12.62	5.51
Other non-operating income	0.11	0.03	0.63	0.24
Exchange Differences (net)		28.15	13.64	-
	0.11	28.62	29.74	7.31
23 Cost of materials consumed	For the period ended June 30, 2022	For the year ended March 31, 2022	For the year ended March 31, 2021	For the year ended March 31, 2020
Inventory at the beginning of the year Add: Purchase	1,748.30 2,098.58	1,208.90 5,517.71	1,055.37 3,030.51	948.19 2,731.29
Less : Inventory at the end of the year	(2,245.65)	(1,748.30)	(1,208.90)	(1,055.37)
Less: R&D exp - considered separately	(15.96)	(47.24)	(53.99)	(20.73)
Cost of materials consumed	1,585.27	4,931.07	2,822.99	2,603.38
24 Changes in inventories of finished goods and traded goods	For the period ended	For the year ended March 31, 2022	For the year ended March 31, 2021	For the year ended March 31, 2020

		June 30, 2022	March 31, 2022	March 31, 2021	March 31, 2020
Inventories at the en	nd of the year				
Finished goods					
Closing stock		164.97	236.73	141.90	189.22
Opening stock		236.73	141.90	189.22	62.66
	Sub total (A)	71.76	(94.83)	47.32	(126.56)
Work-in-progress					
Closing stock		406.40	154.67	212.73	203.63
Opening stock		154.67	212.73	203.64	143.61
	Sub total (B)	(251.73)	58.06	(9.09)	(60.02)
Total Changes in II	ventories	(179.97)	(36.77)	38.23	(186.58)

CIN:U29128KA2008PLC045825

Notes to Restated Consolidated Financial Statements (All amounts are in INR Millions, unless otherwise stated)

25 EMPLOYEE BENEFITS EXPENSES	For the period ended June 30, 2022	For the year ended March 31, 2022	For the year ended March 31, 2021	For the year ended March 31, 2020
Salaries and incentive	168.62	582.33	457.26	415.51
Contribution to provident fund	6.22	25.77	19.21	14.67
Gratuity contribution scheme (Refer note 36)	3.35	9.13	2.19	3.07
Staff welfare expenses	17.64	49.82	45.03	41.76
Less: Capitalized (R&D)	(11.89)	(64.70)	(64.70)	(50.70)
	183.94	602.35	458.99	424.31
26 FINANCE COSTS	For the period ended June 30, 2022	For the year ended March 31, 2022	For the year ended March 31, 2021	For the year ended March 31, 2020
Interest on borrowings	58.57	224.05	220.39	203.15
Interest to Vendors	3.53	9.30	6.94	2.08

0.61

4.09

6.17

(0.30)

72.67

7.61

8.61

12.56

(6.26)

255.87

8.03

4.17

10.17

(9.91)

239.79

19.40

5.98

9.27

(3.86)

54.35

10.64 18.80

83.79

236.02

For the year ended

March 31, 2020

Interest to Vendors Interest on others Other borrowing costs Interest on lease liabilities (Refer Note 34) Less: Capitalized

27 DEPRECIATION AND AMORTIZATION EXPENSE

Depreciation of property, plant & equipment (Refer Note 3(a)) Amortization of Intangible Assets (Refer Note 3(a))

For the period ended For the year ended For the year ended June 30, 2022 March 31, 2022 March 31, 2021 16.85 64.92 60.37 17.22 35.08 15.70 Depreciation of Right To Use Assets (Refer Note 3(e)) 31.62 11.63 24.69 45.70 131.62 100.76

28 OTHER EXPENSES	For the period ended	For the year ended	For the year ended	For the year ended
	June 30, 2022	March 31, 2022	March 31, 2021	March 31, 2020
Rent	1.68	4.03	5.32	9.02
Rates and taxes	6.42	15.06	12.10	24.93
Printing and stationery	0.26	3.74	4.64	4.38
Insurance	2.61	8.90	5.62	4.09
Discount Allowed	0.17	2.60	4.91	4.66
Donation	0.25	2.69	14.45	1.24
Power and fuel	11.92	37.58	30.03	28.10
Contract Labour	31.42	163.40	92.42	78.98
Consumption of stores and spares	35.98	135.19	93.40	79.58
Repairs and maintenance - Plant & Machinery	1.92	10.89	10.37	11.12
Repairs and maintenance - Buildings	1.19	6.59	3.52	2.30
Repairs and maintenance - Others	6.54	20.17	14.88	12.79
Security maintenance expenses	2.28	9.17	8.41	7.12
Research and Development Expenses	-	11.76	12.08	16.26
Legal and professional fees	5.53	31.00	19.27	17.73
Audit Fees	1.20	1.50	2.17	1.89
Commission Expenses	-	-	0.16	4.68
LD/Claim Settled	-	2.25	0.22	0.85
Bank charges	2.70	15.08	11.85	9.93
Communication expenses	1.07	4.41	5.85	7.36
Travelling and conveyance	8.11	23.95	14.85	29.60
Business Promotion	0.24	7.39	8.40	13.31
Freight and forwarding charges	30.24	98.91	75.67	22.44
CSR expenditure	-	-	2.92	3.11
Provision for ECL	0.01	8.95	26.29	11.33
Exchange Differences (Loss)	3.92	-	-	7.91
Loss on sale of tangible assets	-	-	-	8.54
Software Expense	0.40	0.89	-	2.64
Hire charges	0.58	2.78	-	-
Director sitting fees	0.56	-	-	-
Miscellaneous expenses	0.57	0.25	2.09	4.16
Less: Capitalized	-	-	(4.74)	(2.11)
·	157.77	629.13	477.15	427.94

CIN:U29128KA2008PLC045825

Notes to Restated Consolidated Financial Statements (All amounts are in INR Millions, unless otherwise stated)

For the period ended For the year ended For the year ended For the year ended **Research and Development Expenditure** June 30, 2022 March 31, 2022 March 31, 2021 March 31, 2020 Raw Materials, Components and Consumables 15.96 47.24 53.99 20.73 Salaries and Wages 11.89 64.70 57.36 42.33 Professional Charges 3.86 0.30 -0.09 0.57 Communication expenses _ 0.38 Travelling and Conveyance 0.31 1.42 27.85 112.03 116.09 65.16 Less: Grant Received _ (4.24)_ Less: Capitalized (27.85) (100.27) (104.01) (44.66) 11.76 12.08 16.26 _

Kaynes Technology India Limited (Formerly Kaynes Technology India Private Limited) CIN:U29128KA2008PLC045825 Notes to Restated Consolidated Financial Statements

(All amounts are in INR Millions, unless otherwise stated)

29 Contingent Liabilities and Commitments

29	Contingent Liabilities and Commitments				
	Particulars	As at June 30, 2022	As at March 31, 2022	As at March 31, 2021	As at March 31, 2020
	-	(Rs.)	(Rs.)	(Rs.)	(Rs.)
	Contingent Liabilities:				
a)	Claims against the company not acknowledged as debt				
,	Disputed Income Tax Demand [refer note 29.1]	1.74	1.74	1.74	1.74
	Disputed Income Tax Demand - CPC Demand [refer note 29.2]	6.05	6.05	7.56	7.56
	Disputed Income Tax Demand - CPC Demand [refer note 29.3]	3.32	3.32	12.98	5.48
	Disputed Income Tax Demand - CPC demand [refer note 29.4]	1.65	4.00	4.48	-
	Disputed Indirect taxes Demand (Refer note 29.5)	50.55	56.92	-	154.86
b)	Bank Guarantees for contractual performance	37.89	68.74	19.69	15.87
c)	Letter of Credit issued by bank	7.44	3.27	5.95	13.48
d)	Bond Executed for Customs/Central Excise. (Covered by Bank guarantee to the extent of Rs 8.16 Millions)	353.21	323.21	248.21	288.21
e)	On account of Bills Discounted with Banks set off against Trade Receivable	450.97	471.00	171.48	-
f)	Corporate Guarantee to Subsidiary Company	44.00	44.00	24.00	20.00
g)	Other sums for which company is contingently liable	13.27	11.24	11.24	-
	Commitments:				
(i)	Estimated amount of contracts remaining to be executed on capital account and not provided for, net of advances.	28.18	9.18	33.03	30.19
(ii)	Cumulative dividend on Preference shares	0.00	0.15	0.11	-
(iii)	Approval for Land Conversion from Lease to Sale of Plot no 20 & Plot no 119 from Karnataka Industrial Area Development Board (KIADB) is in progress. Estimated Conversion cost is considered as a Capital commitment remaining	12.14	12.14	-	-

1 CPC demand of Rs. 17,37,670/- against the disallowance made by ITO against under 35(2AB) for A.Y. 2016-17 and thereby reducing the MAT credit availed by the company which was disputed in appeal before CIT(A) and the matter is resolved in FY 2021-22.

2 Income tax authorities Disallowed R& D expenditure and raised a demand for non submission of certificate from DSIR, Delhi. We requested for extension of time and in the process of obtaining the certificate to substantiate the claim.

3 The disallowance on account of delay in payment of employer's contribution to EPF & ESI. Filed appeal against the order and submitted the relevant documentation. Assessing officer is in the process of reviewing supportings provided by us to substantiate our claim.

4 Commissioner of Income tax, Bangalore has issued a notice on Short deduction of TDS for various years commencing from FY 2009-10 to 2021-22 and imposed a Interest and penalty. Demand appearing in the TDS Portal amounts to INR 1.65 Million. We are in the process of adjusting the demand against the unconsumed challans available. We have already submitted a request to the commissioner for extension of time for reconciliation of TDS.

5 There are 16 cases relating to excise, VAT, Customs and CST amounting to INR 50.6 Million covering a period commencing from FY 2012-13 to 2018-19 pertaining to units located in various states in Karnataka, Uttarakand, Haryana, Tamilnadu and Maharashtra. Many of the cases required Information provided to the Concerned authorities and are in progress.

30 Related Party Disclosures

unexecuted

Disclosure in respect of material transactions with associated parties as required by IND AS 24 "Related Party Transactions".

Ref. Description of relationship	Names of Related parties
[1.] Subsidiary Companies:	Kaynes Embedded Systems Private Limited (Defunct)
	Kemsys Technologies Private Limited
	Kaynes Technology Europe Gmbh
	Kaynes International Design & Manufacturing Private Limited
	Kaynes Electronics Manufacturing Private Limited
[2.] Entity Controlled by Directors:	Kaynes Interconnection Systems India Private Limited (unrelated w.e.f
	10.07.2022)
	Kaynes Technology Inc.
	Kemsys Technologies Inc.
	Kaynes Circuits Private Limited
	Kaynes Electro-Plast Private Limited (Striked Off)
	Mysore ESDM Cluster
	Wendorhub Solutions Private Limited (Striked Off)
	Cheyyur Real Estates Private Limited
	Cheyyur Properties Private Limited
	Nambi Reality Private Limited

[A.] Related Parties and their Relationship with the Company

[3.] Entity where relative of Directors have substantial interest A ID Systems (India) Private Limited

[4.]	Key Management Personnel:	
	Mr. Ramesh Kunhikannan	Managing Director
	Ms. Savitha Ramesh	Whole Time Director
	Mr. Jairam Paravasthu Sampath	Whole Time Director & Chief Financial Officer (w.e.f 08.04.2022)
	Mr. Satheesh Kumar Gopa Kumar	Whole Time Director (From 03.03.2021 to 02.10.2021)
	Mr. Sajan Anandaraman	Director in Subsidiary Company
	Mr. Manoj Rajnarain Pandey	Managing Director in Subsidiary Company
	Mr Rajesh Sharma	Chief Executive Officer
	Mr Anup Kumar Bhat	Independent Director (w.e.f 12.01.2022)
	Mr Vivekandh Ramaswamy	Independent Director (w.e.f 12.01.2022)
	Mr Lakshmi Narayana Utheti	Independent Director (From 12.01.2022 to 01.02.2022)
	Mr Seeplaputhur Ganapathiramaswamy Murali	Independent Director (w.e.f 21.02.2022)
	Mr Alexander Koshy	Independent Director (w.e.f 21.02.2022)
	Ms Poornima Ranganath	Independent Director (w.e.f 31.03.2022)
	Mr Venkata Ramana Mannapragada	Chief Financial Officer (From 20.12.2021 to 08.04.2022)
	Ms Narayanan Srividhya	Company Secretary

Ms. Premita Ramesh

Mr. Govind Shasiprasad Menokee

[5.] Relative of Key Management Personnel:

[B.] Transactions with KMPs

Transactions / Balances For the period For the year For the year For the year ended ended ended ended June 30, 2022 March 31, 2022 March 31, 2021 March 31, 2020 [i] Purchase of Property Savitha Ramesh -_ -13.63 [ii.] Remuneration, Commission and Sitting Fees: Mr. Ramesh Kunhikannan 14.55 6.82 4.50 1314 Ms. Savitha Ramesh 4.50 11.54 14.55 6.82 Mr. Jairam Paravasthu Sampath 1.20 4.804.38 4.80Mr. Satheesh Kumar Gopa Kumar _ 2.00 1.68_ Ms. Premita Ramesh 1.35 3.55 1.60 1.95 Mr. Govind Shasiprasad Menokee 1.65 4.95 3.20 3.00 Mr. Sai Kamalesh 1.67 4.10_ _ Mr. Manoj Rajnarain Pandey 2.20 8.61 8.61 _ Mr. Sajan Anandaraman 0.53 2.00 1.50 0.13 Mr Venkata Ramana Mannapragada 0.56 2.24 -Ms Narayanan Srividhya 0.70 0.38 0.85 0.70 Mr Rajesh Sharma 2.00 3.35 Mr Anup Kumar Bhat 0.10 Mr Vivekandh Ramaswamy 0.10 Mr Seeplaputhur Ganapathiramaswamy Murali 0.12 Mr Alexander Koshy 0.12 Ms Poornima Ranganath 0.12

<i>Reimbursement of expenses</i> Mr. Sai Kamalesh	-	-	0.26	0.09
Mr. Manoj Rajnarain Pandey	-	0.15	0.09	-
Mr. Sajan Anandaraman	0.05	0.81	0.29	0.58
Mr Rajesh Sharma	0.06	0.04	-	-
[<i>iii.</i>] <i>Transaction in current account (net)</i> Mr. Ramesh Kunhikannan	-	3.56	3.56	(3.37)
Ms. Savitha Ramesh	-	4.18	4.18	(6.24)
Ms. Premita Ramesh	0.40	(1.13)		
Mr. Jairam Paravasthu Sampath	(1.19)	(1.29)		
Mr. Govind Shasiprasad Menokee	-	0.08		

[C.] Balances with KMPs and relatives of KMPs	As at June 30, 2022	March 31, 2022	As at March 31, 2021	As at March 31, 2020
[i.] Amount Receivable from/ Due to directors: Mr. Ramesh Kunhikannan (Dr. Balance)	3.56	3.56	7.12	10.69
Ms. Savitha Ramesh (Dr. Balance)	4.18	4.18	8.36	12.54
Mr. Jairam P Sampath (Dr. Balance)	0.00	1.18	(0.11)	0.00
Mr. Govind Shasiprasad Menokee (Dr. Balance)	-	0.08	-	-
Ms. Premita Ramesh (Dr. Balance)	0.40	1.13	-	-
[ii.] Salaries payable				
Mr. Ramesh Kunhikannan	0.98	0.94	0.27	0.65
Ms. Savitha Ramesh	0.99	0.96	0.38	0.33
Mr. Jairam Paravasthu Sampath	0.29	0.30	0.29	0.34
Mr. Satheesh Kumar Gopa Kumar	-	-	0.36	-
Mr. Sajan Anandaraman	0.15	0.15	0.10	0.06
Mr. Manoj Rajnarain Pandey	0.50	0.50	0.50	-
Ms. Premita Ramesh	0.32	0.33	0.12	0.08
Mr. Govind Shasiprasad Menokee	0.40	0.42	0.22	0.24
Mr Rajesh Sharma	0.46	0.51	-	-
Mr Venkata Ramana Mannapragada	-	0.38	-	-
Ms Narayanan Srividhya	0.10	0.11	0.06	0.02
[iii.] Sitting Fees payable				
Mr Seeplaputhur Ganapathiramaswamy Murali	0.12	-	-	-

[D.] Transactions with Related Parties other than subsidiaries & Associates

Name of the related party	Nature of the transaction	For the period ended June 30, 2022	For the year ended March 31, 2022	For the year ended March 31, 2021	For the year ended March 31, 2020
Kaynes Interconnection Systems	India Private Limited				
	Sale of material	0.58	9.33	16.26	4.15
	Services Received	-	0.07	3.53	0.14
	Purchase of Material	13.90	18.89	16.51	10.21
Kaynes Technology Inc.					
	Services Rendered	11.13	16.30	11.84	-
Kemsys Technologies Inc.	Services Rendered	-	2.73	0.25	-

Name of the related party	Nature of the transaction	As at June 30, 2022	As at March 31, 2022	As at March 31, 2021	As at March 31, 2020
Kaynes Interconnection Systems	s India Private Limited				
	Loans and Advances	-	3.20	4.04	16.43
	Trade Payables	8.61	-	0.26	0.26
Mysore ESDM Cluster	Investments / Loans and Advances	2.64	2.64	2.64	2.64
Kaynes Technology Inc.	Services Rendered Receivable	14.88	7.95	5.80	-
Kemsys Technologies Inc.	Services Rendered Receivable	2.98	2.98	0.26	-

[F.] Disclosure as per Schedule VI (Para 11(1)(A)(i)(g) of ICDR Regulation

The following are the transactions eliminated during the years/period ended June 30, 2022, March 31, 2022, March 31, 2021 and March 31, 2020

Name of the related party	Nature of the transaction	For the period ended June 30, 2022	ended	For the year ended March 31, 2021	For the year ended March 31, 2020
Kaynes International Design & Manufacturing Private Limited	Received towards Marketing, Distribution, Administration, Management & Other Support Services	-	22.45	45.49	24.88
	Sale of material	0.97	5.56	10.86	68.22
	Purchases	-	2.62	-	-
Kemsys Technologies Private	Loans and Advances given to	6.20	90.47	64.68	-
Limited	Loans and Advances repaid by	-	27.72	10.90	-
	Services Received from	-	3.73	5.50	-
	Interest on loan advanced	3.11	8.50	5.93	3.14
	Purchases	-	0.03	0.69	2.17
	Sale of material	-	8.89	10.66	6.94
Kaynes Embedded Systems Private Limited	Loans and Advances given to	-	-	-	0.09

Kaynes Technology India Limited (Formerly Kaynes Technology India Private Limited) CIN:U29128KA2008PLC045825 Notes to Restated Consolidated Financial Statements

(All amounts are in INR Millions, unless otherwise stated)

Kaynes Technology Europe GMBH	Loans and Advances repaid by Commission paid	3.68	- 14.10	6.59 17.11	- 13.13
Kaynes Electronics Manufacturing Private Limited	Investments	0.10	-	-	-
	Loans and Advances given to	0.20	-	-	-

[G.] The following are the details of the balances that were eliminated during the years/period ended June 30, 2022, March 31, 2022, March 31, 2021 and March 31, 2020

Name of the related party	Nature of the transaction	As at	As at	As at	As at
		June 30, 2022	March 31, 2022	March 31, 2021	March 31, 2020
Kaynes International Design &	Loans and Advances received	109.16	67.13	28.70	9.88
Manufacturing Private Limited	Investments	1.50	1.50	1.50	1.50
Kemsys Technologies Private	Loans and Advances	161.96	177.98	107.09	47.83
Limited	Investments	5.00	5.00	5.00	5.00
	Trade payable	-	-	1.13	-
	Trade receivable	-	-	22.98	14.28
	Advances towards supply of materials	-	-	-	9.74
Kaynes Embedded Systems Private	Loans and Advances given	-	-	-	3.79
Limited	Investments	3.00	3.00	3.00	3.00
Kaunas Tashualagu Furana CMBH	Loope and Advances given				6 50
Kaynes Technology Europe GMBH	Loans and Advances given Investments	- 9.24	- 9.24	- 9.24	6.59 9.24
	Trade payable	9.24 3.70	9.24 1.30		9.24 1.14

31 Segment information

Based on the management approach as defined in IND AS 108 – Operating Segments, the Chief Operating Decision Maker (CODM) evaluates the Company's performance and allocates resources based on an analysis of various performance indicators by geographical segments. Accordingly, the Company has identified APAC, Europe, India, Middle East, UK, USA, Africa and Mexico as its reportable segment. However considering the volume of transactions with geographies outside India, the CODM evaluates the company's performance into broadly two categories- within India and outside India. Segment information based on this criteria is tabulated below.

As expenses, assets and liabilities are not separately identified for the individual segments, these are considered as common cost and unallocated. Hence, information with respect to revenue alone is provided by the Company for the geographical segments identified.

	For the period ended June 30, 2022	For the year ended March 31, 2022	For the year ended March 31, 2021	For the year ended March 31, 2020
Geographic Segment	,, ,			,
Outside India	252.59	1,411.77	1,078.48	755.24
In India	1,740.08	5,650.72	3,127.79	2,927.14
	1,992.67	7,062.49	4,206.27	3,682.38

All material assets are located in India as export proceeds are also realisable in India. Hence no disclosure of segment assets/cost to acquire tangible and intangible asset is given.

32 Earnings per share (EPS)

Particulars	As at June 30, 2022	As at March 31, 2022	As at March 31, 2021	As at March 31, 2020
Earnings	,	,	,	*
Restated profit after tax for the year	100.46	416.75	97.33	93.55
Less: Profit attributable to the minority shareholders	(1.54)	(2.27)	(3.56)	1.20
Restated profit after tax for the year attributable to equity shareholders	98.92	414.48	93.77	94.75
Weighted average number of equity shares used as the denominator in calculating basic and diluted earnings per share (number) :				
Basic :				
Number of Shares outstanding at the beginning of the year / period	4,61,58,006	68,00,002	67,99,992	67,99,992
Add : Shares Issued during the year/period	-	20	10	-
Add : Shares Issued during the year/period on conversion of CCPS	-	7,67,866	-	-
Add : Bonus Shares Issued during the year/period *	-	1,25,113	1,25,113	-
Number of Shares outstanding at the end of the year / period	4,61,58,006	76,93,001	69,25,115	67,99,992
Add : Post Bonus issue #	-	3,85,90,118	3,47,50,688	3,39,99,960
Number of Shares outstanding at the end of the year / period (Post bonus issue #)	4,61,58,006	4,61,58,006	4,15,50,690	4,07,99,952
Weighted average number of equity shares For calculating Basic EPS	4,61,58,006	4,27,49,866	4,12,08,813	4,07,99,952
Restated profit after tax for the year attributable to equity shareholders	98.92	414.48	93.77	94.75
Basic EPS (Rs. per share)	2.14	9.70	2.28	2.32
Diluted :				
Number of shares considered as basic weighted average shares outstanding	4,61,58,006	4,27,49,866	4,12,08,813	4,07,99,952
Add: Effect of diluted equity shares relating to CCPS issued during the year	6,42,806	36,79,641	24,87,511	-
Number of shares considered as diluted weighted average shares outstanding	4,68,00,812	4,64,29,507	4,36,96,324	4,07,99,952
No. of equity shares on conversion of preference shares			-	-
Total shares outstanding including dilution	4,68,00,812	4,64,29,507	4,36,96,324	4,07,99,952
Diluted EPS (Rs. per share)	2.11	8.93	2.15	2.32
Restated Earnings per equity share (Face Value INR 10/- per share)				
- Basic	2.14	9.70	2.28	2.32
- Diluted	2.11	8.93	2.15	2.32

* The Company has issued bonus shares during the year ended March 31, 2022. In line with the requirements of Para 28 of Ind AS 33, for the purpose of EPS calculations, bonus shares issued have been considered as if the event of bonus issue had occurred at the beginning of the earliest period presented.

Pursuant to the resolutions passed on EGM on February 21, 2022, and Board of Directors on February 25, 2022, company had issued bonus shares in the ratio of Five Bonus shares of One Equity share held post the reporting date March 31, 2022. In line with the requirements of Para 64 of Ind AS 33, retrospective adjustments of the same has been considered in computation of the EPS and Diluted EPS.

33 Impact and future uncertainties relating to Global health pandemic from COVID-19

The global spread of COVID-19 has led to an uncertain business environment including its ability to pursue recovery of its advances and using the accumulated stocks. The management has considered the possible effects that may result from the COVID-19 pandemic on the carrying value of various assets including investments (net of impairment loss) in subsidiaries and loans and advances given to subsidiaries and other parties after taking into account various internal and external information including for settlement of liabilities upto the date of approval of these financial statements and have concluded that they are fully recoverable based on the expected future performance of the Group and its subsidiaries on a net basis. The Group has also assessed various scenarios and assumptions and based on the current estimates, the management of the Group expects that the carrying amount of these assets, as reflected in the balance sheet as at March 31, 2022, net of provisions made are fully recoverable and that no further provision is required.

Considering the present liquidity position of the group, its ability to raise funds if required and its order book position the management of the group does not foresee any adverse impact on its ability to continue as a going concern and in meeting its liabilities as and when they fall due. The impact assessment of COVID-19 is a continuing process given the uncertainties associated with its nature as well as it's duration and the management will continue to monitor any events/ changes to future economic conditions. Accordingly, the final impact may be different from that estimated as at the date of approval of these financial statements.

34 Disclosure with respect to Ind AS 116 - Leases

The Group has entered into agreements for leasing on lease. On transition, the adoption of the new standard resulted in recognition of 'Right of Use' asset of INR 68.64 Millions and a lease liability of INR 71.4 Millions.

The following is the sumary of practical expedients elected on initial application:-

1. Applied a single discount rate to a portfolio of leases of similar assets in similar economic environment with a similar end date.

2. Applied short term lease exemption with lease term that ends within 12 months at the date of initial application

3. Excluded the initial direct costs from the measurement of the right-of-use asset at the date of initial application.

4. The accounting for operating leases with the remaining lease term of less than 12 months as at April 01, 2019 as short term lease.

On adoption of Ind AS 116, the Group recognised lease liabilities in relation to leases which had previously been classified as 'operating leases' under previous GAAP. These liabilities were measured at the present value of the remaining lease payments, discounted using the lessee's incremental borrowing rate.

Information about Leases Assets for which the Group is a lessee is presented below

Particulars	As at June 30, 2022	As at March 31, 2022	As at March 31, 2021	As at March 31, 2020
Balance as at beginning of the year	180.62	78.58	86.40	68.65
Additions	27.57	134.21	16.87	36.55
Deletions	-	(0.55)	-	-
Depreciation*	(11.63)	(31.62)	(24.69)	(18.80)
Balance as at end of the year	196.56	180.62	78.58	86.40

*The aggregate depreciation expense on Right-of-use assets is included under depreciation expense in the Restated Consolidated Statement of Profit and Loss.

The changes/movement in Lease Liabilities of the Group are as follows:

Particulars	As at June 30, 2022	As at March 31, 2022	As at March 31, 2021	As at March 31, 2020
Balance as at beginning of the year	195.29	89.78	93.74	71.40
Additions	27.57	134.21	16.87	36.55
Deletions	-	(0.55)	-	-
Payment of lease liabilities	(14.86)	(40.71)	(31.01)	(23.48)
Accreditation of interest	6.17	12.56	10.17	9.27
Balance as at end of the year	214.17	195.29	89.78	93.74
Current Liabilities	22.45	31.96	25.43	3.57
Non-Current Liabilities	191.72	163.33	64.36	90.17
Total cash outflow for leases	14.86	40.71	31.01	23.48

The table below provides details regarding amounts recognised in the Restated Consolidated Statement of Profit and Loss:

Particulars	For the period ended June 30, 2022	For the year ended March 31, 2022	For the year ended March 31, 2021	For the year ended March 31, 2020
Expenses relating to short-term leases and/or leases of low-value items	1.14	2.38	4.12	8.16
Interest on lease liabilities	6.17	12.56	10.17	9.27
Depreciation expense	11.63	31.62	24.69	18.80
Total	18.94	46.56	38.98	36.22
Contractual maturities of Lease Liabilities on undiscounted basis				
	As at June 30, 2022	As at March 31, 2022	As at March 31, 2021	As at March 31, 2020

	June 30, 2022	March 31, 2022	March 31, 2021	March 31, 2020
Less than one year	22.45	31.96	34.54	31.02
One to five years	191.72	62.54	69.20	97.91
More than five years	-	13.73	12.07	18.53
	214.17	108.23	115.81	147.46

35 Taxes

(a) Income tax expense:

Components of Income Tax Expense

(i) Income tax recognised in Profit or Loss:

Particulars	For the period ended June 30, 2022	For the year ended March 31, 2022	For the year ended March 31, 2021	For the year ended March 31, 2020
Tax expense recognised in the Statement of Profit and Loss				
A. Net current tax expense	34.71	153.07	36.23	19.55
B. Deferred tax (credit)/charge	(0.78)	20.45	(24.84)	0.17
Net deferred tax	(0.78)	20.45	(24.84)	0.17
Total income tax expense recognised in statement of Profit & Loss	33.93	173.52	11.39	19.72

C. Tax recognised in Other Comprehensive Income:				
Particulars	For the period ended June 30, 2022	For the year ended March 31, 2022	For the year ended March 31, 2021	For the year ended March 31, 2020
Origination and reversal of temporary differences - OCI	(1.01)	(0.15)	1.79	(3.22)
Total	(1.01)	(0.15)	1.79	(3.22)

Current tax assets / liabilities (net)

	As at	As at	As at	As at
D. A durant tou (and of manifold for tou)	June 30, 2022	March 31, 2022	March 31, 2021	March 31, 2020
D. Advance tax (net of provision for tax)				
E. Provision for tax (net of advance payment of taxes)	171.80	155.53	16.45	7.85
Deferred tax assets / liabilities (net)	As at	As at	As at	As at
	June 30, 2022	March 31, 2022	March 31, 2021	March 31, 2020
F.Deferred tax asset	June 30, 2022 6.26	March 31, 2022 13.27	March 31, 2021 22.41	March 31, 2020 19.62
F.Deferred tax asset G.Deferred tax liability			,	,
	6.26	13.27	22.41	19.62

H. Reconciliation of tax expense and the Accounting Profit

Particulars	For the period ended June 30, 2022	For the year ended March 31, 2022	For the year ended March 31, 2021	For the year ended March 31, 2020
Profit Before Tax	134.39	590.27	108.72	112.80
Enacted tax rate in India (B)	25.17%	25.17%	29.12%	21.55%
Expected tax expense using the Company's applicable rate	33.82	148.56	31.66	24.31
Deferred tax effect	(0.78)	20.45	(24.84)	0.17
Deferred tax effect on all amounts debited to other comprehensive income (OCI) in the stateme	(1.01)	(0.15)	1.79	(3.22)
Income tax expense recognised in statement of profit or loss	33.93	173.52	11.39	19.72

Note: The tax rate used for the period ended June 30, 2022, March 31, 2022 and March 31, 2021 reconciliations above is the corporate tax rate of 25.17%, 25.17% and 29.12% respectively, payable by corporate entities in India on book profits under Indian Income Tax Laws.

36 Employee benefit plans

[a.] Defined Contribution Plans	
---------------------------------	--

Particulars	For the period ended June 30, 2022	For the year ended March 31, 2022	For the year ended March 31, 2021	For the year ended March 31, 2020
Employers' contribution to Provident Fund	1.31	7.37	5.15	2.80
Employers' contribution to Employee State Insurance	1.17	4.67	3.99	3.98
Employers' contribution to Employee's Pension Scheme 1995	2.96	11.90	8.58	6.36

[b.] Defined Benefit Plan

Gratuity -Funded obligation

The liability towards gratuity is provided for on the basis of independent actuarial valuation using projected unit credit method. The liability for gratuity is administered through Life Insurance Corporation of India (LIC).

Compensated Absences- Unfunded obligation

Company provided for unavailed accumulated leave of employees on the basis of actuarial valuation using projected unit credit method.

Gratuity -Funded obligation

i. Actuarial Assumptions				
	For the period ended June 30, 2022	For the year ended March 31, 2022	For the year ended March 31, 2021	For the year ended March 31, 2020
Discount Rate (per annum)	7.75%	7.25%	7.00%	7.00%
Expected return on plan assets	7.00%	7.00%	7.00%	7.00%
Salary escalation rate*	5.00%	5.00%	5.00%	5.00%
Mortality rate	IALM (2012-14)	IALM (2012-14)	IALM (2012-14)	IALM (2012-14)
•	Ultimate	Ultimate	Ultimate	Ultimate

*The assumption of future salary escalation in actuarial valuation, takes into account inflation, seniority, promotions and other relevant factors such as supply and demand in the employment market.

ii. Reconciliation of Obligation

	For the period ended	For the year ended	For the year ended	For the year ended
	June 30, 2022	March 31, 2022	March 31, 2021	March 31, 2020
Present value of obligation at the beginning of the year	44.86	37.64	31.02	31.38
Current Service Cost	2.12	7.66	6.01	5.03
Past Service cost	-	1.18	-	-
Interest Cost	0.86	2.80	2.17	2.20
Actuarial (gain)/ loss	(1.83)	(0.24)	5.95	(7.00)
Benefits Paid	(0.20)	(4.18)	(7.51)	(0.59)
Present value of obligation at the end of the year	45.80	44.86	37.64	31.02

iii. Reconciliation of fair value of plan assets

	For the period ended June 30, 2022	For the year ended March 31, 2022	For the year ended March 31, 2021	For the year ended March 31, 2020
Fair value of plan assets at the beginning of the year	3.53	6.07	7.51	7.60
Actual return of plan assets	0.07	0.44	0.53	0.53
Actuarial gain/ (loss)	(0.07)	(0.11)	(0.05)	(0.02)
Contributions	0.20	1.23	5.59	-
Benefits paid	-	(4.10)	(7.51)	(0.59)
Fair value of plan assets at the end of the year	3.73	3.53	6.07	7.51

	For the period ended	For the year ended	For the year ended	For the year ended
	June 30, 2022	March 31, 2022	March 31, 2021	March 31, 2020
Insured Managed Funds(LIC India)	3.73	3.53	6.07	7.51

v. Net (Asset)/ Liability recognized in Restated consolidated statement of assets and liabilities

	For the period ended June 30, 2022	For the year ended March 31, 2022	For the year ended March 31, 2021	For the year ended March 31, 2020
Present value of obligation at the end of the year	45.80	44.86	37.64	31.02
Fair value of plan assets at the end of the year	3.73	3.53	6.07	7.51
Net (asset)/ liability recognised in Restated consolidated	42.08	41.33	31.57	23.50
statement of assets and liabilities				

vi) (Income)/ Expense recognized in Restated consolidated statement of profit and loss

	For the period ended	For the year ended	For the year ended	For the year ended
	June 30, 2022	March 31, 2022	March 31, 2021	March 31, 2020
Current Service Cost	2.12	7.66	6.01	5.03
Interest Cost	0.86	2.80	2.17	2.20
Actuarial (gain)/ loss recognized for the period	(1.83)	0.51	-	-
Expected return on plan assets	(0.44)	(0.44)	(0.53)	(0.53)
(Income)/ Expenses recognized in Restated consolidated statement of profit and loss	0.71	10.53	7.66	6.69

(All amounts are in INR Millions, unless otherwise stated)

	For the period ended	For the year ended	For the year ended	For the year ended
	June 30, 2022	March 31, 2022	March 31, 2021	March 31, 2020
Impact of the change in Discount Rate				
Present Value of Obligation at the end of the period	45.79	44.86	37.64	31.02
Impact due to increase of 1%	42.54	41.45	34.71	28.56
Impact due to decrease of 1%	49.56	48.87	41.08	33.88
Impact of the change in salary increase				
Present Value of Obligation at the end of the period	45.79	44.86	37.64	31.02
Impact due to increase of 1%	49.62	48.92	41.12	33.80
Impact due to decrease of 1%	42.45	41.35	34.64	28.59
Impact of the change in Withdrawal Rate				
Present Value of Obligation at the end of the period	45.79	44.86	37.64	31.02
Impact due to increase of 1%	46.44	45.41	38.06	31.32
Impact due to decrease of 1%	44.98	44.19	37.12	30.65

viii) Maturity profile of defined benefit obligation:

	For the period ended June 30, 2022	For the year ended March 31, 2022	For the year ended March 31, 2021	For the year ended March 31, 2020
Year 1	8.97	7.50	6.11	2.12
Year 2	2.05	1.64	1.66	1.30
Year 3	1.94	2.00	1.42	2.13
Year 4	1.77	1.53	1.61	1.64
Year 5	2.25	2.66	1.22	1.59
Years 6 to 10	28.63	29.25	25.62	22.25

The above disclosures are based on information certified by the independent actuary and relied upon by auditors.

viii) Other comprehensive (income) / expenses (Remeasurement)

	For the period ended	For the year ended	For the year ended	For the year ended
	June 30, 2022	March 31, 2022	March 31, 2021	March 31, 2020
Cumulative unrecognized actuarial (gain)/loss opening. B/F	(11.56)	(6.47)	(12.47)	(5.49)
Actuarial (gain)/loss - obligation	0.12	(0.23)	5.95	(7.00)
Actuarial (gain)/loss - plan assets	0.06	0.11	0.05	0.02
Total Actuarial (gain)/loss	1.39	(0.12)	6.00	(6.97)
Cumulative total actuarial (gain)/loss. C/F	(4.64)	(6.59)	(6.47)	(12.47)

Compensated Absences- Unfunded obligation

i. Actuarial Assumptions

	For the period ended	For the year ended	For the year ended	For the year ended
	June 30, 2022	March 31, 2022	March 31, 2021	March 31, 2020
Discount Rate (per annum)	7.75%	7.25%	7.00%	7.00%
Expected return on plan assets	NA	NA	NA	NA
Salary escalation rate*	5.00%	5.00%	5.00%	5.00%

ii. Reconciliation of Obligation

	For the period ended	For the year ended	For the year ended	For the year ended
	June 30, 2022	March 31, 2022	March 31, 2021	March 31, 2020
Present value of obligation at the beginning of the year	12.12	5.64	4.54	5.01
Current Service Cost	1.75	4.67	1.38	1.33
Interest Cost	0.23	0.43	0.32	0.35
Actuarial (gain)/ loss	(0.51)	1.80	(0.60)	(2.19)
Benefits Paid	(0.04)	(0.42)	-	-
Present value of obligation at the end of the year	13.55	12.12	5.64	4.50

v. Net (Asset)/ Liability recognized in Restated consolidated statement of assets and liabilities

	For the period ended June 30, 2022	For the year ended March 31, 2022	For the year ended March 31, 2021	For the year ended March 31, 2020
Present value of obligation at the end of the year	13.55	12.12	5.64	4.50
Fair value of plan assets at the end of the year	-	-	-	-
Net (asset)/ liability recognised in Restated consolidated	13.55	12.12	5.64	4.50
statement of assets and liabilities				

vi) (Income)/ Expense recognized in Restated consolidated statement of profit and loss

	For the period ended June 30, 2022	For the year ended March 31, 2022	For the year ended March 31, 2021	For the year ended March 31, 2020
	, , .			
Current Service Cost	1.75	4.67	1.38	1.37
Interest Cost	0.23	0.43	0.32	0.35
Actuarial (gain)/ loss recognized for the period	(0.51)	1.80	(0.60)	-
(Income)/ Expenses recognized in Restated consolidated statement of profit and loss	1.47	6.90	1.10	1.72

vii) Sensitivity analysis of the defined benefit obligation:

	For the period ended June 30, 2022	For the year ended March 31, 2022	For the year ended March 31, 2021	For the year ended March 31, 2020
Impact of the change in Discount Rate				
Present Value of Obligation at the end of the period	13.55	12.12	5.64	4.50
Impact due to increase of 1%	12.44	11.07	5.09	4.08
Impact due to decrease of 1%	14.83	13.35	6.30	5.00
Impact of the change in salary increase				
Present Value of Obligation at the end of the period	13.55	12.12	5.64	4.50
Impact due to increase of 1%	14.87	13.37	6.31	5.00
Impact due to decrease of 1%	12.41	11.05	5.08	4.07
Impact of the change in Withdrawal Rate				
Present Value of Obligation at the end of the period	13.55	12.12	5.64	4.50
Impact due to increase of 1%	13.86	12.36	5.76	4.58
Impact due to decrease of 1%	13.19	11.84	5.50	4.40

37 Financial risk management objectives and policies

The Group's principal financial liabilities comprise of short tenured borrowings, trade and other payables. Most of these liabilities relate to financing for working capital requirements. The Group has trade and other receivables, loans and advances that arise directly from its operations.

The Group is accordingly exposed to market risk, credit risk and liquidity risk.

The Group's senior management oversees management of these risks. The senior professionals working to manage the financial risks and the appropriate financial risk governance framework for the Group are accountable to the Board of Directors and the Audit Committee. This process provides assurance that the Group's financial risk-taking activities are governed by appropriate policies and procedures and that financial risks are identified, measured and managed in accordance with Group's policies and overall risk appetite.

Market risk

Market risk is the risk that the fair value of future cash flows of a financial instrument will fluctuate because of changes in market prices. Market risk comprises two types of risk: interest rate risk and currency rate risk. Financial instruments affected by market risk include loans and borrowings, deposits and advances.

i) Interest rate risk

Interest rate risk is the risk that the fair value or future cash flows of a financial instrument will fluctuate because of changes in market interest rates. The Group's exposure to the risk of changes in market interest rates relates primarily to the Group's debt obligations with floating interest rates.

The Group has no exposure to financial instruments with an interest rate risk as on March 31, 2022 and March 31, 2021. For the financial years ended March 31, 2020, we have been informed that the Group had exposure to financial instruments with an exposure to an interest rate risk. The management is of the opinion that the impact of the interest rate risk on the financial statements for the years ended March 31, 2020 is not material and hence a sensitivity analysis has not been tabulated.

ii) Foreign currency risk

Foreign currency risk is the risk that the fair value or future cash flows of an exposure will fluctuate because of changes in foreign exchange rates. The Group's exposure to the risk of changes in foreign exchange rates relates primarily to the Group's operating activities (when revenue or expense is denominated in a foreign currency) and the Group's net investments in foreign subsidiaries.

Foreign currency sensitivity

The sensitivity analysis has been based on the composition of the Group's financial assets and liabilities at the end of the respective reporting periods. The period end balances are not necessarily representative of the average debt outstanding during the period.

Particulars	Currency	As at June	30, 2022	As at Mar	ch 31, 2022
		Foreign	INR (Millions)	Foreign	INR (Millions)
		Currency		Currency	
Financial assets					
Trade receivable	EURO	1.16	94.13	1.12	93.70
Trade receivable	GBP	1.02	96.74	0.73	72.17
Trade receivable	JPY	1.02	0.66	1.09	0.67
Trade receivable	USD	4.03	298.34	4.04	304.22
Trade receivable	CHF	-	-	-	-
Advance to suppliers	EURO	0.25	21.68	0.13	11.45
Advance to suppliers	GBP	0.06	6.49	0.03	3.43
Advance to suppliers	JPY	0.08	4.24	0.04	2.24
Advance to suppliers	USD	5.58	424.23	2.95	224.08
Financial Liabilities					
Trade payables	EURO	0.23	21.33	0.34	28.95
Trade payables	GBP	0.39	40.77	0.01	0.79
Trade payables	JPY	35.76	46.01	59.10	36.98
Trade payables	USD	10.47	810.67	10.22	779.57
Trade payables	CHF	-	-	-	-
Net Exposure in financial asset			27.73		(134.33)

Kaynes Technology India Limited (Formerly Kaynes Technology India Private Limited) CIN:U29128KA2008PLC045825 Notes to Restated Consolidated Financial Statements

(All amounts are in INR Millions, unless otherwise stated)

Particulars	Currency	As at March	a 31, 202 1	As at March 31, 2020		
	-	Foreign Currency	INR (Millions)	Foreign	INR(Millions)	
				Currency		
Financial assets						
Trade receivable	EURO	1.14	96.85	0.61	46.76	
Trade receivable	GBP	0.54	53.60	0.36	30.93	
Trade receivable	JPY	-	-	-	-	
Trade receivable	CHF	2.23	162.45	0.19	14.80	
Trade receivable	USD	0.14	10.88	1.50	103.73	
Advance to suppliers	EURO	0.05	4.73	0.64	53.09	
Advance to suppliers	GBP	0.14	14.25	0.09	7.52	
Advance to suppliers	JPY	3.71	2.49	12.91	9.01	
Advance to suppliers	USD	2.08	154.27	1.18	88.82	
				-		
Financial Liabilities				-		
Trade payables	EURO	0.41	36.25	0.29	24.53	
Trade payables	GBP	0.18	17.95	0.10	8.54	
Trade payables	JPY	20.25	13.57	1.57	1.10	
Trade payables	CHF	6.85	507.20	0.00	0.24	
Trade payables	USD	0.00	0.16	5.30	397.98	
Net Exposure in financial asset			(75.60)		(77.71)	

Credit risk

Credit risk is the risk that counterparty will not meet its obligations under a financial instrument or customer contract, leading to a financial loss. The Group is exposed to credit risk from its operating activities (primarily trade receivables) and from its investing activities, deposits with banks and financial institutions, foreign exchange transactions and other financial instruments.

A. Trade Receivables

Customer credit risk is managed by each business unit subject to the Group's established policy, procedures and control relating to customer credit risk management. Credit quality of a customer is assessed based on an extensive credit rating scorecard and individual credit limits are defined in accordance with this assessment. Outstanding customer receivables are regularly monitored.

An impairment analysis is performed at each reporting date on an individual basis for major clients. In addition, a large number of minor receivables are grouped into homogenous groups and assessed for impairment collectively. The calculation is based on exchange losses historical data.

The Group does not hold collateral as security. The Group evaluates the concentration of risk with respect to trade receivables as low, as its customers (which are in the nature of reputed banking and financial institutions) are located in several jurisdictions and industries and operate in largely independent markets.

The Group creates allowance for all unsecured receivables based on lifetime expected credit loss. The management makes estimates of the expected losses on receivables taking into account past history and their assumptions.

Details of allowances for expected credit losses are provided hereunder

Particulars	As at June 30, 2022	As at March 31, 2022	As at March 31, 2021	As at March 31, 2020	
At the beginning of the year	76.71	67.76	41.47	30.14	
Provisions created	0.01	8.95	26.29	11.33	
Closing at the end of the year	76.72	76.71	67.76	41.47	

B. Financial instruments and cash deposits

Credit risk from balances with banks and financial institutions is managed by the treasury department in accordance with the Group's policy. Investments of surplus funds are made only with approved counterparties and within credit limits assigned to each counterparty. Counterparty credit limits are reviewed by the management on an annual basis, and may be updated throughout the year subject to approval of the Group's Finance Committee. The limits are set to minimise the concentration of risks and therefore mitigate financial loss through counterparty's potential failure to make payments.

Liquidity risk

Liquidity risk is the risk that the Group may not be able to meet its present and future cash and collateral obligations without incurring unacceptable losses. The Group's objective is to, at all times maintain optimum levels of liquidity to meet it cash and collateral requirements. The Group closely monitors its liquidity position and deploys a robust cash management system. It maintains adequate sources of financing including loans, debt, and overdraft from both domestic and international banks at an optimised cost.

The table below provides details regarding the undiscounted contractual maturities of significant financial liabilities as of June 30, 2022:

Particulars	Less than	More than	Total
	1 year	1 year	
Interest bearing borrowings	1,538.31	1,863.76	3,402.07
Trade Payables	2,706.89	-	2,706.89
Other financial liabilities	84.54	-	84.54
Lease liabilities	22.45	191.72	214.17
Total	4,352.19	2,055.48	6,407.67

The table below provides details regarding the undiscounted contractual maturities of significant financial liabilities as of March 31, 2022:

Particulars	Less than	More than	Total
	1 year	1 year	
Interest bearing borrowings	1,402.67	292.79	1,695.46
Trade Payables	1,640.56	-	1,640.56
Other financial liabilities	77.29	-	77.29
Lease liabilities	31.96	163.35	195.31
Total	3,152.48	456.14	3,608.62

The table below provides details regarding the undiscounted contractual maturities of significant financial liabilities as of March 31, 2021:

Particulars	Less than	More than	Total
	1 year	1 year	
Interest bearing borrowings	1,223.81	170.86	1,394.67
Trade Payables	954.32	-	954.32
Other financial liabilities	65.90	-	65.90
Lease liabilities	25.43	64.36	89.79
Total	2,269.46	235.22	2,504.68

The table below provides details regarding the undiscounted contractual maturities of significant financial liabilities as of March 31, 2020:

Particulars	Less than 1 year	More than 1 year	Total
Interest bearing borrowings	1,340.31	97.96	1,438.27
Trade Payables	920.81	-	920.81
Other financial liabilities	59.89	-	59.89
Lease liabilities	3.57	90.17	93.74
Total	2,324.57	188.13	2,512.70

38 Capital management

For the purpose of the Group's capital management, capital includes issued equity capital, convertible preference shares, share premium and all other equity reserves attributable to the equity holders. The primary objective of the Group's capital management is to maximise the shareholders value.

The Group manages its capital structure and makes adjustments in light of changes in economic conditions and the requirements of the financial covenants. To maintain or adjust the capital structure, the Group may adjust the dividend payment to shareholders, return capital to shareholders or issue new shares. The Group monitors capital using a gearing ratio, which is net debt divided by total capital. The Group includes within net debt, interest bearing loans and borrowings less cash and cash equivalents.

Particulars	As at June 30, 2022	As at March 31, 2022	As at March 31, 2021	As at March 31, 2020
Gross debt	1,863.76	1,695.46	1,394.67	1,438.27
Less: Cash and Cash equivalents	(23.11)	(68.74)	(30.50)	(7.43)
Net debt	1,840.65	1,626.72	1,364.17	1,430.84
Equity	2,123.43	2,022.06	1,375.78	1,026.98
Total capital	2,123.43	2,022.06	1,375.78	1,026.98
Gearing ratio	86.68%	80.45%	99.16 %	139.33%

39 Financial instruments: Fair values

		As a	t June 30, 20	22		As at M	arch 31, 2022			As	at March 31, 202	1		As at Ma	rch 31, 2020)
Particulars	FVTPL	FVOCI	Amortised cost	Total Carrying amount	FVTPL	FVOCI	Amortised cost	Total Carrying amount		FVOCI	Amortised cost	Total Carrying amount	FVTPL	FVOCI a	mortised co	Total Carrying amount
Financial assets																
At Fair value																
Investments - Equity	-	13.44	-	13.44	-	10.83	-	10.83	-	10.83	-	10.83	-	10.83	-	10.83
Investments - Mutual Funds	4.22	-	-	4.22	4.33	-	-	4.33	6.06	-	-	6.06	5.14	-	-	5.14
At amortised cost:																
a) Trade receivables	-	-	2,321.92	2,321.92	-	-	1,977.26	1,977.26	-	-	1,217.48	1,217.48	-	-	936.49	936.49
b) Cash and cash equivalents	-	-	23.11	23.11	-	-	68.74	68.74	-	-	30.50	30.50	-	-	7.43	7.43
c) Bank balances other than cash and cash equivale	-	-	151.04	151.04	-	-	147.20	147.20	-	-	112.05	112.05	-	-	115.37	115.37
d) Loans and deposits	-	-	86.58	86.58	-	-	75.19	75.19	-	-	49.68	49.68	-	-	77.32	77.32
e) Other financial assets	-	-	37.52	37.52	-	-	38.02	38.02	-	-	15.02	15.02	-	-	19.75	19.75
Total Financial Assets	4.22	13.44	2,620.17	2,637.83	4.33	10.83	2,306.41	2,321.57	6.06	10.83	1,424.73	1,441.62	5.14	10.83	1,156.36	1,172.33
Financial liabilities																
At amortised cost:																
a) Borrowings (Long term)	-	-	325.45	325.45	-	-	292.79	292.79	-	-	170.86	170.86	-	-	97.96	97.96
b) Borrowings (Short term)	-	-	1,538.31	1,538.31	-	-	1,402.67	1,402.67	-	-	1,223.81	1,223.81	-	-	1,340.31	1,340.31
c) Trade payables	-	-	2,706.89	2,706.89	-	-	1,640.56	1,640.56	-	-	954.32	954.32	-	-	920.81	920.81
d) Other Financial Liabilities	-	-	84.54	84.54	-	-	77.29	77.29	-	-	65.90	65.90	-	-	59.89	59.89
e) Lease Liabilities			214.17	214.17			195.31	195.31			89.79	89.79			93.74	93.74
Total Financial Liabilities	-	-	4,869.36	4,869.36	-	-	3,608.62	3,608.62	-	-	2,504.68	2,504.68	-	-	2,512.71	2,512.71

The Group has assessed that trade receivables, cash and cash equivalents, bank balances, other assets, borrowings, trade payables and other liabilities approximate their carrying amounts largely due to the short-term maturities of these instruments.

The fair value of the financial assets and liabilities is included at the amount at which the instrument could be exchanged in a current transaction between willing parties, other than in a forced or liquidation sale.

40 Fair value hierarchy

Level 1 - Quoted prices (unadjusted) in active markets for identical assets or liabilities.

Level 2 - Inputs other than quoted prices included within Level 1 that are observable for the asset or liability, either directly (i.e., as prices) or indirectly (i.e., derived from prices).

Level 3 - Inputs for the assets or liabilities that are not based on observable market data (unobservable inputs).

(All amounts are in INR Millions, unless otherwise stated)

The following table provide	s the fair value measuremen	it hierarchy of the	Company's assets a	and liabilities.

i. Quantitative disclosures fair value measurement hierarchy for assets and liabilities as at June 30, 2022:

			Fair va	alue measurement	
Particulars	Date of valuation	Fair Value as at June 30, 2022	Quoted prices in active markets (Level 1)	Significant observable inputs (Level 2)	Significant unobservable inputs (Level 3)
Financial assets Investments	June 30, 2022	17.66	4.22	-	13.44

i. Quantitative disclosures fair value measurement hierarchy for assets and liabilities as at March 31, 2022:

			Fair v	alue measurement	
Particulars	Date of valuation	Fair Value as at March 31, 2022	Quoted prices in active markets (Level 1)	Significant observable inputs (Level 2)	Significant unobservable inputs (Level 3)
Financial assets Investments	March 31, 2022	15.16	4.33	-	10.83

There are no transfers between levels 1 and 2 during the year.

ii. Quantitative disclosures fair value measurement hierarchy for assets and liabilities as at March 31, 2021:

Particulars	Date of valuation	Fair Value as at March 31, 2021	Quoted prices in active markets (Level 1)	Significant observable inputs (Level 2)	Significant unobservable inputs (Level 3)
Financial assets Investments	March 31, 2021	16.89	6.06	-	10.83

There are no transfers between levels 1 and 2 during the year.

iii. Quantitative disclosures fair value measurement hierarchy for assets and liabilities as at March 31, 2020:

		Fair value measurement				
Particulars	Date of valuation	Fair Value as at March 31, 2020	Quoted prices in active markets (Level 1)	Significant observable inputs (Level 2)	Significant unobservable inputs (Level 3)	
Financial assets Investments	March 31, 2020	15.97	5.14	-	10.83	

There are no transfers between levels 1 and 2 during the year.

41 First-time adoption of Ind AS

The restated consolidated statement of assets and liabilities of the Group as at June 30, 2022 and the restated consolidated statement of profit and loss, the restated consolidated statement to changes in equity and the restated consolidated statement of cash flows for the period ended June 30, 2022 and restated other financial information has been prepared under Indian Accounting Standards (Ind AS') notified under Section 133 of the Act read with the Companies (Indian Accounting Standards) Rules, 2015 as amended by Companies (Indian Accounting Standards) Rules, 2016 and other relevant provisions of the Act, to the extent applicable.

These restated Ind AS financial statements, for the period ended June 30, 2022, are the first financial statements prepared in accordance with Ind AS. For years up to and including the year ended March 31, 2021, the Company prepared its financial statements in accordance with accounting standards notified under section 133 of the Companies Act, 2013, read with paragraph 7 of the Companies (Accounts) Rules, 2014 ("IGAAP" or "Previous GAAP").

A. Exemptions and Exceptions Availed

The accounting policies set out in Note 2 have been applied in preparing the Restated consolidated financial information. Set out below are the applicable Ind AS 101 optional exemptions and mandatory exceptions applied in the transition from previous GAAP to Ind AS.

A.1 Ind AS optional exemptions

A.1.1 Deemed cost for property, plant and equipment and intangible assets

Ind AS 101 permits a first-time adopter to elect to continue with the carrying value for all of its property, plant and equipment as recognised in the financial statement as at the date of transition to Ind AS, measured as per previous GAAP and used that as its deemed cost as at the date of transition after making necessary adjustment for decommissioning liabilities. Accordingly, the Group has elected to measure all of its property, plant and equipment at their previous GAAP carrying value as at transition date April 01, 2018. For the purpose of Restated consolidated financial information for the year ended March 31, 2021 and March 31, 2020 the Group has provided the depreciation based on the estimated useful life of respective years.

The Group has elected to measure intangible assets at the Previous GAAP carrying amount as its deemed cost on the date of transition to Ind AS.

A.1.2 Business Combination

The Company has decided not to avail the optional exception to restate past business combinations as stated in Ind AS 103.

A.1.3 Fair value measurement of financial assets or financial liabilities at initial recognition

Ind AS 101 provides the option to apply the requirements in paragraph B5.1.2A (b) of Ind AS 109 prospectively to transactions entered into on or after the date of transition to Ind AS. The Group elected to apply the Ind AS 109 prospectively to financial assets and financial liabilities after its transition date.

A.1.4 Leases

The Group has adopted Ind AS 116 by applying exemption provided under Ind AS 101. Following approach is followed on transition date when applying Ind AS 116 initially:

i) lease liability is recognised, for leases which were previously classified as operating leases, by measuring the present value of the remaining lease payments, discounted using the incremental borrowing rate at the date of initial application.

ii) a right of use assets is recognised at an amount equal to the lease liability, adjusted by the amount of any prepaid or accrued lease payments relating to that lease recognised in the Statement of assets and liabilities immediately before the date of initial application.

The Group also applied the available practical expedients wherein it:

a) Used a single discount rate to a portfolio of leases with reasonably similar characteristics.

b)Applied the short-term leases exemptions to leases with lease term that ends within 12 months at the date of initial application.

c) Excluded the initial direct costs from the measurement of the right-of-use asset at the date of initial application.

A.2 Ind AS mandatory exceptions

A.2.1 De-recognition of financial assets and liabilities

Ind AS 101 requires a first-time adopter to apply the de-recognition provisions of Ind AS 109 prospectively for transactions occurring on or after the date of transition to Ind AS. The Group has elected to apply the de-recognition provisions of Ind AS 109 prospectively from the date of transition to Ind AS.

A.2.2 Classification and measurement of financial assets

Ind AS 101 requires an entity to assess classification of financial assets on the basis of facts and circumstances existing as at the date of transition. Further, the standard permits measurement of financial assets accounted at amortised cost based on facts and circumstances existing at the date of transition if retrospective application is impracticable. Accordingly, the Group has determined the classification of financial assets based on facts and circumstances that exist on the date of transition. Measurement of financial assets accounted at amortised cost has been done retrospectively except where the same is impracticable.

A.2.3 Estimates

On assessment of the estimates made under the previous GAAP financial statements, the Group has concluded that there is no necessity to revise the estimates under Ind AS, as there is no objective evidence of an error in those estimates. However, estimates that were required under Ind AS but not required under previous GAAP are made by the Group for the relevant reporting dates reflecting conditions existing as at that date. Key estimates considered in preparation of financial statements that were not required under the previous GAAP are listed below:

Fair valuation of financial instruments carried at FVTPL

Determination of the discounted value for financial instruments carried are amortised cost. Impairment of financial assets based on the expected credit loss model.

42 Recent Accounting pronouncements

The Ministry of Corporate Affairs("MCA) notifies new standards or amendment to the existing standards under the Companies (Indian Accounting Standards) Rules as amended from time to time. All the amendments to Schedule III to the Companies Act, 2013 vide notification dated March 24,2021 for the FY commencing on or after April 01, 2021 is considered in preparation of Consolidated financial statements.

43 Additional information as required under schedule III of companies act, 2013 of entities consolidated as subsidiaries

Name of the entity in the Group		s at 80, 2022	-	at 31, 2022		s at 31, 2021		s at 31, 2020
	Net Assets, i.e. minus total lial			Net Assets, i.e. total assets minus total liabilities		Net Assets, i.e. total asset minus total liabilities		
	As % of consolidated net assets	Amount in INR Millions	As % of consolidated net assets	Amount in INR Millions	As % of consolidated net assets	Amount in INR Millions	As % of consolidated net assets	Amount in INR Millions
A.Parent company								
Kaynes Technology India Limited	100.60%	2,153.02	99.54%	2,027.85	100.43%	1,401.58	101.60%	1,048.97
B.Indian Subsidiaries								
Kaynes International Design and Manufacturing Private Limited	3.12%	63.50	3.05%	62.13	2.94%	40.98	0.76%	7.84
Kemsys Technologies Private Limited Kanyes Embedded Systems Private Limited	(4.09%)	(83.33)	(3.37%)	(68.59)	(3.25%)	(45.38)	(2.50%)	(25.84)
Kaynes Electronics Manufacturing Private Limite	0.01%	0.20	-	-	-	-	-	-
C. Foreign Subsidiary								
Kaynes Technology Europe GmbH	1.06%	21.69	1.04%	21.11	1.28%	17.88	1.08%	11.19
D.Consolidated adjustments	(0.70%)	(15.00)	(0.26%)	(5.33)	(1.39%)	(19.42)	(0.94%)	(9.66)
	100.00%	2,140.08	100.00%	2,037.17	100.00%	1,395.63	100.00%	1,032.49

Name of the entity in the Group	For the period ended June 30, 2022		For the year ended March 31, 2022		For the year ended March 31, 2021		For the year ended March 31, 2020	
	Share in Profit	/(Loss)	Share in Profit	(Loss)	Share in Profi	t/(Loss)	Share in Profi	t/(Loss)
	As % of consolidated net assets	Amount in INR Millions	As % of consolidated net assets	Amount in INR Millions	As % of consolidated net assets	Amount in INR Millions	As % of consolidated net assets	Amount in INR Millions
A.Parent company								
Kaynes Technology India Limited	124.64%	125.21	98.34%	409.85	84.86%	82.60	121.26%	113.45
B.Indian Subsidiaries								
Kaynes International Design and Manufacturing								
Private Limited	1.37%	1.38	5.09%	21.20	34.04%	33.14	7.97%	7.45
Kemsys Technologies Private Limited	(14.13%)	(14.20)	(5.71%)	(23.81)	(20.07%)	(19.54)	0.25%	0.23
Kanyes Embedded Systems Private Limited	-	-	-	-	-	-	-	-
Kaynes Electronics Manufacturing Private Limited	-	-	-	-	-	-	-	-
C. Foreign Subsidiary								
Kaynes Technology Europe GmbH	3.67%	3.68	1.72%	7.16	5.20%	5.06	(0.80%)	(0.74)
D.Consolidated adjustments	(15.54%)	(15.61)	0.56%	2.35	(4.04%)	(3.93)	(28.69%)	(26.84)
<i>`</i>	100.00%	100.46	100.00%	416.75	100.00%	97.33	100.00%	93.55

4 Ratios as per Schedule III Requirements				
a) Current Ratio = Current Assets divided by Current Liabilities	As at June 30, 2022 M	As at Iarch 31, 2022 M	As at arch 31, 2021 M	As a arch 31, 202
			-	
Current Assets	6,215.22	4,863.65	3,191.95	2,904.53
Current Liabilities	4,843.26	3,621.39	2,478.40	2,454.35
Ratio	1.28	1.34	1.29	1.18
% Change from previous year	(4.45)	4.28	8.83	(9.22
b) Debt Equity Ratio = Total Debt divided by total equity	As at	As at	As at	As a
	June 30, 2022 M	larch 31, 2022 M	arch 31, 2021 M	arch 31, 202
Total Debt	1,863.76	1,695.46	1,394.67	1,438.27
Total Equity	2,140.08	2,037.17	1,395.63	1,032.47
Less : Non-controlling Interest	(12.86)	(11.32)	(9.05)	(5.49
Less: Non free reserves	(7.18)	(7.67)	(21.48)	(69.40
Equity attributable to the owners of the company	2,120.04	2,018.18	1,365.10	957.5
Ratio	0.88	0.84	1.02	1.50
% Change from previous year	4.64	(17.77)	(31.98)	(18.33
c) Debt Service Coverage Ratio = Earnings available for servicing debt divided by total interest and principal payments	As at June 30, 2022 M	As at Iarch 31, 2022 M	As at arch 31, 2021 M	As a arch 31, 202
Restated profit before tax	134.39	590.27	108.72	112.80
Add: Depreciation	45.70	131.62	100.76	83.79
Add: Finance Cost	72.67	255.87	239.79	236.02
Adjusted Profit	252.76	977.76	449.27	432.61
Interest cost on borrowings	58.57	224.05	220.39	203.15
Principal repayments	42.40	202.21	236.55	228.03
Total of Interest and Principal repayments	100.97	426.26	456.94	431.18
DSCR	2.50	2.29	0.98	1.00
% Change from previous year	9.13	133.30	(2.00)	(17.07
d) Return on Equity Ratio = Profit after Tax divided by Equity	As at June 30, 2022 M	As at larch 31, 2022 M	As at arch 31, 2021 M	As arch 31, 20
	100.46	416.75	97.33	93.5
Restated profit after tax	100.40			
Restated profit after tax Less : Share of Profit /(Loss) of minority interest	(1.54)	(2.27)	(3.56)	1.20
Less : Share of Profit / (Loss) of minority interest	(1.54) 98.92	(2.27) 414.48	(3.56) 93.78	
				94.75
Less : Share of Profit /(Loss) of minority interest Restated Consolidated Net Profit after tax, for the year attributable to equity shareholders	98.92	414.48	93.78	1.20 94.7 5 1,032.47 (5.49

Less: Non-controlling interest Less: Non free reserves Equity attributable to the owners of the company Average Shareholder's equity * Ratio

% Change from previous year

	(12.86)	(11.32)	(9.05)	(5.49)
	(7.18)	(7.67)	(21.48)	(69.40)
	2,120.04	2,018.18	1,365.10	957.58
	2,069.11	1,691.64	1,161.34	901.94
· · · · · · · · · · · · · · · · · · ·	4.78	24.50	8.08	10.51
· · · · · · · · · · · · · · · · · · ·	(80.49)	203.42	(23.14)	(8.35)
-				

e) Trade Receivables Turnover Ratio = Credit Sales divided by average Trade Receivables	
---	--

As at June 30, 2022 M	As at arch 31, 2022	As at March 31, 2021 N	As at /Iarch 31, 2020
1,992.67	7,062.49	4,206.27	3,682.38
2,149.59	1,597.37	1,076.99	1,083.05
0.93	4.42	3.91	3.40
(79.03)	13.20	14.87	14.78
	June 30, 2022 M 1,992.67 2,149.59 0.93	June 30, 2022 March 31, 2022 1,992.67 7,062.49 2,149.59 1,597.37 0.93 4.42	June 30, 2022 March 31, 2022 March 31, 2021 M 1,992.67 7,062.49 4,206.27 2,149.59 1,597.37 1,076.99 0.93 4.42 3.91

Frade Payables Turnover Ratio = Credit Purchases divided by average trade payables	As at June 30, 2022 M	As at arch 31, 2022 M	As at Iarch 31, 2021 M	As at larch 31, 2020
Credit Purchases	2,098.58	5,517.71	3,030.51	2,731.29
Average Trade payables *	2,173.73	1,297.44	937.57	910.07
Ratio	0.97	4.25	3.23	3.00
6 Change from previous year	(77.30)	31.57	7.70	(2.08)

g) Inventory Turnover Ratio = Revenue from operations divided by average Inventory	As at June 30, 2022			As at March 31, 2020
Revenue from Operations Average Inventory *	1,992.67 2,582.41	7,062.49 1,951.22	4,206.27 1,574.88	3,682.38 1,364.46
Ratio	0.77	3.62	2.67	2.70

(78.68)

As at

As at

35.52

As at

As at

June 30, 2022 March 31, 2022 March 31, 2021 March 31, 2020

(1.03)

As at

As at

As at

As at

% Change from previous year

h) Net Capital Turnover ratio= Sales divided by net working capital	As at June 30, 2022	As at March 31, 2022		As at March 31, 2020
Revenue from Operations	1,992.67	7,062.49	4,206.27	3,682.38
Average working capital	1,307.11	977.91	581.87	574.71
Ratio	<u> </u>	7.22	7.23	6.41
% Change from previous year		(0.10)	12.82	23.01

i) Profit Ratio = Restated profit after tax divided by Revenue from Operations

Restated profit after tax	100.46	416.75	97.33	93.55
Revenue from Operations	1,992.67	7,062.49	4,206.27	3,682.38
Ratio	5.04	5.90	2.31	2.54
% change from previous year	(14.56)	155.01	(8.92)	(4.87)

j) Return on Capital Employed= Adjusted EBIT / Total Capital Employed

June 30, 2022 1	March 31, 2022 1		March 31, 2020
134.39	590.27	108.72	112.80
72.67	255.87	239.79	236.02
207.06	846.14	348.51	348.82
1,874.83	1,767.35	1,192.70	980.59
325.45	292.79	170.86	97.96
1,538.31	1,402.67	1,223.81	1,340.31
3,738.59	3,462.81	2,587.37	2,418.86
5.54	24.44	13.47	14.42
(77.33)	81.41	(6.60)	11.41
	June 30, 2022 1 134.39 72.67 207.06 1,874.83 325.45 1,538.31 3,738.59 5.54	June 30, 2022 March 31, 2022 J 134.39 590.27 72.67 255.87 207.06 846.14 1,874.83 1,767.35 325.45 292.79 1,538.31 1,402.67 3,738.59 3,462.81 5.54 24.44	June 30, 2022 March 31, 2022 March 31, 2021 134.39 590.27 108.72 72.67 255.87 239.79 207.06 846.14 348.51 1,874.83 1,767.35 1,192.70 325.45 292.79 170.86 1,538.31 1,402.67 1,223.81 3,738.59 3,462.81 2,587.37 5.54 24.44 13.47

Annexure VII - Statement of Adjustments to the Restated Consolidated Financial Information

(All amounts are in Indian Rupees unless otherwise stated)

45 Reconciliations between previous GAAP and Ind AS

Ind AS 101 requires an entity to reconcile equity, total comprehensive income and cash flows for prior periods. The following tables represent the reconciliations from previous GAAP to Ind AS.

A.1 Reconciliation of total equity between previous GAAP and Ind AS

	Notes to first time adoption	As at March 31, 2021	As at March 31, 2020
Total Equity (shareholders funds) as per previous GAAP		1,411.25	1,043.78
Adjustments:			
Security Deposits		(0.26)	(0.18)
Leases	B.1	(11.20)	(7.34)
Fair valuation of investment in mutual funds		2.32	1.40
Allowance for expected credit loss	B.2	(22.76)	(13.40)
Tax adjustments	B.4	8.20	3.73
Total Adjustments		(23.70)	(15.80)
Total Equity as per Restated Ind AS		1,387.55	1,027.98

A.2 Reconciliation of total comprehensive income between previous GAAP and Ind AS

	Notes to first	For the yea	ar ended	
	time adoption	March 31, 2021	March 31, 2020	
Profit After Tax as per previous GAAP		97.47	112.80	
Adjustments:				
Security Deposits		(0.08)	(0.12)	
Leases	B.1	(3.86)	(4.59)	
Fair valuation of investment in mutual funds		0.92	0.07	
Allowance for expected credit loss	B.2	(9.35)	(6.48)	
Tax adjustments	B.4	4.47	0.68	
Net profit under Ind AS		89.57	102.36	

Total Comprehensive Income for the Year

A.3 Impact of Ind AS adoption on the Restated Summary Statement of Cash Flows

There were no material differences between the restated summary statement of cash flow and cash flow statement under previous GAAP.

B. Notes to First Time Adoption:

B.1 Leases

Under previous GAAP, lessee classified a lease as an operating or a finance lease based on whether or not the lease transferred substantially all risk and rewards incident to the ownership of an asset. Operating lease were expensed in the consolidated statement of profit and loss. Under Ind AS 116, all arrangement that full under the definition of lease except those for which short-term lease exemption or low value exemption is applied, the Group has recognised a right-of-use assets and a lease liability on the lease commencement date. Right-of-use assets is amortised over the lease term on a straight line basis and lease liability is measured at amortised cost at the present value of future lease payments.

B.2 Allowance for expected credit loss

As per Ind AS 109 requirement, expected credit loss impact on Trade receivable has been worked out for the purpose of restated financial statement and shown as adjustments.

B.3 Defined benefit obligation

Both under Indian GAAP and Ind-AS, the Company recognised costs related to its post-employment defined benefit plan on an actuarial basis. Under Indian GAAP, the entire cost, including actuarial gains and losses, are charged to profit or loss. Under Ind-AS, remeasurements [comprising of actuarial gains and losses, the effect of the asset ceiling, excluding amounts included in net interest on the net defined benefit liability and the return on plan assets excluding amounts included in net interest on the net defined benefit liability] are to be recognised immediately in the balance sheet with a corresponding debit or credit to retained earnings through OCI. Whereas, the Company has recognised all the remeasurements to the Statement of profit and loss and decided to follow the same consistently.

B.4 Deferred tax assets (net)

Deferred tax adjustments has been made in accordance with Ind AS, under balancesheet approach for all the items which have differential book base from that of tax base and which temporarily gets reversed due to timing difference including adjustments arising from Ind AS transition.

46 Corporate social responsibility expenses:

Particulars	For the period ended June 30, 2022	For the year ended 31 March, 2022	For the year ended 31 March, 2021	For the year ended 31 March, 2020
Amount required to be spent by the Group during the year	5.41	2.38	3.32	3.04
Amount of expenditure incurred.	-	-	2.92	3.11
Shortfall at the end of the year	5.41	2.38	0.40	-
Total of previous years shortfall.	8.59	2.78	0.40	-

The company's CSR Activities primarily involve promoting education, rendering help at the time of natural calamities and helping under privileged people.

The shortfall has arisen due to the lack of eligible projects due to the impact of the pandemic.

47 Disclosure as required under Micro, Small and Medium Enterprises Development Act, 2006 (the Act):

Particulars	As at	As at	As at	As at
	June 30, 2022	March 31, 2022	March 31, 2021	March 31, 2020
Principal amount due to micro & small enterprises	74.30	45.84	63.41	51.78
Interest due on above	1.30	2.08	2.92	1.12
Interest paid during the period beyond the appointed day	-	-	-	-
Amount of interest due and payable for the period of delay in	-	-	-	-
making payment without adding the interest specified under the				
Act.				
Amount of interest accrued and remaining unpaid at the end of	1.30	2.08	2.92	1.12
the period				
Amount of further interest remaining due and payable even in the	-	-	-	-
succeeding years, until such date when the interest dues as above				
are actually paid to small enterprises for the purpose of				
disallowance as a deductible expenditure under Sec.23 of the Act				

Note: The above information and that given in Note 16(b) 'Trade Payables' regarding Micro and Small Enterprises has been determined on the basis of information available with the Group and has been relied upon by the auditors.

As per our report of even date For K.P. Rao & Co Chartered Accountants Firm Registration Number: 0031355

For and on behalf of the board of directors of Kaynes Technology India Limited (Formerly Kaynes Technology India Private Limited)

Mohan R Lavi Partner Membership No.029340 Place: Bengaluru

Date: September 17, 2022

Ramesh Kunhikannan Managing Director (DIN: 02063167)

Rajesh Sharma Chief Executive Officer

Place: Mysuru Date: September 17, 2022 Jairam P Sampath Whole Time Director & Chief Financial Officer (DIN: 08064368)

N Srividhya Company Secretary Membership No. A26168

OTHER FINANCIAL INFORMATION

The accounting ratios required under Clause 11 of Part A of Schedule VI of the SEBI ICDR Regulations are given below:

	Doutionloss		As at period	/ year ended	
	Particulars	June 30, 2022*	March 31, 2022	March 31, 2021	March 31, 2020
Basic earnin	ngs per share (in ₹)	2.14	9.70	2.28	2.32
Diluted earn	nings per share (in ₹)	2.11	8.93	2.15	2.32
Return on n	net worth (%)	4.67%	20.54%	6.87%	9.90%
Net asset va	alue per share (in ₹)	45.30	43.12	29.57	23.47
EBITDA (in	n ₹ million)	245.66	936.71	408.91	413.33
Not annualise	ed				
lotes					
lotes					
	c EPS =	Restated Consolidated Net I	Profit after tax, for the year	/period attributable to equ	iity shareholders
	c EPS =	Restated Consolidated Net I Weighted average number o			iity shareholders
(i) Basia	c EPS = ted EPS =		f equity shares outstanding Profit after tax for the y	g during the year/ period	<u>.</u>
		Weighted average number of Restated consolidated Net	f equity shares outstanding Profit after tax for the y CCPS) f diluted equity shares and	g during the year/period year / period attributable potential equity shares out	e to equity shareholders
(i) Basia (ii) Dilut		Weighted average number of Restated consolidated Net (considering conversion of Weighted average number of	f equity shares outstanding Profit after tax for the y CCPS) f diluted equity shares and ty shareholders (considerin	g during the year/period wear / period attributable potential equity shares ou ng conversion of CCPS)	to equity shareholders

"Net Worth" is the aggregate value of the paid-up share capital and all reserves created out of the profits, securities premium account and debit or credit balance of profit and loss account, after deducting the aggregate value of the accumulated losses, deferred expenditure and miscellaneous expenditure not written off, as per the restated balance sheet, but does not include reserves created out of revaluation of assets, write-back of depreciation and amalgamation, debenture redemption reserve and foreign currency translation reserve.
 The figures disclosed above are based on the Restated Consolidated Financial Statements of our Company

For details in relation to the reconciliation of return on restated net worth, see "Other Financial Information" on page 351.

(iv) Net Asset Value per share = <u>Restated Net Asset (Net-worth) at the end of the year/period</u> Number of equity shares outstanding (considering conversion of CCPS) at the end of the year/period

(v) EBITDA is calculated as Profit before tax plus depreciation and amortization expense plus finance cost less finance income and other income.

All per share data has been calculated after giving effect to such bonus issue in accordance with principles of Ind AS 33 "Earning per Share". As per the Shareholder's Agreements dated October 22, 2021 and December 24, 2021 the CCPS holder is entitled to anti-dilution rights and accordingly the CCPS holder shall be entitled to 641,490 Equity Shares of the face value of \gtrless 10 each.

In accordance with the SEBI ICDR Regulations, the audited standalone financial statements of our Company as at and for the financial years ended March 31, 2022, March 31, 2021 and March 31, 2020 (collectively, the "Audited Financial Statements") are available at https://kaynestechnology.co.in/investors. Our Company is providing a link to this website solely to comply with the requirements specified in the SEBI ICDR Regulations. The Audited Financial Statements and the reports thereon do not constitute, (i) a part of this Red Herring Prospectus; or (ii) a prospectus, a statement in lieu of a prospectus, an offering circular, an offering memorandum, an advertisement, an offer or a solicitation of any offer or an offer document to purchase or sell any securities under the Companies Act, the SEBI ICDR Regulations, or any other applicable law in India or elsewhere in the world. The Audited Financial Statements and the reports thereon should not be considered as part of information that any investor should consider for subscription to purchase of any securities of our Company, or any entity in which it or its shareholders have significant influence and should not be relied upon or used as a basis for any investment decision. None of our Company or any of its advisors, nor any BRLMs or the Selling Shareholders, nor any of their respective employees, directors, affiliates, agents or representatives accept any liability whatsoever for any loss, direct or indirect, arising from any information presented or contained in the Audited Financial Statements, or the opinions expressed therein.

The following tables set forth certain information relating to key performance indicators of our Company as of the respective dates and for the periods indicated:

Revenue – by product segment

The following revenue by product segments shows the various segments and sources of revenue for our Company. We can also monitor the segmental growth and diversification through this KPI.

			Three months ended June					
	202	20	2	021	2022		30, 2	2022
Services	Amount (₹ million)	Percentag e of Revenue from Operation s (%)	Amount (₹ million)	Percentage of Revenue from Operations (%)	Amount (₹ million)	Percentag e of Revenue from Operatio ns (%)	Amount (₹ million)	Percentage of Revenue from Operations (%)
OEM – Turnkey Solutions – Box Build	942.07	25.58%	1,276.25	30.34%	1,988.21	28.15%	468.68	23.52%
OEM – Turnkey Solutions – Printed Circuit Board Assemblies	2,290.02	62.19%	2,509.07	59.65%	4,436.19	62.81%	1,326.96	66.59%
ODM	76.18	2.07%	184.21	4.38%	278.04	3.94%	98.99	4.97%
Product Engineering and IoT solutions	374.11	10.16%	236.74	5.63%	360.06	5.10%	98.03	4.92%
Total	3,682.38	100.00%	4,206.27	100.00%	7,062.49	100.00%	1,992.67	100.00%

Number of countries and customers

The following demonstrates the number of countries and the active customers our Company caters to. It helps show our Company's breadth of customers and geographies serviced.

Particulars	31-Mar-22	30-Jun-22
No. of countries	21	21
No. of customers	346	229

Key financial performance metric

Particulars	As of and fo	or the year ended March	1 31,	As of and for three months ended June 30,
	2020	2021	2022	2022
		(₹ million, except	percentages)	
Revenue from Operations	3,682.38	4,206.27	7,062.49	1,992.67
Gross Margins ⁽¹⁾	34.37%	31.98%	30.70%	29.48%
EBITDA ⁽²⁾	413.33	408.91	936.71	245.66
EBITDA Margin ⁽³⁾	11.22%	9.72%	13.26%	12.33%
Restated Profit After Tax	93.55	97.33	416.75	100.46
Restated Profit After Tax Margin ⁽⁴⁾	2.54%	2.31%	5.90%	5.04%
Return on Equity ("ROE") ⁽⁵⁾	10.51%	8.08%	24.50%	4.78%*
Return on Capital Employed ("ROCE") ⁽⁶⁾	14.42%	13.47%	24.44%	5.54%*
Net Worth ⁽⁷⁾	957.58	1,365.10	2,018.18	2,120.04
Asset Turnover Ratio ⁽⁸⁾	4.02	3.68	4.79	1.34*
Net Working Capital Days ⁽⁹⁾	121	117	98	122#
Debt to Equity Ratio ⁽¹⁰⁾	1.50	1.02	0.84	0.88

* Not annualized

Annualized

Notes:

(1) Gross margin is calculated as revenue from operations less cost of materials consumed and changes in inventories of finished goods and

traded goods divided by revenue from operations.

- (2) EBITDA is calculated as profit before tax plus depreciation and amortization expense plus finance cost less finance income and other income.
- (3) EBITDA margin is calculated as EBITDA divided by revenue from operations.
- (4) Restated Profit After Tax Margin is calculated as restated profit after tax divided by revenue from operations.
- (5) ROE is calculated as restated profit after tax less share of profit / (loss) of minority interest divided by average Net Worth. Average Net Worth is calculated as average of Net Worth as of the first day of the relevant period and as of the last day of the relevant period.
- (6) ROCE is calculated as EBIT divided by capital employed. EBIT is calculated as restated profit before tax plus finance cost. Total capital employed is calculated as tangible net worth plus non-current borrowings plus current borrowings. Tangible net worth is calculated as total assets less total non-current liabilities (except non-current lease liabilities and deferred tax liabilities), total current liabilities (except current lease liabilities), intangible assets, intangible assets under development, goodwill and right of use asset.
- (7) Net Worth is the aggregate value of the paid-up share capital and all reserves created out of the profits, securities premium account and debit or credit balance of profit and loss account, after deducting the aggregate value of the accumulated losses, deferred expenditure and miscellaneous expenditure not written off, as per the restated balance sheet, but does not include reserves created out of revaluation of assets, write-back of depreciation and amalgamation, debenture redemption reserve and foreign currency translation reserve.
- (8) Asset Turnover Ratio is calculated as revenue from operations divided by gross block of assets.
- (9) Net Working Capital Days is calculated as average inventory days plus average receivable days less average payable days.
- (10) Debt to Equity Ratio is calculated as total debt divided by Net Worth. Total debt is calculated as non-current borrowings plus current borrowings

Revenue – by vertical

The following table helps demonstrate our Company's diversification through the various industry verticals it caters to and helps monitor the growth in each industry vertical as well.

		Fiscal						Three months ended		
	20	2020		2021		2022		June 30, 2022		
Industry	Amount (₹ million)	Percentage of Revenue from Operations (%)								
Automotive	747.41	20.30%	1,003.59	23.86%	2,370.38	33.56%	822.99	41.30%		
Industrial	1,178.06	31.99%	1,393.84	33.14%	2,104.78	29.80%	531.73	26.68%		
Aerospace, Defence, Outer-space and Nuclear	200.02	5.43%	135.53	3.22%	177.71	2.52%	6.78	0.34%		
Medical	229.66	6.24%	462.17	10.99%	711.74	10.08%	110.82	5.56%		
Railways	630.86	17.13%	596.03	14.17%	731.12	10.35%	202.08	10.14%		
IoT / IT and Others	403.13	10.95%	247.33	5.88%	375.38	5.32%	98.84	4.96%		
Consumer	293.24	7.96%	367.78	8.74%	591.38	8.37%	219.44	11.01%		
Total	3,682.38	100.00%	4,206.27	100.00%	7,062.49	100.00%	1,992.67	100.00%		

Revenue contribution – by top customers

The following table helps our Company effectively measure the concentration risk of our top customers. A lower revenue contribution would imply a lower concentration risk:

		Fiscal							Three months ended June	
		2020		2021		2022		30, 2022		
0	Customer	Amount	Percentage of Revenue	Amount	Percentage of Revenue	Amount	Percentage of Revenue	Amount	Percentage of	
		(₹ million)	from Operations (%)	(₹ million)	from Operations (%)	(₹ million)	from Operations (%)	(₹ million)	Revenue from Operations (%)	
Г	Cop 10	1,974.20	53.61%	1,936.20	46.03%	3,603.07	51.02%	1,251.52	62.81%	

Revenue – Exports

The following table shows the number of countries where our Company is supplying its products and we are also providing a % of exports as total revenue to show our Company's growth outside India:

	As of / f	Three months		
Particulars	2020	2021	2022	ended June 30, 2022
No. of Countries Products Exported	17	18	20	20
Export Revenue from Operations (₹ million)	755.24	1,078.48	1,411.77	252.59
Percentage of Total Revenue from Operations (%)	20.51%	25.64%	19.99%	12.68%

The following tables set forth additional annual operational key performance indicators:

Customers

The following gives the number of customers by industry vertical to show the customer concentration:

Industry Vertical*		f customers 1 2022)	Number of customers (For 3 months ended June 30,2022)		
	Domestic	International	Domestic	International	
Automotive	67	5	45	2	
Industrial	179	29	105	21	
Aerospace, Defence and Nuclear	23	2	10	2	
Medical	23	6	15	5	
Railways	10	5	13	1	
IoT / IT and Others	16	7	6	5	
Consumer	6	1	6	0	

* There may be some customers who are catered in multiple industry verticals.

Suppliers

The number of suppliers our Company sources its raw materials from and a higher number and lower % demonstrates a lower supplier concentration

Suppliers	Fiscal 2022	For 3 months ended June 30,2022
No. of suppliers	1,380	871
Top 10 Supplier concentration	36.74%	42.24%

Inventory and Working Capital

Inventory days is measures how long a product is in storage before being sold. Accordingly, higher the inventory days the higher will be the cash requirement of our Company. Similarly, working capital days shows in how many days can our Company convert is working capital (inventory + receivables – payables) into cash. Accordingly, higher the working capital days the higher is the cash requirement of our Company to run its business:

Parameter	Fiscal 2022	For 3 months ended June 30,2022
Inventory Turnover Ratio ¹	3.62	0.77
Inventory Turnover Ratio ¹ (Annualised)		3.10
Net Working Capital Days ²	98	489
Net Working Capital Days ² (Annualised)		122

¹ Calculated as revenue from operations divided by average inventory.

²Calculated as average inventory days plus average receivable days less average payable days.

RELATED PARTY TRANSACTIONS

For further details of the related party transactions, as per the requirements under applicable Indian Accounting Standards i.e. Ind AS 24 '*Related Party Transactions*' for the three months ended June 30, 2022 and the years ended March 31, 2022, March 31, 2021, and March 31, 2020 as reported in the Restated Consolidated Financial Statements, see "*Financial Statements – Annexure VI- Note 30- Related Party Disclosures*" on page 326.

MANAGEMENT'S DISCUSSION AND ANALYSIS OF FINANCIAL CONDITION AND RESULTS OF OPERATIONS

The following discussion of our financial condition and results of operations should be read in conjunction with our Financial Statements on page 280. Unless otherwise indicated or the context otherwise requires, the financial information for Fiscals 2020, 2021 and 2022 and the three months ended June 30, 2022 included herein is derived from the Restated Consolidated Financial Statements, included in this Red Herring Prospectus, which have been derived from our audited financial statements and restated in accordance with the SEBI ICDR Regulations and the Guidance Note on Reports in Company Prospectuses (Revised 2019) issued by the ICAI, as amended from time to time, which differ in certain material respects from IFRS, U.S. GAAP and GAAP in other countries. For further information, see "Financial Statements" on page 280.

Unless otherwise indicated or the context otherwise requires, in this section, references to "the Company" or "our Company" are to Kaynes Technology India Limited on a standalone basis, and references to "the Group", "we", "us", "our", are to Kaynes Technology India Limited on a consolidated basis.

Unless otherwise indicated, industry and market data used in this section has been derived from industry publications, in particular, the report titled "Assessment of Electronics System Design & Manufacturing, Skill Development (ESDM) In India" dated October 21, 2022 (the "F&S Report"), prepared and issued by Frost & Sullivan (India) Private Limited appointed on November 16, 2021, and exclusively commissioned by and paid for by us in connection with the Offer. A copy of the F&S Report is available on the website of our Company at https://kaynestechnology.co.in/investors. There are no parts, data or information (which may be relevant for the proposed issue), that has been left out or changed in any manner. Unless otherwise indicated, financial, operational, industry and other related information derived from the F&S Report and included herein with respect to any particular year refers to such information for the relevant calendar year. For more information, see "Risk Factors – Industry information included in this Red Herring Prospectus has been derived from an industry report prepared by Frost & Sullivan (India) Private Limited exclusively commissioned and paid for by us for such purpose." on page 55. Also see, "Certain Conventions, Presentation of Financial, Industry and Market Data and Currency of Presentation – Industry and Market Data" on page 16.

OVERVIEW

We are an end-to-end and IoT solutions enabled integrated electronics manufacturing player, having capabilities across the entire spectrum of electronics system design and manufacturing ("**ESDM**") services. We have experience in providing conceptual design, process engineering, integrated manufacturing and life-cycle support for major players in the automotive, industrial, aerospace and defence, outer-space, nuclear, medical, railways, Internet of Things ("**IoT**"), Information Technology ("**IT**") and other segments.

Our business is classified based on the stage of services that we provide to our customers. We classify our operations under the following business verticals:

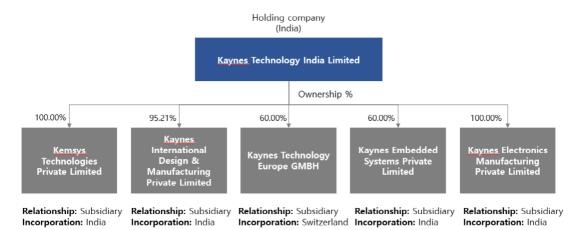
OEM – Turnkey Solutions – Box Build ("OEM – Box Build"): We undertake "Build To Print" or "Build to Specifications" of complex box builds, sub-systems and products across various industry verticals.

OEM – Turnkey Solutions – Printed Circuit Board Assemblies ("PCBAs") ("OEM – Turnkey Solutions"): We undertake turnkey electronics manufacturing services of PCBAs, cable harness, magnetics and plastics ranging from prototyping to product realization including mass manufacturing.

ODM: We offer ODM services in smart metering technology, smart street lighting, brush less DC ("**BLDC**") technology, inverter technology, gallium nitride based charging technology and providing IoT solutions for making smart consumer appliances or devices IoT connected.

Product Engineering and IoT Solutions: We offer conceptual design and product engineering services in industrial and consumer segments. Our services include PCB cladding or electrical schematics to embedded design and submitting proof of concept to prototyping. We also offer connected product engineering and solutions. We have a portfolio of hardware, software accelerators and proprietary sensors along with cloud platform based service and solution offerings in asset tracking, remote device management and smart product development. Our digital engineering offerings leverage latest technologies including IoT, big data, machine learning, cloud and media to improve customers' efficiency. We also provide end-to-end IoT and cloud enablement solutions and offer IoT data and analytics platform and vertical IoT solutions.

Our Organisational Structure:



The below table shows details of operations of our Subsidiaries and the revenue from operations generated by such Subsidiaries for the periods indicated:

Name of the	Operations	Rev	enue from op	erations (₹ mi	llion)
Subsidiary		Fiscal 2020	Fiscal 2021	Fiscal 2022	For the three months ended June 30, 2022
Kemsys Technologies Private Limited	It provides IOT solutions such as sensors and IO, edge processing, connectivity and monitoring solutions through device engineering, digital engineering, manufacturing and firmware engineering.	68.53	43.43	48.23	6.10
Kaynes International Design & Manufacturing Private Limited	It is involved in end-to-end procurement, assembly, manufacturing and testing of HVAC controllers.	112.66	317.63	334.98	69.57
Kaynes Technology Europe GMBH	It is engaged in consultancy and sales of manufacturing services and related technical services for the electronic manufacturing services industry.	8.98	16.01	15.37	3.97
Kaynes Embedded Systems Private Limited	Currently there are no business operations. However, it was incorporated for dealing in embedded computer software technology allied equipment including for computer aided design, manufacturing and telecommunications and to install or hire computer and allied equipment and to run and conduct bureau of computer service and in particular develop, design, programme, conduct feasibility studies and act as advisors in matters relating to	-	-	-	-

	management, marketing, and manufacturing				
Kaynes Electronics Manufacturing Private Limited	Our Company intends to set up a new facility at Chamarajanagar, Karnataka under this Subsidiary as disclosed in the section <i>"Objects of the Offer"</i> .	-	-	-	-

The table below shows our revenue from operations across various service segments for the periods indicated:

Services				Three months	ended June			
	20	020	20	21	20)22	30, 2022	
	Amount (₹ million)	Percentage of Revenue from	Amount (₹ million)	Percentage of Revenue from	Amount (₹ million)	Percentage of Revenue from	Amount (₹ million)	Percentage of Revenue from
		Operations (%)		Operations (%)		Operations (%)		Operations (%)
OEM – Turnkey Solutions – Box Build	942.07	25.58%	1,276.25	30.34%	1,988.21	28.15%	468.68	23.52%
OEM – Turnkey Solutions – Printed Circuit Board Assemblies	2,290.02	62.19%	2,509.07	59.65%	4,436.19	62.81%	1,326.96	66.59%
ODM	76.18	2.07%	184.21	4.38%	278.04	3.94%	98.99	4.97%
Product Engineering and IoT solutions	374.11	10.16%	236.74	5.63%	360.06	5.10%	98.03	4.92%
Total	3,682.38	100.00%	4,206.27	100.00%	7,062.49	100.00%	1,992.67	100.00%

We operate eight strategically located manufacturing facilities across India in the states of Karnataka, Haryana, Himachal Pradesh, Tamil Nadu, and Uttarakhand. Our facilities are located in proximity to our customers, allowing us to service their requirements efficiently and cost-effectively. Certain of our manufacturing facilities are approved under the Electronics Hardware Technology Park Scheme of Software Technology Park of India, Bengaluru and 100% Export Oriented Unit Scheme of Madras Export Processing Zone, Chennai, Tamilnadu that offer incentives similar to a special economic zone. As of June 30, 2022, we had a combined capacity to assemble over 1,500 million (on an annualized basis) components for the period and have an exclusive line for 'Green Manufacturing' that is compliant with Directive 2002/95/EC Restriction of Hazardous Substances ("**RoHS**"). As of June 30, 2022, our manufacturing infrastructure also includes one design facility and two service centres.

We lay significant emphasis on research and development. This has enabled us to address our consumers' diverse needs, enhance existing products with emerging technologies, introduce new and innovative products in the market, enhance existing products with emerging technologies, and optimize costs across our products through value analysis and value engineering. We have a dedicated research and development facility located within our facility at Mysuru, Karnataka – Unit - I. Our research and development efforts are focused on development of new products and improvement of the quality of our existing products; and driving the design and engineering capabilities and original design manufacturing capabilities. As of June 30, 2022, our research and development team comprised 19 employees, including engineers, designers and other workers.

Over the years, we have focused on creating robust manufacturing systems and processes that comply with health and safety, as well as environmental and social and governance requirements. Our operations comply with global standards and our facilities have 10 global accreditations, making us the most certified ESDM company in India (*Source: F&S Report*). We are an ISO 9001/14001/45001 BVCI certified company. Our facilities are approved by global product certification agencies including Underwriters Laboratories, Canadian Standards Association and TUV Rhineland. In addition, we have separate vertical specific certifications including EN/AS 9100 for defence and aerospace products, International Railway Industry Standard ("**IRIS**") (ISO/TS 22613) for railway signalling, IATF 16949 for automotive, and ISO:13485 for medical systems. We are the first company in the ESDM industry to be National Aerospace and Defense

Contractors Accreditation Program ("NADCAP") accredited for aerospace products and are among the few Indian companies to maintain this accreditation (*Source: F&S Report*).

We have long-term relationships with a large customer base diversified across verticals and geographies. In the three months ended June 30, 2022, we served 229 customers in 21 countries globally and multiple industry verticals such as automotive, aerospace and defence, industrial, railways, medical and IT / ITES. Of the customers contributing 80.00% of our revenue from operations in the three months ended June 30, 2022, 37.50% of our customers (by value) have been associated with us for over seven years and accounted for 31.45%, 33.95%, 30.17% and 27.66%, respectively, of our revenue from operations in Fiscal 2020, 2021 and 2022, and the three months ended June 30, 2022. We collaborate with our customers through the entire product life-cycle and after-sales and end-of-life services including assisting with concept creation, product development, prototyping, testing and mass manufacturing. This results in customers shortening their product development and time-to-market cycles. We are well positioned to increase the number of different products that we manufacture for them, increase the volume of our shipments to them of each particular product and expand our coverage to other areas where they require similar solutions.

We are led by experienced Promoters with significant experience in the ESDM industry. Our Promoter and Managing Director, Ramesh Kunhikannan, started Kaynes Technology as a sole proprietorship in 1989. Ramesh Kunhikannan is a technocrat and has over 33 years of experience in the electronic manufacturing services industry. Savitha Ramesh, our Promoter and Whole-time Director has been associated with our Company since 1996 and is responsible for the overall implementation of process and control across our operations. Under their leadership we have been able to expand our operations and have established a significant presence in India. We also have a qualified and experienced Key Managerial Personnel that has demonstrated its ability to anticipate and capitalize on changing market trends, manage and grow our operations and leverage and deepen customer relationships.

The following table sets forth certain information relating to certain key financial performance metrics as of the dates and for the periods indicated:

Particulars	As of a	nd for the year ended M	arch 31,	As of and for the three months ended June 30,
	2020	2021	2022	2022
	(₹1	million, except percenta	ges)	
Revenue from Operations	3,682.38	4,206.27	7,062.49	1,992.67
Gross Margins ⁽¹⁾	34.37%	31.98%	30.70%	29.48%
EBITDA ⁽²⁾	413.33	408.91	936.71	245.66
EBITDA Margin ⁽³⁾	11.22%	9.72%	13.26%	12.33%
Restated Profit After Tax	93.55	97.33	416.75	100.46
Restated Profit After Tax Margin ⁽⁴⁾	2.54%	2.31%	5.90%	5.04%
Return on Equity (" ROE ") ⁽⁵⁾	10.51%	8.08%	24.50%	4.78%*
Return on Capital Employed (" ROCE ") ⁽⁶⁾	14.42%	13.47%	24.44%	5.54%*
Net Worth ⁽⁷⁾	957.58	1,365.10	2,018.18	2,120.03
Asset Turnover Ratio ⁽⁸⁾	4.02	3.68	4.79	1.34*
Net Working Capital Days ⁽⁹⁾	121	117	98	122#
Debt to Equity Ratio ⁽¹⁰⁾	1.50	1.02	0.84	0.88
Inventory Turnover Ratio ⁽¹¹⁾	2.70	2.67	3.62	3.10

Notes:

⁶ Not annualized

Annualised

(1) Gross margin is calculated as revenue from operations less cost of materials consumed and changes in inventories of finished goods and traded goods divided by revenue from operations.

(2) EBITDA is calculated as profit before tax plus depreciation and amortization expense plus finance cost less finance income and other income.
 (3) EBITDA margin is calculated as EBITDA divided by revenue from operations.

(4) Restated Profit After Tax Margin is calculated as restated profit after tax divided by revenue from operations.

(5) ROE is calculated as restated profit after tax less share of profit / (loss) of minority interest divided by average Net Worth. Average Net Worth is calculated as average of Net Worth as of the first day of the relevant period and as of the last day of the relevant period.

⁽⁶⁾ ROCE is calculated as EBIT divided by capital employed. EBIT is calculated as restated profit before tax plus finance cost. Total capital employed is calculated as tangible net worth plus non-current borrowings plus current borrowings. Tangible net worth is calculated as total assets less total non-current liabilities (except non-current lease liabilities and deferred tax liabilities), total current liabilities (except current lease liabilities), intangible assets, intangible assets under development, goodwill and right of use asset.

(7) Net Worth is the aggregate value of the paid-up share capital and all reserves created out of the profits, securities premium account and debit or credit balance of profit and loss account, after deducting the aggregate value of the accumulated losses, deferred expenditure and miscellaneous expenditure not written off, as per the restated balance sheet, but does not include reserves created out of revaluation of assets, write-back of depreciation and amalgamation, debenture redemption reserve and foreign currency translation reserve.

- ⁽⁸⁾ Asset Turnover Ratio is calculated as revenue from operations divided by gross block of assets.
- ⁽⁹⁾ Net Working Capital Days is calculated as average inventory days plus average receivable days less average payable days.
- (10) Debt to Equity Ratio is calculated as total debt divided by Net Worth. Total debt is calculated as non-current borrowings plus current borrowings.

⁽¹¹⁾ Inventory Turnover Ratio is calculated as revenue from operations divided by average inventory.

SIGNIFICANT FACTORS AFFECTING OUR RESULTS OF OPERATIONS AND FINANCIAL CONDITION

We believe that the below mentioned factors have significantly affected our results of operations, costs and financial conditions during the periods under review, and may continue to affect our results of operations and financial condition in the prospective future:

Revenue from key customers

We depend on certain key customers for a substantial portion of our revenues. Our customers typically have specific requirements and accordingly, maintaining close relationships with our key customers is critical part of our business strategy and to the ongoing growth of our operations.

The demand for our products and services from our customers has a significant impact on our results of operations and financial condition. In the event that we lose one or more of our key customers or if the amount of business we receive from them is reduced for any reason, our cash flows and results of operations may be affected. Our arrangements with our customers include terms relating to product specifications, delivery schedule, and warranties and pricing policy and also require us to meet certain standards and performance obligations. Our key customers also provide us with annual operating plan and enter into scheduling agreements only for the purposes of providing non-binding information for production and manufacturing planning. Based on these arrangements, our customers provide us with purchase orders which typically include precise terms for lead time for delivery of products, delivery schedule in terms of quantities for certain months. Our failure to meet such specifications could result in a reduction of business from them, termination of contracts or additional costs and penalties, all of which may adversely impact our results of operations and financial condition.

Of the customers contributing 80.00% of our revenue from operations in the three months ended June 30, 2022, 37.50% of our customers (by value) have been associated with us for over seven years and accounted for 31.45%, 33.95%, 30.17% and 27.66%, respectively, of our revenue from operations in Fiscal 2020,2021 and 2022 and in the three months ended June 30, 2022. Although we have long standing relationships with several customers and in several instances, we engage closely with our customers from concept to delivery. It is difficult for us to predict with certainty when our customers will decide to increase or decrease inventory levels or levels of production, which strategic direction they will pursue, or whether future orders will be consistent with historical orders. Any increases or decreases in the orders and activity by our customers, in turn, are likely to have an effect on our revenues and our results of operations.

Availability and cost of raw materials

Majority of our raw materials and components are imported and are accordingly impacted by any change in global price indices leading to significant impact on the prices of raw materials purchased by us. Our operations and performance are directly related to and affected by the cost of various inputs including semi-conductors, metals such as copper, aluminium, steel, plastics and other commodities. Additionally, the prices of raw material and components also affected severely on account of global sea and air freight indices. Further, raw material prices can be volatile due to a number of factors beyond our control, including global demand and supply, general economic and political conditions, transportation and labour costs, labour unrest, natural disasters, competition, import duties, fuel prices, power tariffs and currency exchange rates, and there are uncertainties inherent in estimating such variables, regardless of the methodologies and assumptions that we may use. This volatility in commodity prices can significantly affect our raw material costs. This issue is addressed by entering into long term contracts with our suppliers and also enter into agreement with our customers for the price adjustments towards the uncertainties of raw material procurement prices. Our cost of materials consumed constituted a significant component of our expenditure and in Fiscal 2020, 2021 and 2022 and in the three months ended June 30, 2022, was, ₹ 2,603.38 million, ₹ 2,822.99 million, ₹ 4,931.07 million and ₹ 1,585.27 million, respectively, and constituted 72.54%, 68.22%, 75.71% and 84.98%, respectively, of our total expenses. Our financial condition and results of operations are significantly impacted by the availability and costs of raw materials read with aforementioned factors even though we adopt the risk mitigation strategies to protect our margins.

Ability to maintain and grow demand for our products

Changes in inventory and production levels of our key customers could lead to changes in demand for our products over time, which can have a significant impact on our revenue growth. The loss of key customers has the potential to adversely impact our financial position. The level of growth in demand for our product depends on our ability to convert existing and

new customers through bringing new opportunities of customer value creation, focus on product quality relative to other competitors in the market. Our ability to drive value to our customers relative to competition is also key in helping us improve pricing and realisations over time.

We face competition from both international and local players in respective geographies, product segments or sub-segments in which we operate. Our sales to our customers also depend largely on the number and type of products that we supply to them and our ability to increase the wallet share of our customers. While our customers may implement various cost-cutting strategies, which include restructuring of operations, relocation of production/procurement to low-cost regions and vendor rationalisation, we believe that the criticality of the products we manufacture, our customer relationships, lack of alternate vendors, high switching costs, our ability to maintain high quality and delivery commitments and ability to produce a diverse range of products will allow us meet these business challenges.

Foreign currency fluctuation

Products manufactured by that were sold domestically accounted for 79.49%, 74.36%, 80.01% and 87.32% of our revenue from operations in Fiscal 2020, 2021 and 2022 and in the three months June 30, 2022, respectively. Our export proceeds were denominated in GBP, EURO and U.S. Dollars for sales in the other jurisdictions where we sell our products. Further, we source our raw materials from multiple countries number including Singapore, Hong Kong, USA and China. The cost of our imported raw materials is also affected by fluctuations in the rate of exchange of the currency in which we purchase these raw materials (including USD) and the Rupee. Foreign exchange gain (net) during in Fiscal 2020, 2021 and 2022 and in the three months ended June 30, 2022 amounted was nil, ₹ 13.64 million, ₹ 28.15 million and nil represented nil, 0.32%, 0.40% and nil of our revenue from operations, respectively. We are exposed to exchange rate risk primarily due to payables in respect of our imported raw material and from receivables in respect of our exports, which are mainly denominated in foreign currencies. Any fluctuation in the value of the Indian Rupee against such currencies may inimically affect our results of operations. Any gains or losses arising on account of differences in foreign exchange rates on settlement and translation of monetary assets and liabilities are recognized in the statement of profit and loss.

Seasonality

A few customer businesses in our industrial vertical are subject to seasonality. Our sales to customers in this vertical are generally highest in the fourth quarter. Certain of our products used in fans such as BLDC motor controllers and switch gear electronics are typically sold in the peak summer months in India which is quarter of the Fiscal and which maps with the fourth quarter manufacturing of previous year. While certain end-use industry verticals we serve witness seasonality which in turn impacts our sales, however, no fixed trend of seasonality is ascertainable for our operations on an overall basis.

General global and Indian economic conditions

Our results of operations are dependent on the overall economic conditions in the markets in which we operate, including India, Europe and North America. We derive a significant portion our revenues from OEM – Turnkey Solutions and OEM – Box Build Solutions catering to the automotive, industrial, aerospace and defence, outer-space, nuclear, medical, railways, IoT and IT sectors. The level of demand for ESDM services depends primarily on conditions in these sectors in our target markets, which, in turn, depend to a large extent on general economic conditions in these markets. Stronger economic indicators tend to correlate with higher demand for products in the sectors where we are present, while weaker economic indicators tend to correlate with lower demand for such products. The cyclical nature of general economic conditions means that our results of operations can fluctuate substantially from time to time. We expect that these economic factors and conditions, particularly changes in consumer confidence, employment levels, fuel prices, urbanisation, changes in consumer preferences, government policies and interest rates, will continue to be the most important factors affecting our results of operations.

Impact of COVID-19 pandemic

The COVID-19 pandemic and the preventative or protective actions that governments around the world have taken to counter the effects of the pandemic have resulted in an extended period of business disruption and a decrease in economic activity in several countries, including in India. In order to contain the spread of the COVID-19 pandemic, the Government of India along with State Governments declared a lockdown of the country in March 2020, including severe travel and transport restriction and a directive to all citizens to shelter in place. The lockdown has since been extended several times with gradual relaxations of the restrictions conducted through phases. As a result, the current COVID-19 pandemic has adversely affected workforces, consumer sentiment, economies and financial markets around the world and has led to uncertainty in the global economy and significant volatility in global financial markets.

Our business operations suffered certain temporarily disruptions due to COVID-19 related lockdowns. Due to COVID-19 restrictions, all of our manufacturing facilities were closed from March 23, 2020 to April 18, 2020, following which we continued to operate at less than our 50% of our capacity and majority of the employees were diverted for the manufacturing of ventilators pursuant to a significant order received by the Government of India by a certain customer. Post-COVID-19 easing of restrictions, labour were not available due to the absence of public transportation and the travel restrictions, had slow down our operations, however, gradually labour availability was normalised. For further information, see "*Risk Factors –The current and continuing impact of the COVID-19 pandemic on our business and operations, including its impact on the ability or desire of customers to outsource manufacturing of their products, may have an adverse effect on our business, results of operations, financial condition and cash flows" on page 64.*

While it remains possible that sustained or deepened impact on consumer demand resulting from COVID-19 or the related economic recession could negatively impact our performance, we believe that we were well positioned to overcome the adverse impact of pandemic. Events beyond our control may unfold in the future, which makes it difficult for us to predict the extent to which the COVID-19 pandemic will impact our Company's operations and results. We continue to closely monitor the effect that COVID-19 may have on our business and results of operations.

PRESENTATION OF FINANCIAL INFORMATION

Our Restated Consolidated Financial Statements have been compiled from our audited consolidated financial statements as at and for the years ended March 31, 2020, 2021 and 2022, and the three months ended June 30, 2022, prepared in accordance with the Indian Accounting Standards (Ind AS) prescribed under Section 133 of the Companies Act, 2013, read with Companies (Indian Accounting Standards) Rules, 2015 (as amended) and other relevant provisions of the Act.

NON-GAAP MEASURES

Earnings before Interest, Taxes, Depreciation and Amortization Expenses ("EBITDA")/EBITDA Margin

EBITDA presented in this Red Herring Prospectus is a supplemental measure of our performance and liquidity that is not required by, or presented in accordance with, Ind AS, Indian GAAP, IFRS or US GAAP. Further, EBITDA is not a measurement of our financial performance or liquidity under Ind AS, Indian GAAP, IFRS or US GAAP and should not be considered in isolation or construed as an alternative to cash flows, profit/ (loss) for the years/ period or any other measure of financial performance or as an indicator of our operating performance, liquidity, profitability or cash flows generated by operating, investing or financing activities derived in accordance with Ind AS, Indian GAAP, IFRS or US GAAP. In addition, EBITDA is not a standardised term; hence a direct comparison of EBITDA between companies may not be possible. Other companies may calculate EBITDA differently from us, limiting its usefulness as a comparative measure. Although EBITDA is not a measure of performance calculated in accordance with applicable accounting standards, our Company's management believes that it is useful to an investor in evaluating us because it is a widely used measure to evaluate a company's operating performance.

Reconciliation of EBITDA and EBITDA Margin to Profit Before Tax

The table below reconciles profit before tax to EBITDA. EBITDA is calculated as profit/loss for the year/ period, plus finance costs, depreciation and amortization expenses, less other income and less finance income, while EBITDA Margin is the percentage of EBITDA divided by revenue from operations

Particulars		Fiscal		Three
	2020	2021	2022	months
				ended June
				30, 2022
		(₹ milli	ion)	
Profit before tax	112.80	108.72	590.27	134.39
Adjustments:				
Add: Finance Costs	236.02	239.79	255.87	72.67
Add: Depreciation and Amortization expense	83.79	100.76	131.62	45.70
Less: Other Income	7.31	29.74	28.62	0.11
Less: Finance Income	11.97	10.62	12.43	6.99
Earnings before interest, taxes, depreciation and amortization	413.33	408.91	936.71	245.66
expenses (EBITDA) (A)				
Revenue from Operations (B)	3,682.38	4,206.27	7,062.49	1,992.67
EBITDA Margin (EBITDA as a percentage of revenue from	11.22%	9.72%	13.26%	12.33%
operations) (A/B)				

PRINCIPAL COMPONENTS OF INCOME AND EXPENDITURE

Income

Our total income comprise (i) revenue from operations; (ii) finance income; and (iii) other income.

Revenue from Operations

Revenue from operations comprise (i) sale of goods (net); and (ii) sale of services (net).

Finance Income

Finance income comprise of interest income, mainly (i) interest received on deposits with banks; and (ii) interest received on advances with others and security deposits.

Other Income

Other income includes (i) profit on sale of investment; (ii) profit on sale of property, plant and equipment (net); (iii) liabilities no longer required, written back; (iv) provision of diminution of value of investments; (v) export incentives; (vi) rent received; (vii) government grants; (viii) other non-operating income; and (ix) exchange differences (net)

Expenses

Our expenses comprise (i) cost of materials consumed; (ii) changes in inventories of finished goods and traded goods; (iii) employee benefits expenses; (iv) depreciation and amortization expense; (v) finance cost; and (vi) other expenses.

Costs of Materials Consumed

Cost of material consumed consists of inventory at the beginning of the year, add purchases, less inventory at the end of the year and research and development expenses.

Changes in Inventories of Finished Goods and Traded Goods

Changes in inventories of finished goods and traded goods consists of (i) inventories at the end of the year (finished goods) and inventories at the end of the year (work-in-progress).

Employee Benefits Expense

Employee benefits expense primarily comprises (i) salaries and incentive; (ii) contribution to provident funds; (iii) gratuity contribution scheme; and (iv) staff welfare expenses, less capitalized.

As of June 30, 2022, we had 1,651 full-time employees. We believe that an equity component in compensation aligns objectives of an individual with those of the organization. Our Company has adopted the Kaynes ESOP 2022 to attract new employees to our Company and retain our existing employees in the Company.

Depreciation and Amortization Expense

Depreciation and amortisation expenses comprise (i) depreciation on property, plant and equipment; (ii) amortization of intangible assets; (iii) impairment of intangible assets; and (iv) depreciation of right to use assets.

Finance Costs

Finance cost refers to (i) interest on borrowings; (ii) interest to vendors; (iii) intereston others; (iv) other borrowing costs; and (v) interest on lease liabilities.

Other Expenses

Other expenses comprises: (i) consumption of stores and spares incurred towards machine maintenance and production; (ii) contract labour incurred towards production and other support services like canteen and house keeping; (iii) freight and

forwarding charges incurred towards transport of our finished and traded goods; (iv) insurance incurred towards fixed assets, marine, stocks and vehicles; (v) legal and professional fees incurred towards audit fees and consulting services; (vi) power and fuel incurred towards plant operations and general lighting; (vii) research and development expenses incurred towards new product development; (viii) provision for doubtful advances to others; (ix) rent incurred towards office rent, plant rent and staff accomodation; (x) repairs and maintenance (others) incurred towards vehicle, furniture and fixtures and other office equipments; (xi) CSR expenditure; (xii) travelling and conveyance, incurred towards business travel and vehicle fuel; (xiii) business promotion, incurred towards advertisment, stalls in product exhibitions; (xiv) commission expenses, incurred towards affiliates in international markets; (xv) bank charges, incurred towards export and import remitances and other transaction charges; and (xvi) security maintenance incurred towards outsourced security services.

SIGNIFICANT ACCOUNTING POLICIES

Current versus non-current classification

The Company presents assets and liabilities in the standalone balance sheet based on current/ non-current classification. An asset is treated as current when it is:

- Expected to be realised or intended to be sold or consumed in normal operating cycle,
- Held primarily for the purpose of trading,
- Expected to be realised within twelve months after the reporting period, or
- Cash or cash equivalent unless restricted from being exchanged or used to settle a liability for at least twelve months after the reporting period.

All other assets are classified as non-current.

A liability is current when:

- It is expected to be settled in normal operating cycle,
- It is held primarily for the purpose of trading,
- It is due to be settled within twelve months after the reporting period, or
- There is no unconditional right to defer the settlement of the liability for at least twelve months after the reporting period.

All other liabilities are classified as non-current.

Deferred tax assets and liabilities are classified as non-current assets and liabilities. Advance tax paid is classified as non-current assets.

The operating cycle is the time between the acquisition of assets for processing and their realisation in cash and cash equivalents.

Fair value measurement

The Company measures financial instruments at fair value at each balance sheet date.

Fair value is the price that would be received to sell an asset or paid to transfer a liability in an orderly transaction between market participants at the measurement date. The fair value measurement is based on the presumption that the transaction to sell the asset or transfer the liability takes place either:

- In the principal market for the asset or liability, or
- In the absence of a principal market, in the most advantageous market for the asset or liability

The Group uses valuation techniques that are appropriate in the circumstances and for which sufficient data is available to measure fair value, maximising the use of relevant observable inputs and minimising the use of unobservable inputs.

The principal or the most advantageous market must be accessible by the Company.

The fair value of an asset or a liability is measured using the assumptions that market participants would use when pricing the asset or liability, assuming that market participants act in their economic best interest.

A fair value measurement of a non-financial asset takes into account a market participant's ability to generate economic benefits by using the asset in its highest and best use or by selling it to another market participant that would use the asset

in its highest and best use.

The Company uses valuation techniques that are appropriate in the circumstances and for which sufficient data are available to measure fair value, maximising the use of relevant observable inputs and minimising the use of unobservable inputs.

Fair values are categorised into different levels in a fair value hierarchy based on the inputs used in the valuation techniques as follows.

- Level 1 Quoted (unadjusted) market prices in active markets for identical assets or liabilities;
- Level 2 Inputs other than quoted prices included in Level 1 that are observable for the asset or liability, either directly (i.e. as prices) or indirectly (i.e. derived from prices);and
- Level 3 Inputs for the asset or liability that are not based on observable market data (unobservable inputs).

When measuring the fair value of an asset or a liability, the Group uses observable market data as far as possible. If the inputs used to measure the fair value of an asset or a liability fall into different levels of the fair value hierarchy, then the fair value measurement is categorised in its entirety in the same level of the fair value hierarchy as the lowest level input that is significant to the entire measurement. The Group recognizes transfers between levels of the fair value hierarchy at the end of the reporting period during which the change has occurred.

Use of estimates and judgements

The preparation of the Restated Consolidated Financial Statements in conformity with Ind AS requires the management to make judgments, estimates and assumptions that affect the reported amounts of revenues, expenses, assets and liabilities and the disclosure of contingent liabilities. Estimates include provision for employee benefits, allowances for uncollectible trade receivables / advances / contingencies, useful life of fixed assets, provision for taxation, etc., during and at the end of the reporting period. Although these estimates are based on the management's best knowledge of current events and actions, uncertainty about these assumptions and estimates could result in the outcomes requiring a material adjustment to the carrying amounts of assets or liabilities in future periods.

The financial statements of Kemsys and GMBH have been prepared as per relevant GAAP since the management is of the opinion that the impact of Ind AS is expected to be immaterial

Assumptions and estimation uncertainties

Information about assumptions and estimation uncertainties that have a significant risk of resulting in a material adjustment within the next financial year are included in the notes to the Restated Consolidated Financial Statements.

Foreign currency translation

The Company's financial statements are presented in Indian Rupees, which is also the parent company's functional currency. For each foreign operation, the Company determines the functional currency and items included in the financial statements of each entity are measured using that functional currency. The Company uses the direct method of consolidation and on disposal of a foreign operation the gain or loss that is reclassified to profit or loss reflects the amount that arises from using this method.

Initial recognition

Transactions in foreign currencies entered into by the Company are accounted at the exchange rates prevailing on the date of the transaction or at the average rates that closely approximate the rate at the date of the transaction.

Conversion

Monetary assets and liabilities denominated in foreign currencies are translated at the foreign currency exchange rates at the reporting date. Non-monetary assets and liabilities that are carried at historical cost are translated using the exchange rates at the dates of initial transactions. Non-monetary items measured at fair value in a foreign currency are translated using the exchange rates at the date when the fair value is determined.

Treatment of Exchange Differences

Exchange differences are recognised in profit or loss, except exchange differences arising from the translation of the qualifying cash flow hedges, to the extent the hedges are effective, which are recognised in other comprehensive income

(OCI).

Principles of consolidation

Subsidiaries

Subsidiaries are entities controlled by the Group. Control is achieved when the Group is exposed, or has rights, to variable returns from its involvement with the investee and has the ability to affect those returns through its power over the investee. Specifically, the Group controls an investee if, and only if, the Group has:

- Power over the investee (i.e. existing rights that give it the current ability to direct the relevant activities of the investee);
- Exposure, or rights, to variable returns from its involvement with the investee; and the ability to use its power over the investee to affect its returns.
- The ability to use its power over the investee to affect its returns.
- Generally, there is a presumption that a majority of voting rights result in control. To support this presumption and when the Group has less than a majority of the voting or similar rights of an investee, the Group considers all relevant facts and circumstances in assessing whether it has power over an investee, including:
- The contractual arrangement with the other vote holders of the investee;
- Rights arising from other contractual arrangements;
- The Group's voting rights and potential voting rights;
- The size of the group's holding of voting rights relative to the size and dispersion of the holdings of the other voting rights holders.

The Group re-assesses whether or not it controls an investee if facts and circumstances indicate that there are changes to one or more of the three elements of control. Consolidation of a subsidiary begins when the Group obtains control over the subsidiary and ceases when the Group loses control of the subsidiary. Assets, liabilities, income and expenses of a subsidiary acquired or disposed of during the year are included in the Restated Consolidated Financial Statements from the date the Group gains control until the date the Group ceases to control the subsidiary

Restated Consolidated Financial Statements are prepared using uniform accounting policies for like transactions and other events in similar circumstances. If a member of the Group uses accounting policies other than those adopted in the Restated Consolidated Financial Statements for like transactions and events in similar circumstances, appropriate adjustments are made to that Group member's financial statements in preparing the consolidated financial statements to ensure conformity with the Group's accounting policies.

The financial statements of all entities used for the purpose of consolidation are drawn up to same reporting date as that of the parent company, i.e,. year ended on March 31 / period ended on June 30.

Consolidation Procedures:

- Combine like items of assets, liabilities, equity, income, expenses and cash flows of the parent with those of its subsidiaries. For this purpose, income and expenses of the subsidiary are based on the amounts of the assets and liabilities recognized in the Restated Consolidated Financial Statements at the acquisition date.
- Offset (eliminate) the carrying amount of the parent's investment in each subsidiary and the parent's portion of equity of each subsidiary. Business combinations policy explains how to account for any related goodwill.
- Eliminate in full intragroup assets and liabilities, equity, income, expenses and cash flows relating to transactions between entities of the Group (profits or losses resulting from intragroup transactions that are recognized in assets, such as inventory and property, plant and equipment and intangible assets, are eliminated in full). Intragroup losses may indicate an impairment that requires recognition in the Restated Consolidated Financial Statements. Ind AS 12 Income Taxes applies to temporary differences that arise from the elimination of profit and losses resulting from intragroup transactions.

Non-controlling interests ("NCI")

NCI are measured at their proportionate share of the acquiree's net identifiable assets at the date of acquisition.

Changes in the Group's equity interest in a subsidiary that do not result in a loss of control are accounted for as equity transactions.

Loss of control

A change in the ownership interest of a subsidiary, without a loss of control, is accounted for as an equity transaction.

If the Group loses control over a subsidiary, it:

- Derecognises the assets (including goodwill) and liabilities of the subsidiary.
- Derecognises the carrying amount of any non-controlling interests.
- Derecognises the cumulative translation differences recorded in equity.
- Recognises the fair value of the consideration received.
- Recognises the fair value of any investment retained.
- Recognises any surplus or deficit in profit or loss.
- Reclassifies the parent's share of components previously recognized in OCI to profit or loss or retained earnings, as appropriate, as would be required if the Group had directly disposed of the related assets or liabilities.

Subsidiaries considered in the Restated Consolidated Financial Statements

			Ownership Interest in %				
Name of Entity	Relationship	Country of Incorporation	June 30, 2022	March 31, 2022	March 31, 2021	March 31, 2020	
Kaynes Technology India Private Limited	Holding	India	100.00	100	100.00	100.00	
	Subsidiary	India	95.21	95.21	95.21	95.21	
Kaynes International Design & Manufacturing Private Limited							
Kemsys Technologies Private Limited	Subsidiary	India	100.00	100	100.00	100.00	
Kaynes Embedded Systems Private Limited	Subsidiary	India	60.00	60.00	60.00	60.00	
Kaynes Electronics Manufacturing Private Limited	Subsidiary	India	100.00	NA	NA	NA	
Kaynes Technology Europe GMbh	Subsidiary	Switzerland	60.00	60.00	60.00	60.00	

Revenue recognition

Revenue from contracts with customers is recognised when control of the goods or services are transferred to the customer at an amount that reflects the consideration to which the Company expects to be entitled in exchange for those goods or services. The Company has generally concluded that it is the principal in its revenue arrangements because it typically controls the goods or services before transferring them to the customer.

The specific recognition criteria described below must also be met before revenue is recognised.

Sale of products and services

Revenue from sale of products is recognised at the point in time when control of the asset is transferred to the customer, generally on delivery of the products. Revenue from sale of services is recognized as the service is performed and there are no unfulfilled obligations.

The Company considers whether there are other promises in the contract that are separate performance obligations to which a portion of the transaction price needs to be allocated if any. In determining the transaction price for the sale of goods, the Company considers the effects of variable consideration, the existence of significant financing components, non-cash consideration, and consideration payable to the customer (if any).

Revenue towards satisfaction of a performance obligation is measured at the amount of transaction price (net of variable consideration) allocated to that performance obligation. The transaction price of goods sold and services rendered is net of variable consideration on account of various discounts and schemes offered by the Company as part of the contract. This variable consideration is estimated based on the expected value of outflow. Revenue (net of variable consideration) is recognized only to the extent that it is highly probable that the amount will not be subject to significant reversal when uncertainty relating to its recognition is resolved.

The Company has ascertained that all performance obligations are performed at a point in time.

Contract balances

Contract assets

A contract asset is the right to consideration in exchange for goods or services transferred to the customer. If the Company performs by transferring goods or services to a customer before the customer pays consideration or before payment is due, a contract asset is recognised for the earned consideration that is conditional. Contract assets are transferred to receivables when the rights become unconditional and contract liabilities are recognized as and when the performance obligation is satisfied. Contract assets are subject to impairment assessment.

A receivable is recognised if an amount of consideration that is unconditional (i.e., only the passage of time is required before payment of the consideration is due).

Contract Liability

A contract liability is recognised if a payment is received or a payment is due (whichever is earlier) from a customer before the Company transfers the related goods or services. Contract liabilities are recognised as revenue when the Company performs under the contract (i.e., transfers control of the related goods or services to the customer).

Other Income

Interest income is recognized on time proportion basis and other income, if any, recognized on the basis of certainty of receipts and on accrual basis and this is included in the finance income in the statement of profit and loss.

For all financial instruments measured either at amortised cost or at fair value through other comprehensive income, interest income is recorded using the effective interest rate ("EIR"). EIR is the rate that exactly discounts the estimated future cash payments or receipts over the expected life of the financial instrument or a shorter period, where appropriate, to the gross carrying amount of the financial asset or to the amortised cost of a financial liability.

When calculating the effective interest rate, the Company estimates the expected cash flows by considering all the contractual terms of the financial instrument but does not consider the expected credit losses. Interest income is included in finance income in the statement of profit and loss.

Government Grant

Government grants are recognised where there is reasonable assurance that the grant will be received and all attached conditions will be complied with. When the grant relates to an expense item, it is recognised as income on a systematic basis over the periods that the related costs, for which it is intended to compensate, are expensed. When the grant relates to an asset, it is recognised as income in equal amounts over the expected useful life of the related asset.

Employee Benefits

• Short-term benefits

Short-term employee benefit obligations are measured on an undiscounted basis and are recorded as expense as the related service is provided. A liability is recognised for the amount expected to be paid, if the Company has a present obligation to pay this amount as a result of past service provided by the employee and the obligation can be estimated reliably.

• Provident Fund

This is a defined benefit plan. Aggregate contributions along with interest thereon are paid at retirement, death, incapacitation or termination of employment. Both the employee and the Company make monthly contributions equal to a specified percentage of the employee's salary to the provident fund. The Company contributes to the government administered pension fund.

• Gratuity

This is a defined benefit plan. The Company provides for Gratuity covering eligible employees in accordance with the

Payment of Gratuity Act, 1972. The Gratuity Plan provides a lump sum payment to vested employees at retirement, death, incapacitation or termination of employment, of an amount based on the respective employee's salary and the tenure of employment.

• Leave Encashment

The Company treats accumulated leave expected to be carried forward beyond twelve months, as long-term employee benefit for measurement purposes. Such long term compensated absences are provided for based on the actuarial valuation using the projected unit credit method at the reporting date. Actuarial gains/losses are immediately taken to the statement of profit and loss and are not deferred. The obligations are presented as current liabilities in the balance sheet if the entity does not have an unconditional right to defer the settlement for at least twelve months after the reporting date.

The Company's liability for Gratuity and Leave encashment are actuarially determined using the Projected Unit Credit method at the end of each year.

Actuarial gains and losses are recognised immediately in the retained earnings through Other Comprehensive Income (OCI) in the period in which they occur. Remeasurements are not reclassified to profit or loss in subsequent periods. The defined benefit obligation recognised in the balance sheet represents the present value of the defined benefit obligation less the fair value of plan assets out of which the obligations are expected to be settled.

Borrowing cost

Borrowing costs directly attributable to the acquisition, construction or production of an asset that necessarily takes a substantial period of time to get ready for its intended use or sale are capitalised as part of the cost of the asset until such time as the assets are substantially ready for the intended use or sale. All other borrowing costs are expensed in the period in which they occur. Borrowing costs consist of interest and other costs that an entity incurs in connection with the borrowing of funds. Borrowing cost also includes exchange differences to the extent regarded as an adjustment to the borrowing costs.

Financial instruments

Financial assets

Initial recognition and measurement

A financial asset (except trade receivable and contract asset) is recognised initially at fair value plus or minus transaction cost that are directly attributable to the acquisition or issue of financial assets (other than financial assets at fair value through profit and loss). Transaction costs directly attributable to the acquisition of financial assets or financial liabilities at fair value through profit or loss ('FVTPL') are recognised immediately in the Restated Consolidated Statement of Profit and Loss.

Subsequent measurement

For purposes of subsequent measurement financial assets are classified in two broad categories:

Amortised cost

- Fair Value through Other Comprehensive Income (FVOCI) equity investment; or
- Fair Value through Profit or Loss (FVTPL)

Financial assets are not reclassified subsequent to their initial recognition, except if and in the period the Group changes its business model for managing financial assets.

Where assets are measured at fair value, gains and losses are either recognised entirely in the statement of profit and loss (i.e. fair value through profit or loss), or recognised in other comprehensive income (i.e. fair value through other comprehensive income).

A financial asset is measured at amortised cost if it meets both of the following conditions and is not designated as at FVTPL:

- the asset is held within a business model whose objective is to hold assets to collect contractual cash flows; and
- the contractual terms of the financial asset give rise on specified dates to cash flows that are solely payments of principal and interest on the principal amount outstanding.

Financial assets at FVTPL: These assets are subsequently measured at fair value. Net gains and losses, including any interest or dividend income, are recognised in profit or loss.

Financial assets at FVOCI: These assets are subsequently measured at fair value. Net gains and losses, including any interest or dividend income, are recognised in Other Comprehensive Income.

Financial assets at amortised cost: These assets are subsequently measured at amortised cost using the effective interest method. The amortised cost is reduced by impairment losses. Interest income, foreign exchange gains and losses and impairment are recognised in profit or loss. Any gain or loss on derecognition is recognised in profit or loss.

Derecognition

A financial asset (or, where applicable, a part of a financial asset or part of a Group of similar financial assets) is primarily derecognised (i.e. removed from the Group's statement of financial position) when:

The rights to receive cash flows from the asset have expired, or

The Group has transferred its rights to receive cash flows from the asset or has assumed an obligation to pay the received cash flows in full without material delay to a third party under a 'pass-through' arrangement and either;

- the group has transferred substantially all the risks and rewards of the asset, or
- the Group has neither transferred nor retained substantially all the risks and rewards of the asset, but has transferred control of the asset.

When the Group has transferred its rights to receive cash flows from an asset or has entered into a pass-through arrangement, it evaluates if and to what extent it has retained the risks and rewards of ownership. When it has neither transferred nor retained substantially all the risks and rewards of the asset, nor transferred control of the asset, the Group continues to recognise the transferred asset to the extent of the Group's continuing involvement. In that case, the Group also recognises an associated liability. The transferred asset and the associated liability are measured on a basis that reflects the rights and obligations that the Group has retained.

Impairment of financial assets

The Group assesses impairment based on expected credit losses (ECL) model to the following:

- Financial assets measured at amortised cost;
- Financial assets measured at fair value through other comprehensive income (FVTOCI);
- Expected credit losses are measured through a loss allowance at an amount equal to the 12-months expected credit losses (expected credit losses that result from those default events on the financial instrument that are possible within 12 months after the reporting date); or
- Full lifetime expected credit losses (expected credit losses that result from all possible default events over the life of the financial instrument).

The Group follows 'simplified approach' for recognition of impairment loss allowance on trade receivables or contract revenue receivables.

Under the simplified approach, the Group does not track changes in credit risk. Rather, it recognises impairment loss allowance based on lifetime ECLs at each reporting date, right from its initial recognition.

The Group uses a provision matrix to determine impairment loss allowance on the portfolio of trade receivables. The provision matrix is based on its historically observed default rates over the expected life of the trade receivable and is adjusted for forward looking estimates. At every reporting date, the historical observed default rates are updated and

changes in the forward-looking estimates are analysed.

For recognition of impairment loss on other financial assets and risk exposure, the Group determines that whether there has been a significant increase in the credit risk since initial recognition. If credit risk has not increased significantly, 12-months ECL is used to provide for impairment loss. However, if credit risk has increased significantly, lifetime ECL is used. If, in a subsequent period, credit quality of the instrument improves such that there is no longer a significant increase in credit risk since initial recognition, then the Group reverts to recognising impairment loss allowance based on 12-months ECL.

For assessing increase in credit risk and impairment loss, the Group combines financial instruments on the basis of shared credit risk characteristics with the objective of facilitating an analysis that is designed to enable significant increases in credit risk to be identified on a timely basis.

For investments in subsidiary companies, the company does not provide for impairment losses till indicators of impairment are confirmed.

Financial liabilities

Initial recognition and measurement

All financial liabilities are recognised initially at fair value and, in the case of loans and borrowings and payables, net of directly attributable transaction costs. The Group's financial liabilities include trade and other payables, loans and borrowings.

Subsequent measurement

The measurement of financial liabilities depends on their classification, as described below:

Financial liabilities at fair value through profit or loss

Financial liabilities at fair value through profit or loss include financial liabilities held for trading and financial liabilities designated upon initial recognition as at fair value through profit or loss.

Financial liabilities are classified as held for trading if they are incurred for the purpose of repurchasing in the near term.

Gains or losses on liabilities held for trading are recognised in the statement of profit and loss. Financial liabilities designated upon initial recognition at fair value through profit or loss are designated at the initial date of recognition, and only if the criteria in Ind AS 109 are satisfied.

Loans and borrowings

After initial recognition, interest-bearing loans and borrowings are subsequently measured at amortised cost using the EIR method. Gains and losses are recognised in profit or loss when the liabilities are derecognised as well as through the EIR amortisation process.

Amortised cost is calculated by taking into account any discount or premium on acquisition and fees or costs that are an integral part of the EIR. The EIR amortisation is included as finance costs in the statement of profit and loss.

Derecognition

A financial liability is derecognised when the obligation under the liability is discharged or cancelled or expires. When an existing financial liability is replaced by another from the same lender on substantially different terms, or the terms of an existing liability are substantially modified, such an exchange or modification is treated as the derecognition of the original liability and the recognition of a new liability. The difference in the respective carrying amounts is recognised in the statement of profit and loss.

Offsetting of financial instruments

Financial assets and financial liabilities are offset and the net amount is reported in the balance sheet if there is a currently enforceable legal right to offset the recognised amounts and there is an intention to settle on a net basis, to realise the assets and settle the liabilities simultaneously.

Property, plant and equipment and intangible assets

Capital work in progress includes cost of property, plant and equipment under installation / under development, net of accumulated impairment loss, if any, as at the balance sheet date. Plant and equipment are stated at cost, net of accumulated depreciation and accumulated impairment losses, if any. Such cost includes the cost of replacing part of the plant and equipment and borrowing costs for long-term construction projects if the recognition criteria are met. When significant parts of plant and equipment are required to be replaced at intervals, the Group depreciates them separately based on their specific useful lives. All other repair and maintenance costs are recognised in profit or loss as incurred.

Subsequent costs are included in the asset's carrying amount or recognised as a separate asset, as appropriate, only when it is probable that future economic benefits associated with the item will flow to the Company and the cost of the item can be measured reliably. The carrying amount of any component accounted for as a separate assets are derecognised when replaced. All other repairs and maintenance are charged to profit and loss during the reporting period in which they are incurred.

The Company identifies and determines cost of each component/ part of the asset separately, if the component / part has a cost which is significant to the total cost of the asset having useful life that is materially different from that of the remaining asset. These components are depreciated over their useful lives; the remaining asset is depreciated over the life of the principal asset.

Intangible assets acquired separately are measured on initial recognition at cost. The cost of intangible assets acquired in a business combination is their fair value at the date of acquisition. Following initial recognition, intangible assets are carried at cost less any accumulated amortisation and accumulated impairment losses, if any.

Internally generated intangibles, excluding capitalised development costs, are not capitalised and the related expenditure is reflected in profit or loss in the period in which the expenditure is incurred.

The useful lives of intangible assets are assessed as either finite or indefinite.

Intangible assets with finite lives are amortised over the useful economic life and assessed for impairment whenever there is an indication that the intangible asset may be impaired. The amortisation period and the amortisation method for an intangible asset with a finite useful life are reviewed at least at the end of each reporting period with the affect of any change in the estimate being accounted for on a prospective basis. Changes in the expected useful life or the expected pattern of consumption of future economic benefits embodied in the asset are considered to modify the amortisation period or method, as appropriate, and are treated as changes in accounting estimates. The amortisation expense on intangible assets with finite lives is recognised in the statement of profit and loss unless such expenditure forms part of carrying value of another asset.

Intangible assets with indefinite useful lives are not amortised, but are tested for impairment annually, either individually or at the cash-generating unit level. The assessment of indefinite life is reviewed annually to determine whether the indefinite life continues to be supportable. If not, the change in useful life from indefinite to finite is made on a prospective basis.

An intangible asset is derecognised upon disposal (i.e., at the date the recipient obtains control) or when no future economic benefits are expected from its use or disposal. Any gain or loss arising upon derecognition of the asset (calculated as the difference between the net disposal proceeds and the carrying amount of the asset) is included in the statement of profit and loss when the asset is derecognised.

Depreciation and amortisation

Depreciation is provided using the straight-line method as per the useful lives of the assets estimated by the management in line with schedule II of the Companies Act, 2013 except in the case of moulds in respect of which the estimated useful life is ascertained as 6 years based on the independent technical evaluation carried out by the internal technical team which is different from the estimated useful life prescribed under Part C of Schedule II of the Companies Act 2013. Building in leasehold land will be depreciated over the remaining useful life of the building as ascertained by an independent valuer over the remaining lease period or life specified in the Companies Act for such building whichever is lower.

Asset Category	Management Estimate of Useful Life and Useful Life as per Schedule II
Land	Unlimited
Buildings	60
Plant and Equipment	15

Asset Category	Management Estimate of Useful Life and Useful Life as per Schedule II
Furniture and Fittings	10
Office Equipments	5
Electrical Fittings	10
Computers	3
Vehicles	8
Air conditioners	5
Leasehold Improvement	3
Software	5
Technical know-how	5

The amortisation of software development and intellectual property costs is allocated on a straight-line basis over the best estimate of its useful life of the product. The factors considered for identifying the basis include obsolescence, product life cycle and actions of competitors. The amortization period and the amortization method are reviewed at each year end.

Impairment of tangible and intangible assets

The carrying amounts of assets are reviewed at each balance sheet date if there is any indication of impairment based on internal / external factors. An impairment loss is recognised wherever the carrying amount of an asset exceeds its recoverable amount. The recoverable amount is the greater of the assets net selling price and value in use. In assessing value in use, the estimated future cash flows are discounted to their present value using a pre-tax discount rate that reflects current market assessments of the time value of money and risks specific to the asset. After impairment, depreciation is provided on the revised carrying amount of the assets over its remaining useful life.

Government grants

Government grants are recognised where there is reasonable assurance that the grant will be received and all attached conditions will be complied with. When the grant relates to an expense item, it is recognised as income on a systematic basis over the periods that the related costs, for which it is intended to compensate, are expensed. When the grant relates to an asset, it is recognised as income in equal amounts over the expected useful life of the related asset.

Inventories

Inventories are valued at lower of cost and net realisable value. However, materials and other items held for use in the production of inventories are not written down below cost if the finished products in which they will be incorporated are expected to be sold at or above cost.

Costs incurred in bringing each product to its present location and condition are accounted for as follows:

- Raw materials and stores and spares: cost includes cost of purchase and other costs incurred in bringing the inventories to their present location and condition.
- Finished goods and work in progress: cost includes cost of direct materials and labour and a proportion of manufacturing overheads based on the normal operating capacity, but excluding borrowing costs.

Cost of raw materials, stores and spares, work-in-progress and finished goods is determined on a weighted average basis.

Net realisable value is the estimated selling price in the ordinary course of business, less estimated costs of completion and the estimated costs necessary to make the sale.

Leases

The Group has lease contracts for office spaces. The Group assesses at contract inception whether a contract is, or contains, a lease. That is, if the contract conveys the right to control the use of an identified asset for a period of time in exchange for consideration.

The Group applies a single recognition and measurement approach for all leases, except for short-term leases and leases of low-value assets. The Company recognises lease liabilities to make lease payments and right-of-use assets representing the right to use the underlying assets.

As lessee

• <u>Right-of-use assets</u>

The Group recognises right-of-use assets at the commencement date of the lease (i.e., the date the underlying asset is available for use). Right-of-use assets are measured at cost, less any accumulated depreciation and impairment losses, and adjusted for any remeasurement of lease liabilities. The cost of right-of-use assets includes the amount of lease liabilities recognised, initial direct costs incurred, and lease payments made at or before the commencement date less any lease incentives received. Right-of-use assets are depreciated on a straight-line basis over the shorter of the lease term and the estimated useful lives of the assets. If ownership of the leased asset transfers to the Group at the end of the lease term or the cost reflects the exercise of a purchase option, depreciation is calculated using the estimated useful life of the asset. The right-of-use assets are also subject to impairment.

• Lease liabilities

At the commencement date of the lease, the Group recognises lease liabilities measured at the present value of lease payments to be made over the lease term. The lease payments include fixed payments (including in substance fixed payments) less any lease incentives receivable, variable lease payments that depend on an index or a rate, and amounts expected to be paid under residual value guarantees. The lease payments also include the exercise price of a purchase option reasonably certain to be exercised by the Group and payments of penalties for terminating the lease, if the lease term reflects the Group exercising the option to terminate. Variable lease payments that do not depend on an index or a rate are recognised as expenses (unless they are incurred to produce inventories) in the period in which the event or condition that triggers the payment occurs.

In calculating the present value of lease payments, the Group uses its incremental borrowing rate at the lease commencement date because the interest rate implicit in the lease is not readily determinable. After the commencement date, the amount of lease liabilities is increased to reflect the accretion of interest and reduced for the lease payments made. In addition, the carrying amount of lease liabilities is remeasured if there is a modification, a change in the lease term, a change in the lease payments (e.g., changes to future payments resulting from a change in an index or rate used to determine such lease payments) or a change in the assessment of an option to purchase the underlying asset.

For the arrangements entered into prior to April 1, 2018, the Company has determined whether the arrangement contain lease on the basis of facts and circumstances existing on the date of transition.

Cash and cash equivalents

Cash and cash equivalent in the standalone balance sheet comprise cash at banks and on hand and short-term deposits with an original maturity of three months or less that are readily convertible to a known amount of cash and which are subject to an insignificant risk of changes in value.

For the purpose of the statement of cash flows, cash and cash equivalents consist of cash and short-term deposits, as defined above, as they are considered an integral part of the Company's cash management.

Taxes on Income

Current income tax

The current income tax charge is calculated on the basis of the tax laws enacted or substantively enacted at the end of the reporting period in the countries where the Parent Company and its subsidiaries operate and generate taxable income. Management periodically evaluates positions taken in tax returns with respect to situations in which applicable tax regulation is subject to interpretation. It establishes provisions where appropriate on the basis of amounts expected to be paid to the tax authorities.

Deferred tax

Deferred tax is the tax expected to be payable or recoverable on differences between the carrying values of assets and liabilities in the financial statements and the corresponding tax bases used in the computation of the taxable profit and is accounted for using the balance sheet liability model. Deferred tax liabilities are generally recognised for all the taxable temporary differences. In contrast, deferred tax assets are only recognised to the extent that is probable that future taxable profits will be available against which the temporary differences can be utilised.

Deferred tax assets are recognized for all deductible temporary differences, carry forward of unused tax credits and unused tax losses, to the extent that it is probable that taxable profit will be available against which the deductible temporary differences, and the carry forward of unused tax credits and unused tax losses can be utilized.

The carrying amount of deferred tax assets is reviewed at each balance sheet date and reduced to the extent that it is no longer probable that sufficient taxable profit will be available to allow all or part of the deferred tax asset to be utilized. Unrecognised deferred tax assets are re-assessed at each reporting date and are recognised to the extent that it has become probable that future taxable profits will allow the deferred tax asset to be recovered.

Deferred tax assets and liabilities are measured at the tax rates that are expected to apply in the year when the asset is realized or the liability is settled, based on tax rates (and tax laws) that have been enacted or substantively enacted at the balance sheet date.

Deferred tax relating to items recognised outside profit or loss is recognised outside profit or loss (either in other comprehensive income or in equity). Deferred tax items are recognised in correlation to the underlying transaction either in OCI or directly in equity.

Deferred tax assets and deferred tax liabilities are offset if a legally enforceable right exists to set off current tax assets against current tax liabilities and the deferred taxes relate to the same taxable entity and the same taxation authority.

Minimum Alternate Tax

Minimum Alternative Tax ("MAT") under the provisions of the Income-tax Act, 1961 ("the IT Act") is recognised as current tax in the statement of profit and loss. The credit availed under the IT Act in respect of MAT paid is recognised as an asset only when and to the extent there is convincing evidence that the Company will pay normal income tax during the period for which the MAT credit can be carried forward for set-off against normal tax liability. MAT credit recognised as an asset is reviewed at each balance sheet date and written down to the extent the aforesaid convincing evidence no longer exists.

Provisions

General

Provisions are recognised when the Group has a present obligation (legal or constructive) as a result of a past event, it is probable that an outflow of resources embodying economic benefits will be required to settle the obligation and a reliable estimate can be made of the amount of the obligation. When the Group expects some or all of a provision to be reimbursed, for example, under an insurance contract, the reimbursement is recognised as a separate asset, but only when the reimbursement is virtually certain. The expense relating to a provision is presented in the statement of profit and loss net of any reimbursement.

If the effect of the time value of money is material, provisions are discounted using a current pre-tax rate that reflects, when appropriate, the risks specific to the liability. When discounting is used, the increase in the provision due to the passage of time is recognised as a finance cost.

Provisions are reviewed at each balance sheet.

Contingent liabilities and contingent assets

A contingent liability exists when there is a possible but not probable obligation, or a present obligation that may, but probably will not, require an outflow of resources, or a present obligation whose amount cannot be estimated reliably. Contingent liabilities do not warrant provisions, but are disclosed unless the possibility of outflow of resources is remote.

Contingent Asset

Contingent assets has to be recognised in the financial statements in the period in which if it is virtually certain that an inflow of economic benefits will arise. Contingent assets are assessed continually and no such benefits were found for the current financial year.

Earnings per share ("EPS")

Basic earnings per share is calculated by dividing the net profit or loss attributable to equity holder of the Group by the

weighted average number of equity shares outstanding during the period. Partly paid equity shares are treated as a fraction of an equity share to the extent that they are entitled to participate in dividends relative to a fully paid equity share during the reporting period.

For the purpose of calculating diluted earnings per share, the net profit or loss for the period attributable to equity shareholders of the parent company and the weighted average number of shares outstanding during the period are adjusted for the effects of all dilutive potential equity shares.

Cash flow statement

Cash flows are reported using the indirect method, whereby net profit/ (loss) before tax is adjusted for the effects of transactions of a non-cash nature and any deferrals or accruals of past or future cash receipts or payments and item of income or expenses associated with investing or financing cash flows. The cash flows from regular revenue generating (operating activities), investing and financing activities of the Group are segregated.

Events after reporting date

Where events occurring after the balance sheet date provide evidence of conditions that existed at the end of the reporting period, the impact of such events is adjusted within the financial statements. Otherwise, events after the balance sheet date of material size or nature are only disclosed.

RESULTS OF OPERATION

The following table sets forth certain information with respect to our results of operations on a consolidated basis for Fiscal 2020, 2021 and 2022 and for the three months ended June 30, 2022:

Particulars			Three months ended June					
		2020	2	021	2	022	30	, 2022
	(₹ million)	Percentage of Total Income	(₹ million)	Percentage of Total Income	(₹ million)	Percentage of Total Income	(₹ million)	Percentage of Total Income
Revenue								
Revenue from operations	3,682.38	99.48%	4,206.27	99.05%	7,062.49	99.42%	1,992.67	99.64%
Finance Income	11.97	0.32%	10.62	0.25%	12.43	0.17%	6.99	0.35%
Other income	7.31	0.20%	29.74	0.70%	28.62	0.40%	0.11	0.06%
Total Income	3,701.66	100.00%	4,246.63	100.00%	7,103.54	100.00%	1,999.77	100.00%
Expenses								
Cost of materials consumed	2,603.38	70.33%	2,822.99	66.48%	4,931.07	69.42%	1,585.27	79.27%
Changes in inventories of finished goods and traded goods	(186.58)	(5.04)%	38.23	0.90%	(36.77)	0.52%	(179.97)	8.99%
Employee benefits expense	424.31	11.46%	458.99	10.81%	602.35	8.48%	183.94	9.19%
Depreciation and amortization expense	83.79	2.26%	100.76	2.37%	131.62	1.85%	45.70	2.29%
Finance cost	236.02	6.38%	239.79	5.65%	255.87	3.60%	72.67	3.63%
Other expenses	427.94	11.56%	477.15	11.24%	629.13	8.86%	157.77	7.89%
Total expenses	3,588.86	96.95%	4,137.91	97.44%	6,513.27	91.69%	1,865.38	93.28%
Profit before tax	112.80	3.05%	108.72	2.56%	590.27	8.31%	134.39	6.72%
Tax expense								
Income taxes				•				
 Current tax 	19.55	0.53%	36.23	0.85%	153.07	2.15%	34.71	1.74%
 Adjustment of tax 	(0.47)	(0.01%)	-	-	-	-	-	-

Particulars			Three mont	hs ended June				
		2020	2	021	2	022		2022
	(₹	Percentage of	(₹ million)	Percentage of	(₹ million)	Percentage of	(₹ million)	Percentage of
	million)	Total Income	× /	Total Income	` '	Total Income	× ,	Total Income
relating to								
earlier								
periods								
MAT credit	-	-	-	-	-	-	-	-
Deferred tax	0.17	0.00%	(24.84)	(0.59%)	20.45	0.29%	(0.78)	(0.04)%
charge / (benefit)				(,			()	
Profit for the	93.55	2.53%	97.33	2.29%	416.75	5.87%	100.46	5.02%
year / period				/ *				
J								
Other comprehen	sive income	<u>,</u>						
Items that will not			oss					
Remeasurement	9.16	0.25%	(5.41)	(0.13%)	(1.68)	(0.02)%	2.20	0.11%
(loss) on defined	,	0.2070	(0111)	(011270)	(1100)	(0102)/0		0111/0
benefit plans								
Exchange	0.06	0.00%	(1.70)	(0.04)%	-	-	(1.81)	(0.09)%
differences in	0100	0.0070	(11,0)	(0.0.1)/0			(1101)	(0.07)/0
translating								
financial								
statements of								
foreign operations								
Income tax effect	(3.22)	(0.09)%	1.79	0.04%	(0.15)	0.00%	(1.01)	(0.05)%
	()	. ,						
Other comprehen	sive income	e for the year / pe	riod , net of t	ax				
Total	99.56	2.69%	92.02	2.17%	414.92	5.84%	99.84	4.99%
comprehensive						/ -		
income for the								
year / period, net								
of tax								
Less: Share of	(1.20)	-0.03%	3.56	0.08%	2.27	0.03%	1.54	0.08%
profit/(Loss) of	. ,							
minority interest								
Total	100.75	2.72%	88.45	2.08%	412.65	5.81%	98.30	4.92%
comprehensive								
income for the								
year / period, net								
of tax								

THREE MONTHS ENDED JUNE 30, 2022

Key Developments

• The Ministry of Commerce and Industry approved our application under the PLI – Whitegoods Scheme for Manufacturing of Specified Products at our Manesar plant on June 28, 2022.

Income

Total income was ₹ 1,999.77 million in the three months ended June 30, 2022.

Revenue from Operations

Revenue from operations was ₹ 1,992.67 million in the three months ended June 30, 2022.

- Sale of goods (net) was ₹ 1,913.86 million; and
- Sale of services (net) was ₹ 78.81 million.

Finance Income

Finance income was \gtrless 6.99 million in the three months ended June 30, 2022, consisting of interest received on deposits with banks of \gtrless 6.83 million, interest received on advances with others of \gtrless 0.15 million and interest on income tax refund of \gtrless 0.01 million.

Other Income

Other income was \gtrless 0.11 million in the three months ended June 30, 2022, consisting of other non-operating income of \gtrless 0.11 million.

Expenses

Total expenses were ₹ 1,865.38 million in the three months ended June 30, 2022.

Cost of Materials Consumed

Cost of materials consumed was ₹ 1,585.27 million in the three months ended June 30, 2022, consisting of inventory at the beginning of the year of ₹ 1,784.30 million, and purchases of ₹ 2,098.48 million, less inventory at the end of the year of ₹ 2,245.65 million, less research and development expenses considered separately of ₹ 15.96 million.

Changes in Inventories of Finished Goods and Traded Goods

Changes in inventories of finished goods was $\underbrace{(179.97)}$ million in the three months ended June 30, 2022, consisting of finished goods of $\underbrace{71.76}$ million (i.e., closing stock of $\underbrace{164.97}$ million and opening stock of $\underbrace{236.73}$ million), and work-in-progress of $\underbrace{(251.73)}$ million (i.e., closing stock of $\underbrace{164.97}$ million and opening stock of $\underbrace{154.67}$ million).

Employee Benefits Expenses

Employee benefit expenses were ₹ 183.94 million in the three months ended June 30, 2022. Salaries and incentive was ₹ 168.62 million in the three months ended June 30, 2022. Consequently, contribution to provident fund was ₹ 6.22 million in the three months ended June 30, 2022. Gratuity contribution scheme and staff welfare expenses were ₹ 3.35 million and ₹ 17.64 million in the three months ended June 30, 2022, respectively, less capitalised research and development expenses of ₹ 11.89 million.

Depreciation and Amortization Expense

Depreciation and amortization expenses were ₹ 45.70 million in the three months ended June 30, 2022. Depreciation of property, plant and equipment was ₹ 16.85 million in the three months ended June 30, 2022; amortisation of intangible assets was ₹ 17.22 million in the three months ended June 30, 2022; and depreciation of right to use assets of ₹ 11.63 million in the three months ended June 30, 2022.

Finance Cost

Finance cost was ₹ 72.67 million in the three months ended June 30, 2022. Interest on borrowings was ₹ 58.57 million in the three months ended June 30, 2022; interest to vendors was ₹ 3.53 million in the three months ended June 30, 2022; Interest on lease liabilities ₹ 6.17 million in the three months ended June 30, 2022; interest on others of ₹ 0.61 million and other borrowing cost was ₹ 4.09 million in the three months ended June 30, 2022.

Other Expenses

Other expenses was ₹ 157.77 million in the three months ended June 30, 2022, primarily due to consumption of stores and spares of ₹ 35.98 million, contract labour charges of ₹ 31.42 million; freight and forwarding charges of ₹ 30.24 million; power and fuel expenses of ₹ 11.92 million; travelling and conveyance expenses of ₹ 8.11 million, bank charges of ₹ 2.70 million; repairs and maintenance – others of ₹ 6.54 million; legal and professional charges of ₹ 5.68 million; and rates and taxes of ₹ 6.42 million.

Profit before Tax

For the reasons discussed above, profit before tax was ₹ 134.39 million in the three months ended June 30, 2022.

Tax Expenses

Current tax was ₹ 34.71 million in the three months ended June 30, 2022. Total tax expense amounted to ₹ 33.93 million in the three months ended June 30, 2022 including ₹ (0.78) million of deferred tax charge.

Profit for the Period

For the various reasons discussed above, we recorded a profit of ₹ 100.46 million in the three months ended June 30, 2022.

Other Comprehensive Income

Other comprehensive loss was \gtrless 0.62 million in the three months ended June 30, 2022.

Total Comprehensive Income for the Period, Net of Tax

Total comprehensive income for the period, net of tax was ₹ 98.30 million in the three months ended June 30, 2022.

Earnings Before Interest, Taxes, Depreciation and Amortization (EBITDA)

EBITDA was ₹ 245.66 million in the three months ended June 30, 2022, while EBITDA Margin (EBITDA as a percentage of our revenue from operations) 12.33% in the three months ended June 30, 2022.

FISCAL 2022 COMPARED TO FISCAL 2021

Key Developments

- Our Company raised funds through an equity infusion in the form of CCPS from certain individuals for expansion and to support growth of business.
- Our Company incorporated a wholly-owned subsidiary Kaynes Electronics Manufacturing Private Limited on March 30, 2022.

Income

Total income increased by 67.27% from ₹ 4,246.63 million in Fiscal 2021 to ₹ 7,103.54 million in Fiscal 2022, primarily attributable to the following:

Revenue from Operations

Revenue from operations increased by 67.90% from ₹ 4,206.27 million in Fiscal 2021 to ₹ 7,062.49 million in Fiscal 2022 due to the following:

- Sale of goods (net) increased by 71.53% from ₹ 3,983.64 million in Fiscal 2021 to ₹ 6,833.00 million in Fiscal 2022. This was driven primarily by growth across all our verticals, i.e., automotive, industrial, aerospace, defence, outer-space and nuclear, medical, railways, IoT/ IT and others and consumer.
- Sale of services (net) increased by a 3.08% from ₹ 222.63 million in Fiscal 2021 to ₹ 229.49 million in Fiscal 2022 account of growth in the business primarily from our medical vertical.

Finance Income

Finance increased by 17.04% from ₹ 10.62 million in Fiscal 2021 to ₹ 12.43 million in Fiscal 2022, primarily due to an increase in interest received on deposits with banks from ₹ 6.71 million in Fiscal 2021 to ₹ 10.59 million in Fiscal 2022 and increase in interest on security deposit from ₹ 1.12 million in Fiscal 2021 to ₹ 1.57 million in Fiscal 2022.

Other Income

Other income decreased by 3.77%, from ₹ 29.74 million in Fiscal 2021 to ₹ 28.62 million in Fiscal 2022 on account of decrease in receipt of export incentives from ₹ 12.62 million in Fiscal 2021 to ₹ 0.28 million in Fiscal 2022 due to withdrawal of MEIS Scheme by Ministry of Commerce and Industry. The decrease in receipt of export incentives was partially offset by increase in exchange differences from ₹ 13.64 million in Fiscal 2021 to ₹ 28.15 million in Fiscal 2022.

Expenses

Total expenses increased by 57.40% from \gtrless 4,137.92 million in Fiscal 2021 to \gtrless 6,513.27 million in Fiscal 2022. This was primarily due to an increase in cost of materials consumed, employee benefits expense, depreciation and amortisation expense, finance cost and other expenses.

Cost of Materials Consumed

Cost of materials consumed increased by 74.68% from ₹ 2,822.99 million in Fiscal 2021 to ₹ 4,931.07 million in Fiscal 2022 majorly driven by an increase in revenue from operations by 67.90% from ₹ 4,206.27 million in Fiscal 2021 to ₹ 7,062.49 million in Fiscal 2022 and also the change in revenue segments mix.

Changes in Inventories of Finished Goods and Traded Goods

Changes in inventories of finished goods decreased by 196.18% from ₹ 38.23 million in Fiscal 2021 to ₹ (36.77) million in Fiscal 2022.

Employee Benefits Expenses

Employee benefits expenses increased by 31.23% from ₹ 459.00 million in Fiscal 2021 to ₹ 602.35 million in Fiscal 2022. This increase was due to an increase in salaries and incentives from ₹ 449.93 million in Fiscal 2021 to ₹ 582.33 million in Fiscal 2022, contribution to provident and other funds from ₹ 19.21 million in Fiscal 2021 to ₹ 25.77 million in Fiscal 2022, gratuity contribution from ₹ 2.19 million in Fiscal 2021 to ₹ 9.13 million in Fiscal 2022 and staff welfare expenses from ₹ 45.03 million in Fiscal 2021 to ₹ 49.82 million in Fiscal 2022.

Depreciation and Amortization Expense

Depreciation and amortization expense increased by 30.63% from $\gtrless 100.76$ million in Fiscal 2021 to $\gtrless 131.62$ million in Fiscal 2022, primarily due to a marginal increase in depreciation of property, plant and equipment from by 7.54% from $\gtrless 60.37$ million in Fiscal 2021 to $\gtrless 64.92$ million in Fiscal 2022, increase in amortization of intangible assets by 123.44% from $\gtrless 15.70$ million in Fiscal 2021 to $\gtrless 35.08$ million in Fiscal 2022 and an increase in depreciation of right of use assets by 28.07% from $\gtrless 24.69$ million in Fiscal 2021 to $\gtrless 31.62$ million in Fiscal 2022.

Finance Costs

Finance costs increased by 6.71%, from ₹ 239.79 million in Fiscal 2021 to ₹ 255.87 million in Fiscal 2022, primarily on account of an increase in interest on borrowings from ₹ 220.39 million in Fiscal 2021 to ₹ 224.04 million in Fiscal 2022, primarily on account of increase in term loans availed under ECLGS schemes and minimally due to increase in short term working capital facilities.

Other Expenses

Other expenses increased by 31.85%, from ₹ 477.15 million in Fiscal 2021 to ₹ 629.13 million in Fiscal 2022. This was primarily due to an increase in:

- Contract labour expenses by 76.80% from ₹ 92.42 million in Fiscal 2021 to ₹ 163.40 million in Fiscal 2022 on account of increase in pay to contract labour and increase in number of contract labours on account of business growth;
- Consumption of stores and spares by 44.74% from ₹ 93.40 million in Fiscal 2021 to ₹ 135.19 million in Fiscal 2022;
- Freight forward charges by 30.71% from ₹ 75.67 million in Fiscal 2021 to ₹ 98.91 million in Fiscal 2021 on account of increased in freight charges.
- Travelling and conveyance by 61.28% from ₹ 14.85 million in Fiscal 2021 to ₹ 23.95 million in Fiscal 2022;
- Rates and taxes from ₹ 12.10 million in Fiscal 2021 to ₹ 15.06 million in Fiscal 2022; and
- Increase in power and fuel from ₹ 30.03 million in Fiscal 2021 to ₹ 37.58 million in Fiscal 2022.

This was partially offset primarily in decrease in research and development expenses by (2.65)% from ₹ 12.08 million in Fiscal 2021 to ₹ 11.76 million in Fiscal 2022 primarily on account of internal handling of research and development activities for our without reliance on external agencies which reduced professional charges that we may had to pay in the event we used their services, a decrease in donation by (81.38)% from ₹ 14.45 million in Fiscal 2021 to ₹ 2.69 million in Fiscal 2022 on account of increased donations and charity activities done during the COVID-19 pandemic in Fiscal 2021, and a decrease in business promotion expenses by (12.02)% from ₹ 8.40 million in Fiscal 2021 to ₹ 7.39 million in Fiscal 2022.

Profit before Tax

For the reasons discussed above, profit before tax was ₹ 590.27 million in Fiscal 2022 compared to profit before tax of ₹ 108.71 million in Fiscal 2021.

Tax Expenses

Current tax increased to ₹ 153.07 million in Fiscal 2022 compared to ₹ 36.23 million in Fiscal 2021 due to the increase in profitability of our Company and comparatively the effective tax rate was reduced as our Company had opted tax regime under section 115BAA of the Income-tax Act, 1961 Deferred tax also increased from ₹ (24.84) million in Fiscal 2022 compared to ₹ 20.45 million in Fiscal 2022 due to change of effective tax rate.

Profit/(Loss) for the Year

For the various reasons discussed above, we recorded a profit for the year of \gtrless 416.75 million in Fiscal 2022 compared to profit for the year of \gtrless 97.33 million in Fiscal 2021.

Other Comprehensive Income

Other comprehensive loss was ₹ 1.83 million in Fiscal 2022 while other comprehensive loss of ₹ 5.32 million in Fiscal 2021.

Total Comprehensive income for the year, net of tax

Total comprehensive income for the year was ₹ 412.65 million in Fiscal 2022 compared to ₹ 88.44 million in Fiscal 2021.

Earnings before Interest, Taxes, Depreciation and Amortization (EBITDA)

EBITDA was ₹ 936.71 million in Fiscal 2022 compared to ₹ 408.91 million in Fiscal 2021, while EBITDA Margin was 13.26% in Fiscal 2022 compared to EBITDA Margin of 9.72% in Fiscal 2021.

FISCAL 2021 COMPARED TO FISCAL 2020

Key Developments

- Our operations during the first quarter of Fiscal 2021 were significantly impacted on account of lockdowns imposed on account of the COVID-19 pandemic. Consequently, our revenues were adversely affected during the first half of Fiscal 2021.
- In the month of April 2020, we received special permission to operate our facilities to manufacture ventilators, protein analyzers and respirator machine for select customers.
- We purchased the assets and the business of an entity that specializes in manufacturing high precision injection moulded plastic components for engineering applications.
- We were allotted seven acres of land by the Karnataka Industrial Area Development Board at Bandanaguppe, Kellamballi Industrial Area, Chamarajanagar District for the purpose of setting up a new manufacturing facility.

Income

Total income increased by 14.72% from ₹ 3,701.66 million in Fiscal 2020 to ₹ 4,246.63 million in Fiscal 2021, primarily attributable to the following:

Revenue from Operations

Revenue from operations increased by 14.23% from ₹ 3,682.38 million in Fiscal 2020 to ₹ 4,206.27 million in Fiscal 2021 attributable as follows:

- Sale of goods (net) increased by 18.29% from ₹ 3,367.80 million in Fiscal 2020 to ₹ 3,983.64 million in Fiscal 2021. This was driven by growth in our automotive and health care verticals.
- Sale of services (net) decreased by 29.23% from ₹ 314.58 million in Fiscal 2020 to ₹ 222.63 million in Fiscal 2021

on account of decrease in business primarily from the Indian Railways due to the COVID-19 pandemic.

Finance Income

Finance income decreased by 11.28% from \gtrless 11.97 million in Fiscal 2020 to \gtrless 10.62 million in Fiscal 2021, primarily due to a decrease in interest received on deposits with banks from \gtrless 7.63 million in Fiscal 2020 to \gtrless 6.71 million in Fiscal 2021 and interest received on advances with others decreased from \gtrless 3.52 million in Fiscal 2020 to \gtrless 1.84 million in Fiscal 2021 due to repayment of advances in Fiscal 2021.

Other Income

Other income increased from ₹ 7.31 million in Fiscal 2020 to ₹ 29.74 million in Fiscal 2021. The increase was on account of:

- Receipt of export incentives amounting to ₹ 12.62 million in Fiscal 2021 compared with export incentives amounting to ₹ 5.51 million in the Fiscal 2020; and
- Increase in foreign exchange gain / (loss) (net) from ₹ (7.91) million in Fiscal 2020 to ₹ 13.64 million in Fiscal 2021 on account of decline in the value of the US Dollar due to the impact of COVID-19 and the general economic slowdown.

Expenses

Total expenses increased by 15.30% from ₹ 3,588.86 million in Fiscal 2020 to ₹ 4,137.91 million in Fiscal 2021. This was primarily due to the increase in cost of materials consumed, purchases of stock-in-trade, employee benefits expense, depreciation and amortisation expense, finance cost and other expenses.

Cost of Materials Consumed

Cost of materials consumed increased by 8.44% from ₹ 2,603.38 million in Fiscal 2020 to ₹ 2,822.99 million in Fiscal 2021 and the increase is primarily driven by an increase in revenue from operations which grew by 14.23% between Fiscal 2020 and Fiscal 2021.

Changes in Inventories of Finished Goods and Traded Goods

Changes in inventories of finished goods and traded goods increased by 120.49% from ₹ (186.58) million in Fiscal 2020 to ₹ 38.23 million in Fiscal 2021.

Employee benefits expenses

Employee benefit expenses increased by 8.17% from \gtrless 424.31 million in Fiscal 2020 to \gtrless 458.99 million in Fiscal 2021. This was due to an increase in salaries, wages and bonus from \gtrless 415.51 million in Fiscal 2020 to \gtrless 457.26 million in Fiscal 2021, contribution to provident and other funds from \gtrless 14.67 million in Fiscal 2020 to \gtrless 19.21 million in Fiscal 2021, gratuity contribution scheme from \gtrless 3.07 million in Fiscal 2020 to \gtrless 2.19 million in Fiscal 2021, and staff welfare expenses from \gtrless 41.76 million in Fiscal 2020 to \gtrless 45.03 million in Fiscal 2021.

Depreciation and Amortization Expense

Depreciation and amortization expense increased by 20.25% from ₹ 83.79 million in Fiscal 2020 to ₹ 100.76 million in Fiscal 2021, primarily due to an increase in depreciation of property, plant and equipment by 11.09% from ₹ 54.35 million in Fiscal 2020 to ₹ 60.37 million in Fiscal 2021 on account of additional property, plant and equipment aggregating ₹ 226.30 million acquired during the period.

Finance Cost

Finance costs increased marginally by 1.60% from ₹ 236.02 million in Fiscal 2020 to ₹ 239.79 million in Fiscal 2021. This increase is primarily attributable due to an increase in interest on borrowings by 8.49% from ₹ 203.15 million in Fiscal 2020 to ₹ 220.39 million in Fiscal 2021 on account of COVID-19 term loans aggregating ₹ 153.14 million availed by our Company.

Other Expenses

Other expenses increased by 11.50%, from ₹ 427.94 million in Fiscal 2020 to ₹ 477.15 million in Fiscal 2021. This was primarily due to increase in:

- Freight forward charges from ₹ 22.45 million in Fiscal 2020 to ₹ 75.67 million in Fiscal 2021 on account of increased in freight charges.
- Increase in consumption of stores and spares by 17.37% from ₹ 79.58 million in Fiscal 2020 to ₹ 93.40 million in Fiscal 2021.
- Increase in contract labour charges by 17.02% from ₹ 78.98 million in Fiscal 2020 to ₹ 92.42 million in Fiscal 2021 on account of increase in pay to contract labour and increase in number of contract labours on account of business growth.
- Increase in donations from ₹ 1.24 million in Fiscal 2020 to ₹ 14.45 million in Fiscal 2021 on account of donations and charity activities done during the COVID-19 pandemic.

This was partially offset primarily by the decrease in travelling and conveyance expenses by 49.83% from ₹ 29.60 million in Fiscal 2020 to ₹ 14.85 million in Fiscal 2021 on account of reduction in travel by management and employees due to the travel restrictions imposed due to the COVID-19 pandemic and decrease in rates and taxes by 51.46% from ₹ 24.93 million in Fiscal 2020 to ₹ 12.10 million in Fiscal 2021 on account of limiting in issuance of bank guarantees and other documentation charges.

Profit before Tax

For the reasons discussed above, profit before tax was ₹ 108.72 million in Fiscal 2021 and ₹ 112.80 million in Fiscal 2020.

Tax Expenses

Income tax (current tax) increased by 85.32% from \gtrless 19.55 million in Fiscal 2020 to \gtrless 36.23 million in Fiscal 2021, offset by an adjustment of tax relating to earlier periods, from \gtrless (0.47) million in Fiscal 2020 to nil in Fiscal 2021. Deferred tax credit decreased, from \gtrless 0.17 million in Fiscal 2020 to a deferred tax charge of \gtrless (24.84) million in Fiscal 2021 on account of our decision to adopt 25.17% effective tax rate.

Profit/(Loss) for the year

For the various reasons discussed above, we recorded a profit for the year of ₹ 97.33 million in Fiscal 2021 compared to ₹ 93.55 million in Fiscal 2020.

Other Comprehensive Income

Other comprehensive loss was ₹ (5.32) million in Fiscal 2021 while other comprehensive income was ₹ 6.00 million in Fiscal 2020.

Total Comprehensive Income for the year, net of tax

Total comprehensive income for the year was ₹ 88.45 million in Fiscal 2021 compared to ₹ 100.75 million in Fiscal 2020.

Earnings Before Interest, Taxes, Depreciation and Amortization (EBITDA)

EBITDA was ₹ 408.91 million in Fiscal 2021 compared to ₹ 413.33 million in Fiscal 2020, while EBITDA margin was 9.72% in Fiscal 2021 compared to 11.22% in Fiscal 2020.

LIQUIDITY AND CAPITAL RESOURCES

We have historically financed the expansion of our business and operations primarily through debt financing and funds generated from our operations. From time to time, we have obtained loan facilities to finance our short term working capital requirements.

CASH FLOWS

The following table sets forth certain information relating to our cash flows in the periods indicated:

Particulars		Three months ended					
	2020	2021	2022	June 30, 2022			
		(₹ million)					
Net cash from/(used in) operating activities	452.47	277.30	211.09	(71.13)			
Net cash (used in)/from investing activities	(99.26)	(240.84)	(445.27)	(70.13)			
Net cash (used in)/from financing activities	(354.13)	(13.39)	272.42	95.63			
Cash and cash equivalents at the end of the	7.43	30.50	68.74	23.11			
period / year							

Operating Activities

Three months ended June 30, 2022

In the three months ended June 30, 2022, net cash used in operating activities was ₹ 71.13 million. Net profit before tax was ₹ 134.39 million in the three months ended June 30, 2022. Primary adjustments consisted of depreciation and amortisation expense of ₹ 45.70 million; interest expense of ₹ 72.67 million; and interest income of ₹ 6.83 million. Operating profit before working capital changes was ₹ 245.96 million in the three months ended June 30, 2022. The main working capital adjustments in the three months ended June 30, 2022, included increase in inventories of ₹ 637.26 million; increase in trade receivables of ₹ 344.66 million; increase in loans and advances and other assets of ₹ 443.56 million; increase in trade payables and other liabilities of ₹ 1,097.34 million; and increase in provisions of ₹ 11.05 million. Income tax paid was ₹ nil.

Fiscal 2022

In the Fiscal 2022, net cash from operating activities was ₹ 211.09 million. Net profit before tax was ₹ 590.27 million in Fiscal 2022. Primary adjustments consisted of depreciation and amortisation expense of ₹ 131.62 million; interest expense of ₹ 255.87 million and interest income of ₹ 10.59 million. Operating profit before working capital changes was ₹ 967.20 million Fiscal 2022. The main working capital adjustments in Fiscal 2022 included an increase in trade receivables of ₹ 759.78 million; increase in loans and advances and other assets of ₹ 290.92 million; increase in trade payables and other liabilities of ₹ 920.62 million; increase in provisions of ₹ 13.16 million and increase in inventories of ₹ 625.13 million. Income tax paid was ₹ 14.06 million.

Fiscal 2021

In the Fiscal 2021, net cash from operating activities was ₹ 277.30 million. Net profit before tax was ₹ 108.72 million in Fiscal 2021. Primary adjustments consisted of depreciation and amortisation expense of ₹ 100.76 million; interest expense of ₹ 239.79 million and interest income of ₹ 6.71 million. Operating profit before working capital changes was ₹ 442.43 million Fiscal 2021. The main working capital adjustments in Fiscal 2021 included an increase in trade receivables of ₹ 280.99 million; decrease in loans and advances and other assets of ₹ 160.48 million; increase in trade payables and other liabilities of ₹ 102.03 million; increase in provisions of ₹ 8.98 million and increase in inventories of ₹ 127.55 million. Income tax paid was ₹ 28.08 million.

Fiscal 2020

In the Fiscal 2020, net cash from operating activities was ₹ 452.47 million. Net profit before tax was ₹ 112.80 million in Fiscal 2020. Primary adjustments consisted of depreciation and amortisation expense of ₹ 83.79 million; interest expense of ₹ 236.02 million; and interest income of ₹ 7.63 million. Operating profit before working capital changes was ₹ 426.61 million in Fiscal 2020. The main working capital adjustments in Fiscal 2020, included decrease in trade receivables of ₹ 293.12 million; increase in loans and advances and other assets of ₹ 120.26 million; Increase in trade payables and other liabilities of ₹ 164.93 million; decrease in provisions of ₹ 0.10 million and increase in inventories of ₹ 293.28 million. Income tax paid was ₹ 18.55 million.

Investing Activities

Three months ended June 30, 2022

Net cash used in investing activities was \gtrless 70.13 million in the three months ended June 30, 2022, primarily on account of purchase of fixed assets of \gtrless 70.62 million and proceeds from sale of investments / fixed deposits matured of \gtrless (6.34) million, which was marginally offset by interest received of \gtrless 6.83 million.

Fiscal 2022

Net cash flow used in investing activities was ₹ 445.27 million in Fiscal 2022, primarily on account of purchase of fixed assets of ₹ 422.44 million and proceeds from sale of investments / fixed deposits matured of ₹ (33.42) million, which was marginally offset by interest received of ₹ 10.59 million.

Fiscal 2021

Net cash flow used in investing activities was \gtrless 240.84 million in Fiscal 2021, primarily on account of purchase of fixed assets of \gtrless 249.95 million, which was marginally offset by interest received of \gtrless 6.71 million, proceeds from fixed deposits of \gtrless 2.40 million.

Fiscal 2020

Net cash flow used in investing activities was ₹ 99.26 million in Fiscal 2020, primarily on account of purchase of fixed assets of ₹ 312.23 million, and was partially set-off by proceeds from sale of investments / fixed deposits of ₹ 205.34 million and interest received of ₹ 7.63 million.

Financing Activities

Three months ended June 30, 2022

Net cash from financing activities was ₹ 95.63 million in the three months ended June 30, 2022, primarily on account of proceeds from long-term borrowings of ₹ 32.66 million, proceeds from short term borrowings of ₹ 135.64 million, which was marginally offset by interest expense of ₹ 72.67 million.

Fiscal 2022

Net cash from financing activities was ₹ 272.42 million in Fiscal 2022, primarily on account of preference share premium received of ₹ 223.70 million, proceeds from long-term borrowings of ₹ 121.93 million, proceeds from short term borrowings of ₹ 178.86 million, which was marginally offset by interest expense of ₹ 255.87 million.

Fiscal 2021

Net cash used in financing activities was ₹ 13.39 million in Fiscal 2021, primarily on account of proceeds from long-term borrowings of ₹ 72.90 million, preference share premium of ₹ 259.20 million, which was marginally offset by interest expense of ₹ 239.79 million and repayment of short-term borrowings of ₹ 116.50 million.

Fiscal 2020

Net cash used in financing activities was ₹ 354.13 million in Fiscal 2020, primarily on account of repayment of long-term borrowings of ₹ 197.50 million, interest expense of ₹ 236.02 million, which was marginally offset by proceeds from short-term borrowings of ₹ 79.39 million.

INDEBTEDNESS

As of June 30, 2022, we had total borrowings (consisting of non-current borrowings and current borrowings) of ₹ 1,863.76 million. Our total debt/ equity ratio was 0.88 as of June 30, 2022.

The following table sets forth certain information relating to our outstanding indebtedness as of June 30, 2022, and our repayment obligations in the periods indicated:

Particulars		As of June 30, 2022						
		Рауг	nent due by peri	od				
			(₹ million)					
	Total	Not later than	1-3 years	3 -5 years	More than 5			
		1 year			years			
Non-Current Borrowings								
- Term loan from bank	275.38	-	188.71	86.67	-			
- Term loan from others	37.03	-	27.36	9.67	-			
- Non-Convertible Debentures	-	-	-	-	-			
- Vehicle Loans	13.04	-	12.01	1.03	-			
Total Non-Current borrowings	325.45	-	228.08	97.37	-			
Current Borrowings								
- Cash Credit facility	1,067.14	1,067.14	-	-	-			

Particulars	As of June 30, 2022				
	Payment due by period				
	(₹ million)				
	Total	Not later than	1-3 years	3 -5 years	More than 5
		1 year			years
- Loans from Shareholders	0.52	0.52	-	-	-
- Rupee Packaging Credit	139.93	139.93	-	-	-
- Working Capital Demand Loan	255.00	255.00	-	-	-
Current maturities of long-term					
borrowings					
- Term Loans	45.68	45.68	-	-	-
- Non-Convertible Debentures	22.31	22.31	-	-	-
- Vehicle Loans	7.73	7.73	-	-	-
Total Current Borrowings	1,538.31	1,538.31	-	-	-
Total Borrowings	1,863.76	1,538.31	228.08	97.37	-

CONTINGENT LIABILITIES AND OFF-BALANCE SHEET ARRANGEMENTS

As of June 30, 2022, our contingent liabilities that have not been accounted for in our financial statements were as follows:

Particulars	Amount (million)
Claims against the company not acknowledged as debt	
- Disputed income tax demand ⁽¹⁾	1.74
- Disputed income tax demand ⁽²⁾	6.05
- Disputed income tax demand ⁽³⁾	3.32
- Disputed income tax demand ⁽⁴⁾	1.65
- Disputed indirect taxes demand ⁽⁵⁾	50.55
Bank guarantees for contractual performance	
Letter of credit issued by bank	
Bond Executed for Customs/Central Excise (covered by bank guarantee to the extent of ₹ 8.16 million)	
On account of Bills Discounted with Banks set off against Trade Receivable	
Corporate Guarantee to Subsidiary Company	
Other sums for which company is contingently liable	
Total	970.09

Notes

(1) CPC demand of \gtrless 1.74 million against the disallowance made by ITO against under 35(2AB) for A.Y. 2016-2017 and thereby reducing the MAT credit availed by the company which was disputed in appeal before CIT(A) and the matter is resolved in Fiscal 2022.

(2) Income tax authorities disallowed R&D expenditure and raised a demand for non-submission of certificate from DSIR, Delhi. We requested for extension of time and in the process of obtaining the certificate to substantiate the claim.

(3) The disallowance on account of delay in payment of employer's contribution to EPF and ESI. Filed appeal against the order and submitted the relevant documentation. Assessing officer is in the process of reviewing supporting documents provided by us to substantiate our claim.

(4) Commissioner of Income Tax, Bangalore has issued a notice on short deduction of TDS for various years commencing from Fiscal 2010 to Fiscal 2022 and imposed interest and penalty. Demand appearing in the TDS Portal amounts to ₹ 1.65 million. We are in the process of adjusting the demand against the unconsumed challans available. We have already submitted a request to the commissioner for extension of time for reconciliation of TDS.

(5) There are 16 cases relating to excise, VAT, Customs and CST amounting to ₹ 50.60 million covering a period commencing from Fiscal 2013 to Fiscal 2019 pertaining to units located in various states in Karnataka, Uttarakhand, Haryana, Tamil Nadu and Maharashtra. Many of the cases required information provided to the concerned authorities and are in progress.

There have been delays in the monthly payments of TDS, though subsequently all amounts have been duly paid. In the last three Fiscals, the Company had received certain TRACES intimations regarding the same and have paid the amounts due along with the applicable interest and relevant late fees, except in few instances which are appearing in contingent liabilities amounting to ₹ 1.65 million.

All the amounts payable towards Goods and Services Tax ("GST") to the relevant regulatory authorities along with interest and relevant late fees have been paid, as of the date of this Red Herring Prospectus. Further, any delay in payment of GST by the Company has been remitted as on the date of this Red Herring Prospectus.

For further information on our contingent liabilities, see "Financial Statements – Annexure VI – Note 29-Contingent Liabilities and Commitments" on page 326.

Except as disclosed in the Restated Consolidated Financial Statements or elsewhere in this Red Herring Prospectus, there are no off-balance sheet arrangements that have or are reasonably likely to have a current or future effect on our financial condition, revenues or expenses, results of operations, liquidity, capital expenditures or capital resources that we believe are material to investors.

CONTRACTUAL OBLIGATIONS AND COMMITMENTS

The following table sets forth certain information relating to our future commitments:

Particulars	As of June 30, 2022				
	Payment due by period				
	Total	Less than 1	1-3 years	3-5 years	More than 5
		year			years
			(₹million)		
Estimated amount of contracts	28.18	2.69	25.49	-	-
remaining to be executed on					
capital account and not provided					
for, net of advances.					
Cumulative dividend on	-	-	-	-	-
preference shares					
Approval for land conversion	12.14	12.14	-	-	-
from lease to sale of plot no. 20					
and plot no. 119 from KIADB is					
in progress. Estimated					
conversion cost is considered as					
a capital commitment remaining					
unexecuted.					
Total	40.32	14.83	25.49	-	-

For further information on our capital and other commitments, see "Financial Statements – Annexure VI – Note 29-Contingenet Liabilities and Commitments" on page 326.

CAPITAL EXPENDITURES

In Fiscal 2020, 2021, 2022 and in the three months ended June 30, 2022, our capital expenditure towards additions to fixed assets (property, plant and equipment, intangible assets, capital work in progress, intangibles under development and right of use - assets) were ₹ 275.23 million, ₹ 542.12 million, ₹ 633.44 million, and ₹ 81.10 million, respectively. The following table sets forth our fixed assets for the periods indicated:

Particulars	Fiscal 2020	Fiscal 2021	Fiscal 2022	For the three months ended June 30, 2022
	(₹ million)			
Property, plant and equipment	502.22	570.65	639.58	636.24
Capital Work in Progress	49.75	10.06	44.20	45.60
Intangible assets	45.14	126.94	289.73	272.51
Intangible under development	69.70	116.17	39.09	67.23
Rights of use assets	86.40	78.58	180.62	196.56
Total	753.21	902.40	1,193.20	1,218.24

RELATED PARTY TRANSACTIONS

We enter into various transactions with related parties in the ordinary course of business. These transactions principally include sale of goods and services to entities where any of our KMPs or their relatives have control or significant influence, sale of goods to subsidiaries and purchase of goods from subsidiaries, dividend paid to the KMPs, investments made in the form of compulsory convertible debentures in one of our Group Companies, rent paid to KMPs, sale of property, plant and equipment assets to KMPs, loan taken from related parties and loan repaid related parties, employee advance to related parties, remuneration paid to KMPs and guarantees given to lenders against borrowings.

In Fiscal 2020, 2021 and 2022 and in the three months ended June 30, 2022, the aggregate amount of such related party transactions was $\mathbf{\xi}$ (63.10) million, $\mathbf{\xi}$ (31.71) million, $\mathbf{\xi}$ (83.44) million and $\mathbf{\xi}$ (26.99) million, respectively. The percentage of the aggregate value of such related party transactions to our revenue from operations in Fiscal 2020, 2021 and 2022 and in the three months ended June 30, 2022 was (1.71)%, (0.75)%, (1.18)% and (1.35)%, respectively.

For further information relating to our related party transactions, see "Financial Statements – Annexure VI – Note 30-Related Party Disclosures" on page 326.

AUDITOR'S OBSERVATIONS

There have been no reservations/ qualifications/ adverse remarks/ matters of emphasis highlighted by our Statutory Auditors in their reports on the audited financial statements as of and for the years ended March 31, 2020, 2021 and 2022 and in the three months ended June 30, 2022.

QUANTITATIVE AND QUALITATIVE DISCLOSURES ABOUT MARKET RISK

Our activities expose us to market risk, liquidity risk and credit risk. Our board of directors has overall responsibility for the establishment and oversight of our risk management framework.

Market Risk

Market risk is the risk that the fair value of future cash flows of a financial instrument will fluctuate because of changes in market prices. Market risk comprises two types of risk: interest rate risk and currency rate risk. Financial instruments affected by market risk include loans and borrowings, deposits and advances.

Interest rate risk

Interest rate risk is the risk that the fair value or future cash flows of a financial instrument will fluctuate because of changes in market interest rates. Our exposure to the risk of changes in market interest rates relates primarily to our debt obligations with floating interest rates.

Foreign Currency Risk

Foreign currency risk is the risk that the fair value or future cash flows of an exposure will fluctuate because of changes in foreign exchange rates. Our exposure to the risk of changes in foreign exchange rates relates primarily to our operating activities (when revenue or expense is denominated in a foreign currency) and the Group's net investments in foreign subsidiaries.

Credit Risk

Credit risk is the risk that counterparty will not meet its obligations under a financial instrument or customer contract, leading to a financial loss. We are exposed to credit risk from our operating activities (primarily trade receivables) and from our investing activities, deposits with banks and financial institutions, foreign exchange transactions and other financial instruments.

Customer credit risk is managed by each business unit subject to our established policy, procedures and control relating to customer credit risk management. Credit quality of a customer is assessed based on an extensive credit rating scorecard and individual credit limits are defined in accordance with this assessment. Outstanding customer receivables are regularly monitored. An impairment analysis is performed at each reporting date on an individual basis for major clients. In addition, a large number of minor receivables are grouped into homogenous groups and assessed for impairment collectively. The calculation is based on exchange losses historical data.

We do not hold collateral as security. We evaluate the concentration of risk with respect to trade receivables as low, as our customers (which are in the nature of reputed banking and financial institutions) are located in several jurisdictions and industries and operate in largely independent markets.

Credit risk from balances with banks and financial institutions is managed by our treasury department. Investments of surplus funds are made only with approved counterparties and within credit limits assigned to each counterparty. Counterparty credit limits are reviewed by the management on an annual basis, and may be updated throughout the year subject to approval of the finance committee. The limits are set to minimise the concentration of risks and therefore mitigate financial loss through counterparty's potential failure to make payments.

Liquidity Risk

Liquidity risk is the risk that we may not be able to meet our present and future cash and collateral obligations without incurring unacceptable losses. Our objective is to, at all times maintain optimum levels of liquidity to meet cash and collateral requirements. We closely monitor our liquidity position and deploy a robust cash management system. We maintain adequate sources of financing including loans, debt, and overdraft from both domestic and international banks at an optimised cost.

CHANGES IN ACCOUNTING POLICIES

Other than as required for the preparation of our Restated Consolidated Financial Statements, there have been no changes in our accounting policies during Fiscals 2020, 2021 and 2022, and the three months ended June 30, 2022.

UNUSUAL OR INFREQUENT EVENTS OR TRANSACTIONS

Except as described in this Red Herring Prospectus, to our knowledge, there have been no unusual or infrequent events or transactions that have in the past or may in the future affect our business operations or future financial performance.

SIGNIFICANT ECONOMIC CHANGES THAT MATERIALLY AFFECT OR ARE LIKELY TO AFFECT INCOME FROM CONTINUING OPERATIONS

Our business has been subject, and we expect it to continue to be subject, to significant economic changes that materially affect or are likely to affect income from continuing operations identified above in "Management's Discussion and Analysis of Financial Condition and Results of Operations – Significant Factors Affecting our Results of Operations" and the uncertainties described in "Risk Factors" on pages 360 and 37, respectively.

KNOWN TRENDS OR UNCERTAINTIES

Our business has been subject, and we expect it to continue to be subject, to significant economic changes arising from the trends identified above in "*Management's Discussion and Analysis of Financial Condition and Results of Operations – Significant Factors Affecting our Results of Operations*" and the uncertainties described in "*Risk Factors*" on pages 360 and 37, respectively. To our knowledge, except as discussed in this Red Herring Prospectus, there are no known trends or uncertainties that have or had or are expected to have a material adverse impact on revenues or income of our Company from continuing operations.

FUTURE RELATIONSHIP BETWEEN COST AND INCOME

Other than as described in "*Risk Factors*", "*Our Business*" and "*Management's Discussion and Analysis of Financial Condition and Results of Operations*" on pages 37, 196 and 356, respectively, to our knowledge there are no known factors that may adversely affect our business prospects, results of operations and financial condition.

NEW PRODUCTS OR BUSINESS SEGMENTS

Except as set out in this Red Herring Prospectus, we have not announced and do not expect to announce in the near future any new business segments.

COMPETITIVE CONDITIONS

We operate in a competitive environment. See "Our Business", "Industry Overview" and "Risk Factors" on pages 196, 156 and 37, respectively, for further information on competitive conditions that we face across our various business verticals.

EXTENT TO WHICH MATERIAL INCREASES IN NET SALES OR REVENUE ARE DUE TO INCREASED SALES VOLUME, INTRODUCTION OF NEW PRODUCTS OR SERVICES OR INCREASED SALES PRICES

Changes in revenue in the last three Fiscals and three months ended June 30, 2022 are as described in "Management's Discussion and Analysis of Financial Condition and Results of Operations – Fiscal 2022 compared to Fiscal 2021", "Management's Discussion and Analysis of Financial Condition and Results of Operations – Fiscal 2021 compared to Fiscal 2020" and "Management's Discussion and Analysis of Financial Condition and Results of Operations – Fiscal 2021 compared to Fiscal 2020" and "Management's Discussion and Analysis of Financial Condition and Results of Operations – Three months ended June 30, 2022" above on pages 379, 381 and 384, respectively.

SEGMENT REPORTING

We primarily operate in the electronics manufacturing segment. Based on the management approach as defined in Ind AS 108 – Operating Segments, the chief operating decision maker evaluates our performance and allocates resources based on an analysis of various performance indicators by geographical segments.

Accordingly, we have identified India and outside India as our reportable geographic segments. As expenses, assets and liabilities are not separately identified for the individual segments, these are considered as common cost and unallocated. Hence, information with respect to revenue alone is provided by the Company for the geographical segments identified.

Geographic Segment	Fiscal 2020	Fiscal 2021	Fiscal 2022	Three months ended June 30, 2022
		(₹ mi	llion)	
Outside India	755.24	1,078.48	1,411.77	252.59
In India	2,927.14	3,127.79	5,650.72	1,740.08
Total	3,682.38	4,206.27	7,062.49	1,992.67

For further information, see "Financial Statements – Annexure VI – Note 31-Segment information" on page 330.

SIGNIFICANT DEVELOPMENTS AFTER JUNE 30, 2022 THAT MAY AFFECT OUR FUTURE RESULTS OF OPERATIONS

Except as disclosed above and elsewhere in this Red Herring Prospectus, to our knowledge no circumstances have arisen since June 30, 2022 that could materially and adversely affect or are likely to affect, our operations or profitability, or the value of our assets or our ability to pay our material liabilities within the next 12 months.

CAPITALISATION STATEMENT

The following table sets forth our capitalisation derived from our Restated Consolidated Financial Statements as at June 30, 2022, and as adjusted for the Offer. This table should be read in conjunction with "*Management's Discussion and Analysis of Financial Condition and Results of Operations*", "*Financial Statements*" and "*Risk Factors*" on pages 356, 280, and 37, respectively.

Particulars	Pre-Offer as at June 30, 2022 (in ₹ million)	As adjusted for the Offer*
Total borrowings:		
Non-current borrowings (A)	325.45	[•]
Current borrowings (B)	1,538.31	[•]
Total borrowings (C)	1,863.76	[•]
Total equity:		
Equity share capital	461.58	[•]
Instruments entirely equity in nature [#]	3.79	
Other equity	1,661.84	[•]
Less: Non free reserves	7.18	
Total Equity attributable to the owners of the Company (D)	2,120.03	[•]
Total non – current borrowings / total equity attributable to the owners of the Company (A/D)	0.15	[•]
Total borrowings / total equity attributable to the owners of the Company (C/D)	0.88	[•]

*Post-Offer capitalisation will be determined after finalisation of Offer Price.

Instruments entirely equity in nature represents sum total of Series B Compulsory Convertible Preference Shares and Series C Compulsory Convertible Preference Shares.

Notes

- 1. The above information has been extracted from the Restated Consolidated Financial Statements of Kaynes Technology India Limited ('the Company') prepared in connection with the proposed initial public offering of equity shares of the Company ('the Offer'). The Restated Consolidated Financial Statements were approved by the Board of Directors on September 17, 2022.
- 2. The above terms carry the meaning as per division II of Schedule III to the Companies Act, 2013 (as amended).
- 3. Our Company has, in consultation with the BRLMs, undertaken the Pre-IPO Placement of 2,338,760 Equity Shares aggregating to \gtrless 1,300.00 million at a price of \gtrless 555.85 per Equity Share (including a premium of \gtrless 545.85 per Equity Share), pursuant to which the pre-Offer Total Equity attituable to the owners of the Company has increased from \gtrless 2,120.03 million to \gtrless 3,420.03 million.

Changes in the share capital since June 30, 2022

Particulars	Equity Shares	Compulsorily Convertible Preference Shares
As at June 30, 2022	46,158,006	379,146
Equity Shares issued post June 30, 2022	-	-
Bonus shares issued post June 30, 2022	-	-
CCPS converted post June 30, 2022	616,770	(379,146)
CCPS issued post June 30, 2022	-	-
Pre-IPO Placement	2,338,760	
Total	49,113,536	-

FINANCIAL INDEBTEDNESS

Our Company and Subsidiaries avail loans in the ordinary course of business for purposes such as, *inter alia*, meeting their working capital requirements, reimbursement of capital expenditure and for general corporate purposes. Our Company and Subsidiaries have obtained the necessary consents required under the relevant loan documentation for undertaking activities in relation to the Offer, including but not limited to, effecting a change in our shareholding pattern, amending constitutional documents including the memorandum of association and articles of association, changing the Board composition, and so on. For details regarding the borrowing powers of our Board, see "*Our Management – Borrowing Powers of Board*" and "*Risk Factors*" on pages 263 and 37 respectively.

As on August 31, 2022, the aggregated outstanding borrowings of our Company and Subsidiaries amounted to ₹2,883.71 million on a consolidated basis. Set forth below is a brief summary of our aggregate borrowings:

Category of Borrowings	Sanctioned Amount (in ₹ million)	Outstanding Amount (in ₹ million)
	Fund Based Borrowings	×
Cash credit ⁽¹⁾		464.02
Working Capital Demand Loan ⁽¹⁾	1,200.00	539.98
Packing Credit ⁽¹⁾		95.65
Cash credit	530.00	517.28
Packing Credit	180.00	179.01
Overdraft	-	-
Term loan	586.66	369.95
Vendor Financing Scheme	-	-
Customer Bill Discounting	890.00	582.33
Debentures ⁽³⁾	170.00	22.31
Unsecured Loans	74.60	56.40
Sub-total (A)	3,631.26	2,826.93
	Non-Fund Based Borrowings	
Bank Guarantee ⁽²⁾	100.00	32.78
Letter of Credit ⁽²⁾	100.00	24.00
Sub-total (B)	100.00	56.78
Total (A+B)	3,731.26	2,883.71

(1) Sanction of \gtrless 1,200 million includes the following:

a) Cash credit – ₹ 1,200 million (HDFC Bank ₹ 900- Million and IndusInd Bank – ₹ 300 million).

b) Working Capital Demand Loan (Sub-limit to HDFC bank Cash Credit Limit) – ₹ 900 million.

c) Packing Credit (Sub-limit to IndusInd Bank Cash Credit Limit) – ₹ 300 million

(2) Sanction of \notin 100 million includes the following:

a) Bank Guarantee/Letter of Credit Limit of ₹ 100 million from HDFC Bank which is sub-limit to Cash Credit Limit.

b) Bank Guarantee (Sub-limit to Letter of Credit limit from Canara Bank) – ₹60 million.

(3) As of the Date of the RHP the debentures have been fully repaid and the Company is in the process of filing for satisfaction of charge with the ROC.

^As certified by K.P. Rao & Co., Chartered Accountants by way of certificate dated November 1, 2022.

Principal terms of the facilities sanctioned to our Company and Subsidiaries:

The details provided below are indicative and there may be additional terms, conditions and requirements under the various borrowing arrangements entered into by our Company and Subsidiaries.

1. *Interest:* In terms of the facilities availed by us, the interest rate is typically the base rate of a specified lender and spread per annum, subject to a minimum interest rate.

The spread varies amongst different facilities and typically ranges from 4.77 % to 16.00 % per annum in case of our Company and 3.25 % to 7.40 % in case of our Subsidiaries.

- 2. *Tenor:* The tenor of the borrowings typically ranges from one year to six years.
- 3. Security: In terms of our borrowings where security needs to be created, we are typically required to, inter alia:
 - a) Create pari-passu first charge on fixed and current assets;
 - b) Create pari-passu second charge on fixed and current assets;
 - c) Hypothecation on plant and machinery;

- d) Charge over leasehold rights and on property owned by our Company;
- e) Cash margins;
- f) Personal guarantees by our Individual Promoters; and
- g) Deposit under lien for various amounts.

This is an indicative list and there may be additional requirements for creation of security under the various borrowing arrangements entered into by us.

- 4. *Pre-payment:* The prepayment fee or penalty applicable under certain loans ranges from 0.00% to 2.00% of the sanctioned amount or outstanding amount being prepaid, as applicable.
- 5. *Penal Interest:* In the event of non-payment of interest or default in payment of facilities on due date or on expiry of working capital limits, penal interest is typically charged at a percentage over and above the applicable interest rate, on the overdue amount, which ranges from 2 % per annum to 5 % per annum.

Further, penalty may also be levied by the banks at a fixed amount or at specified percentage, under relevant facility agreements, on occurrenceof certain events *inter-alia* delay in submission of stock statements, additional insurance cover on security, non- submission of documents, breach of covenants *etc*.

- 6. *Re-payment:* Certain facilities are repayable on demand.
- 7. *Events of Default:* Borrowing arrangements entered into by us contain certain standard events of default, including, *inter alia:*
 - a) Occurrence of default in the payment of any monies in respect of the facilities on the due dates (whether at stated maturity, by acceleration or otherwise) for payment thereof or otherwise.
 - b) Default in the performance of any covenant, condition, or agreement on the part of the borrower in accordance with transaction documents.
 - c) Our Company, voluntarily or involuntarily becoming the subject of proceedings under any bankruptcy or insolvency law, or voluntarily or involuntarily being dissolved, bankrupt or insolvent.
 - d) Our Company misuses the credit facilities or any part thereof for any purpose other than for which credit facilities have been sanctioned.

The details above are indicative and there may be additional terms that may amount to an event of default under the various borrowing arrangements entered into by us.

- 8. *Restrictive Covenants:* Certain borrowing arrangements entered into by us contain restrictive covenants, including, inter alia, that borrowers without our Company shall require prior written consent or intimation from the lenders to undertake the following activities:
 - a) Enter into any merger or amalgamation, do a buy-back acquisition, re-organization and/or disposition of assets of our Company;
 - b) Change the general nature of its business or undertake any expansion or invest in any other entity;
 - c) Permit any change in its ownership or control or management or enter into arrangement whereby its business or operations are managed or controlled, directly or indirectly by any other person;
 - d) Make any amendments to its constitutional documents including the memorandum of association and articles of association of our Company;
 - e) Opening current account with another bank or a bank which is not a consortium/MBA;
 - f) Prepay outstanding principal amount together with interest thereon;
 - g) Change equity, management and operating structure of the Company;
 - h) Effect any material changes in the shareholding of the borrower;
 - i) Make any corporate investments or investment by way of share capital or debentures or advance funds or monies to or place deposits with, any other company, body, person or concern.

This is an indicative list and there may be additional restrictive covenants under the various borrowing agreements entered into by us. For details, see "*Risk Factors*" on page 37.

Additionally, our Company had entered into a Debenture Trust Deed dated July 12, 2018 with Infrastructure Leasing & Financial Services Limited (Vistra ITCL (India) Limited as trustee) for fully paid, unlisted, rated, secured, redeemable non-convertible debentures of face value of \gtrless 0.1 million, aggregating up to \gtrless 170 million, ("**NCDs**"). The applicable interest rate on this NCDs was 16 % simple interest with a tenor of four years. The NCDs remained subject to certain restrictive

covenants and events of default, including, applicability of prepayment premium. As of the date of this Red Herring Prospectus the NCDs have been fully repaid and the Company is in the process of filing for satisfaction of charge with the ROC.

SECTION VI: LEGAL AND OTHER INFORMATION

OUTSTANDING LITIGATION AND OTHER MATERIAL DEVELOPMENTS

Except as stated below there are no outstanding (i) criminal proceedings involving our Company, Subsidiaries, Directors, or Promoters ("**Relevant Parties**"); (ii) actions by statutory or regulatory authorities involving the Relevant Parties; (iii) outstanding claims relating to direct and indirect taxes involving the Relevant Parties; and (iv) other pending litigation as determined to be material by our Board pursuant to the Materiality Policy (as disclosed herein below); or (v) litigation involving our Group Company which has a material impact on our Company. Further, except as stated in this section, there are no disciplinary actions including penalties imposed by SEBI or stock exchanges against our Promoters in the last five Financial Years including any outstanding action.

For the purposes of (iv) above in terms of the Materiality Policy adopted by a resolution of our Board dated February 21, 2022:

Any pending litigation or arbitration proceedings (other than litigations mentioned in point (i) to (iii) above) involving our Company, Subsidiaries, Directors and Promoters shall be considered "material" for the purposes of disclosure in this Red Herring Prospectus, if:

- (a) the aggregate monetary claim made by or against the Relevant Parties, as the case may be, in any such pending litigation or arbitration proceeding is in excess of 10 % of the profit after tax (on a consolidated basis) of the Company, in the most recently completed Financial Year as per the Restated Consolidated Financial Statements, which is \gtrless 41.67 million; or
- (b) in such litigation the monetary liability is not quantifiable, or which does not fulfil the threshold specified in (a) above, but the outcome of which could, nonetheless, have a material adverse effect on the business, operations, performance, prospects, financial position or reputation of our Company,

have been considered "material" and accordingly have been disclosed in this Red Herring Prospectus.

For the purposes of the above, pre-litigation notices received by the Relevant Parties (excluding those notices issued by statutory or regulatory or taxation authorities or notices threatening criminal action) have not and shall not, unless otherwise decided by our Board, be considered material until such time that any of the Relevant Parties, as the case may be, is impleaded as a defendant in litigation before any judicial or arbitral forum.

Except as stated in this section, there are no outstanding material dues to creditors of our Company. Further, in accordance with the Materiality Policy, our Company has considered such creditors 'material' to whom the amount due is equal to or in excess of 5 % of the total consolidated trade payables of our Company as of the end of the most recent period covered in the Restated Consolidated Financial Statements. The consolidated trade payables of our Company as on June 30, 2022 was ₹ 2,706.89 million. Accordingly, a creditor has been considered 'material' if the amount due to such creditor exceeds ₹ 135.34 million as on June 30, 2022.

Unless stated to the contrary, the information provided below is as of the date of this Red Herring Prospectus. All terms defined in a particular litigation disclosure below are for that particular litigation only.

Litigation involving our Company

Litigation against our Company

A. Outstanding criminal proceedings

NIL

B. Actions involving regulatory or statutory authorities

NIL

C. Outstanding material civil litigation

NIL

Litigation by our Company

A. Outstanding criminal proceedings

Nil

B. Actions involving regulatory or statutory authorities

Nil

C. Outstanding material civil litigation

Nil

Litigation involving our Subsidiary

Litigation against our Subsidiary

A. Outstanding criminal proceedings

NIL

B. Actions initiated by regulatory or statutory authorities

NIL

C. Outstanding material civil litigation

NIL

Litigation by our Subsidiary

A. Outstanding criminal proceedings

NIL

B. Outstanding material civil litigation

NIL

Litigation involving our Promoters

As on the date of this Red Herring Prospectus, there are no outstanding civil, criminal or tax litigations involving our Promoters. Further, no actions have been initiated against our Promoters by any regulatory/ statutory authorities and there are no disciplinary actions including penalties imposed by the SEBI or the stock exchanges against our Promoters in the last five financial years including any outstanding action.

Litigation involving our Directors

As on the date of this Red Herring Prospectus, there are no outstanding civil, criminal or tax litigations involving our Directors. Further, no actions have been initiated against our Directors by any regulatory/ statutory authorities.

Outstanding litigation involving our Group Company which has a material impact on our Company

As on the date of this Red Herring Prospectus, our Group Company is not party to any pending litigation which will have a material impact on our Company.

Tax Proceedings

Except as disclosed below, there are no outstanding tax proceedings involving our Company, Subsidiaries, Directors or Promoters.

		(in ₹ million)
Nature of cases	Number of cases	Amount involved*
Company		
Direct Tax	5	17.53
Indirect Tax	12	58.82
Subsidiaries		
Direct Tax	Nil	Nil
Indirect Tax	2	0.58
Directors		
Direct Tax	Nil	Nil
Indirect Tax	Nil	Nil
Promoter		
Direct Tax	Nil	Nil
Indirect Tax	Nil	Nil
Total	19	76.93

* To the extent quantifiable.

Outstanding dues to Creditors

As per the Materiality Policy, creditors to whom an amount exceeding 5 % of the total consolidated trade payables of our Company as of the end of the most recent period covered in the Restated Consolidated Financial Statements, i.e. as of June 30, 2022, were considered 'material' creditors. Based on the above, there are 4 material creditors of our Company as on June 30, 2022, to whom an aggregate amount of ₹ 749.78 million was outstanding. Based on this criterion, details of outstanding dues (trade payables) owed to micro, small and medium enterprises (as defined under Section 2 of the Micro, Small and Medium Enterprises Development Act, 2006), material creditors and other creditors, as at June 30, 2022 by our Company, are set out below:

Type of creditors	Number of creditors	Amount involved (in ₹ million)
Micro, small and medium enterprises	78	74.30
Material creditors	4	749.78
Other creditors	2,231	1,882.81
Total	2,313	2,706.89

The details pertaining to net outstanding dues towards our material creditors are available on the website of our Company at https://kaynestechnology.co.in/investors.

Material Developments

Other than as stated in "Management's Discussion and Analysis of Financial Condition and Results of Operations--Significant Developments after June 30, 2022 that may affect our future results of operations" on page 390, there have not arisen, since the date of the last financial information disclosed in this Red Herring Prospectus, any circumstances which materially and adversely affect, or are likely to affect, our operations, our profitability taken as a whole or the value of our consolidated assets or our ability to pay our liabilities within the next 12 months.

GOVERNMENT AND OTHER APPROVALS

Our business requires various approvals, licenses, consents, registrations, and permits issued by relevant regulatory authorities under various rules and regulations. We have set out below an indicative list of material consents, licenses, permissions, registrations, and approvals from the Government of India, various governmental agencies and other statutory and/ or regulatory authorities obtained by our Company which are considered necessary for the purpose of undertaking our business activities. Other than as stated below, no further material approvals from any regulatory authority are required to undertake the Offer or continue such business activities. In addition, certain of our material approvals may have expired or may expire in the ordinary course of business, from time to time and our Company, have either already made an application to the appropriate authorities for renewal of such material approvals or are in the process of making such renewal applications. For details in connection with the applicable regulatory and legal framework, see "Risk Factors" and "Key Regulations and Policies" on pages 37 and 233, respectively.

For Issue related approvals, see "Other Regulatory and Statutory Disclosures" on page 404 and for incorporation details of our Company, see "History and Certain Corporate Matters" on page 241.

In view of the key approvals listed below, our Company can undertake this Offer, current business activities and operations.

I. Material approvals in relation to the Offer

For the approvals and authorisations obtained by our Company in relation to the Offer, see "Other Regulatory and Statutory Disclosures – Authority for the Offer" on page 404.

II. Incorporation details of our Company

- 1. Certificate of incorporation dated March 28, 2008 issued by the RoC to our Company, in the name of '*Kaynes Technology India Private Limited*'.
- 2. Fresh certificate of incorporation dated March 31, 2022 issued by RoC, consequent upon change of the name from '*Kaynes Technology India Private Limited*' to '*Kaynes Technology India Limited*', pursuant to conversion of our Company from private limited company to a public limited company.
- 3. The CIN of our Company is U29128KA2008PLC045825.

III. Material approvals in relation to our Company

Our Company has received the following material approvals, licenses, consents, registrations, and permits pertaining to our business:

A. Tax related approvals

- 1. Permanent Account Number AADCK3295K issued by the Income Tax Department, Government of India, under the Income Tax Act, 1961.
- 2. Tax Deduction and Collection Account Number BLRK08538F issued by the Income Tax Department under Income-Tax Act, 1961.
- 3. Our Company has obtained GST registration numbers under the applicable provisions of the GST legislations applicable in the states and union territories where we operate. The GST registration number of our Company is 29AADCK3295K1Z1, for the state of Karnataka, where our Corporate Office and Registered Office is located.
- 4. Importer-Exporter Code (IEC) number is 0708003184, which is issued by the Office of Additional Director General of Foreign Trade, Bengaluru under the Foreign Trade (Development and Regulation) Act, *1992*.

В.	Material approvals in relati	ons to our manufacturing facilities:
<i>D</i> .	mater tal approvato in retain	sub to out manufacturing factures.

Consents		Date of validity								
	Mysuru, Karnataka- Unit I	Mysuru, Karnataka - Unit II	Parwanoo, Himachal Pradesh	Selaqui, Uttarakhand	Bengaluru, Karnataka – Unit I	Bengaluru, Karnataka – Unit II	Chennai, Tamil Nadu	Manesar, Haryana		
Material approve							1			
Consent to operate issued by the respective pollution control board under the Water (Prevention and Control of Pollution) Act, 1974 and environmental clearances	Please refer 'Material approvals applied for by our Company but not received or required by Company but not applied for' on page 403.	December 31, 2023	March 31, 2025	Exempted	December 31, 2027	September 30, 2028	Exempted	Exempted		
Consent to operate issued by the respective pollution control board under the Air (Prevention and Control of Pollution) Act, 1981	Please refer 'Material approvals applied for by our Company but not received or required by Company but not applied for' on page 403.	December 31, 2023	March 31, 2025	Exempted	December 31, 2027	September 30, 2028	Exempted	Exempted		
Authorisation for generation, storage and disposal of hazardous wastes under the Hazardous and Other Wastes (Management and Transboundary Movement) Rules, 2016	Please refer 'Material approvals applied for by our Company but not received or required by Company but not applied for' on page 403.	December 31, 2022	March 31, 2027	NA	December 31, 2023	Valid until revoked	NA	NA		
License to work a factory issued by the relevant State Government under the Factories Act, 1948	December 31, 2022	December 31, 2022	December 31, 2026	December 31, 2023	December 31, 2023	December 31, 2024	December 31, 2022	December 31, 2022		
Green card for 100% export- oriented unit issued by Department of	August 10, 2025	NA	NA	NA	NA	NA	December 14, 2024	NA		

Consents	Date of validity									
	Mysuru, Karnataka- Unit I	Mysuru, Karnataka - Unit II	Parwanoo, Himachal Pradesh	Selaqui, Uttarakhand	Bengaluru, Karnataka – Unit I	Bengaluru, Karnataka – Unit II	Chennai, Tamil Nadu	Manesar, Haryana		
Commerce, Government of India										
Registration cum membership certificate issued by Electronics & Computer Software Export Promotion Council, Department of Information Technology, Government of India	March 31, 2023	NA	NA	NA	NA	NA	NA	NA		
Authorised economic operator- T1 certificate issued by Central Board of Indirect Taxes and Customs, Ministry of Finance under CBIC circular number 33/2020 dated July 22, 2016	February 20, 2023	NA	NA	NA	NA	NA	NA	NA		
No objection certificate issued by the fire department of the local municipal corporations of the respective states	February 2, 2023	NA	August 6, 2023	NA	NA	NA	NA	November 26, 2022		
Registrations/ verifications under the Legal Metrology Act	May 31, 2023	NA	NA	NA	NA	NA	NA	NA		
Food License issued by the Department of Food Safety and Drug Administration, Government of India under Food Safety	June 14, 2026	NA	NA	NA	NA	NA	NA	NA		

Consents	Date of validity									
	Mysuru, Karnataka- Unit I	Mysuru, Karnataka - Unit II	Parwanoo, Himachal Pradesh	Selaqui, Uttarakhand	Bengaluru, Karnataka – Unit I	Bengaluru, Karnataka – Unit II	Chennai, Tamil Nadu	Manesar, Haryana		
and Standards Act, 2006										
Certificate of audit of management system issued by Bureau Veritas Certification Holding SAS- UK Branch	Refer foot note (1)	Refer foot note (2)	Refer foot note (3)	Unit not certified	Refer foot note (4)	Refer foot note (5)	Refer foot note (6)	Refer foot note (7)		
Certificate of audit of management system issued by DQS Incorporation, USA	Refer foot note (8)	NA	NA	NA	NA	NA	NA	NA		
Certificate of audit of management system issued by Intertek India Private Limited	Refer foot note (9)	NA	NA	NA	NA	NA	NA	NA		
Certificate of audit of management system issued by Nadcap Management Council, PRI	August 31, 2023	NA	NA	NA	NA	NA	NA	NA		
Certificate of registration issued by the Employees' Provident Fund Organization under the Employees' Provident Fund and Miscellaneous Provisions Act, 1952	Until surrender /revocation	Until surrender /revocation	Until surrender /revocation	Until surrender /revocation	Until surrender /revocation	Until surrender /revocation	Until surrender /revocation	Until surrender /revocation		
Labour and con	nmercial appr	ovals								
Certificate of registration issued by Employees' State Insurance Corporation under the Employees	Until surrender /revocation	Until surrender /revocation	Until surrender /revocation	Until surrender /revocation	Until surrender /revocation	Until surrender /revocation	Until surrender /revocation	Until surrender /revocation		

Consents	Date of validity							
	Mysuru, Karnataka- Unit I	Mysuru, Karnataka - Unit II	Parwanoo, Himachal Pradesh	Selaqui, Uttarakhand	Bengaluru, Karnataka – Unit I	Bengaluru, Karnataka – Unit II	Chennai, Tamil Nadu	Manesar, Haryana
State Insurance Act, 1948								
Certificate of registration issued by the labour department of the state under the Contract Labour (Regulation and Abolition) Act, 1970	March 31, 2024	March 31, 2024	NA	NA	NA	NA	NA	Until surrender/revocation.

(1)Certification standard (a) BS EN ISO 9001: 2015 and EN 9100: 2018 valid till March 3, 2025 (b) SA 8000: 2014 valid till September 27, 2024 (c) IATF 16949 -First Edition December 10, 2023 (d) ISO 9001: 2015, ISO 14001: 2015 & ISO 45001: 2018 valid till March 1, 2024 (e) IRIS Certification Conformity Assessment: 2020 and based on ISO/TS 22163:2017 valid till January 6, 2024.

(2) Certification Standard (a) ISO 9001: 2015, ISO 14001: 2015 & ISO 45001: 2018 valid till March 1, 2024 (b) IATF 16949 – First Edition valid till September 6, 2024

(3)Certification Standard (a) ISO 9001: 2015, ISO 14001: 2015 & ISO 45001: 2018 valid till March 1, 2024

Certification Standard (a) ISO 9001: 2015, ISO 14001: 2015 & ISO 45001: 2018 valid till March 1, 2024 (b) EN 9100:2018 or AS9100D valid till March 3, 2025 (4)Certification Standard IATF 16949 valid till April 12, 2025 (5)

Certification Standard (a) ISO 9001: 2015, ISO 14001: 2015 & ISO 45001: 2018 valid till March 1, 2024, and (b) IATF 16949 - First Edition is valid till July 8, (6) 2024

Certification Standard (a) ISO 9001: 2015, ISO 14001: 2015 & ISO 45001: 2018 valid till March 1, 2024, and (b) IATF 16949 – First Edition is valid till December (7)3, 2023

Certification Standard (a) IEC 61340-5-1:2016 is valid till March 3, 2023 (b) ANSI ESD S20.20-2014 is valid till March 3, 2023 (8)

(9)Certification Standard (a) ISO 13485:2016 is valid till November 12, 2022

С. Material approvals in relation to our service centres

Consent	Date of validity				
	Kochi, Kerela	Navi Mumbai, Maharashtra			
Certificate of registration issued by the Employees' Provident Fund Organization under the Employees' Provident Fund and Miscellaneous Provisions Act, 1952	Until surrender /revocation	Until surrender /revocation			
Certificate of registration issued by Employees' State Insurance Corporation under the Employees State Insurance Act, 1948	Until surrender /revocation	Until surrender /revocation			
Certificate of Registration under the Shops and Establishment Acts of the respective states	December 31, 2022	Until surrender /revocation			
Certificate of audit of management system issued by Bureau Veritas Certification Holding SAS- UK Branch	NA	Refer foot note (1)			

Certification Standard BS EN ISO 9001:2015 and EN 9110:2018 or AS9110C valid till June 27, 2024. (1)

(2) Please see, "Risk Factors - We are subject to extensive government regulation and if we fail to obtain, maintain or renew our statutory and regulatory licenses, permits and approvals required to operate our business, results of operations and cash flows may be adversely affected" on page 76.

IV. **Approvals in relation to our Products**

1. License (to sell, stock or exhibit (or offer) for sale or distribute by wholesale, certain drugs) KA-MY2-191665 issued by government of Karnataka under Drugs and Cosmetics Act, 1940 and rules there under is valid till June 10, 2025;

License (to sell, stock or exhibit (or offer) for sale or distribute by wholesale, certain drugs) KA-MY2-191666 2. issued by government of Karnataka under Drugs and Cosmetics Act, 1940 and rules there under is valid till June 10, 2025.

V. Material approvals applied for by our Company but not received, or required by Company but not applied for

Sr. No.	Location of manufacturing facility	Nature of approval							
	Approvals expired but not applied								
1	1 Mysuru, Karnataka-Unit I Authorisation for generation, storage and disposal of hazardous was under the Hazardous and Other Wastes (Management and Transbourn Movement) Rules, 2016								
2	Mysuru, Karnataka-Unit I	Certificate of Accreditation by the U. R. Rao Satellite Centre, Bangalore for the Automated Reflow Soldering & Assembly Wiring of Onboard Electronic Packages for spacecraft application.							
	Арри	rovals applied for but not received							
3	Mysuru, Karnataka-Unit I	Consent to operate issued by the respective pollution control board under the Water (Prevention and Control of Pollution) Act, 1974 and environmental clearances							
4	Mysuru, Karnataka-Unit I	Consent to operate issued by the respective pollution control board under the Air (Prevention and Control of Pollution) Act, 1981							

VI. **Intellectual Property Rights**

As on the date of this Red Herring Prospectus, our Company together with our Subsidiary have been granted 4

(four) trade marks registered under the Trade Marks Act, 1999. This includes our logo artwork and the text "Kaynes Technology", registered under Class 9 with the Registrar of Trade Marks in India under the Trademarks Act, 1999. These are registered trade marks and are valid as on the date of this Red Herring Prospectus.

OTHER REGULATORY AND STATUTORY DISCLOSURES

Authority for the Offer

Our Board has approved the Offer pursuant to the resolution passed at its meeting held on March 31, 2022 and our Shareholders have approved the Fresh Issue pursuant to a resolution dated April 1, 2022 in terms of Section 62(1)(c) of the Companies Act, 2013. Further, our Board has taken on record the approval for the Offer for Sale by the Selling Shareholders pursuant to its resolution dated April 8, 2022. The Draft Red Herring Prospectus has been approved by our Board pursuant to a resolution passed on April 13, 2022. Further, the Board has approved this Red Herring Prospectus pursuant to resolutions dated November 1, 2022. The Board has approved the Employee Reservation Portion pursuant to resolution dated November 1, 2022.

Each of the Selling Shareholders has, severally and not jointly, authorized and confirmed inclusion of their portion of the Offered Shares as part of the Offer for Sale, as set out below:

Name of the Selling Shareholder	Number of Offered Shares	Date of Selling Shareholders' Consent Letter
Ramesh Kunhikannan	2,084,664	April 7, 2022 and October 21, 2022
Freny Firoze Irani	3,500,000	April 7, 2022 and October 21, 2022
Total	5,584,664	-

For details, see "The Offer" on page 87.

Our Company has received in-principle approvals from BSE and NSE for the listing of the Equity Shares pursuant to their letters dated May 30, 2022 and May 31, 2022, respectively.

Prohibition by SEBI or other Governmental Authorities

Our Company, Promoters, members of the Promoter Group, Directors, persons in control of our Company and the persons in control of our Promoters are not prohibited from accessing the capital market or debarred from buying, selling or dealing in securities under any order or direction passed by SEBI or any securities market regulator in any other jurisdiction or any other authority/court.

None of the companies with which our Promoters and Directors are associated with as promoters, directors or persons in control have been debarred from accessing capital markets under any order or direction passed by SEBI or any other authorities.

None of our Directors are associated with securities market related business, in any manner and there has been no outstanding actions initiated by SEBI against our Directors in the five years preceding the date of this Red Herring Prospectus.

Our Company, Promoters, members of the Promoter Group, Selling Shareholders or Directors have not been declared as Wilful Defaulters or Fraudulent Borrower by any bank or financial institution or consortium thereof in accordance with the guidelines on Wilful Defaulters or Fraudulent Borrower issued by the RBI in terms of RBI master circular dated July 1, 2016.

Our Promoters or Directors have not been declared as fugitive economic offenders under section 12 of the Fugitive Economic Offenders Act, 2018.

Each of the Selling Shareholders confirm that they have not been prohibited from accessing the capital market or debarred from buying, selling or dealing in securities under any order or direction passed by SEBI or any other governmental authority in India.

Confirmation under Companies (Significant Beneficial Owners) Rules, 2018

Our Company, Promoters, members of the Promoter Group, and each of the Selling Shareholders confirm that they are in compliance with the Companies (Significant Beneficial Owners) Rules, 2018, to the extent applicable, as on the date of this Red Herring Prospectus.

Eligibility for the Offer

Our Company is eligible for the Offer in accordance with Regulation 6(1) of the SEBI ICDR Regulations, and is in compliance with the conditions specified therein in the following manner:

- Our Company has net tangible assets of at least ₹30 million, calculated on a restated and consolidated basis, in each of the preceding three full years (of 12 months each), of which not more than 50% are held in monetary assets;
- Our Company has an average operating profit of at least ₹150 million, calculated on a restated and consolidated basis, during the preceding three years (of 12 months each), with operating profit in each of these preceding three years;
- Our Company has a net worth of at least ₹10 million in each of the preceding three full years (of 12 months each), calculated on a restated and consolidated basis; and
- Except as disclosed in this Red Herring Prospectus, our Company has not changed its name in the last one year.

Our Company's operating profit, net worth, net tangible assets and monetary assets derived from the Restated Consolidated Financial Statements included in this Red Herring Prospectus as at, and for the last three years ended March 31 are set forth below:

(Fin million and managerta and males)

Derived from our Restated Consolidated Financial Statements:

				cept percentage value)
S. No.	Particulars	Fiscal 2022	Fiscal 2021	Fiscal 2020
А.	Restated Net tangible assets ⁽¹⁾	1,767.35	1,192.70	980.59
B.	Monetary assets ⁽²⁾	164.01	118.31	85.21
C.	Monetary assets as a percentage of net tangible assets (B/A)	9.28%	9.92%	8.69%
D.	Net worth ⁽³⁾	2,018.18	1,365.10	957.58
E.	Restated pre-tax operating profits ⁽⁴⁾	805.09	308.15	329.54

Notes:

"Restated Net tangible assets" means the sum of all net assets of the issuer, excluding intangible assets as defined in Indian Accounting Standard (Ind AS) 38, intangible assets under development, goodwill, right of use assets, current and non-current lease liabilities and deferred tax liabilities (net);

- 2. "Monetary assets" is the aggregate of cash and cash equivalents and Bank balances other than cash and cash equivalents excluding Margin Money and Other Deposits;
- ^{3.} "Net worth" means the aggregate value of the paid-up share capital and all reserves created out of the profits, securities premium account and debit or credit balance of profit and loss account, after deducting the aggregate value of the accumulated losses, deferred expenditure and miscellaneous expenditure not written off, as per the restated balance sheet, but does not include reserves created out of revaluation of assets, write-back of depreciation and amalgamation, debenture redemption reserve and foreign currency translation reserve
- 4. "Restated pre-tax operating profits" has been calculated as net profit before tax of the Company excluding other income, finance income and finance costs. The average operating profit for Financial Years ended March 31, 2022, March 31, 2021, and March 31, 2020 is ₹ 480.93 million based on the Restated Consolidated Financial Statements.

The status of compliance of our Company with the conditions as specified under Regulations 5 and 7(1) of the SEBI ICDR Regulations are as follows:

- (i) Our Company, our Promoters, members of the Promoter Group, each of the Selling Shareholders and our Directors are not debarred from accessing the capital markets by SEBI;
- (ii) The companies with which our Promoters or our Directors are associated as a promoter or director are not debarred from accessing the capital markets by SEBI;
- (iii) Neither our Company, nor our Promoters, or Directors is a Wilful Defaulter or Fraudulent Borrower (as defined in the SEBI ICDR Regulations);
- (iv) None of our Directors has been declared as a fugitive economic offender under Section 12 of the Fugitive Economic Offenders Act, 2018;
- (v) Except for outstanding options granted pursuant to the ESOP, as disclosed in the Capital Structure, there are no outstanding convertible securities of our Company or any other right which would entitle any person with any option to receive Equity Shares of our Company as on the date of filing of this Red Herring Prospectus;

- (vi) Our Company has entered into tripartite agreements dated March 8, 2022 and January 7, 2022 with NSDL and CDSL, respectively, for dematerialization of the Equity Shares. Further, our Company shall enter into a tripartite agreement with the respective Depositories and the Registrar to the Offer prior to the filing of this Red Herring Prospectus with RoC;
- (vii) The Equity Shares of our Company held by the Promoters are in the dematerialised form;
- (viii) Further, in accordance with Regulation 49(1) of the SEBI ICDR Regulations, our Company shall ensure that the number of Allottees under the Offer shall be not less than 1,000, failing which, the entire application money will be refunded to the Anchor Investors, or the application moneys are unblocked in the ASBA Accounts forthwith; and
- (ix) All the Equity Shares are fully paid-up and there are no partly paid-up Equity Shares as on the date of filing of this Red Herring Prospectus.
- (x) There is no requirement for us to make firm arrangements of finance under Regulation 7(1)(e) of the SEBI ICDR Regulations through verifiable means towards 75% of the stated means of finance.

Our Company shall not make an Allotment if the number or prospective allottees is less than 1,000 in accordance with Regulation 49(1) of the SEBI ICDR Regulations.

Further, our Company confirms that it is in compliance with the conditions specified in Regulation 7(1) of the SEBI ICDR Regulations, to the extent applicable, and will ensure compliance with the conditions specified in Regulation 7(2) of the SEBI ICDR Regulations, to the extent applicable.

Each Selling Shareholder confirms that the Equity Shares offered by it as part of the Offer for Sale have been held by it in compliance with Regulation 8 of the SEBI ICDR Regulations.

DISCLAIMER CLAUSE OF SEBI

IT IS TO BE DISTINCTLY UNDERSTOOD THAT SUBMISSION OF THE DRAFT RED HERRING PROSPECTUS TO SECURITIES AND EXCHANGE BOARD OF INDIA ("SEBI") SHOULD NOT, IN ANY WAY, BE DEEMED OR CONSTRUED THAT THE SAME HAS BEEN CLEARED OR APPROVED BY SEBI. SEBI DOES NOT TAKE ANY RESPONSIBILITY EITHER FOR THE FINANCIAL SOUNDNESS OF ANY SCHEME OR THE PROJECT FOR WHICH THE OFFER IS PROPOSED TO BE MADE OR FOR THE CORRECTNESS OF THE STATEMENTS MADE OR OPINIONS EXPRESSED IN THE DRAFT RED HERRING PROSPECTUS. THE BOOK RUNNING LEAD MANAGERS, BEING DAM CAPITAL ADVISORS LIMITED AND IIFL SECURITIES LIMITED ("BRLMs"), HAVE CERTIFIED THAT THE DISCLOSURES MADE IN THE DRAFT RED HERRING PROSPECTUS ARE GENERALLY ADEQUATE AND ARE IN CONFORMITY WITH THE SEBI ICDR REGULATIONS. THIS REQUIREMENT IS TO FACILITATE INVESTORS TO TAKE AN INFORMED DECISION FOR MAKING AN INVESTMENT IN THE PROPOSED OFFER.

IT SHOULD ALSO BE CLEARLY UNDERSTOOD THAT WHILE THE COMPANY IS PRIMARILY RESPONSIBLE FOR THE CORRECTNESS, ADEQUACY AND DISCLOSURE OF ALL RELEVANT INFORMATION IN THE DRAFT RED HERRING PROSPECTUS, THE BRLMs ARE EXPECTED TO EXERCISE DUE DILIGENCE TO ENSURE THAT THE COMPANY AND THE SELLING SHAREHOLDERS (TO THE EXTENT OF STATEMENTS CONFIRMED OR UNDERTAKEN BY THEM IN THE DRAFT RED HERRING PROSPECTUS IN RELATION TO THEMSELVES AND THE OFFERED SHARES) DISCHARGES THEIR RESPONSIBILITIES ADEQUATELY IN THIS BEHALF AND TOWARDS THIS PURPOSE, THE BRLMs HAVE FURNISHED TO SEBI, A DUE DILIGENCE CERTIFICATE DATED APRIL 13, 2022 IN ACCORDANCE WITH SEBI (MERCHANT BANKERS) REGULATIONS, 1992, IN THE FORMAT PRESCRIBED UNDER SCHEDULE V (FORM A) OF THE SEBI ICDR REGULATIONS.

THE FILING OF THIS RED HERRING PROSPECTUS AND THE DRAFT RED HERRING PROSPECTUS DOES NOT, HOWEVER, ABSOLVE THE COMPANY FROM ANY LIABILITIES UNDER THE COMPANIES ACT, 2013, OR FROM THE REQUIREMENT OF OBTAINING SUCH STATUTORY AND/OR OTHER CLEARANCES AS MAY BE REQUIRED FOR THE PURPOSE OF THE OFFER. SEBI FURTHER RESERVES THE RIGHT TO TAKE UP AT ANY POINT OF TIME, WITH THE BRLMS, ANY IRREGULARITIES OR LAPSES IN THIS RED HERRING PROSPECTUS AND THE DRAFT RED HERRING PROSPECTUS.

All legal requirements pertaining to this Offer will be complied with at the time of filing of this Red Herring Prospectus with the Registrar of Companies in terms of Section 32 of the Companies Act, 2013. All legal requirements pertaining to

this Offer will be complied with at the time of filing of the Prospectus with the Registrar of Companies in terms of sections 26, 32, 33(1) and 33(2) of the Companies Act, 2013.

Disclaimer from our Company, our Directors, the Selling Shareholders and BRLMs

Our Company, the Selling Shareholders, our Directors and the BRLMs accept no responsibility for statements made otherwise than in this Red Herring Prospectus or in the advertisements or any other material issued by or at our instance and anyone placing reliance on any other source of information, including our Company's website https://kaynestechnology.co.in/investors, or the respective websites of our Promoters or any affiliate of our Company would be doing so at his or her own risk. The Selling Shareholder and their partners, affiliates, associates and officers accept or undertake no responsibility for any statements other than those undertaken or confirmed by the Selling Shareholder in relation to themselves and the Offered Shares.

The BRLMs accept no responsibility, save to the limited extent as provided in the Offer Agreement, and as will be provided for in the Underwriting Agreement.

All information shall be made available by our Company, Selling Shareholders and the BRLMs to the Bidders and the public at large and no selective or additional information would be made available for a section of the investors in any manner whatsoever, including at road show presentations, in research or sales reports, at the Bidding Centres or elsewhere.

Prospective investors are advised to submit their Bids at the earliest to help avoid issues arising of or in connection with factors beyond the control of the Company including, (i) uploading the Bids due to faults in any software/ hardware system or otherwise, or (ii) the blocking of the Bid Amount in the ASBA Account on receipt of instructions from the Sponsor Bank(s) on the account of any errors, omissions or non-compliance by various parties involved, or any other fault, malfunctioning, breakdown or otherwise, in the UPI Mechanism.

Bidders will be required to confirm and will be deemed to have represented to our Company, the Selling Shareholders, the Underwriters and their respective directors, officers, agents, affiliates, and representatives that they are eligible under all applicable laws, rules, regulations, guidelines and approvals to acquire the Equity Shares and will not issue, sell, pledge, or transfer the Equity Shares to any person who is not eligible under any applicable laws, rules, regulations, guidelines and approvals to acquire the Equity Shares. Our Company, the Selling Shareholders, the Underwriters and their respective directors, officers, agents, affiliates, and representatives accept no responsibility or liability for advising any investor on whether such investor is eligible to acquire the Equity Shares.

The BRLMs and their respective associates and affiliates in their capacity as principals or agents may engage in transactions with, and perform services for, our Company, our Promoters, members of the Promoter Group, the Selling Shareholders, associates or third parties in the ordinary course of business have engaged, or may in the future engage, in commercial banking and investment banking transactions with our Company, our Promoters, members of the Promoter Group, the Selling Shareholders, and their respective associates or third parties, for which they have received, and may in the future receive, compensation.

Disclaimer in respect of Jurisdiction

This Offer is being made in India to persons resident in India (who are competent to contract under the Indian Contract Act, 1872, including Indian nationals resident in India, HUFs, companies, other corporate bodies and societies registered under the applicable laws in India and authorised to invest in shares, domestic Mutual Funds, Indian financial institutions, commercial banks, regional rural banks, co-operative banks (subject to RBI permission), or trusts under applicable trust law and who are authorised under their constitution to hold and invest in equity shares, state industrial development corporations, insurance companies registered with IRDAI, provident funds (subject to applicable law) and pension funds, National Investment Fund, insurance funds set up and managed by army, navy or air force of Union of India, insurance funds set up and managed by the Department of Posts, GoI, systemically important NBFCs registered with the RBI) and permitted Non-Residents including FPIs and Eligible NRIs and AIFs that they are eligible under all applicable laws and regulations to purchase the Equity Shares. This Red Herring Prospectus does not constitute an offer to sell or an invitation to subscribe to Equity Shares offered hereby, in any jurisdiction to any person to whom it is unlawful to make an offer or invitation in such jurisdiction. Any person into whose possession this Red Herring Prospectus comes is required to inform him or herself about, and to observe, any such restrictions. Any dispute arising out of this Offer will be subject to the jurisdiction of appropriate court(s) in Mumbai only. This Red Herring Prospectus does not constitute an invitation to subscribe to or purchase the Equity Shares in the Offer in any jurisdiction, including India. Invitations to subscribe to or purchase the Equity Shares in the Offer will be made only pursuant to this Red Herring Prospectus if the recipient is in India or the preliminary offering memorandum for the Offer, which comprises this Red Herring Prospectus and the preliminary international wrap for the Offer, if the recipient is outside India.

This Red Herring Prospectus does not constitute an invitation to subscribe to or purchase the Equity Shares in the Offer in any jurisdiction, including India. Invitations to subscribe to or purchase the Equity Shares in the Offer will be made only pursuant to this Red Herring Prospectus if the recipient is in India or the preliminary offering memorandum for the Offer, which comprises this Red Herring Prospectus and the preliminary international wrap for the Offer, if the recipient is outside India. Any person into whose possession this Red Herring Prospectus comes is required to inform himself or herself about, and to observe, any such restrictions.

No action has been, or will be, taken to permit a public offering in any jurisdiction where action would be required for that purpose, except that this Red Herring Prospectus will be filed with SEBI for its observations. Accordingly, the Equity Shares represented hereby may not be offered or sold, directly or indirectly, and this Red Herring Prospectus may not be distributed, in any jurisdiction, except in accordance with the legal requirements applicable in such jurisdiction. Neither the delivery of this Red Herring Prospectus nor the offer of the Offered Shares shall, under any circumstances, create any implication that there has been no change in the affairs of our Company or the Selling Shareholders since the date of this Red Herring Prospectus or that the information contained herein is correct as of any time subsequent to this date.

No person outside India is eligible to Bid for Equity Shares in the Offer unless that person has received the preliminary offering memorandum for the Offer, which contains the selling restrictions for the Offer outside India.

Eligibility and Transfer Restrictions

The Equity Shares have not been and will not be registered under the U.S. Securities Act or any state securities laws in the United States, and, unless so registered, may not be offered or sold within the United States, except pursuant to an exemption from, or in a transaction not subject to, the registration requirements of the U.S. Securities Act and applicable state securities laws in the United States. Accordingly, the Equity Shares are being offered and sold outside the United States in offshore transactions in reliance on Regulation S and applicable laws of the jurisdictions where such offers and sales are made.

The Equity Shares have not been and will not be registered, listed or otherwise qualified in any other jurisdiction outside India and may not be offered or sold, and Bids may not be made by persons in any such jurisdiction, except in compliance with the applicable laws of such jurisdiction

Bidders are advised to ensure that any Bid from them does not exceed investment limits or the maximum number of Equity Shares that can be held by them under applicable law. Further, each Bidder where required must agree in the Allotment Advice that such Bidder will not sell or transfer any Equity Shares or any economic interest therein, including any off-shore derivative instruments, such as participatory notes, issued against the Equity Shares or any similar security, other than in accordance with applicable laws.

Disclaimer Clause of BSE

As required, a copy of the Draft Red Herring Prospectus has been submitted to BSE. The disclaimer clause as intimated by BSE to our Company, post scrutiny of the Draft Red Herring Prospectus is set forth below:

"BSE Limited ("the Exchange") has given vide its letter dated May 30, 2022, permission to this Company to use the Exchange's name in this offer document as one of the stock exchanges on which this company's securities are proposed to be listed. The Exchange has scrutinized this offer document for its limited internal purpose of deciding on the matter of granting the aforesaid permission to this Company. The Exchange does not in any manner: -

- (a) warrant, certify or endorse the correctness or completeness of any of the contents of this offer document; or
- (b) warrant that this Company's securities will be listed or will continue to be listed on the Exchange; or
- (c) take any responsibility for the financial or other soundness of this Company, its promoters, its management or any scheme or project of this Company

and it should not for any reason be deemed or construed that this offer document has been cleared or approved by the Exchange. Every person who desires to apply for or otherwise acquires any securities of this Company may do so pursuant to independent inquiry, investigation and analysis and shall not have any claim against the Exchange whatsoever by reason of any loss which may be suffered by such person consequent to or in connection with such subscription/acquisition whether by reason of anything stated or omitted to be stated herein or for any other reason whatsoever."

Disclaimer Clause of NSE

As required, a copy of the Draft Red Herring Prospectus has been submitted to NSE. The disclaimer clause as intimated by NSE to our Company, post scrutiny of the Draft Red Herring Prospectus, is set forth below:

"As required, a copy of this Offer Document has been submitted to National Stock Exchange of India Limited (hereinafter referred to as NSE). NSE has given vide its letter Ref.: NSE/LIST/1649 dated May 31, 2022, permission to the Issuer to use the Exchange's name in this Offer Document as one of the Stock Exchanges on which this Issuer's securities are proposed to be listed. The Exchange has scrutinized this draft offer document for its limited internal purpose of deciding on the matter of granting the aforesaid permission to this Issuer. It is to be distinctly understood that the aforesaid permission given by NSE should not in any way be deemed or construed that the offer document has been cleared or approved by NSE; nor does it in any manner warrant, certify or endorse the correctness or completeness of any of the contents of this offer document; nor does it warrant that this Issuer's securities will be listed or will continue to be listed on the Exchange; nor does it take any responsibility for the financial or other soundness of this Issuer, its promoters, its management or any scheme or project of this Issuer.

Every person who desires to apply for or otherwise acquire any securities of this Issuer may do so pursuant to independent inquiry, investigation and analysis and shall not have any claim against the Exchange whatsoever by reason of any loss which may be suffered by such person consequent to or in connection with such subscription/acquisition whether by reason of anything stated or omitted to be stated herein or any other reason whatsoever."

Listing

The Equity Shares proposed to be issued through this Red Herring Prospectus and the Prospectus are proposed to be listed on BSE and NSE. Applications will be made to the Stock Exchanges for obtaining permission for listing and trading of the Equity Shares. National Stock Exchange of India Limited will be the Designated Stock Exchange with which the Basis of Allotment will be finalised.

Consents

Consents in writing of the Selling Shareholders, our Directors, our Company Secretary and Compliance Officer, Statutory Auditors, Independent Chartered Accountant, Legal Counsels to the Company as to Indian Law, Legal Counsel to the BRLMs as to Indian Law, Legal Counsel to BRLMs as to International Law, CFO, Bankers to our Company, the BRLMs, Registrar to the Offer, Frost & Sullivan, K. L. Arun, Independent Chartered Engineer, Resurgent India Limited, an independent consultant issuing the DPR, have been obtained; and consents in writing of the Syndicate Members, Escrow Collection Bank(s)/Refund Bank(s)/ Public Offer Account/ Sponsor Bank(s), Monitoring Agency to act in their respective capacities, has been obtained as required under the Companies Act, 2013. All such consents have not been withdrawn until the date of this Red Herring Prospectus.

Expert to the Offer

Except as stated below, our Company has not obtained any expert opinions:

Our Company has received written consent dated October 21, 2022 from K. P. Rao & Co, Chartered Accountants, Statutory Auditors of our Company to include their name as required under section 26 (5) of the Companies Act, 2013 read with SEBI ICDR Regulations, in this Red Herring Prospectus and as an "expert" as defined under section 2(38) of the Companies Act, 2013 to the extent and in their capacity as our Statutory Auditors, and in respect of their (i) examination report, dated September 17, 2022 on our Restated Consolidated Financial Statements; and (ii) their report dated October 21, 2022 on the statement of special tax benefits in this Red Herring Prospectus and such consent has not been withdrawn as on the date of this Red Herring Prospectus.

Our Company has received written consent dated October 19, 2022 from K. L. Arun, Independent Chartered Engineer to include their name as required under Section 26(5) of the Companies Act, 2013 read with SEBI ICDR Regulations, in this Red Herring Prospectus and as an "expert" as defined under Section 2(38) of the Companies Act, 2013 to the extent and in their capacity as Independent Chartered Engineer, in respect of their reports and certificates and such consent has not been withdrawn as on the date of this Red Herring Prospectus.

Our Company has received written consent dated October 19, 2022 from Resurgent India Limited, an independent consultant, issuing the detailed project report dated October 15, 2022, prepared for PCB, Electronics System & Design Services Space for our Company, to include their name, as required under Section 26(5) of the Companies Act, 2013 read with SEBI ICDR Regulations, in this Red Herring Prospectus and as an 'expert' under Section 2(38) of Companies Act, 2013 in respect of the DPR. Such consent has not been withdrawn up to the time of delivery of this Red Herring Prospectus.

Our Company has received written consent dated October 15, 2022 from RJN & Associates, to include their name in this Red Herring Prospectus and as an "expert" as defined under section 2(38) of the Companies Act, 2013 to the extent and in their capacity as Independent Chartered Accountant, in respect of its reports and certificates and such consent has not been withdrawn as on the date of this Red Herring Prospectus.

Particulars regarding capital issues by our Company and listed group companies, subsidiaries or associate entities during the last three years

Other than as disclosed in "*Capital Structure*" on page 103, our Company has not made any capital issues during the three years preceding the date of this Red Herring Prospectus.

Our Company does not have any listed group company or any listed subsidiary or a listed associate entity.

Commission and Brokerage paid on previous issues of the Equity Shares in the last five years

Since this is the initial public issue of the Equity Shares, no sum has been paid or has been payable as commission or brokerage for subscribing to or procuring or agreeing to procure subscription for any of the Equity Shares for last five years by our Company.

Performance vis-à-vis objects - Public/ rights issue of our Company

Our Company has not undertaken any public or rights issue in the five years preceding the date of this Red Herring Prospectus.

Performance vis-à-vis objects - Public/ rights issue of the listed subsidiaries/ listed promoter of our Company

Our Company does not have any corporate promoters or any listed subsidiary.

Price information of past issues handled by the BRLMs

1) DAM Capital Advisors Limited

1. Price information of past issues (during current Financial Year and two Financial Years preceding the current Financial Year) handled by DAM Capital Advisors Limited:

Sr. No.	Issue name	Issue size (₹ millions)	Issue price (₹)	Listing date	Opening price on listing date (in ₹)	+/- % change in closing price, [+/- % change in closing benchmark]- 30th calendar days from listing	+/- % change in closing price, [+/- % change in closing benchmark]- 90th calendar days from listing	+/- % change in closing price, [+/- % change in closing benchmark]- 180th calendar days from listing
1	Syrma SGS Technology Limited ⁽²⁾	8,401.26	220.00	August 26, 2022	262.00	+31.11%, [-1.25%]	Not applicable	Not applicable
2	CMS Info Systems Limited ⁽²⁾	11,000.00	216.00	December 31, 2021	218.50	+21.99%, [-1.81%]	+25.35%, [+0.74%]	+3.75%, [-8.71%]
3	Metro Brands Limited ⁽²⁾	13,675.05	500.00	December 22, 2021	436.00	+21.77%, [+4.45%]	+14.57%, [+0.64%]	+7.93%, [-9.78%]
4	C.E. Info Systems Limited ⁽²⁾	10,396.06	1033.00	December 21, 2021	1,581.00	+70.21%, [+6.71%]	+48.48%, [+2.74%]	+21.40%, [-8.80%]
5	Star Health and Allied Insurance Company Limited ⁽¹⁾	60,186.84	900.00 [@]	December 10, 2021	845.00	-14.78%, [+1.72%]	-29.79%, [-6.66%]	-22.21%, [-6.25%]
6	Go Fashion (India) Limited ⁽¹⁾	10,136.09	690.00	November 30, 2021	1,310.00	+59.75%, [+1.36%]	+32.91%, [-1.91%]	+48.90%, [-3.71%]
7	Krsnaa Diagnostics Limited ⁽¹⁾	12,133.35	954.00*	August 16, 2021	1,005.55	-9.42%, [+4.93%]	-27.73%, [+9.30%]	-32.63%, [+4.90%]
8	Windlas Biotech Limited ⁽²⁾	4,015.35	460.00	August 16, 2021	439.00	-18.02%, [+4.79%]	-34.42%, [+9.18%]	-37.01%, [+4.62%]
9	Glenmark Life Sciences Limited ⁽²⁾	15,136.00	720.00	August 6, 2021	751.10	-6.38%, [+7.10%]	-12.94%, [+10.12%]	-20.67%, [+8.45%]

Sr. No.	Issue name	Issue size (₹ millions)	Issue price (₹)	Listing date	Opening price on listing date (in ₹)	+/- % change in closing price, [+/- % change in closing benchmark]- 30th calendar days from listing	+/- % change in closing price, [+/- % change in closing benchmark]- 90th calendar days from listing	+/- % change in closing price, [+/- % change in closing benchmark]- 180th calendar days from listing
10	Laxmi Organic	6,000.00	130.00	March 25,	155.50	+37.85%,	+71.96%,	+294.50%,
	Industries			2021		[+0.11%]	[+10.11%]	[+21.45%]
	muusuies			2021		[10.11/0]	[10.11/0]	[121.4570]

Source: www.nseindia.com and www.bseindia.com

*A discount of ₹ 93 per equity share was provided to eligible employees bidding in the employee reservation portion. [®] A discount of ₹ 80 per equity share was provided to eligible employees bidding in the employee reservation portion.

(1) NSE was the designated stock exchange for the said issue.

(2) BSE was the designated stock exchange for the said issue.

Notes:

- (a) Issue size derived from prospectus / basis of allotment advertisement, as applicable
- Price on NSE or BSE is considered for the above calculations as per the designated stock exchange disclosed by the respective issuer at the *(b)* time of the issue, as applicable
- % of change in closing price on 30th / 90th / 180th calendar day from listing day is calculated vs issue price. % change in closing benchmark (c) index is calculated based on closing index on listing day vs closing index on 30th/90th/180th calendar day from listing day.
- (*d*) Wherever 30th/90th / 180th calendar day from listing day is a holiday, the closing data of the previous trading day has been considered. The Nifty 50 or S&P BSE SENSEX index is considered as the benchmark index as per the designated stock exchange disclosed by the (e)
- respective issuer at the time of the issue, as applicable
- (f) Not applicable – Period not completed
- 2. Summary statement of price information of past issues (during current Financial Year and two Financial Years preceding the current Financial Year) handled by DAM Capital Advisors Limited:

Financi	Tota Total cal		discount	os. of IPOs trading at iscount on as on 30th endar days from listing date		Nos. of IPOs trading at premium on as on 30th calendar days from listing date		Nos. of IPOs trading at discount as on 180th calendar days from listing date		Nos. of IPOs trading at premium as on 180th calendar days from listing date				
ai itai	IPOs	in millions)	Over 50%	Between 25%- 50%	Less than 25 %	Over 50%	Between 25%- 50%	Less than 25%	Over 50%	Betwee n 25%- 50%	Less than 25%	Over 50%	Betwee n 25%- 50%	Less than 25%
2022-23	1	8,401.26	-	-	-	-	1	-	-	-	-	-	-	-
2021-22	8	136,678.74	-	-	4	2	-	2	-	2	2	-	1	3
2020-21	3	56,770.65	-	-	1	-	1	1	-	-	1	1	1	-

Source: www.nseindia.com and www.bseindia.com

Notes:

- а. The information is as on the date of this offer document
- The information for each of the financial years is based on issues listed during such financial year. b.
- c. Since 30 or 180 calendar days from listing date has not elapsed for few issues, hence data for same is not available

2) IIFL Securities Limited

1. Price information of past issues handled by IIFL Securities Limited

Sr. No.	Issue Name	Issue Size (in ₹ million)	Issue Price (₹)	Designated Stock Exchange as disclosed in the red herring prospectus filed	Listing Date	Opening Price on Listing Date	+/- % change in closing price*, [+/- % change in closing benchmark]- 30th calendar days from listing	+/- % change in closing price*, [+/- % change in closing benchmark]- 90th calendar days from listing	+/- % change in closing price*, [+/- % change in closing benchmark]- 180th calendar days from listing
1	Star Health and Allied Insurance Company Limited	60,186.84	900.00 ⁽¹⁾	NSE	December 10, 2021	845.00	-14.78%,[+1.72%]	-29.79%,[-6.66%]	-22.21%,[- 6.25%]
2	Anand Rathi Wealth Limited	6,593.75	550.00 ⁽²⁾	BSE	December 14, 2021	602.05	+12.38%,[+5.22%]	+4.46%,[-4.42%]	+19.55%,[- 6.56%]
3	Rategain Travel Technologies Limited	13,357.35	425.00 ⁽³⁾	NSE	December 17, 2021	360.00	+11.99%,[+7.48%]	-31.08%,[-0.06%]	-35.24%,[- 7.38%]
4	Data Patterns (India) Limited	5,882.24	585.00	NSE	December 24, 2021	856.05	+29.70%,[+3.61%]	+13.56%,[+1.42%]	+14.16%,[- 8.03%]
5	Vedant Fashions Limited	31,491.95	866.00	NSE	February 16, 2022	935.00	+3.99%,[-0.20%]	+14.53%,[-8.54%]	+37.67%,[+2.17 %]
6	Rainbow Childrens Medicare Limited	15,808.49	542.00 ⁽⁴⁾	NSE	May 10, 2022	510.00	-13.84%,[+0.72%]	-12.80%,[+7.13%]	N.A.
7	eMudhra Limited	4,127.86	256.00	BSE	June 1, 2022	271.00	-1.52%,[-4.27%]	40.66%,[+4.68%]	N.A.
8	Syrma SGS Technology Limited	8,401.26	220.00	BSE	August 26, 2022	262.00	+31.11%,[-1.25%]	N.A.	N.A.
9	Electronics Mart India Limited	5,000.00	59.00	NSE	October 17, 2022	90.00	N.A.	N.A.	N.A.
10	Tracxn Technologies Limited	3,093.78	80.00	NSE	October 20, 2022	84.50	N.A.	N.A.	N.A.

Source: www.nseindia.com; www.bseindia.com, as applicable

- (1) A discount of ₹ 80 Per Equity Share was offered to eligible employees bidding in the employee reservation portion
- (2) A discount of ₹25 Per Equity Share was offered to eligible employees bidding in the employee reservation portion
- (3) A discount of ₹ 40 Per Equity Share was offered to eligible employees bidding in the employee reservation portion

(4) A discount of ₹ 20 Per Equity Share was offered to eligible employees bidding in the employee reservation portion

Note: Benchmark Index taken as NIFTY 50 or S&P BSE SENSEX, as applicable. Price of the designated stock exchange as disclosed by the respective issuer at the time of the issue has been considered for all of the above calculations. The 30th, 90th and 180th calendar day from listed day have been taken as listing day plus 29, 89 and 179 calendar days, except wherever 30th /90th / 180th calendar day from listing day is a holiday, the closing data of the previous trading day has been considered. % change taken against the Issue Price in case of the Issuer. NA means Not Applicable. The above past price information is only restricted to past 10 initial public offers

2. Summary statement of price information of past issues handled by IIFL Securities Limited

Financial Year	Total No. of	Total Funds Raised		POs trading at di endar days from			Os trading at pr endar days from			POs trading at di lendar days fron			Os trading at pro-	
	IPO's	(in Z million)	Over 50%	Between 25- 50%	Less than 25%	Over 50%	Between 25- 50%	Less than 25%	Over 50%	Between 25- 50%	Less than 25%	Over 50%	Between 25- 50%	Less than 25%
2020-21	8	47,017.65	-	-	4	2	1	1	-	1	-	3	3	1
2021-22	17	3,58,549.95	-	-	5	-	4	8	-	6	4	3	1	3
2022-23	5	36,431.39	-	-	2	-	1	-	-	-	-	-	-	-

Source: www.nseindia.com; www.bseindia.com, as applicable

Note: Data for number of IPOs trading at premium/discount taken at closing price of the designated stock exchange as disclosed by the respective issuer at the time of the issue has been considered on the respective date. In case any of the days falls on a non-trading day, the closing price on the previous trading day has been considered.

NA means Not Applicable.

Track record of past issues handled by the BRLMs

For details regarding the track record of the BRLMs, as specified in the SEBI circular dated January 10, 2012, bearing reference number CIR/MIRSD/1/2012, please see the websites of the BRLMs, as provided in the table below:

S. No.	Name of the BRLM	Website
1.	DAM Capital Advisors Limited	www.damcapital.in
2.	IIFL Securities Limited	www.iiflcap.com

Stock Market Data of Equity Shares

This being an initial public offer of Equity Shares of our Company, the Equity Shares are not listed on any stock exchange and accordingly, no stock market data is available for the Equity Shares.

Mechanism for Redressal of Investor Grievances

The Registrar Agreement provides for the retention of records with the Registrar to the Offer for a period of at least eight years from the date of listing and commencement of trading of the Equity Shares on the Stock Exchanges, to enable the investors to approach the Registrar to the Offer for redressal of their grievances.

In terms of SEBI circular SEBI/HO/CFD/DIL2/CIR/P/2018/22 dated February 15, 2018, SEBI circular SEBI/HO/CFD/DIL2/CIR/P/2021/2480/1/M dated March 16, 2021, as amended pursuant to SEBI circular SEBI/HO/CFD/DIL2/P/CIR/2021/570 dated June 2, 2021, UPI Circulars and subject to applicable law, any ASBA Bidder whose Bid has not been considered for Allotment, due to failure on the part of any SCSB, shall have the option to seek redressal of the same by the concerned SCSB within three months of the date of listing of the Equity Shares. SCSBs are required to resolve these complaints within 15 days, failing which the concerned SCSB would have to pay interest at the rate of 15% per annum for any delay beyond this period of 15 days. Further, the investors shall be compensated by the SCSBs in accordance with SEBI circular SEBI/HO/CFD/DIL2/CIR/P/2021/2480/1/M dated March 16, 2021, as amended pursuant to SEBI circular SEBI/HO/CFD/DIL2/P/CIR/2021/570 dated June 2, 2021, in the events of delayed unblock for cancelled/withdrawn/deleted applications, blocking of multiple amounts for the same UPI application, blocking of more amount than the application amount, delayed unblocking of amounts for non-allotted/partially-allotted applications, for the stipulated period. In an event there is a delay in redressal of the investor grievance in relation to unblocking of amounts beyond the date of receipt of the complaint, the BRLMs shall be liable to compensate the investors at the rate higher of ₹ 100 or 15% per annum of the application amount for the period of such delay, to the extent applicable. Separately, pursuant to the March 2021 Circular, the following compensation mechanism shall be applicable for investor grievances in relation to Bids made through the UPI Mechanism for public issues opening on or after May 1, 2021, for which the relevant SCSBs shall be liable to compensate the investor:

Scenarios	Compensation amount	Compensation period
Delayed unblock for cancelled /	₹100 per day or 15% per annum of the	From the date on which the request for
withdrawn / deleted applications	Bid Amount, whichever is higher	cancellation / withdrawal / deletion is
		placed on the bidding platform of the
		Stock Exchanges till the date of actual
		unblock
Blocking of multiple amounts for the same	1. Instantly revoke the blocked funds other	From the date on which multiple amounts
Bid made through the UPI Mechanism	than the original application amount; and	were blocked till the date of actual
	2. ₹100 per day or 15% per annum of the	unblock
	total cumulative blocked amount except	
	the original Bid Amount, whichever is	
	higher	
Blocking more amount than the Bid	1. Instantly revoke the difference amount,	From the date on which the funds to the
Amount	i.e., the blocked amount less the Bid	excess of the Bid Amount were blocked
	Amount; and	till the date of actual unblock
	2. ₹100 per day or 15% per annum of the	
	difference amount, whichever is higher	
Delayed unblock for non – Allotted/	₹100 per day or 15% per annum of the	From the Working Day subsequent to the
partially Allotted applications	Bid Amount, whichever is higher	finalisation of the Basis of Allotment till
		the date of actual unblock

Further, in the event there are any delays in resolving the investor grievance beyond the date of receipt of the complaint from the investor, for each day delayed, the BRLMs shall be liable to compensate the investor $\gtrless100$ per day or 15% per annum of the Bid Amount, whichever is higher. The compensation shall be payable for the period ranging from the day on which the investor grievance is received till the date of actual unblock.

All grievances in relation to the Bidding process may be addressed to the Registrar to the Offer with a copy to the relevant Designated Intermediary to whom the Bid cum Application Form was submitted. The Bidder should give full details such as name of the sole or first Bidder, Bid cum Application Form number, Bidder DP ID, Client ID, UPI ID, PAN, date of the submission of Bid cum Application Form, address of the Bidder, number of the Equity Shares applied for and the name and address of the Designated Intermediary where the Bid cum Application Form was submitted by the Bidder.

The Registrar to the Offer shall obtain the required information from the SCSBs and Sponsor Bank(s) for addressing any clarifications or grievances of ASBA Bidders. Our Company, the BRLMs and the Registrar to the Offer accept no responsibility for errors, omissions, commission or any acts of SCSBs including any defaults in complying with its obligations under applicable SEBI ICDR Regulations. Investors can contact our Company Secretary and Compliance Officer or the Registrar to the Offer in case of any pre-Offer or post-Offer related problems such as non-receipt of letters of Allotment, non-credit of allotted Equity Shares in the respective beneficiary account, non-receipt of refund intimations and non-receipt of funds by electronic mode.

In case of any delay in unblocking of amounts in the ASBA Accounts (including amounts blocked through the UPI Mechanism) exceeding four Working Days from the Bid/Offer Closing Date, the Bidder shall be compensated at a uniform rate of ₹100 per day for the entire duration of delay exceeding four Working Days from the Bid/Offer Closing Date by the intermediary responsible for causing such delay in unblocking. The BRLMs shall, in their sole discretion, identify and fix the liability on such intermediary or entity responsible for such delay in unblocking. Our Company, the BRLMs and the Registrar to the Offer accept no responsibility for errors, omissions, commission or any acts of SCSBs including any defaults in complying with its obligations under applicable SEBI ICDR Regulations. In terms of SEBI circular no. SEBI/HO/CFD/DIL2/CIR/P/2018/22, dated February 15, 2018, any ASBA Bidder whose Bid has not been considered for Allotment, due to failure on the part of any SCSB, shall have the option to seek redressal of the same by the concerned SCSB within three months of the date of listing of the Equity Shares. SCSBs are required to resolve these complaints within 4 days, failing which the concerned SCSB would have to pay interest at the rate of 15% per annum for any delay beyond this period of 4 days. Further, in terms of SEBI circular no. SEBI/HO/CFD/DIL2/CIR/P/2022/51 dated April 20, 2022, the payment of processing fees to the SCSBs shall be undertaken pursuant to an application made by the SCSBs to the BRLMs, and such application shall be made only after (i) unblocking of application amounts for each application received by the SCSB has been fully completed, and (ii) applicable compensation relating to investor complaints has been paid by the SCSB.

Anchor Investors are required to address all grievances in relation to the Offer to the BRLMs.

Further, the Bidder shall also enclose a copy of the Acknowledgment Slip duly received from the concerned Designated Intermediary in addition to the information mentioned herein.

Our Company, the BRLMs and the Registrar to the Offer accept no responsibility for errors, omissions, commission or any acts of the Designated Intermediaries including any defaults in complying with its obligations under applicable SEBI ICDR Regulations.

Disposal of Investor Grievances by our Company

Our Company has obtained authentication on the SCORES and shall comply with the SEBI circular (CIR/OIAE/1/2014) dated December 18, 2014 and the SEBI circular bearing number SEBI/HO/OIAE/IGRD/CIR/P/2021/642 dated October 14, 2021 in relation to redressal of investor grievances through SCORES.

Our Company estimates that the average time required by our Company or the Registrar to the Offer or the SCSB in case of ASBA Bidders, for the redressal of routine investor grievances shall be four Working Days from the date of receipt of the complaint. In case of non-routine complaints and complaints where external agencies are involved, our Company will seek to redress these complaints as expeditiously as possible.

Our Company has not received investor complaints in relation to the Equity Shares for the three years prior to the filing of the Draft Red Herring Prospectus and this Red Herring Prospectus, hence no investor complaint in relation to our Company is pending as on the date of filing of this Red Herring Prospectus.

Our Company has also appointed Srividhya Narayanan, Company Secretary of our Company, as the Compliance Officer for the Offer and she may be contacted in case of any pre-Offer related problems. For details, see "*General Information*" on page 94.

Our Company has constituted a Stakeholders' Relationship Committee comprising of three directors viz. Koshy Alexander, Jairam Paravastu Sampath and Vivekanandah Ramasamy as members to review and redress shareholder and investor grievances. For details, see "Our Management - Stakeholders' Relationship Committee" on page 267.

Exemption from complying with any provisions of securities laws, if any, granted by SEBI

As on the date of this Red Herring Prospectus, our Company has not made and application and not been granted by SEBI any exemption from complying with any provisions of securities laws.

SECTION VII: OFFER INFORMATION

TERMS OF THE OFFER

The Equity Shares being issued, offered and Allotted pursuant to the Offer shall be subject to the provisions of the Companies Act, SEBI ICDR Regulations, SCRA, SCRR, the MoA, AoA, Listing Regulations, the terms of this Red Herring Prospectus, the Prospectus, the abridged prospectus, Bid cum Application Form, the Revision Form, the CAN/Allotment Advice and other terms and conditions as may be incorporated in other documents/certificates that may be executed in respect of the Offer. The Equity Shares shall also be subject to laws as applicable, guidelines, rules, notifications and regulations relating to the issue of capital and listing and trading of securities issued from time to time by SEBI, the Government of India, the Stock Exchanges, the RBI, RoC and/or other authorities, as in force on the date of the Offer and to the extent applicable or such other conditions as may be prescribed by the SEBI, the Government of India, the Stock Exchanges while granting its approval for the Offer.

Ranking of Equity Shares

The Equity Shares being offered pursuant to the Offer shall be subject to the provisions of the Companies Act, the Memorandum of Association and Articles of Association and shall rank *pari-passu* in all respects with the existing Equity Shares including in respect of voting and the right to receive dividend. In addition, the Allottees upon Allotment of Equity Shares under the Offer, will be entitled to dividend and other corporate benefits, if any, declared by our Company after the date of Allotment. For details, see "*Description of Equity Shares and Terms of Articles of Association*" on page 447.

Mode of Payment of Dividend

Our Company shall pay dividends, if declared, to the Shareholders in accordance with the provisions of the Companies Act, the Memorandum and Articles of Association and provisions of the Listing Regulations and any other guidelines or directions which may be issued by the Government in this regard. Dividends, if any, declared by our Company after the date of Allotment (pursuant to the transfer of Equity Shares from the Offer for Sale), will be payable to the Bidders who have been Allotted Equity Shares in the Offer, for the entire year, in accordance with applicable laws. For details, in relation to dividends, see "Dividend Policy" and "Description of Equity Shares and Terms of Articles of Association" beginning on pages 279 and 447, respectively.

Face Value, Offer Price, Floor Price and Price Band

The face value of each Equity Share is \mathfrak{F} 10 and the Offer Price at the lower end of the Price Band is $\mathfrak{F}[\bullet]$ per Equity Share and at the higher end of the Price Band is $\mathfrak{F}[\bullet]$ per Equity Share. The Anchor Investor Offer Price is $\mathfrak{F}[\bullet]$ per Equity Share.

The Price Band will be decided by the Company and the Selling Shareholders, in consultation with the BRLMs and the minimum Bid Lot size for the Offer will be decided by our Company, in consultation with the BRLMs, and advertised in all editions of Financial Express, an English national daily newspaper, all editions of Jansatta, a Hindi national daily newspaper and Mysuru editions of Vijay Karnataka, a Kannada daily newspaper, Kannada being the regional language of Karnataka, where our Registered and Corporate Office is located, each with wide circulation, at least two Working Days prior to the Bid/Offer Opening Date and shall be made available to the Stock Exchanges for the purpose of uploading the same on their websites. The Price Band, along with the relevant financial ratios calculated at the Floor Price and at the Cap Price, shall be pre-filled in the Bid cum Application Forms available on the respective websites of the Stock Exchanges. The Offer Price shall be determined by our Company in consultation with the BRLMs, after the Bid/Offer Closing Date, on the basis of assessment of market demand for the Equity Shares offered by way of Book Building Process.

At any given point of time, there shall be only one denomination for the Equity Shares.

The Offer

The Offer comprises a Fresh Issue and an Offer for Sale by the Selling Shareholders

Expenses for the Offer shall be shared amongst our Company and the Selling Shareholders in the manner specified in "Objects of the Offer - Offer Expenses" on page 140.

Rights of the Equity Shareholders

Subject to applicable laws, rules, regulations and guidelines and the Articles of Association, our equity Shareholders shall have the following rights:

- Right to receive dividends, if declared;
- Right to attend general meetings and exercise voting rights, unless prohibited by law;
- Right to vote on a poll either in person or by proxy, in accordance with the provisions of the Companies Act;
- Right to receive offers for rights shares and be allotted bonus shares, if announced;
- Right to receive surplus on liquidation, subject to any statutory and preferential claim being satisfied;
- Right of free transferability, subject to applicable laws including any RBI rules and regulations; and
- Such other rights, as may be available to a shareholder of a listed public company under the Companies Act, the Listing Regulations and the Articles of Association of our Company.

For a detailed description of the main provisions of the Articles of Association of our Company relating to voting rights, dividend, forfeiture and lien, transfer, transmission and/or consolidation/splitting, see "Description of Equity Shares and Terms of Articles of Association" on page 447.

Allotment only in dematerialised form

Pursuant to Section 29 of the Companies Act, 2013 the Equity Shares shall be Allotted only in dematerialised form. As per the SEBI ICDR Regulations, the trading of the Equity Shares shall only be in dematerialised form on the Stock Exchanges. In this context, our Company has entered into the following agreements with the respective Depositories and Link Intime India Private Limited:

- Tripartite agreement dated March 8, 2022 amongst our Company, NSDL and Link Intime India Private Limited.
- Tripartite agreement dated January 7, 2022 amongst our Company, CDSL and Link Intime India Private Limited.

Market Lot and Trading Lot

Since trading of the Equity Shares is in dematerialised form, the tradable lot is one Equity Share. Allotment in this Offer will be in multiples of one Equity Share subject to a minimum Allotment of $[\bullet]$ Equity Shares for Retail Individual Bidders and Minimum Application Size for NIBs. For further details, see "*Offer Procedure*" on page 427.

Joint Holders

Subject to the provisions of the Articles of Association, where two or more persons are registered as the holders of the Equity Shares, they will be deemed to hold such Equity Shares as joint tenants with benefits of survivorship.

Nomination facility to investors

In accordance with Section 72 of the Companies Act, 2013, read with the Companies (Share Capital and Debentures) Rules, 2014, the sole Bidder, or the first Bidder along with other joint Bidders, may nominate any one person in whom, in the event of the death of sole Bidder or in case of joint Bidders, death of all the Bidders, as the case may be, the Equity Shares Allotted, if any, shall vest. A person, being a nominee, entitled to the Equity Shares by reason of the death of the original holder(s), shall be entitled to the same advantages to which he or she would be entitled if he or she were the registered holder of the Equity Share(s). Where the nominee is a minor, the holder(s) may make a nomination to appoint, in the prescribed manner, any person to become entitled to Equity Share(s) in the event of his or her death during the minority. A nomination shall stand rescinded upon a sale/transfer/alienation of Equity Share(s) by the person nominating. A buyer will be entitled to make a fresh nomination in the manner prescribed. Fresh nomination can be made only on the prescribed form available on request at our Registered and Corporate Office or to the registrar and transfer agents of our Company.

Any person who becomes a nominee by virtue of the provisions of Section 72 of the Companies Act, 2013 shall upon the production of such evidence as may be required by the Board, elect either:

- a) to register himself or herself as the holder of the Equity Shares; or
- b) to make such transfer of the Equity Shares, as the deceased holder could have made.

Further, the Board may at any time give notice requiring any nominee to choose either to be registered himself or herself or to transfer the Equity Shares, and if the notice is not complied with within a period of 90 days, the Board may thereafter withhold payment of all dividends, bonuses or other monies payable in respect of the Equity Shares, until the requirements of the notice have been complied with.

Since the Allotment of Equity Shares in the Offer will be made only in dematerialized mode, there is no need to make a separate nomination with our Company. Nominations registered with respective Depository Participant of the Bidder would prevail. If the Bidder wants to change the nomination, they are requested to inform their respective Depository Participant.

We confirm that, our Company shall comply all such disclosure and accounting norms as may be specified by SEBI from time to time.

Bid/Offer Programme

BID/OFFER OPENS ON	Thursday, November 10, 2022 ⁽¹⁾
BID/OFFER CLOSES ON	Monday, November 14, 2022 ⁽²⁾
(1) Our Company in consultation with the BRIMs may consider part	icination by Anchor Investors. The Anchor Investor Bid/Offer Period shall be

Our Company, in consultation with the BRLMs, may consider participation by Anchor Investors. The Anchor Investor Bid/Offer Period shall be one Working Day prior to the Bid/Offer Opening Date in accordance with the SEBI ICDR Regulations

⁽²⁾ UPI Mandate end date and time shall be 5.00 pm on Bid/Offer Closing Date.

An indicative timetable in respect of the Offer is set out below:

Event	Indicative Date
Finalisation of Basis of Allotment with the Designated Stock Exchange	On or about Thursday, November 17, 2022
Initiation of refunds (if any, for Anchor Investors)/unblocking of funds from ASBA Account*	On or about Friday, November 18, 2022
Credit of Equity Shares to demat accounts of Allottees	On or about Monday, November 21, 2022
Commencement of trading of the Equity Shares on the Stock Exchanges	On or about Tuesday, November 22, 2022

* In case of (i) any delay in unblocking of amounts in the ASBA Accounts (including amounts blocked through the UPI Mechanism) for cancelled/ withdrawn/ deleted ASBA Forms, the Bidder shall be compensated at a uniform rate of ₹100 per day or 15% per annum of the Bid Amount, whichever is higher from the date on which the request for cancellation/ withdrawal/ deletion is placed in the Stock Exchanges bidding platform until the date on which the amounts are unblocked (ii) any blocking of multiple amounts for the same ASBA Form (for amounts blocked through the UPI Mechanism), the Bidder shall be compensated at a uniform rate ₹100 per day or 15% per annum of the total cumulative blocked amount except the original application amount, whichever is higher from the date on which such multiple amounts were blocked till the date of actual unblock; (iii) any blocking of amounts more than the Bid Amount, the Bidder shall be compensated at a uniform rate of ₹100 per day or 15% per annum of the difference in amount, whichever is higher from the date on which such excess amounts were blocked till the date of actual unblock; (iv) any delay in unblocking of non-allotted/partially allotted Bids, exceeding four Working Days from the Bid/Offer Closing Date, the Bidder shall be compensated at a uniform rate of ₹100 per day or 15% per annum of the Bid Amount, whichever is higher for the entire duration of delay exceeding four Working Days from the Bid/ Offer Closing Date by the SCSB responsible for causing such delay in unblocking. The post Offer BRLMs shall be liable for compensating the Bidder at a uniform rate of eq100 per day or 15% per annum of the Bid Amount, whichever is higher from the date of receipt of the Investor grievance until the date on which the blocked amounts are unblocked. The Bidder shall be compensated in the manner specified in the SEBI circular no. SEBI/HO/CFD/DIL1/CIR/P/2021/47 dated March 31, 2021, SEBI circular no. SEBI/HO/CFD/DIL2/CIR/P/2021/2480/1/M dated March 16, 2021, as amended pursuant to SEBI circular no. SEBI/HO/CFD/DIL2/P/CIR/2021/570 dated June 2, 2021, SEBI Circular no. SEBI/HO/CFD/DIL2/CIR/P/2022/51 dated April 20, 2022 and SEBI Circular No: SEBI/HO/MIRSD/MIRSD_RTAMB/P/CIR/2022/76 dated May 30, 2022 shall be deemed to be incorporated in the deemed agreement of the Company with the SCSBs to the extent applicable.

The above timetable, other than the Bid/Offer Closing Date, is indicative and does not constitute any obligation or liability on our Company, our Selling Shareholders or the BRLMs.

Whilst our Company shall ensure that all steps for the completion of the necessary formalities for the listing and the commencement of trading of the Equity Shares on the Stock Exchanges are taken within six Working Days of the Bid/Offer Closing Date, the timetable may be extended due to various factors, such as extension of the Bid/Offer Period by our Company, in consultation with the BRLMs, revision of the Price Band or any delay in receiving the final listing and trading approval from the Stock Exchanges. The commencement of trading of the Equity Shares will be entirely at the discretion of the Stock Exchanges and in accordance with the applicable laws. The Selling Shareholders confirms that it shall extend such reasonable support and co-operation required by our Company and the BRLMs for completion of the necessary formalities for listing and commencement of trading of the Equity Shares at the Stock Exchanges within six Working Days from the Bid/Offer Closing Date or such other period as may be prescribed by SEBI.

SEBI is in the process of streamlining and reducing the post issue timeline for IPOs. Any circulars or notifications from SEBI after the date of this Red Herring Prospectus may result in changes to the above-mentioned timelines. Further, the offer procedure is subject to change basis any revised SEBI circulars to this effect.

In terms of the UPI Circulars, in relation to the Offer, the BRLMs will be required to submit reports of compliance with timelines and activities prescribed by SEBI in connection with the allotment and listing procedure within six Working Days from the Bid/ Offer Closing Date, identifying non-adherence to timelines and processes and an analysis of entities responsible for the delay and the reasons associated with it.

Submission of Bids (other than Bids from Anchor Investors):

Bid/Offer Period (except the Bid/Offer Closing Date)						
Submission and Revision in BidsOnly between 10.00 a.m. and 5.00 p.m. (Indian Standard Time ("IST")						
	Bid/Offer Closing Date*					
Submission and Revision in Bids Only between 10.00 a.m. and 3.00 p.m. IST						

*UPI mandate end time and date shall be at 5.00 pm on Bid/Offer Closing Date

On the Bid/ Offer Closing Date, the Bids shall be uploaded until (except Bids by Anchor Investors):

- (i) 4.00 p.m. IST in case of Bids by QIBs and Non-Institutional Bidders, and
- (ii) until 5.00 p.m. IST or such extended time as permitted by the Stock Exchanges, in case of Bids by Retail Individual Investors and Eligible Employees Bidding under the Employee Reservation Portion

On Bid/Offer Closing Date, extension of time may be granted by Stock Exchanges only for uploading Bids received by Retail Individual Bidders and Eligible Employees Bidding under the Employee Reservation Portion, after taking into account the total number of Bids received and as reported by the BRLMs to the Stock Exchanges.

The Registrar to the Offer shall submit the details of cancelled/withdrawn/deleted applications to the SCSB's on daily basis within 60 minutes of the Bid closure time from the Bid/ Offer Opening Date till the Bid/Offer Closing Date by obtaining the same from the Stock Exchanges. The SCSB's shall unblock such applications by the closing hours of the Working Day.

To avoid duplication, the facility of re-initiation provided to Syndicate Members shall preferably be allowed only once per bid/batch and as deemed fit by the Stock Exchanges, after closure of the time for uploading Bids.

It is clarified that Bids not uploaded on the electronic bidding system or in respect of which the full Bid Amount is not blocked by SCSBs or not blocked under the UPI Mechanism in the relevant ASBA Account, as the case may be, would be rejected.

Due to limitation of time available for uploading the Bids on the Bid/Offer Closing Date, Bidders are advised to submit their Bids one day prior to the Bid/Offer Closing Date. Any time mentioned in this Red Herring Prospectus is IST. Bidders are cautioned that, in the event a large number of Bids are received on the Bid/Offer Closing Date, some Bids may not get uploaded due to lack of sufficient time. Such Bids that cannot be uploaded will not be considered for allocation under this Offer. Bids will be accepted only during Working Days during the Bid / Offer Period and revisions shall not be accepted on Saturdays and public holidays. The Designated Intermediaries shall modify select fields uploaded in the Stock Exchange Platform during the Bid/Offer Period till 5.00 pm on the Bid/Offer Closing Date after which the Stock Exchange(s) send the bid information to the Registrar to the Offer for further processing.

Investors may please note that as per letter no. List/SMD/SM/2006 dated July 3, 2006 and letter no. NSE/IPO/25101-6 dated July 6, 2006 issued by BSE and NSE respectively, Bids and any revision in Bids shall not be accepted on Saturdays and public holidays as declared by the Stock Exchanges. Bids and revisions by ASBA Bidders shall be uploaded by the relevant Designated Intermediary in the electronic system to be provided by the Stock Exchanges.

Our Company, in consultation with the BRLMs, reserves the right to revise the Price Band during the Bid/Offer Period. The revision in the Price Band shall not exceed 20% on either side, i.e. the Floor Price can move up or down to the extent of 20% of the Floor Price and the Cap Price will be revised accordingly, provided that the Cap Price shall be at least 105% of the Floor Price.

In case of revision in the Price Band, the Bid/Offer Period shall be extended for at least three additional Working Days after such revision, subject to the Bid/Offer Period not exceeding 10 Working Days. In cases of force majeure, banking strike or similar circumstances, our Company, in consultation with the BRLMs, for reasons to be recorded in writing, extend the Bid/Offer Period for a minimum of three Working Days, subject to the Bid/Offer Period not

exceeding 10 Working Days. Any revision in Price Band, and the revised Bid/Offer Period, if applicable, shall be widely disseminated by notification to the Stock Exchanges, by issuing a press release and also by indicating the change by indicating the change on the respective websites of the BRLMs and on the terminals of the Syndicate Members and by intimation to the Designated Intermediaries and the Sponsor Bank(s), as applicable. In case of revision of Price Band, the Bid Lot shall remain the same.

In case of discrepancy in data entered in the electronic book vis-vis data contained in the Bid cum Application Form for a particular Bidder, the details as per the Bid file received from the Stock Exchanges shall be taken as the final data for the purpose of Allotment.

Minimum Subscription

If our Company does not receive the minimum subscription in the Offer equivalent to at least 10% post Offer paid up Equity Share capital of our Company (the minimum number of securities as specified under Rule 19(2)(b) of the SCRR), including through devolvement of Underwriters, as applicable, within 60 days from the date of Bid/ Offer Closing Date on the date of closure of the Offer or; the minimum subscription of 90% of the Fresh Issue on the date of closure of the Offer; or withdrawal of applications; or after technical rejections; or if the listing or trading permission is not obtained from the Stock Exchanges for the Equity Shares so offered under the offer document, our Company shall forthwith refund the entire subscription amount received from the Fresh Issue and Offer for Sale. In terms of the SEBI circular SEBI/HO/CFD/DIL1/CIR/P/2021/47 dated March 31, 2021, our Company shall within four days from the closure of the Offer, refund the subscription amount received in case of non – receipt of minimum subscription or in case our Company fails to obtain listing or trading permission from the Stock Exchanges for the Equity Shares, to the extent applicable, and our Company shall pay interest prescribed under the applicable law. In the event of an undersubscription in the Offer, Equity Shares offered pursuant to the Fresh Issue shall be allocated in the Fresh Issue prior to the Equity Shares offered pursuant to the Offer for Sale.

The Selling Shareholders shall reimburse, in proportion to the portion of its Offered Shares, any expenses and interest incurred by our Company on behalf of such Selling Shareholders for any delays in making refunds as required under the Companies Act and any other applicable law, provided that such Selling Shareholders shall not be responsible or liable for payment of such expenses or interest, unless such delay is solely and directly attributable to an act or omission of such Selling Shareholders.

Further, in terms of Regulation 49(1) of the SEBI ICDR Regulations, our Company shall ensure that the number of Bidders to whom the Equity Shares will be Allotted will be not less than 1,000 failing which the entire application money shall be unblocked in the respective ASBA Accounts of the Bidders, and subscription money will be refunded, as applicable. In case of delay, if any, in unblocking the ASBA Accounts within such timeline as prescribed under applicable laws, the Selling Shareholders and our Company shall be liable to pay interest on the application money in accordance with applicable laws.

Arrangements for Disposal of Odd Lots

There are no arrangements for disposal of odd lots since our Equity Shares will be traded in dematerialised form only and market lot for our Equity Shares will be one Equity Share.

New Financial Instruments

Our Company is not issuing any new financial instruments through this Offer.

Restrictions, if any on Transfer and Transmission of Equity Shares

Except for lock-in of the pre-Offer capital of our Company, lock-in of the Promoters' minimum contribution under the SEBI ICDR Regulations and the Anchor Investor lock-in as provided in "*Capital Structure*" on page 103 and except as provided under the Articles of Association, there are no restrictions on transfer of the Equity Shares. Further, there are no restrictions on transmission of any shares of our Company and on their consolidation or splitting, except as provided in the Articles of Association. For details, see "*Description of Equity Shares and Terms of Articles of Association*" beginning on page 447.

Allotment only in Dematerialized Form

Pursuant to Section 29 of the Companies Act, 2013, the Equity Shares in the Offer shall be Allotted only in dematerialised form. Further, as per the SEBI ICDR Regulations, the trading of the Equity Shares shall only be in dematerialised form on

the Stock Exchanges.

Withdrawal of the Offer

Our Company, in consultation with the BRLMs, reserves the right not to proceed with the Fresh Issue and the Selling Shareholders, reserve the right not to proceed with the Offer for Sale, in whole or in part thereof, to the extent of the Offered Shares, after the Bid/ Offer Opening Date but before the Allotment. In such an event, our Company would issue a public notice in the newspapers in which the pre-Offer advertisements were published, within two days of the Bid/ Offer Closing Date or such other time as may be prescribed by SEBI, providing reasons for not proceeding with the Offer and inform the Stock Exchanges promptly on which the Equity Shares are proposed to be listed. The BRLMs, through the Registrar to the Offer, shall notify the SCSBs and the Sponsor Bank(s), in case of UPI Bidders using the UPI Mechanism, to unblock the bank accounts of the ASBA Bidders within one Working Day from the date of receipt of such notification and also inform the Bankers to the Offer to process refunds to the Anchor Investors, as the case may be.

If our Company, in consultation with the BRLMs withdraws the Offer at any stage and thereafter determines that it will proceed with an issue of the Equity Shares, our Company shall file a fresh draft red herring prospectus with SEBI. Notwithstanding the foregoing, this Offer is also subject to obtaining (i) the final listing and trading approvals of the Stock Exchanges, which our Company shall apply for after Allotment; and (ii) the filing of the Prospectus with the RoC. If Allotment is not made within the prescribed time period under applicable law, the entire subscription amount received from the Fresh Issue and Offer for Sale will be refunded/unblocked within the time prescribed under applicable law.

OFFER STRUCTURE

Offer of up to $[\bullet]$ Equity Shares for cash at a price of $\mathfrak{F}[\bullet]$ per Equity Share (including a premium of $\mathfrak{F}[\bullet]$ per Equity Share) aggregating to $\mathfrak{F}[\bullet]$ million comprising of a Fresh Issue of up to $[\bullet]$ Equity Shares aggregating up to \mathfrak{F} ,300 million and an Offer for Sale of up to 5,584,664 Equity Shares aggregating up to $\mathfrak{F}[\bullet]$ million by the Selling Shareholders. The Offer includes Employee Reservation Portion of up to $[\bullet]$ Equity Shares aggregating to \mathfrak{F} 15 million for subscription by Eligible Employees (constituting up to $[\bullet]$ % of our post-Offer paid-up Equity Share capital).

The Offer and the Net Offer shall constitute $[\bullet]$ % and $[\bullet]$ %, respectively of the post-Offer paid-up Equity Share capital of our Company. The face value of the Equity Shares is \gtrless 10 each.

Our Company has, in consultation with the BRLMS, undertaken the Pre-IPO Placement of 2,338,760 Equity Shares aggregating to \gtrless 1,300.00 million. For details, see "Definitions and Abbreviations", "Capital Structure – History of Equity Share Capital" and "Offer Document Summary – Size of the pre-IPO placement and allottees, upon completion of the placement" at pages 1, 103 and 34, respectively.

The Offer is being made through the Book Building Process.

Particulars	QIBs ⁽¹⁾	Non-Institutional Bidders	Retail Individual Bidders	Eligible Employees
Shares available for Allotment/ allocation (2)	Not more than [•] Equity Shares	Not less than [•] Equity Shares available for allocation or Net Offer less allocation to QIB Bidders and Retail Individual Bidders	Shares available for allocation or Net Offer less allocation to QIB Bidders and Non- Institutional Bidders	Shares aggregating up to ₹ 15 million
size available for Allotment/ allocation	Net Offer shall be available for allocation to QIBs. However, 5% of the QIB Portion (excluding the Anchor Investor Portion) shall be available for allocation proportionately to Mutual Funds only. Mutual Funds participating in the Mutual Fund Portion will also be eligible for allocation in the remaining balance QIB Portion (excluding the Anchor Investor Portion). The unsubscribed portion in the Mutual Fund Portion will be available for allocation to other QIBs	Offer or the Net Offer less allocation to QIBs and Retail Individual Bidders will be available for allocation for Non- Institutional Bidders. One-third portion of the Non- Institutional Portion will be available for allocation to Non- Institutional Bidders with a Bid size of more than ₹ 200,000 and up to ₹ 1,000,000 and two-third portion of the Non-Institutional Portion will be available for allocation to Non-Institutional Bidders with a Bid size of more than ₹ 1,000,000. Provided that the unsubscribed portion in either of the aforementioned sub-categories may be allocated to Non- Institutional Bidders in the other sub-category of Non- Institutional Bidders.	Net Offer or Net Offer less allocation to QIBs and Non-Institutional Bidders will be available for allocation	Reservation Portion shall constitute up to [•]% of the post- Offer paid-up equity share capital of our Company
Basis of Allotment/ allocation if respective category is oversubscribed*	 Proportionate as follows (excluding the Anchor Investor Portion): (a) [●] Equity Shares shall be available for allocation on a proportionate basis to Mutual Funds only; and 	The allotment of specified securities to each Non- Institutional Investor shall not be less than the Minimum NIB Application Size, subject to availability in the Non- Institutional Portion, and the remainder, if any, shall be allotted on a proportionate basis in accordance with the	Allotment to each Retail Individual Bidder shall not be less than the minimum Bid lot, subject to availability of Equity Shares in the Retail Portion and the remaining available Equity Shares is any, shall be allotted on a proportionate basis. For	the Employee Reservation Portion is undersubscribed, the value of allocation to an Eligible Employee shall not exceed ₹200,000. In the event of undersubscription

Particulars	QIBs ⁽¹⁾	Non-Institutional Bidders	Retail Individual Bidders	Eligible Employees
	(b) [•] Equity Shares shall be available for allocation on a proportionate basis to all QIBs, including Mutual Funds receiving allocation as per (a) above. Up to 60% of the QIB Portion (of up to [•] Equity Shares) may be allocated on a discretionary basis to Anchor Investors of which one-third portion shall be available for allocation to Mutual Funds only, subject to valid Bid received from Mutual Funds at or above the Anchor Investor Allocation	conditions specified in the SEBI ICDR Regulations.	details see, "Offer Procedure" on page 427	Reservation Portion, the unsubscribed portion may be allocated, on a proportionate basis, to Eligible Employees for a value exceeding ₹200,000 up to ₹500,000 each
Minimum Bid	Such number of Equity Shares and in multiples of [●] Equity Shares so that the Bid Amount exceeds ₹200,000	and in multiples of [•] Equity	[•] Equity Shares	[•] Equity Shares
Maximum Bid	Bid does not exceed the size of the Net Offer,		Shares in multiples of [•] Equity Shares so that the	Such number of Equity Shares and in multiples of [•] Equity Shares so that the maximum Bid Amount by each Eligible Employee in this portion does not exceed ₹500,000
Mode of Allotment	Compulsorily in dematerial	ized form		,
Bid Lot	[•] Equity Shares and in m	ultiples of [•] Equity Shares there	eafter	
Allotment Lot	Shares and thereafter in	A minimum of [●] Equity Shares and thereafter in multiples of one Equity Share		A minimum of [•] Equity Shares and thereafter in multiples of one Equity Share
Trading Lot	One Equity Share			
Who can apply ^{(3) (4)}	institutions as specified in Section 2(72) of the Companies Act 2013, scheduled commercial	Resident Indian individuals, Eligible NRIs, HUFs (in the name of Karta), companies, corporate bodies, scientific institutions, societies, trusts and FPIs who are individuals, corporate bodies and family offices	individuals, Eligible NRIs and HUFs (in the name of	Eligible Employees

Particulars	QIBs ⁽¹⁾	Non-Institutional Bidders	Retail Individual Bidders	Eligible Employees
	industrial development			
	corporation, insurance			
	company registered with			
	IRDAI, provident fund			
	with minimum corpus of			
	₹250 million, pension fund			
	with minimum corpus of			
	₹250 million National			
	Investment Fund set up by			
	the Government,			
	insurance funds set up and			
	managed by army, navy or			
	air force of the Union of			
	India, insurance funds set			
	up and managed by the			
	Department of Posts, India			
	and Systemically			
	Important NBFCs.			
Terms of Payment		tors: Full Bid Amount shall be	payable by the Anchor Inv	vestors at the time of
	submission of their Bids ⁽⁴⁾			
		s: Full Bid Amount shall be block		-
		by the Sponsor Bank(s) through	-	-
		d in the ASBA Form at the time		
Mode of Bidding^	Only through the ASBA		Only through the ASBA	
	process (except for Anchor		process (including the UPI	1
	· · · · · · · · · · · · · · · · · · ·	Mechanism for a Bid size of up	Mechanism)	(including the UPI
	UPI	to ₹ 500,000)		Mechanism)
* Assuming full subset	Mechanism)			

* Assuming full subscription in the Offer

SEBI vide its circular no. SEBI/HO/CFD/DIL2/P/CIR/2022/75 dated May 30, 2022, has mandated that ASBA applications in public issues shall be processed only after the application monies are blocked in the investor's bank accounts. Accordingly, Stock Exchanges shall, for all categories of investors viz. RIB, QIB, NII and other reserved categories and also for all modes through which the applications are processed, accept the ASBA applications in their electronic book building platform only with a mandatory confirmation on the application monies blocked.

(1) Our Company, in consultation with the BRLMs, may allocate up to 60% of the QIB Portion to Anchor Investors on a discretionary basis in accordance with the SEBI ICDR Regulations. One-third of the Anchor Investor Portion shall be reserved for domestic Mutual Funds, subject to valid Bids being received from domestic Mutual Funds at or above the price Anchor Investor Allocation Price. In the event of under-subscription or non-Allotment in the Anchor Investor Portion, the balance Equity Shares in the Anchor Investor Portion shall be added to the Net QIB Portion. For details, see "Offer Structure" on page 423.

(2) Subject to valid Bids being received at or above the Offer Price. This is an Offer in terms of Rule 19(2)(b) of the SCRR in compliance with Regulation 6(1)) of the SEBI ICDR Regulations wherein not more than 50% of the Net Offer shall be available for allocation on a proportionate basis to QIBs. Such number of Equity Shares representing 5% of the Net QIB Portion shall be available for allocation on a proportionate basis to Mutual Funds only. The remainder of the Net QIB Portion shall be available for allocation on a proportionate basis to Mutual Funds, subject to valid Bids being received from them at or above the Offer Price. However, if the aggregate demand from Mutual Funds is less than 5% of the Net QIB Portion in the Mutual Fund Portion will be added to the remaining Net QIB Portion for proportionate allocation to all QIBs. Further, not less than 15% of the Net Offer shall be available for allocation to Non-Institutional Bidders of which one-third of the Non-Institutional Portion shall be for allocation to Non-Institutional Bidders with a Bid size of more than ₹ 1,000,000 and not less than 35% of the Net Offer Price.

Subject to valid Bids being received at or above the Offer Price, under-subscription, if any, in the Non-Institutional Portion or the Retail Portion would be allowed to be met with spill-over from other categories or a combination of categories (being QIB/NII/Retail) at the discretion of our Company and the Promoter Selling Shareholder, in consultation with the BRLMs and the Designated Stock Exchange, on a proportionate basis.

Eligible Employees Bidding in the Employee Reservation portion can Bid up to a Bid Amount of \gtrless 500,000. However, a Bid by an Eligible Employee in the Employee Reservation Portion will be considered for allocation, in the first instance, for a Bid Amount of up to \gtrless 200,000. In the event of undersubscription in the Employee Reservation Portion, the unsubscribed portion will be available for allocation and Allotment, proportionately to all Eligible Employees who have Bid in excess of \gtrless 200,000, subject to the maximum value of Allotment made to such Eligible Employee not exceeding \gtrless 500,000. Further, an Eligible Employee Bidding in the Employee Reservation Portion can also Bid in the Net Offer and such Bids will not be treated as multiple Bids subject to applicable limits. The unsubscribed portion if any, in the Employee Reservation Portion shall be added back to the Net Offer. In case of under-subscription in the Net Offer, spill-over to the extent of such under-subscription shall be permitted from the Employee Reservation Portion. For further details, please see "Terms of the Offer" on page 417.

(3) In the event that a Bid is submitted in joint names, the relevant Bidders should ensure that the depository account is also held in the same joint names and the names are in the same sequence in which they appear in the Bid cum Application Form. The Bid cum Application Form should contain only the name of the first Bidder whose name should also appear as the first holder of the beneficiary account held in joint names. The signature of only such first Bidder would be required in the Bid cum Application Form and such first Bidder would be deemed to have signed on

behalf of the joint holders. Our Company reserves the right to reject, in its absolute discretion, all or any multiple Bids, except as otherwise permitted, in any or all categories.
(4) Full Bid Amount shall be payable by the Anchor Investors at the time of submission of the Anchor Investor Application Forms provided that any

(4) Full Bid Amount shall be payable by the Anchor Investors at the time of submission of the Anchor Investor Application Forms provided that any difference between the Anchor Investor Allocation Price and the Anchor Investor Offer Price shall be payable by the Anchor Investor Pay-In Date as indicated in the CAN. Bidders will be required to confirm and will be deemed to have represented to our Company, the Selling Shareholders, the Underwriters, their respective directors, officers, agents, affiliates and representatives that they are eligible under applicable law, rules, regulations, guidelines and approvals to acquire the Equity Shares.

Bidders will be required to confirm and will be deemed to have represented to our Company, the Selling Shareholders, the Underwriters, their respective directors, officers, agents, affiliates and representatives that they are eligible under applicable law, rules, regulations, guidelines and approvals to acquire the Equity Shares.

OFFER PROCEDURE

All Bidders should read the General Information Document for Investing in Public Issues prepared and issued in accordance with the circular no. SEBI/HO/CFD/DIL1/CIR/P/2020/37 dated March 17, 2020 and the UPI Circulars (the "General Information Document") which highlights the key rules, processes and procedures applicable to public issues in general in accordance with the provisions of the Companies Act, the SCRA, the SCRR and the SEBI ICDR Regulations which is part of the abridged prospectus accompanying the Bid cum Application Form. The General Information Document is available on the websites of the Stock Exchanges and the BRLMs. Please refer to the relevant provisions of the General Information Document which are applicable to the Offer.

Additionally, all Bidders may refer to the General Information Document for information in relation to (i) Category of investors eligible to participate in the Offer; (ii) maximum and minimum Bid size; (iii) price discovery and allocation; (iv) Payment Instructions for ASBA Bidders/Applicants; (v)Issuance of CAN and allotment in the Offer; (vi) General instructions (limited to instructions for completing the Bid Form); (vii) Submission of Bid cum Application Form; (viii) Other Instructions (limited to joint bids in cases of individual, multiple bids and instances when an application would be rejected on technical grounds); (ix) applicable provisions of the Companies Act, 2013 relating to punishment for fictitious applications; (x) mode of making refunds; (xi) Designated Date; (xii) interest in case of delay in allotment or refund; and (xiii) disposal of applications.

SEBI vide its circular no. SEBI/HO/CFD/DIL2/CIR/P/2018/138 dated November 1, 2018 read with its circular no. SEBI/HO/CFD/DIL2/CIR/P/2019/50 dated April 3, 2019, has introduced an alternate payment mechanism using Unified Payments Interface ("UPI") and consequent reduction in timelines for listing in a phased manner. From January 1, 2019, the UPI Mechanism for RIBs applying through Designated Intermediaries was made effective along with the existing process and existing timeline of T+6 days. ("UPI Phase I"). The UPI Phase I was effective till June 30, 2019.

With effect from July 1, 2019, SEBI vide its circular no. SEBI/HO/CFD/DIL2/CIR/P/2019/76 dated June 28, 2019, read with circular bearing number SEBI/HO/CFD/DIL2/CIR/P/2019/85 dated July 26, 2019 with respect to Bids by RIBs through Designated Intermediaries (other than SCSBs), the existing process of physical movement of forms from such Designated Intermediaries to SCSBs for blocking of funds has been discontinued and only the UPI Mechanism for such Bids with existing timeline of T+6 days was mandated for a period of three months or launch of five main board public issues, whichever is later ("UPI Phase II"). Subsequently, however, SEBI vide its circular no. SEBI/HO/CFD/DIL2/CIR/P/2020/50 dated March 30, 2020 extended the timeline for implementation of UPI Phase II till further notice. The final reduced timeline will be made effective using the UPI Mechanism for applications by UPI Bidders ("UPI Phase III"), as may be prescribed by SEBI. The Offer will be undertaken pursuant to the processes and procedures under UPI Phase II, subject to any circulars, clarification or notification issued by the SEBI from time to time. Further, SEBI vide its circular no. SEBI/HO/CFD/DIL2/CIR/P/2021/2480/1/M dated March 16, 2021, as amended pursuant to SEBI circular no. SEBI/HO/CFD/DIL2/P/CIR/2021/570 dated June 2, 2021 and SEBI circular no. SEBI/HO/CFD/DIL2/CIR/P/2022/51 dated April 20, 2022, has introduced certain additional measures for streamlining the process of initial public offers and redressing investor grievances. This circular is effective for initial public offers opening on or after May 1, 2021, except as amended pursuant to SEBI circular no. SEBI/HO/CFD/DIL2/P/CIR/2021/570 dated June 2, 2021, and the provisions of this circular, as amended, are deemed to form part of this Red Herring Prospectus. Additionally, SEBI vide its circular no. SEBI/HO/CFD/DIL1/CIR/P/2021/47 dated March 31, 2021 has reduced the time period for refund of application monies from 15 days to four days. Furthermore, pursuant to SEBI circular no. SEBI/HO/CFD/DIL2/P/CIR/P/2022/45 dated April 5, 2022, all individual bidders in initial public offerings (opening on or after May 1, 2022) whose application sizes are up to ₹500,000 shall use the UPI Mechanism and pursuant to SEBI circular no. SEBI/HO/CFD/DIL2/P/CIR/2022/75 dated May 30, 2022, applications made using the ASBA facility in initial public offerings (opening on or after September 1, 2022) shall be processed only after application monies are blocked in the bank accounts of investors (all categories).

In case of any delay in unblocking of amounts in the ASBA Accounts (including amounts blocked through the UPI Mechanism) exceeding four Working Days from the Bid/Offer Closing Date, the Bidder shall be compensated at a uniform rate of $\gtrless100$ per day for the entire duration of delay exceeding four Working Days from the Bid/Offer Closing Date by the intermediary responsible for causing such delay in unblocking. The BRLMs shall, in their sole discretion, identify and fix the liability on such intermediary or entity responsible for such delay in unblocking. The BRLMs shall be the nodal entity for any issues arising out of public issuance process.

Our Company, the Selling Shareholders and the BRLMs are not liable for any amendment, modification or change in the applicable law which may occur after the date of this Red Herring Prospectus. Bidders are advised to make their independent investigations and ensure that their Bids are submitted in accordance with applicable laws and do not exceed the investment limits or maximum number of the Equity Shares that can be held by them under applicable law or as specified in this Red Herring Prospectus and the Prospectus.

Further, our Company and the Syndicate are not liable for any adverse occurrences consequent to the implementation of the UPI Mechanism for application in this Offer.

Book Building Procedure

The Offer is being made in terms of Rule 19(2)(b) of the SCRR through the Book Building Process in accordance with Regulation 6(1) of the SEBI ICDR Regulations wherein not more than 50% of the Net Offer shall be allocated on a proportionate basis to OIBs, provided that our Company, in consultation with the BRLMs, allocate up to 60% of the OIB Portion to Anchor Investors on a discretionary basis in accordance with the SEBI ICDR Regulations, of which one-third portion shall be reserved for domestic Mutual Funds, subject to valid Bids being received from domestic Mutual Funds at or above the Anchor Investor Allocation Price. In the event of under-subscription, or non-allotment in the Anchor Investor Portion, the balance Equity Shares shall be added to the Net QIB Portion. Further, 5% of the Net QIB Portion shall be available for allocation on a proportionate basis only to Mutual Funds, and spill-over from the remainder of the Net QIB Portion shall be available for allocation on a proportionate basis to all OIBs (other than Anchor Investors), including Mutual Funds, subject to valid Bids being received at or above the Offer Price. Further, not less than 15% of the Net Offer shall be available for allocation to Non-Institutional Bidders of which one-third portion shall be available for allocation to Non-Institutional Bidders with a Bid size of more than ₹ 200,000 and up to ₹ 1,000,000 and two-third portion shall be available for allocation to Non-Institutional Bidders with a Bid size of more than ₹ 1,000,000 in accordance with the SEBI ICDR Regulations and not less than 35% of the Net Offer shall be available for allocation to Retail Individual Bidders in accordance with the SEBI ICDR Regulations, subject to valid Bids being received at or above the Offer Price. Furthermore, up to [•] Equity Shares, aggregating to ₹ 15.00 million shall be made available for allocation on a proportionate basis only to Eligible Employees bidding in the Employee Reservation Portion, subject to valid Bids being received at or above the Offer Price, if any.

Under-subscription, if any, in any category, except in the QIB Portion, would be allowed to be met with spill over from any other category or combination of categories of Bidders at the discretion of our Company, in consultation with the BRLMs the Designated Stock Exchange subject to receipt of valid Bids received at or above the Offer Price. Undersubscription, if any, in the QIB Portion, would not be allowed to be met with spill-over from any other category or a combination of categories.

The Equity Shares, on Allotment, shall be traded only in the dematerialized segment of the Stock Exchanges.

Investors should note that the Equity Shares will be Allotted to all successful Bidders only in dematerialised form. The Bid cum Application Forms which do not have the details of the Bidders' depository account, including DP ID, Client ID, PAN and UPI ID (for UPI Bidders), shall be treated as incomplete and will be rejected. Bidders will not have the option of being Allotted Equity Shares in physical form. However, they may get the Equity Shares rematerialized subsequent to Allotment of the Equity Shares in the Offer, in compliance with applicable laws.

Phased implementation of Unified Payments Interface

SEBI has issued the UPI Circulars in relation to streamlining the process of public issue of inter alia, equity shares. Pursuant to the UPI Circulars, the UPI Mechanism has been introduced in a phased manner as a payment mechanism (in addition to mechanism of blocking funds in the account maintained with SCSBs under ASBA) for applications by RIBs through Designated Intermediaries with the objective to reduce the time duration from public issue closure to listing from six Working Days to up to three Working Days. Considering the time required for making necessary changes to the systems and to ensure complete and smooth transition to the UPI payment mechanism, the UPI Circulars have introduced the UPI Mechanism in three phases in the following manner:

Phase I: This phase was applicable from January 1, 2019, until March 31, 2019 or floating of five main board public issues, whichever was later. Subsequently, the timeline for implementation of Phase I was extended till June 30, 2019. Under this phase, a RIB had the option to submit the ASBA Form with any of the Designated Intermediary and use his/ her UPI ID for the purpose of blocking of funds. The time duration from public issue closure to listing continued to be six Working Days.

Phase II: This phase has become applicable from July 1, 2019, and was to initially continue for a period of three months or floating of five main board public issues, whichever is later. SEBI vide its circular no. SEBI/HO/CFD/DCR2/CIR/P/2019/133 dated November 8, 2019, decided to extend the timeline for implementation of UPI Phase II until March 31, 2020. Subsequently, SEBI vide its circular no. SEBI/HO/CFD/DIL2/CIR/P/2020/50 dated March 30, 2020 extended the timeline for implementation of UPI Phase II till further notice. Under this phase, submission of the ASBA Form by UPI Bidders through Designated Intermediaries (other than SCSBs) to SCSBs for blocking of funds has

been discontinued and replaced by the UPI Mechanism. However, the time duration from public issue closure to listing continues to be six Working Days during this phase.

Phase III: The commencement period of Phase III is yet to be notified. In this phase, the time duration from public issue closure to listing would be reduced to three Working Days.

Pursuant to the UPI Streamlining Circular, SEBI has set out specific requirements for redressal of investor grievances for applications that have been made through the UPI Mechanism. The requirements of the UPI Streaming Circular include, appointment of a nodal officer by the SCSB and submission of their details to SEBI, the requirement for SCSBs to send SMS alerts for the blocking and unblocking of UPI mandates, the requirement for the Registrar to submit details of cancelled, withdrawn or deleted applications, and the requirement for the bank accounts of unsuccessful Bidders to be unblocked no later than one day from the date on which the Basis of Allotment is finalised. Failure to unblock the accounts within the timeline would result in the SCSBs being penalised under the relevant securities law. Additionally, if there is any delay in the redressal of investors' complaints, the relevant SCSB as well as the post – Offer BRLM will be required to compensate the concerned investor.

The Offer will be made under UPI Phase II of the UPI Circular, unless UPI Phase III of the UPI Circular becomes effective and applicable on or prior to the Bid/Offer Opening Date. All SCSBs offering facility of making application in public issues shall also provide facility to make application using UPI. The Company will be required to appoint one of the SCSBs as a sponsor bank to act as a conduit between the Stock Exchanges and NPCI in order to facilitate collection of requests and / or payment instructions of the UPI Bidders.

All SCSBs offering the facility of making applications in public issues shall also provide the facility to make application using UPI. Our Company has appointed the Sponsor Banks to act as a conduit between the Stock Exchanges and NPCI in order to facilitate collection of requests and/ or payment instructions of the UPI Bidders using the UPI.

The processing fees for applications made by UPI Bidders using the UPI Mechanism may be released to the remitter banks (SCSBs) only after such banks make an application as prescribed in Annexure I of SEBI Circular No: SEBI/HO/CFD/DIL2/CIR/P/2022/51 dated April 20, 2022 and provide a written confirmation on compliance with SEBI Circular No: SEBI/HO/CFD/DIL2/P/CIR/2021/570 dated June 2, 2021 read with SEBI Circular No: SEBI/HO/CFD/DIL2/CIR/P/2021/2480/1/M dated March 16, 2021 and SEBI Circular No. SEBI/HO/CFD/DIL2/CIR/P/2022/51 dated April 20, 2022 and SEBI circular no. SEBI/HO/CFD/DIL2/P/CIR/2022/75 dated May 30, 2022.

Further, pursuant to SEBI Circular No: SEBI/HO/CFD/DIL2/CIR/P/2022/45 dated April 5, 2022, all Retail Individual Bidders applying in public issues where the application amount is up to ₹500,000 shall use UPI and shall also provide their UPI ID in the Bid cum Application Form submitted with any of the entities mentioned herein below:

- i. a syndicate member;
- ii. a stock broker registered with a recognised stock exchange (and whose name is mentioned on the website of the stock exchange as eligible for this activity);
- iii. a depository participant (whose name is mentioned on the website of the stock exchange as eligible for this activity);

iv. a registrar to an issue and share transfer agent (whose name is mentioned on the website of the stock exchange as eligible for this activity).

For further details, refer to the General Information Document available on the websites of the Stock Exchanges and the BRLMs.

Bid cum Application Form

Copies of the Bid cum Application Form (other than for Anchor Investors) and the abridged prospectus will be available with the Designated Intermediaries at the Bidding Centres, and our Registered and Corporate Office. An electronic copy of the Bid cum Application Form will also be available for download on the websites of NSE (www.nseindia.com) and BSE (www.bseindia.com) at least one day prior to the Bid/Offer Opening Date.

Copies of the Anchor Investor Application Form will be available with the BRLMs.

All Bidders (other than Anchor Investors) shall mandatorily participate in the Offer only through the ASBA process. Anchor Investors are not permitted to participate in the Offer through the ASBA process. The UPI Bidders can additionally Bid through the UPI Mechanism.

UPI Bidders must provide the valid UPI ID in the relevant space provided in the Bid cum Application Form and the Bid cum Application Form that does not contain the UPI ID are liable to be rejected.

ASBA Bidders (using UPI Mechanism) must provide bank account details and authorisation to block funds in their respective ASBA Accounts in the relevant space provided in the ASBA Form and the ASBA Forms that do not contain such details are liable to be rejected or the UPI ID, as applicable, in the relevant space provided in the ASBA Form.

ASBA Bidders shall ensure that the Bids are made on ASBA Forms bearing the stamp of the Designated Intermediary, submitted at the Bidding Centres only (except in case of electronic ASBA Forms) and the ASBA Forms not bearing such specified stamp are liable to be rejected. UPI Bidders using UPI Mechanism, may submit their ASBA Forms, including details of their UPI IDs, with the Syndicate, Sub-Syndicate members, Registered Brokers, RTAs or CDPs. ASBA Bidders must ensure that the ASBA Account has sufficient credit balance such that an amount equivalent to the full Bid Amount can be blocked by the SCSB or the Sponsor Bank(s), as applicable at the time of submitting the Bid. In order to ensure timely information to Bidders, SCSBs are required to send SMS alerts to investors intimating them about Bid Amounts blocked/ unblocked. For all IPOs opening on or after September 1, 2022, as specified in SEBI circular no. SEBI/HO/CFD/DIL2/P/CIR/2022/75 dated May 30, 2022, all the ASBA applications in Public Issues shall be processed only after the application monies are blocked in the investor's bank accounts. Stock Exchanges shall accept the ASBA applications in their electronic book building platform only with a mandatory confirmation on the application monies blocked. The circular shall be applicable for all categories of investors viz. Retail, QIB and NIB and also for all modes through which the applications are processed.

Non Institutional Bidders bidding through UPI Mechanism must provide the UPI ID in the relevant space provided in the Bid cum Application Form. UPI Bidders Bidding using the UPI Mechanism may also apply through the SCSBs and mobile applications using the UPI handles as provided on the website of SEBI.

The Sponsor Bank(s) shall host a web portal for intermediaries (closed user group) from the date of Bid/Offer Opening Date till the date of listing of the Equity Shares with details of statistics of mandate blocks/unblocks, performance of apps and UPI handles, down-time/network latency (if any) across intermediaries and any such processes having an impact/bearing on the Offer Bidding process.

The prescribed colour of the Bid cum Application Form for the various categories is as follows:

Category	Colour of Bid cum Application Form*
Resident Indians, including resident QIBs, Non-Institutional Bidders, Retail Individual Bidders and Eligible NRIs applying on a non-repatriation basis	White
Eligible NRIs, FVCIs, FPIs and registered bilateral and multilateral institutions applying on a repatriation basis	Blue
Anchor Investors	White
Eligible Employees Bidding in the Employee Reservation Portion	Pink

*Excluding electronic Bid cum Application Forms Notes:

(1) Electronic Bid cum Application forms and the abridged prospectus will also be available for download on the website of NSE (www.nseindia.com) and BSE (www.bseindia.com)

(2) Bid cum Application Forms for Anchor Investors shall be available at the offices of the BRLMs

(3) Bid cum Application Forms for Eligible Employees shall be available at the Registered Office of our Company.

In case of ASBA forms, the relevant Designated Intermediaries shall upload the relevant bid details in the electronic bidding system of the Stock Exchanges. For UPI Bidders using UPI Mechanism, the Stock Exchanges shall share the Bid details (including UPI ID) with the Sponsor Bank(s) on a continuous basis to enable the Sponsor Bank(s) to initiate UPI Mandate Request to UPI Bidders for blocking of funds. For ASBA Forms (other than UPI Bidders) Designated Intermediaries (other than SCSBs) shall submit/ deliver the ASBA Forms to the respective SCSB where the Bidder has an ASBA bank account and shall not submit it to any non-SCSB bank or any Escrow Collection Bank.

The Sponsor Bank(s) shall initiate request for blocking of funds through NPCI to UPI Bidders, who shall accept the UPI Mandate Request for blocking of funds on their respective mobile applications associated with UPI ID linked bank account. The NPCI shall maintain an audit trail for every Bid entered in the Stock Exchanges bidding platform, and the liability to compensate UPI Bidders (Bidding through UPI Mechanism) in case of failed transactions shall be with the concerned entity (i.e. the Sponsor Bank(s), NPCI or the issuer bank) at whose end the lifecycle of the transaction has come to a halt. The NPCI shall share the audit trail of all disputed transactions/ investor complaints to the Sponsor Bank(s) and the issuer bank.

The Sponsor Bank(s) and the Bankers to the Issue shall provide the audit trail to the BRLMs for analysing the same and fixing liability. For ensuring timely information to investors, SCSBs shall send SMS alerts for mandate block and unblock including details specified in SEBI circular no. SEBI/HO/CFD/DIL2/CIR/P/2021/2480/1/M dated March 16, 2021 as amended pursuant to SEBI circular no. SEBI/HO/CFD/DIL2/P/CIR/2021/570 dated June 2, 2021, SEBI Circular No: SEBI/HO/CFD/DIL2/CIR/P/2022/51 dated April 20, 2022 and SEBI circular no. SEBI/HO/CFD/DIL2/P/CIR/2022/75 dated May 30, 2022. For all pending UPI Mandate Requests, the Sponsor Bank(s) shall initiate requests for blocking of funds in the ASBA Accounts of relevant Bidders with a confirmation cut-off time of 5:00 pm on the Bid/Offer Closing Date ("Cut-Off Time"). Accordingly, UPI Bidders Bidding using through the UPI Mechanism should accept UPI Mandate Requests for blocking off funds prior to the Cut-Off Time and all pending UPI Mandate Requests at the Cut-Off Time shall lapse. Further, modification of Bids shall be allowed in parallel during the Bid/Offer Period until the Cut-Off Time.

ASBA Bidders (other than those using UPI Mechanism) must provide bank account details and authorisation to block funds in their respective ASBA Accounts in the relevant space provided in the ASBA Form and the ASBA Forms that do not contain such details or the UPI ID, as applicable, in the relevant space provided in the ASBA Form, are liable to be rejected.

For all pending UPI Mandate Requests, the Sponsor Banks shall initiate requests for blocking of funds in the ASBA Accounts of relevant Bidders with a confirmation cut-off time of 5:00 pm on the Bid/Issue Closing Date ("**Cut-Off Time**"). Accordingly, UPI Bidders should accept UPI Mandate Requests for blocking off funds prior to the Cut-Off Time and all pending UPI Mandate Requests at the Cut-Off Time shall lapse.

The Sponsor Bank(s) will undertake a reconciliation of Bid responses received from Stock Exchanges and sent to NPCI and will also ensure that all the responses received from NPCI are sent to the Stock Exchanges platform with detailed error code and description, if any. Further, the Sponsor Bank(s) will undertake reconciliation of all Bid requests and responses throughout their lifecycle on daily basis and share reports with the BRLMs in the format and within the timelines as specified under the UPI Circulars. Sponsor Bank(s) and issuer banks shall download UPI settlement files and raw data files from the NPCI portal after every settlement cycle and do a three way reconciliation with UPI switch data, CBS data and UPI raw data. NPCI is to coordinate with issuer banks and Sponsor Bank(s) on a continuous basis.

ELECTRONIC REGISTRATION OF BIDS

- a) The Designated Intermediary may register the Bids using the on-line facilities of the Stock Exchanges. The Designated Intermediaries can also set up facilities for off-line electronic registration of Bids, subject to the condition that they may subsequently upload the off-line data file into the on-line facilities for Book Building on a regular basis before the closure of the issue.
- b) On the Bid/Issue Closing Date, the Designated Intermediaries may upload the Bids till such time as may be permitted by the Stock Exchanges and as disclosed in this Red Herring Prospectus.
- c) Only Bids that are uploaded on the Stock Exchanges Platform are considered for allocation/Allotment. Modification of Bids shall be allowed in parallel during the Bid/Offer Period until the Cut-Off Time.

The Equity Shares have not been and will not be registered under the U.S. Securities Act or any state securities laws in the United States, and, unless so registered, may not be offered or sold within the United States, except pursuant to an exemption from, or in a transaction not subject to, the registration requirements of the U.S. Securities Act and applicable state securities laws in the United States. Accordingly, the Equity Shares are being offered and sold outside the United States in offshore transactions in reliance on Regulation S and applicable laws of the jurisdictions where such offers and sales are made.

The Equity Shares have not been and will not be registered, listed or otherwise qualified in any other jurisdiction outside India and may not be offered or sold, and Bids may not be made by persons in any such jurisdiction, except in compliance with the applicable laws of such jurisdiction.

Participation by Promoters and members of the Promoter Group of the Company, the BRLMs and the Syndicate Members

The BRLMs and the Syndicate Members shall not be allowed to purchase Equity Shares in this Offer in any manner, except towards fulfilling their underwriting obligations. However, the associates and affiliates of the BRLMs and the Syndicate Members may Bid for Equity Shares in the Offer, either in the QIB Portion or in the Non-Institutional Portion as may be applicable to such Bidders, where the allocation is on a proportionate basis and such subscription may be on their own account or on behalf of their clients. All categories of investors, including associates or affiliates of the BRLMs and Syndicate Members, shall be treated equally for the purpose of allocation.

Neither (i) the BRLMs or any associates of the BRLMs (except Mutual Funds sponsored by entities which are associates of the BRLMs or insurance companies promoted by entities which are associate of BRLMs or AIFs sponsored by the entities which are associate of the BRLMs or FPIs other than individuals, corporate bodies and family offices sponsored by the entities which are associates of the BRLMs) nor (ii) any "person related to the Promoters/ Promoter Group" shall apply in the Offer under the Anchor Investor Portion.

For the purposes of this section, a QIB who has any of the following rights shall be deemed to be a "person related to the Promoters/ Promoter Group": (a) rights under a shareholders' agreement or voting agreement entered into with the Promoters or Promoter Group; (b) veto rights; or (c) right to appoint any nominee director on our Board.

Further, an Anchor Investor shall be deemed to be an associate of the BRLMs, if: (a) either of them controls, directly or indirectly through its subsidiary or holding company, not less than 15% of the voting rights in the other; or (b) either of them, directly or indirectly, by itself or in combination with other persons, exercises control over the other; or (c) there is a common director, excluding a nominee director, amongst the Anchor Investor and the BRLMs.

The Promoters and members of the Promoter Group will not participate in the Offer, except to the extent of participation by our Promoters and members of the Promoter Group in the Offer for Sale.

Bids by Mutual Funds

With respect to Bids by Mutual Funds, a certified copy of their SEBI registration certificate must be lodged along with the Bid cum Application Form. Failing this, our Company in consultation with the BRLMs reserve the right to reject any Bid without assigning any reason thereof.

Bids made by asset management companies or custodians of Mutual Funds shall specifically state names of the concerned schemes for which such Bids are made.

In case of a Mutual Fund, a separate Bid can be made in respect of each scheme of the Mutual Fund registered with SEBI and such Bids in respect of more than one scheme of the Mutual Fund will not be treated as multiple Bids provided that the Bids clearly indicate the scheme concerned for which the Bid has been made.

No Mutual Fund scheme shall invest more than 10% of its NAV in equity shares or equity related instruments of any single company provided that the limit of 10% shall not be applicable for investments in case of index funds or sector or industry specific schemes. No Mutual Fund under all its schemes should own more than 10% of any company's paid-up share capital carrying voting rights.

Bids by Eligible NRIs

Eligible NRIs may obtain copies of Bid cum Application Form from the Designated Intermediaries. Only Bids accompanied by payment in Indian Rupees or freely convertible foreign exchange will be considered for Allotment. Eligible NRI Bidders bidding on a repatriation basis by using the Non-Resident Forms should authorize their respective SCSB or confirm or accept the UPI Mandate Request (in case of UPI Bidders) to block their Non- Resident External ("NRE") accounts, or Foreign Currency Non-Resident ("FCNR") Accounts, and eligible NRI Bidders bidding on a non-repatriation basis by using Resident Forms should authorize their respective SCSB to block their Non-Resident Ordinary ("NRO") accounts or accept the UPI mandate request (in case of UPI Bidders) for the full Bid Amount, at the time of the submission of the Bid cum Application Form. NRIs applying in the Offer through the UPI Mechanism are advised to enquire with the relevant bank, whether their account is UPI linked, prior to submitting a Bid cum Application Form.

Eligible NRIs Bidding on non-repatriation basis are advised to use the Bid cum Application Form for residents (white in colour). Eligible NRIs Bidding on a repatriation basis are advised to use the Bid cum Application Form meant for Non-Residents (blue in colour).

For details of investment by NRIs, see "*Restrictions on Foreign Ownership of Indian Securities*" on page 446. Participation of Eligible NRIs shall be subject to the FEMA Non-debt Rules.

Bids by HUFs

Bids by Hindu Undivided Families or HUFs, should be made in the individual name of the *Karta*. The Bidder/Applicant should specify that the Bid is being made in the name of the HUF in the Bid cum Application Form/Application Form as follows: "Name of sole or first Bidder/Applicant: XYZ Hindu Undivided Family applying through XYZ, where XYZ is the name of the *Karta*". Bids/Applications by HUFs will be considered at par with Bids/Applications from individuals.

Bids by FPIs

In case of Bids made by FPIs, a certified copy of the certificate of registration issued under the SEBI FPI Regulations is required to be attached to the Bid cum Application Form, failing which our Company reserves the right to reject any Bid without assigning any reason.

To ensure compliance with the above requirement, SEBI, pursuant to its circular dated July 13, 2018, has directed that at the time of finalisation of the Basis of Allotment, the Registrar shall (i) use the PAN issued by the Income Tax Department of India for checking compliance for a single FPI; and (ii) obtain validation from Depositories for the FPIs who have invested in the Offer to ensure there is no breach of the investment limit, within the timelines for issue procedure, as prescribed by SEBI from time to time.

In terms of the SEBI FPI Regulations, the investment in Equity Shares by a single FPI or an investor group (which means multiple entities registered as FPIs and directly or indirectly having common ownership of more than 50% or common control) must be below 10% of our post-Offer Equity Share capital. Further, in terms of the FEMA Non-Debt Rules, the total holding by each FPI or an investor group shall be below 10% of the total paid-up Equity Share capital of our Company and the total holdings of all FPIs put together with effect from April 1, 2020, can be up to the sectoral cap applicable to the sector in which our Company operates (i.e., up to 100%).

A FPI may purchase or sell equity shares of an Indian company which is listed or to be listed on a recognized stock exchange in India, and/ or may purchase or sell securities other than equity instruments.

FPIs are permitted to participate in the Offer subject to compliance with conditions and restrictions which may be specified by the Government from time to time. In terms of the FEMA Non-debt Rules, for calculating the aggregate holding of FPIs in a company, holding of all registered FPIs shall be included.

Subject to compliance with all applicable Indian laws, rules, regulations, guidelines and approvals in terms of Regulation 21 of the SEBI FPI Regulations, an FPI, may issue, subscribe to or otherwise deal in offshore derivative instruments (as defined under the SEBI FPI Regulations as any instrument, by whatever name called, which is issued overseas by a FPI against securities held by it in India, as its underlying) directly or indirectly, only in the event (i) such offshore derivative instruments are issued only by persons registered as Category I FPIs; (ii) such offshore derivative instruments are issued only to persons eligible for registration as Category I FPIs; (iii) such offshore derivative instruments are issued after compliance with 'know your client' norms; and (iv) such other conditions as may be specified by SEBI from time to time.

In case the total holding of an FPI increases beyond 10% of the total paid-up Equity Share capital, on a fully diluted basis or 10% or more of the paid-up value of any series of debentures or preference shares or share warrants issued that may be issued by our Company, the total investment made by the FPI will be re-classified as FDI subject to the conditions as specified by SEBI and the RBI in this regard and our Company and the investor will be required to comply with applicable reporting requirements.

An FPI issuing offshore derivate instruments is also required to ensure that any transfer of offshore derivative instrument is made by, or on behalf of it subject to, *inter alia*, the following conditions:

- (a) each offshore derivative instruments are transferred to persons subject to fulfilment of SEBI FPI Regulations; and
- (b) prior consent of the FPI is obtained for such transfer, except when the persons to whom the offshore derivative instruments are to be transferred to are pre-approved by the FPI.

The FPIs who wish to participate in the Offer are advised to use the Bid cum Application Form for non-residents.

Further, Bids received from FPIs bearing the same PAN will be treated as multiple Bids and are liable to be rejected, except for Bids from FPIs that utilize the multiple investment manager structure in accordance with the Operational Guidelines for Foreign Portfolio Investors and Designated Depository Participants which were issued in November 2019 to facilitate implementation of SEBI (Foreign Portfolio Investors) Regulations, 2019 (such structure "**MIM Structure**") provided such Bids have been made with different beneficiary account numbers, Client IDs and DP IDs. Accordingly, it should be noted that multiple Bids received from FPIs, who do not utilize the MIM Structure, and bear the same PAN, are liable to be rejected. In order to ensure valid Bids, FPIs making multiple Bids using the same PAN, and with different beneficiary account numbers, Client IDs and DP IDs, were required to provide a confirmation along with each of their Bid cum Application Forms that the relevant FPIs making multiple Bids utilize the MIM Structure and indicate the names of their respective investment managers in such confirmation. In the absence of such confirmation from the relevant FPIs, such multiple Bids will be rejected.

Bids by SEBI registered VCFs, AIFs and FVCIs

The Securities and Exchange Board of India (Venture Capital Funds) Regulations, 1996 ("**SEBI VCF Regulations**") as amended, *inter alia* prescribe the investment restrictions on VCFs, registered with SEBI. The Securities and Exchange Board of India (Alternative Investment Funds) Regulations, 2012 ("**SEBI AIF Regulations**") prescribe, amongst others, the investment restrictions on AIFs. The Securities and Exchange Board of India (Foreign Venture Capital Investors) Regulations, 2000 as amended ("**SEBI FVCI Regulations**") prescribe the investment restrictions on FVCIs.

Accordingly, the holding in any company by any individual VCF or FVCIs registered with SEBI should not exceed 25% of the corpus of the VCF or FVCI. Further, VCFs and FVCIs can invest only up to 33.33% of the investible funds in various prescribed instruments, including in public offering.

Category I and II AIFs cannot invest more than 25% of the investible funds in one investee company. A Category III AIF cannot invest more than 10% of the investible funds in one investee company. A VCF registered as a Category I AIF, as defined in the SEBI AIF Regulations, cannot invest more than one-third of its investible funds by way of subscription to an initial public offering of a venture capital undertaking whose shares are proposed to be listed. Additionally, the VCFs which have not re-registered as an AIF under the SEBI AIF Regulations shall continue to be regulated by the SEBI VCF Regulations until the existing fund or scheme managed by the fund is wound up and such funds shall not launch any new scheme after the notification of the SEBI AIF Regulations.

Participation of AIFs, VCFs and FVCIs shall be subject to the FEMA Rules.

All non-resident investors should note that refunds (in case of Anchor Investors), dividends and other distributions, if any, will be payable in Indian Rupees only and net of bank charges and commission.

Our Company or the BRLMs will not be responsible for loss, if any, incurred by the Bidder on account of conversion of foreign currency.

Bids by limited liability partnerships

In case of Bids made by limited liability partnerships registered under the Limited Liability Partnership Act, 2008, a certified copy of certificate of registration issued under the Limited Liability Partnership Act, 2008, must be attached to the Bid cum Application Form. Failing this, our Company in consultation with the BRLMs reserves the right to reject any Bid without assigning any reason thereof.

Bids by banking companies

In case of Bids made by banking companies registered with RBI, certified copies of: (i) the certificate of registration issued by RBI, and (ii) the approval of such banking company's investment committee are required to be attached to the Bid cum Application Form, failing which our Company in consultation with the BRLMs reserve the right to reject any Bid without assigning any reason.

The investment limit for banking companies in non-financial services companies as per the Banking Regulation Act, 1949, as amended, (the "Banking Regulation Act"), and the Master Directions - Reserve Bank of India (Financial Services provided by Banks) Directions, 2016, as amended, is 10% of the paid-up share capital of the investee company, not being its subsidiary engaged in non-financial services, or 10% of the bank's own paid-up share capital and reserves, whichever is lower. Further, the aggregate investment by a banking company in subsidiaries and other entities engaged in financial services company cannot exceed 20% of the investee company's paid up share capital and reserves. However, a banking company would be permitted to invest in excess of 10% but not exceeding 30% of the paid-up share capital of such investee company if (i) the investee company is engaged in non-financial activities permitted for banks in terms of Section 6(1) of the Banking Regulation Act, or (ii) the additional acquisition is through restructuring of debt/corporate debt restructuring/strategic debt restructuring, or to protect the bank's interest on loans/investments made to a company. The bank is required to submit a time-bound action plan for disposal of such shares within a specified period to the RBI. A banking company would require a prior approval of the RBI to make (i) investment in excess of 30% of the paid-up share capital of the investee company, (ii) investment in a subsidiary and a financial services company that is not a subsidiary (with certain exceptions prescribed), and (iii) investment in a non-financial services company in excess of 10% of such investee company's paid-up share capital as stated in 5(a)(v)(c)(i) of the Reserve Bank of India (Financial Services provided by Banks) Directions, 2016, as amended.

Bids by SCSBs

SCSBs participating in the Offer are required to comply with the terms of the SEBI circulars (Nos. CIR/CFD/DIL/12/2012 and CIR/CFD/DIL/1/2013) dated September 13, 2012 and January 2, 2013. Such SCSBs are required to ensure that for making applications on their own account using ASBA, they should have a separate account in their own name with any other SEBI registered SCSBs. Further, such account shall be used solely for the purpose of making application in public issues and clear demarcated funds should be available in such account for such applications.

Bids by insurance companies

In case of Bids made by insurance companies registered with the IRDAI, a certified copy of certificate of registration issued by IRDAI must be attached to the Bid cum Application Form. Failing this, our Company in consultation with the BRLMs reserve the right to reject any Bid without assigning any reason thereof.

The exposure norms for insurers, prescribed under the Insurance Regulatory and Development Authority of India (Investment) Regulations, 2016, as amended, are broadly set forth below:

- (a) equity shares of a company: the lower of 10%^{*} of the outstanding equity shares (face value) or 10% of the respective fund in case of life insurer or 10% of investment assets in case of general insurer or reinsurer or health insurer;
- (b) the entire group of the investee company: not more than 15% of the respective fund in case of a life insurer or 15% of investment assets in case of a general insurer or reinsurer or health insurer or 15% of the investment assets in all companies belonging to the group, whichever is lower; and
- (c) the industry sector in which the investee company operates: not more than 15% of the fund of a life insurer or a general insurer or health insurer or 15% of the investment asset, whichever is lower.

The maximum exposure limit, in the case of an investment in equity shares, cannot exceed the lower of an amount of 10% of the investment assets of a life insurer or general insurer and the amount calculated under (a), (b) and (c) above, as the case may be.

*The above limit of 10% shall stand substituted as 15% of outstanding equity shares (face value) for insurance companies with investment assets of ₹2,500,000 million or more and 12% of outstanding equity shares (face value) for insurers with investment assets of ₹500,000 million or more but less than ₹2,500,000 million.

Insurance companies participating in this Offer shall comply with all applicable regulations, guidelines and circulars issued by IRDAI from time to time.

Bids by provident funds/pension funds

In case of Bids made by provident funds/pension funds, subject to applicable laws, with minimum corpus of ₹250 million, a certified copy of a certificate from a chartered accountant certifying the corpus of the provident fund/pension fund must be attached to the Bid cum Application Form. Failing this, our Company in consultation with the BRLMs reserves the right to reject any Bid, without assigning any reason thereof.

Bids under Power of Attorney

In case of Bids made pursuant to a power of attorney or by limited companies, corporate bodies, registered societies, Eligible FPIs, Mutual Funds, insurance companies, insurance funds set up by the army, navy or air force of the India, insurance funds set up by the Department of Posts, India or the National Investment Fund and provident funds with a minimum corpus of ₹250 million (subject to applicable law) and pension funds with a minimum corpus of ₹250 million, a certified copy of the power of attorney or the relevant resolution or authority, as the case may be, along with a certified copy of the memorandum of association and articles of association and/or bye laws must be lodged along with the Bid cum Application Form. Failing this, our Company in consultation with the BRLMs reserve the right to accept or reject any Bid in whole or in part, in either case, without assigning any reason thereof.

Our Company in consultation with the BRLMs in their absolute discretion, reserve the right to relax the above condition of simultaneous lodging of the power of attorney along with the Bid cum Application Form subject to the terms and conditions that our Company in consultation with the BRLMs may deem fit.

Bids by Systemically Important Non-Banking Financial Companies

In case of Bids made by Systemically Important NBFCs registered with RBI, certified copies of: (i) the certificate of registration issued by RBI, (ii) certified copy of its last audited financial statements on a standalone basis and a net worth

certificate from its statutory auditors, and (iii) such other approval as may be required by the Systemically Important NBFCs, are required to be attached to the Bid cum Application Form. Failing this, our Company in consultation with the BRLMs, reserves the right to reject any Bid without assigning any reason thereof. Systemically Important NBFCs participating in the Offer shall comply with all applicable regulations, guidelines and circulars issued by RBI from time to time.

The investment limit for Systemically Important NBFCs shall be as prescribed by RBI from time to time.

Bids by Anchor Investors

- (a) In accordance with the SEBI ICDR Regulations, in addition to details and conditions mentioned in this section the key terms for participation by Anchor Investors are provided below. Anchor Investor Application Forms were made available for the Anchor Investor Portion at the offices of the BRLMs.
- (b) The Bids are required to be for a minimum of such number of Equity Shares so that the Bid Amount exceeds ₹ 100 million. A Bid cannot be submitted for over 60% of the QIB Portion. In case of a Mutual Fund, separate bids by individual schemes of a Mutual Fund were aggregated to determine the minimum application size of ₹ 100 million.
- (c) One-third of the Anchor Investor Portion is reserved for allocation to domestic Mutual Funds.
- (d) Bidding for Anchor Investors will open one Working Day before the Bid/Offer Opening Date, and will completed on the same day.
- (e) Our Company, in consultation with the BRLMs, finalised allocation to the Anchor Investors on a discretionary basis, provided that the minimum number of Allottees in the Anchor Investor Portion was not less than:
 - maximum of two Anchor Investors, where allocation under the Anchor Investor Portion is up to ₹ 100 million;
 - minimum of two and maximum of 15 Anchor Investors, where the allocation under the Anchor Investor Portion is more than ₹ 100 million but up to ₹ 2,500 million, subject to a minimum Allotment of ₹ 50 million per Anchor Investor; and
 - in case of allocation above ₹ 2,500 million under the Anchor Investor Portion, a minimum of five such investors and a maximum of 15 Anchor Investors for allocation up to ₹ 2,500 million, and an additional 10 Anchor Investors for every additional ₹ 2,500 million, subject to minimum Allotment of ₹ 50 million per Anchor Investor.
- (f) Allocation to Anchor Investors is required to be completed on the Anchor Investor Bid/Offer Period. The number of Equity Shares allocated to Anchor Investors and the price at which the allocation will be made, is required to be made available in the public domain by the BRLMs before the Bid/Offer Opening Date, through intimation to the Stock Exchanges.
- (g) Anchor Investors cannot withdraw or lower the size of their Bids at any stage after submission of the Bid.
- (h) 50% of the Equity Shares Allotted to Anchor Investors in the Anchor Investor Portion shall be locked in for a period of 90 days from the date of Allotment, while the remaining 50% of the Equity Shares Allotted to Anchor Investors in the Anchor Investor Portion shall be locked in for a period of 30 days from the date of Allotment.
- (i) Neither (i) the BRLMs nor any associate of the BRLMs (except Mutual Funds sponsored by entities which are associates of the BRLMs or insurance companies promoted by entities which are associate of BRLMs or AIFs sponsored by the entities which are associate of the BRLMs or FPIs, other than individuals, corporate bodies and family offices sponsored by the entities which are associate of the and BRLMs) nor (ii) any "person related to the Promoters/ Promoter Group" shall apply in the Offer under the Anchor Investor Portion.
- (j) Bids made by QIBs under both the Anchor Investor Portion and the QIB Portion will not be considered as multiple Bids

Bids by Eligible Employees

Bids under Employee Reservation Portion by Eligible Employees shall be:

- (a) Made only in the prescribed Bid cum Application Form or Revision Form.
- (b) The Bid must be for a minimum of [•] Equity Shares and in multiples of [•] Equity Shares thereafter so as to ensure that the Bid Amount payable by the Eligible Employee does not exceed ₹500,000. However, a Bid by an Eligible Employee in the Employee Reservation Portion will be considered for allocation, in the first instance, for a Bid amounting up to ₹200,000. In the event of any under-subscription in the Employee Reservation Portion, the unsubscribed portion will be available for allocation and Allotment, proportionately to all Eligible Employees, who have bid in excess of ₹200,000, provided however that the maximum Bid in this category by an Eligible Employee cannot exceed ₹500,000.
- (c) Eligible Employees should mention their employee number at the relevant place in the Bid cum Application Form.
- (d) Only Eligible Employees (as defined in this Red Herring Prospectus) would be eligible to apply in this Offer under the Employee Reservation Portion and the Bidder.
- (e) Bids by Eligible Employees in the Employee Reservation Portion and in the Net Offer portion shall not be treated as multiple Bids. Our Company reserves the right to reject, in its absolute discretion, all or any multiple Bids in any or all categories.
- (f) Only those Bids, which are received at or above the Offer Price, would be considered for Allotment under this category.
- (g) Eligible Employees can apply at Cut-off Price.
- (h) In case of joint bids, the First Bidder shall be an Eligible Employee.
- (i) If the aggregate demand in this category is less than or equal to [●] Equity Shares at or above the Offer Price, full allocation shall be made to the Eligible Employees to the extent of their demand.
- (j) As per the 5th April, 2022 circular SEBI/HO/CFD/DIL2/CIR/P/2022/45, Eligible Employees bidding in the Employee Reservation Portion can Bid through the UPI mechanism.

In case of under-subscription in the Net Offer, spill over to the extent of under-subscription shall be permitted from the Employee Reservation Portion subject to compliance with Rule 19(2)(b) of the SCRR. Under-subscription, if any, in the Employee Reservation Portion will be added back to the Net Offer. If the aggregate demand in this category is greater than $[\bullet]$ Equity Shares at or above the Offer Price, the allocation shall be made on a proportionate basis.

In accordance with existing regulations issued by the RBI, OCBs cannot participate in this Offer.

Bidders are advised to make their independent investigations and ensure that any single Bid from them does not exceed the applicable investment limits or maximum number of the Equity Shares that can be held by them under applicable law or regulation or as specified in the Draft Red Herring Prospectus, Red Herring Prospectus and the Prospectus.

General Instructions

Do's:

- 1. Check if you are eligible to apply as per the terms of this Red Herring Prospectus and under applicable law, rules, regulations, guidelines and approvals. All Bidders (other than Anchor Investors) should submit their Bids through the ASBA process only;
- 2. Ensure that you have Bid within the Price Band;
- 3. Read all the instructions carefully and complete the Bid cum Application Form, as the case may be, in the prescribed form;
- 4. Ensure that you have mentioned the correct ASBA Account number if you are not an UPI Bidder using the UPI Mechanism in the Bid cum Application Form and if you are an UPI Bidders using the UPI Mechanism ensure that

you have mentioned the correct UPI ID (with maximum length of 45 characters including the handle), in the Bid cum Application Form;

- 5. Ensure that you (other than the Anchor Investors) have mentioned the correct details of ASBA Account (i.e. bank account number or UPI ID, as applicable) in the Bid cum Application Form if you are not an UPI Bidder bidding using the UPI Mechanism in the Bid cum Application Form and if you are an UPI Bidder using the UPI Mechanism ensure that you have mentioned the correct UPI ID (with maximum length of 45 characters including the handle) in the Bid cum Application Form;
- 6. UPI Bidders using UPI Mechanism through the SCSBs and mobile applications shall ensure that the name of the bank appears in the list of SCSBs which are live on UPI, as displayed on the SEBI website. UPI Bidders shall ensure that the name of the app and the UPI handle which is used for making the application appears in Annexure 'A' to the SEBI circular no. SEBI/HO/CFD/DIL2/COR/P/2019/85 dated July 26, 2019;
- 7. Ensure that your Bid cum Application Form bearing the stamp of a Designated Intermediary is submitted to the Designated Intermediary at the Bidding Centre within the prescribed time;
- 8. Ensure that you have funds equal to the Bid Amount in the ASBA Account maintained with the SCSB, before submitting the ASBA Form to any of the Designated Intermediaries;
- 9. If the first applicant is not the bank account holder, ensure that the Bid cum Application Form is signed by the account holder. Ensure that you have mentioned the correct bank account number in the Bid cum Application Form;
- 10. Ensure that the signature of the First Bidder in case of joint Bids, is included in the Bid cum Application Forms;
- 11. Ensure that you request for and receive a stamped acknowledgement counterfoil of the Bid cum Application Form for all your Bid options from the concerned Designated Intermediary;
- 12. Ensure that the name(s) given in the Bid cum Application Form is/are exactly the same as the name(s) in which the beneficiary account is held with the Depository Participant. In case of joint Bids, the Bid cum Application Form should contain only the name of the First Bidder whose name should also appear as the first holder of the beneficiary account held in joint names. Ensure that the signature of the First Bidder is included in the Bid cum Application Forms;
- 13. UPI Bidders bidding in the Offer to ensure that they shall use only their own ASBA Account or only their own bank account linked UPI ID (only for UPI Bidders using the UPI Mechanism) to make an application in the Offer and not ASBA Account or bank account linked UPI ID of any third party;
- 14. Ensure that you submit the revised Bids to the same Designated Intermediary, through whom the original Bid was placed and obtain a revised acknowledgment;
- 15. Ensure that you have correctly signed the authorisation/undertaking box in the Bid cum Application Form, or have otherwise provided an authorisation to the SCSB or Sponsor Bank(s), as applicable, via the electronic mode, for blocking funds in the ASBA Account equivalent to the Bid Amount mentioned in the Bid cum Application Form, as the case may be, at the time of submission of the Bid. In case of UPI Bidders submitting their Bids and participating in the Offer through the UPI Mechanism, ensure that you authorise the UPI Mandate Request raised by the Sponsor Bank(s) for blocking of funds equivalent to Bid Amount and subsequent debit of funds in case of Allotment;
- 16. Except for Bids (i) on behalf of the Central or State Governments and the officials appointed by the courts, who, in terms of the SEBI circular no. MRD/DoP/Cir-20/2008 dated June 30, 2008, may be exempt from specifying their PAN for transacting in the securities market, (ii) submitted by investors who are exempt from the requirement of obtaining/specifying their PAN for transacting in the securities market, and (iii) Bids by persons resident in the state of Sikkim, who, in terms of a SEBI circular dated July 20, 2006, may be exempted from specifying their PAN for transacting in the securities market, all Bidders should mention their PAN allotted under the IT Act. The exemption for the Central or the State Government and officials appointed by the courts and for investors residing in the State of Sikkim is subject to (a) the Demographic Details received from the respective depositories confirming the exemption granted to the beneficiary owner by a suitable description in the PAN field and the beneficiary account remaining in "active status"; and (b) in the case of residents of Sikkim, the address as per the Demographic Details evidencing the same. All other applications in which PAN is not mentioned will be rejected;
- 17. Ensure that the Demographic Details are updated, true and correct in all respects;
- 18. Ensure that thumb impressions and signatures other than in the languages specified in the Eighth Schedule to the Constitution of India are attested by a Magistrate or a Notary Public or a Special Executive Magistrate under official seal;
- 19. Ensure that the category and the investor status is indicated in the Bid cum Application Form;

- 20. Ensure that in case of Bids under power of attorney or by limited companies, corporates, trust, etc., relevant documents are submitted;
- 21. Ensure that Bids submitted by any person resident outside India is in compliance with applicable foreign and Indian laws;
- 22. Since the Allotment will be in demat form only, ensure that the Bidder's depository account is active, the correct DP ID, Client ID, the PAN, UPI ID, if applicable, are mentioned in their Bid cum Application Form and that the name of the Bidder, the DP ID, Client ID, the PAN and UPI ID, if applicable, entered into the online IPO system of the Stock Exchanges by the relevant Designated Intermediary, as applicable, matches with the name, DP ID, Client ID, PAN and UPI ID, if applicable in the Depository database;
- 23. Ensure that when applying in the Offer using UPI, the name of your SCSB appears in the list of SCSBs displayed on the SEBI website which are live on UPI. Further, also ensure that the name of the app and the UPI handle being used for making the application is also appearing in Annexure 'A' to the SEBI circular no. SEBI/HO/CFD/DIL2/CIR/P/2019/85 dated July 26, 2019;
- 24. UPI Bidders who wish to revise their Bids using the UPI Mechanism, should submit the revised Bid with the Designated Intermediaries, pursuant to which RIBs should ensure acceptance of the UPI Mandate Request received from the Sponsor Bank(s) to authorise blocking of funds equivalent to the revised Bid Amount in the RIB's ASBA Account;
- 25. In case of QIBs and NIBs (not using UPI mechanism), ensure that while Bidding through a Designated Intermediary, the ASBA Form is submitted to a Designated Intermediary in a Bidding Centre and that the SCSB where the ASBA Account, as specified in the ASBA Form, is maintained has named at least one branch at that location for the Designated Intermediary to deposit ASBA Forms (a list of such branches is available on the website of SEBI at http://www.sebi.gov.in);
- 26. The ASBA bidders shall ensure that bids above ₹ 500,000, are uploaded only by the SCSBs;
- 27. Ensure that you have accepted the UPI Mandate Request received from the Sponsor Bank(s) prior to 5:00 p.m. of the Bid/ Offer Closing Date;
- 28. FPIs making MIM Bids using the same PAN, and different beneficiary account numbers, Client IDs and DP IDs, are required to submit a confirmation that their Bids are under the MIM structure and indicate the name of their investment managers in such confirmation which shall be submitted along with each of their Bid cum Application Forms. In the absence of such confirmation from the relevant FPIs, such MIM Bids shall be rejected;
- 29. UPI Bidders shall ensure that details of the Bid are reviewed and verified by opening the attachment in the UPI Mandate Request and then proceed to authorize the UPI Mandate Request using his/her UPI PIN. Upon the authorization of the mandate using his/her UPI PIN, an UPI Bidder may be deemed to have verified the attachment containing the application details of the RIB in the UPI Mandate Request and have agreed to block the entire Bid Amount and authorized the Sponsor Bank(s) to block the Bid Amount mentioned in the Bid Cum Application Form;
- 30. Ensure that while Bidding through a Designated Intermediary, the Bid cum Application Form (other than for Anchor Investors and UPI Bidders bidding using the UPI Mechanism) is submitted to a Designated Intermediary in a Bidding Centre and that the SCSB where the ASBA Account, as specified in the ASBA Form, is maintained has named at least one branch at that location for the Designated Intermediary to deposit ASBA Forms (a list of such branches is available on the website of SEBI at www.sebi.gov.in).
- 31. UPI Bidders using UPI Mechanism through the SCSBs and mobile applications shall ensure that the name of the bank appears in the list of SCSBs which are live on UPI, as displayed on the SEBI website. UPI Bidders shall ensure that the name of the app and the UPI handle which is used for making the application appears in Annexure 'A' to the SEBI circular no. SEBI/HO/CFD/DIL2/COR/P/2019/85 dated July 26, 2019; and

Bids by Eligible NRIs for a Bid Amount of less than ₹ 200,000 would be considered under the Retail Category for the purposes of allocation and Bids for a Bid Amount exceeding ₹ 200,000 would be considered under the Non-Institutional Category for allocation in the Offer.

The Bid cum Application Form is liable to be rejected if the above instructions, as applicable, are not complied with. Application made using incorrect UPI handle or using a bank account of an SCSB or SCSBs which is not mentioned in the Annexure 'A' to the SEBI circular no. SEBI/HO/CFD/DIL2/CIR/P/2019/85 dated July 26, 2019 is liable to be rejected.

Don'ts:

1. Do not Bid for lower than the minimum Bid size;

- 2. Do not Bid/revise Bid Amount to less than the Floor Price or higher than the Cap Price;
- 3. Do not Bid for a Bid Amount exceeding ₹200,000 (for Bids by Retail Individual Bidders) and ₹500,000 for Bids by Eligible Employees Bidding in the Employee Reservation Portion;
- 4. Do not pay the Bid Amount in cheques, demand drafts or by cash, money order, postal order or by stock invest;
- 5. Do not send Bid cum Application Forms by post; instead submit the same to the Designated Intermediary only;
- 6. Do not Bid at Cut-off Price (for Bids by QIBs and Non-Institutional Bidders);
- 7. Do not instruct your respective banks to release the funds blocked in the ASBA Account under the ASBA process;
- 8. Do not submit Bids on plain paper or on incomplete or illegible Bid cum Application Forms or on Bid cum Application Forms in a colour prescribed for another category of a Bidder;
- 9. In case of ASBA Bidders, do not submit more than one ASBA Forms per ASBA Account;
- 10. If you are a UPI Bidders, do not submit more than one ASBA Form for each UPI ID;
- 11. Anchor Investors should not Bid through the ASBA process;
- 12. Do not submit the ASBA Forms to any Designated Intermediary that is not authorised to collect the relevant ASBA Forms or to our Company;
- 13. Do not Bid on a Bid cum Application Form that does not have the stamp of the relevant Designated Intermediary;
- 14. Do not submit the General Index Register (GIR) number instead of the PAN;
- 15. Do not submit incorrect details of the DP ID, Client ID, PAN and UPI ID, if applicable, or provide details for a beneficiary account which is suspended or for which details cannot be verified by the Registrar to the Offer;
- 16. Do not submit a Bid in case you are not eligible to acquire Equity Shares under applicable law or your relevant constitutional documents or otherwise;
- 17. Do not Bid if you are not competent to contract under the Indian Contract Act, 1872 (other than minors having valid depository accounts as per Demographic Details provided by the depository);
- 18. Do not submit a Bid/revise a Bid Amount, with a price less than the Floor Price or higher than the Cap Price;
- 19. Do not submit a Bid using UPI ID, if you are not an UPI Bidder;
- 20. Do not Bid on another ASBA Form or the Anchor Investor Application Form, as the case may be, after you have submitted a Bid to any of the Designated Intermediaries;
- 21. Do not Bid for Equity Shares in excess of what is specified for each category;
- 22. Do not fill up the Bid cum Application Form such that the Equity Shares Bid for, exceeds the Offer size and/or investment limit or maximum number of the Equity Shares that can be held under applicable laws or regulations or maximum amount permissible under applicable laws or regulations, or under the terms of this Red Herring Prospectus;
- 23. Do not withdraw your Bid or lower the size of your Bid (in terms of quantity of the Equity Shares or the Bid Amount) at any stage, if you are a QIB or a Non-Institutional Bidder. Retail Individual Bidders can revise or withdraw their Bids on or before the Bid/Offer Closing Date;
- 24. Do not submit Bids to a Designated Intermediary at a location other than the Bidding Centres;
- 25. If you are an UPI Bidders which is submitting the ASBA Form with any of the Designated Intermediaries and using your UPI ID for the purpose of blocking of funds, do not use any third party bank account or third party linked bank account UPI ID;
- 26. In case of ASBA Bidders (other than 3 in 1 Bids) Syndicate Members shall ensure that they do not upload any bids above ₹ 500,000;
- 27. Do not link the UPI ID with a bank account maintained with a bank that is not UPI 2.0 certified by the NPCI in case of Bids submitted by UPI Bidders;
- 28. Do not submit more than one Bid cum Application Form for each UPI ID in case of UPI Bidders;
- 29. Do not submit a Bid cum Application Form with a third-party UPI ID or using a third party bank account (in case of Bids submitted by UPI Bidders);
- 30. If you are a QIB, do not submit your Bid after 3 p.m. on the QIB Bid / Offer Closing Date;

- 31. UPI Bidders Bidding through the UPI Mechanism using the incorrect UPI handle or using a bank account of an SCSB or bank which is not mentioned in the list provided on the SEBI website is liable to be rejected; and
- 32. Do not Bid if you are an OCB.

The Bid cum Application Form is liable to be rejected if the above instructions, as applicable, are not complied with.

Grounds for Technical Rejection

In addition to the grounds for rejection of Bids on technical grounds as provided in the GID, Bidders were requested to note that Bids could be rejected on the following additional technical grounds:

- 1. Bids submitted without instruction to the SCSBs to block the entire Bid Amount;
- 2. Bids which do not contain details of the Bid Amount and the bank account details in the ASBA Form;
- 3. Bids submitted on a plain paper;
- 4. Bids submitted by UPI Bidders using the UPI Mechanism through an SCSBs and/or using a mobile application or UPI handle, not listed on the website of SEBI;
- 5. Bids under the UPI Mechanism submitted by UPI Bidders using third party bank accounts or using a third party linked bank account UPI ID (subject to availability of information regarding third party account from Sponsor Bank(s));
- 6. ASBA Form submitted to a Designated Intermediary does not bear the stamp of the Designated Intermediary;
- 7. Bids submitted without the signature of the First Bidder or sole Bidder;
- 8. The ASBA Form not being signed by the account holders, if the account holder is different from the Bidder;
- 9. ASBA Form by the UPI Bidders by using third party bank accounts or using third party linked bank account UPI IDs;
- 10. Bids by persons for whom PAN details have not been verified and whose beneficiary accounts are "suspended for credit" in terms of SEBI circular CIR/MRD/DP/ 22 /2010 dated July 29, 2010;
- 11. GIR number furnished instead of PAN;
- 12. Bids by persons who are not eligible to acquire Equity Shares in terms of all applicable laws, rules, regulations, guidelines and approvals;
- 13. Bids accompanied by stock invest, money order, postal order or cash; and
- 14. Bids uploaded by QIBs after 4.00 pm on the QIB Bid/ Offer Closing Date and by Non-Institutional Bidders uploaded after 4.00 p.m. on the Bid/ Offer Closing Date (where the Bid Amount is in excess of Rs. 500,000), and Bids by UPI Bidders uploaded after 5.00 p.m. on the Bid/ Offer Closing Date, unless extended by the Stock Exchanges.

Investors must ensure that their PAN is linked with Aadhaar and are in compliance with the notification issued by Central Board of Direct Taxes (CBDT) on February 13, 2020, and press release dated June 25, 2021.

Further, in case of any pre-Offer or post Offer related issues regarding share certificates/demat credit/refund orders/unblocking etc., investors shall reach out to the Company Secretary and Compliance Officer. For details of our Company Secretary and Compliance Officer, see "General Information" on page 94.

In case of any delay in unblocking of amounts in the ASBA Accounts (including amounts blocked through the UPI Mechanism) exceeding four Working Days from the Bid/Offer Closing Date, the Bidder shall be compensated at a uniform rate of ₹ 100 per day for the entire duration of delay exceeding four Working Days from the Bid/Offer Closing Date by the intermediary responsible for causing such delay in unblocking. The BRLMs shall, in their sole discretion, identify and fix the liability on such intermediary or entity responsible for such delay in unblocking. Further, Investors shall be entitled to compensation in the manner specified in the SEBI circular no. SEBI/HO/CFD/DIL2/CIR/P/2021/2480/1/M dated March 16, 2021 in case of delays in resolving investor grievances in relation to blocking/unblocking of funds. For the avoidance of doubt, the provisions of the SEBI circular no. SEBI/HO/CFD/DIL2/CIR/P/2021/2480/1/M dated March 16, 2021 shall be deemed to be incorporated in the deemed agreement of the Company with the SCSBs to the extent applicable.

For helpline details of the BRLMs pursuant to the SEBI/HO/CFD/DIL2/CIR/P/2021/2480/1/M dated March 16, 2021, please see "*General Information –BRLMs*" on page 94.

Names of entities responsible for finalising the basis of allotment in a fair and proper manner

The authorised employees of the Designated Stock Exchange, along with the BRLMs and the Registrar, shall ensure that the Basis of Allotment is finalised in a fair and proper manner in accordance with the procedure specified in SEBI ICDR Regulations.

Method of allotment as may be prescribed by SEBI from time to time

Our Company will not make any allotment in excess of the Equity Shares through this Red Herring Prospectus and the Prospectus except in case of oversubscription for the purpose of rounding off to make allotment, in consultation with the Designated Stock Exchange. Further, upon oversubscription, an allotment of not more than one per cent of the Offer may be made for the purpose of making allotment in minimum lots.

The allotment of Equity Shares to applicants other than to the Retail Individual Bidders, NIBs and Anchor Investors shall be on a proportionate basis within the respective investor categories and the number of securities allotted shall be rounded off to the nearest integer.

The allotment of Equity Shares to each Retail Individual Bidders shall not be less than the minimum bid lot, subject to the availability of shares in Retail Individual Bidders Portion and the remaining available shares, if any, shall be allotted on a proportionate basis. Further, not less than 15% of the Net Offer shall be available for allocation to Non-Institutional Bidders of which one-third portion shall be available for allocation to Non-Institutional Bidders with a Bid size of more than ₹ 200,000 and up to ₹ 1,000,000 and two-third portion shall be available for allocation to Non-Institutional Bidders with an application size of more than ₹ 1,000,000 in accordance with the SEBI ICDR Regulations. Provided that the unsubscribed portion in either of the aforementioned sub-categories may be allocated to applicants in the other sub-category of Non-Institutional Bidders. Further, the allocation to each Non Institutional Investor shall not be less than Minimum NIB Application Size, subject to availability of Equity Shares in the Non Institutional Portion and the remaining available Equity Shares, if any, shall be allocated on a proportionate basis.

Payment into Escrow Account(s) for Anchor Investors

Our Company, in consultation with the BRLMs, in their absolute discretion, will decide the list of Anchor Investors to whom the CAN will be sent, pursuant to which the details of the Equity Shares allocated to them in their respective names will be notified to such Anchor Investors. For Anchor Investors, the payment instruments for payment into the Escrow Account(s) should be drawn in favour of:

- (a) In case of resident Anchor Investors: "KAYNES TECHNOLOGY INDIA LIMITED-R ANCHOR A/C"
- (b) In case of Non-Resident Anchor Investors: "KAYNES TECHNOLOGY INDIA LIMITED-NR ANCHOR A/C"

Anchor Investors should note that the escrow mechanism is not prescribed by SEBI and has been established as an arrangement between our Company, the Selling Shareholders and the Syndicate, the Escrow Collection Bank and the Registrar to the Offer to facilitate collections of Bid amounts from Anchor Investors.

Pre-Offer Advertisement

Subject to Section 30 of the Companies Act, 2013, our Company shall, after filing this Red Herring Prospectus with the RoC, publish a pre-Offer advertisement, in the form prescribed by the SEBI ICDR Regulations, in: (i) all editions of Financial Express, an English national daily newspaper, (ii) all editions of Jansatta, a Hindi national daily newspaper, and (iii) Mysuru edition of Vijay Karnataka, a Kannada daily newspaper, Kannada being the regional language of Karnataka, where our Registered and Corporate Office is located, each with wide circulation.

In the pre-Offer advertisement, we shall state the Bid/Offer Opening Date and the Bid/ Offer Closing Date. This advertisement, subject to the provisions of Section 30 of the Companies Act, 2013, shall be in the format prescribed in Part A of Schedule X of the SEBI ICDR Regulations.

The above information is given for the benefit of the Bidders/applicants. Our Company, the Selling Shareholders and the members of the Syndicate are not liable for any amendments or modification or changes in applicable laws or regulations, which may occur after the date of this Red Herring Prospectus. Bidders/applicants are advised to make their independent investigations and ensure that the number of Equity Shares Bid for do not exceed the prescribed limits under applicable laws or regulations.

Signing of the Underwriting Agreement and the RoC Filing

- (a) Our Company, the Selling Shareholders and the Underwriters intend to enter into an Underwriting Agreement on or immediately after the finalisation of the Offer Price but prior to the filing of Prospectus.
- (b) After signing the Underwriting Agreement, an updated Red Herring Prospectus will be filed with the RoC in accordance with applicable law, which then would be termed as the 'Prospectus'. The Prospectus will contain details of the Offer Price, the Anchor Investor Offer Price, Offer size, and underwriting arrangements and will be complete in all material respects.

Undertakings by our Company

Our Company undertakes the following:

- adequate arrangements shall be made to collect all Bid cum Application Forms submitted by Bidders and Anchor Investor Application Form from Anchor Investors;
- the complaints received in respect of the Offer shall be attended to by our Company expeditiously and satisfactorily;
- all steps for completion of the necessary formalities for listing and commencement of trading at all the Stock Exchanges where the Equity Shares are proposed to be listed shall be taken within six Working Days of the Bid/Offer Closing Date or such other period as may be prescribed by the SEBI;
- if Allotment is not made within the prescribed time period under applicable law, the entire subscription amount received will be refunded/unblocked within the time prescribed under applicable law. If there is delay beyond the prescribed time, our Company shall pay interest prescribed under the Companies Act, 2013, the SEBI ICDR Regulations and applicable law for the delayed period;
- the funds required for making refunds to unsuccessful Bidders as per the mode(s) disclosed shall be made available to the Registrar to the Offer by our Company;
- where refunds (to the extent applicable) are made through electronic transfer of funds, a suitable communication shall be sent to the applicant within the time prescribed under applicable law, giving details of the bank where refunds shall be credited along with amount and expected date of electronic credit of refund;
- No further issue of the Equity Shares shall be made till the Equity Shares offered through this Red Herring Prospectus are listed or until the Bid monies are unblocked in ASBA Account/refunded on account of non-listing, under-subscription, etc
- Our Company, in consultation with the BRLMs, reserves the right not to proceed with the Fresh Issue, in whole or in part thereof, to the extent of the Offered Shares, after the Bid/ Offer Opening Date but before the Allotment. In such an event, our Company would issue a public notice in the newspapers in which the pre-Offer advertisements were published, within two days of the Bid/ Offer Closing Date or such other time as may be prescribed by SEBI, providing reasons for not proceeding with the Offer and inform the Stock Exchanges promptly on which the Equity Shares are proposed to be listed.
- that if the Offer is withdrawn after the Bid/Offer Closing Date, our Company shall be required to file a fresh offer document with SEBI, in the event a decision is taken to proceed with the Offer subsequently;
- that our Company shall not have recourse to the Net Proceeds until the final approval for listing and trading of the Equity Shares from all the Stock Exchanges where listing is sought has been received;
- If our Company, in consultation with the BRLMs withdraws the Offer after the Bid/ Offer Closing Date and thereafter determines that it will proceed with an issue of the Equity Shares, our Company shall file a fresh draft red herring prospectus with SEBI.
- Promoter's contribution, if any, shall be brought in advance before the Bid/ Offer Opening Date and the balance, if any, shall be brought in on a pro rata basis before calls are made on the Allottees;
- Except for the Equity Shares to be allotted pursuant to the Offer and the Pre-IPO Placement, no further issue of Equity Shares shall be made till the Equity Shares offered through this Red Herring Prospectus are listed or until the Bid monies are unblocked in ASBA Account/refunded on account of non-listing, under-subscription, etc.
- It shall not offer any incentive, whether direct or indirect, in any manner, whether in cash or kind or services or otherwise to the Bidder for making a Bid in the Offer, and shall not make any payment, direct or indirect, in the nature of discounts, commission, allowance or otherwise to any person who makes a Bid in the Offer;

Undertakings by the Selling Shareholders

The Selling Shareholders undertakes in respect of itself as a 'selling shareholder' and its portion of the Equity Shares offered by it in the Offer for Sale that:

- it is the legal and beneficial owner of, and has clear and marketable title to, the Equity Shares which are offered by it pursuant to the Offer for Sale;
- the Offered Shares have been held by it for a period of at least one year prior to the date of filing of the Draft Red Herring Prospectus with SEBI
- the Equity Shares offered for sale by the Selling Shareholder in the Offer are eligible for being offered in the Offer for Sale in terms of Regulation 8 of the SEBI ICDR Regulations;
- it shall not offer any incentive, whether direct or indirect, in any manner, whether in cash or kind or services or otherwise to the Bidder for making a Bid in the Offer, and shall not make any payment, direct or indirect, in the nature of discounts, commission, allowance or otherwise to any person who makes a Bid in the Offer;
- the Equity Shares being offered for sale by the Selling Shareholder pursuant to the Offer are free and clear of any pre-emptive rights, liens, mortgages, charges, pledges or any other encumbrances and shall be in dematerialized form at the time of transfer;
- it shall deposit its Equity Shares offered for sale in the Offer in an escrow demat in accordance with the share escrow agreement to be executed between the parties to such share escrow agreement;
- that it shall provide such reasonable assistance to our Company and the BRLMs in redressal of such investor grievances that pertain to the Equity Shares held by it and being offered pursuant to the Offer;
- it shall provide such reasonable cooperation to our Company in relation to the Equity Shares offered by it in the Offer for Sale for the completion of the necessary formalities for listing and commencement of trading at the Stock Exchanges; and
- it shall not have recourse to the proceeds of the Offer until final approval for trading of the Equity Shares from the Stock Exchanges has been received.

The decisions with respect to the minimum Bid lot, Offer Price, will be taken by our Company in consultation with the BRLMs and Price Band will be decided by our Company and Selling Shareholders in consultation with the BRLMs.

Utilisation of Offer Proceeds

Our Board of Directors certifies and declares that:

- all monies received out of the Fresh Issue shall be credited/transferred to a separate bank account other than the bank account referred to in sub-section (3) of Section 40 of the Companies Act, 2013;
- details of all monies utilised out of the Offer shall be disclosed, and continue to be disclosed till the time any part of the Fresh Issue proceeds remains unutilised, under an appropriate head in the balance sheet of our Company indicating the purpose for which such monies have been utilised; and
- details of all unutilised monies out of the Fresh Issue, if any shall be disclosed under an appropriate separate head in the balance sheet indicating the form in which such unutilised monies have been invested.

The Company and the Selling Shareholders, specifically confirm and declare that all monies received out of the Offer shall be transferred to a separate bank account other than the bank account referred to in sub-section 3 of Section 40 of the Companies Act, 2013.

Impersonation

Attention of the applicants is specifically drawn to the provisions of sub-section (1) of Section 38 of the Companies Act, which is reproduced below:

"Any person who—

(a) makes or abets making of an application in a fictitious name to a company for acquiring, or subscribing for, its securities; or

(b) makes or abets making of multiple applications to a company in different names or in different combinations of his name or surname for acquiring or subscribing for its securities; or

(c) otherwise induces directly or indirectly a company to allot, or register any transfer of, securities to him, or to any other person in a fictitious name

shall be liable for action under Section 447."

The liability prescribed under Section 447 of the Companies Act, for fraud involving an amount of at least $\gtrless 1$ million or 1% of the turnover of the company, whichever is lower, includes imprisonment for a term which shall not be less than six months extending up to 10 years and fine of an amount not less than the amount involved in the fraud, extending up to three times such amount (provided that where the fraud involves public interest, such term shall not be less than three years.) Further, where the fraud involves an amount less than $\gtrless 1$ million or one per cent of the turnover of the company, whichever is lower, and does not involve public interest, any person guilty of such fraud shall be punishable with imprisonment for a term which may extend to five years or with fine which may extend to $\gtrless 5$ million or with both.

RESTRICTIONS ON FOREIGN OWNERSHIP OF INDIAN SECURITIES

Foreign investment in Indian securities is regulated through the Industrial Policy, 1991 of the Government of India and FEMA. While the Industrial Policy, 1991 prescribes the limits and the conditions subject to which foreign investment can be made in different sectors of the Indian economy, FEMA regulates the precise manner in which such investment may be made. Under the Industrial Policy, unless specifically restricted, foreign investment is freely permitted in all sectors of the Indian economy up to any extent and without any prior approvals, but the foreign investor is required to follow certain prescribed procedures for making such investment.

The RBI and the concerned ministries/departments are responsible for granting approval for foreign investment. The Government has from time to time made policy pronouncements on foreign direct investment ("FDI") through press notes and press releases. The DPIIT, issued the Consolidated FDI Policy Circular of 2020 ("FDI Policy"), which, with effect from October 15, 2020, subsumes and supersedes all press notes, press releases, clarifications, circulars issued by the DPIIT, which were in force as on October 15, 2020.

FDI in companies engaged in sectors/ activities which are not listed in the FDI Policy is permitted up to 100% of the paid up share capital of such company under the automatic route, subject to compliance with certain prescribed conditions. The FDI Policy will be valid and remain in force until superseded in totality or in part thereof. Under the FDI Policy, 100% foreign investment is permitted under automatic route in manufacturing sector.

The transfer of shares between an Indian resident and a non-resident does not require the prior approval of the RBI, provided that (i) the activities of the investee company are under the automatic route under the FDI policy and transfer does not attract the provisions of the Takeover Regulations; (ii) the non-resident shareholding is within the sectoral limits under the FDI policy; and (iii) the pricing is in accordance with the guidelines prescribed by the SEBI/RBI.

As per the existing policy of the Government of India, OCBs cannot participate in this Offer.

Further, in accordance with Press Note No. 3 (2020 Series), dated April 17, 2020 issued by the DPIIT and the FEMA Non-Debt Rules, any investment, subscription, purchase or sale of equity instruments by entities of a country which shares land border with India or where the beneficial owner of an investment into India is situated in or is a citizen of any such country, will require prior approval of the Government of India, as prescribed in the FDI Policy and the FEMA Non-Debt Rules. Further, in the event of transfer of ownership of any existing or future foreign direct investment in an entity in India, directly or indirectly, resulting in the beneficial ownership falling within the aforesaid restriction/ purview, such subsequent change in the beneficial ownership will also require approval of the Government of India. Each Bidder should seek independent legal advice about its ability to participate in the Offer. In the event such prior approval of the Government of India is required, and such approval has been obtained, the Bidder shall intimate our Company and the Registrar in writing about such approval along with a copy thereof within the Offer Period.

The Equity Shares have not been and will not be registered under the U.S. Securities Act or any state securities laws in the United States, and, unless so registered, may not be offered or sold within the United States, except pursuant to an exemption from, or in a transaction not subject to, the registration requirements of the U.S. Securities Act and applicable state securities laws in the United States. Accordingly, the Equity Shares are being offered and sold outside the United States in offshore transactions in reliance on Regulation S and applicable laws of the jurisdictions where such offers and sales are made.

SECTION VIII: DESCRIPTION OF EQUITY SHARES AND TERMS OF ARTICLES OF ASSOCIATION

The Companies Act, 2013 Company Limited by Shares

ARTICLES OF ASSOCIATION

OF KAYNES TECHNOLOGY INDIA LIMITED[#]

PART A

Preliminary

The following regulations comprised in these Articles of Association, were adopted pursuant to the special resolution passed at the extra ordinary general meeting of the Company held on 24th March, 2022, in substitution for and to the entire exclusion of, the earlier regulations comprised in the existing Articles of Association of the Company.

Applicability of Table 'F'

Subject to anything to the contrary hereinafter provided, the regulations contained in Table "F" in the First Schedule to the Companies Act, 2013, as amended from time to time, in so far as they are applicable to a public company, will apply to the Company save in so far as they are expressly or by implication excluded by these Articles. In case of any conflict between the provisions herein contained and the regulations contained in Table "F", the provisions herein will prevail.

Until the issuance of the notice for commencement of trading of the Equity Shares of the Company by the BSE Limited and/or the National Stock Exchange of India Limited pursuant to an initial public offering of the Company ("Listing Date"), Part A and Part B of these Articles shall be effective and co-exist with each other. Provided, however, that until the Listing Date, in the event of any conflict or inconsistency between the terms of Part A and Part B of these Articles, the terms of Part B of these Articles shall at all the times prevail.

On the Listing Date in the event of occurrence of an IPO, the Part B of these Articles shall become ineffective automatically and terminate, without any further action by the Company or its Shareholders and cease to have any force and effect and shall be deemed to fall away and the provisions of Part A shall continue to be in force without any further corporate or other action by the Company or its Shareholders.

Definitions And Interpretation

1. In these Articles, the following words and expressions, unless repugnant to the subject, shall mean the following:

"Act" means the Companies Act, 2013 or any statutory modification or re-enactment thereof for the time being in force and the term shall be deemed to refer to the applicable section thereof which is relatable to the relevant Article in which the said term appears in these Articles and any previous company law, so far as may be applicable.

"Annual General Meeting" means the annual general meeting of the Company convened and held in accordance with the Act.

"Articles of Association" or "Articles" mean these Articles of association of the Company, as may be altered from time to time in accordance with the Act.

"Board" or "Board of Directors" means the board of directors of the Company in office at applicable times.

"Company" means "Kaynes Technology India Limited", a company incorporated under the laws of India.

Amended by way of the Special Resolution passed by the Shareholders of KAYNES TECHNOLOGY INDIA LIMITED at the Extra-Ordinary General Meeting held on 24th March, 2022.

Amendment as follows:

Earlier name was " Kaynes Technology India Private Limited"

Amended name " Kaynes Technology India Limited"

"Depository" means a depository, as defined in clause (e) of sub-section (1) of Section 2 of the Depositories Act, 1996 and a company formed and registered under the Companies Act, 2013 and which has been granted a certificate of registration under sub-section (1A) of Section 12 of the Securities and Exchange Board of India Act, 1992.

"Director" shall mean any director of the Company, including alternate directors, Independent Directors and nominee directors appointed in accordance with and the provisions of these Articles.

"Effective Date" shall be such date on which the Equity Shares are listed on the Stock Exchanges, pursuant to the IPO.

"Equity Shares" shall mean the issued, subscribed and fully paid-up equity shares of the Company having the face value set out in the Memorandum;

"Exchange" shall mean BSE Limited and the National Stock Exchange of India Limited.

"Extraordinary General Meeting" means an extraordinary general meeting of the Company convened and held in accordance with the Act;

"General Meeting" means any duly convened meeting of the shareholders of the Company and any adjournments thereof;

"IPO" means the initial public offering of the Equity Shares of the Company;

"Member" means the duly registered holder from time to time, of the shares of the Company and includes the subscribers to the Memorandum of Association and in case of shares held by a Depository, the beneficial owners whose names are recorded as such with the Depository;

"Memorandum" or "Memorandum of Association" means the memorandum of association of the Company, as may be altered from time to time;

"Office" means the registered office, for the time being, of the Company;

"Officer" shall have the meaning assigned thereto by the Act;

"Ordinary Resolution" shall have the meaning assigned thereto by the Act;

"Register of Members" means the register of members to be maintained pursuant to the provisions of the Act and the register of beneficial owners pursuant to Section 11 of the Depositories Act, 1996, in case of shares held in a Depository;

"Rules" means the applicable rules for the time being in force as prescribed under relevant sections of the Act;

"the seal" means the common seal of the Company; and

SEBI LODR means the Securities and Exchange Board of India (Listing Obligations and Disclosure Requirements) Regulations, 2015 as amended from time to time.

"Special Resolution" shall have the meaning assigned thereto by the Act.

2. Unless the context otherwise requires, words or expressions contained in these regulations shall bear the same meaning as in the Act or any statutory modification thereof in force at the date at which these regulations become binding on the company.

Share capital and variation of rights

- 3. The authorized share capital of the Company shall be such amount, divided into such class(es), denomination(s) and number of shares in the Company as stated in Clause V of the Memorandum of Association, with power to increase or reduce such capital from time to time and power to divide the shares in the capital for the time being into other classes and to attach thereto respectively such preferential, convertible, deferred, qualified, or other special rights, privileges, conditions or restrictions and to vary, modify or abrogate the same in such manner as may be determined by or in accordance with the Articles of the Company, subject to the provisions of applicable law for the time being in force.
- 4. The Company may issue the following kinds of shares in accordance with these Articles, the Act and other applicable laws:
 - (a) Equity share capital:
 - (i) with voting rights; and/or
 - (ii) with differential rights as to dividend, voting or otherwise in accordance with the Act; and

- (b) Preference share capital.
- 5. Subject to the provisions of the Act and these Articles, the shares in the capital of the company shall be under the control of the Directors who may issue, allot or otherwise dispose of the same or any of them to such persons, in such proportion and on such terms and conditions and either at a premium or at par (subject to the compliance with the provision of the Act) at a discount and at such time as they may from time to time think fit and with sanction of the company in the general meeting to give to any person or persons the option or right to call for any shares either at par or premium during such time and for such consideration as the Board of Directors thinks fit, and may issue and allot shares in the capital of the company on payment in full or part of any property sold and transferred or for any services rendered to the company in the conduct of its business and any shares which may so be allotted may be issued as fully paid up shares and if so issued, shall be deemed to be fully paid shares. Provided that option or right to call of shares shall not be given to any person or persons without the sanction of the company in the General Meeting.
- 6. The Board of Directors may issue and allot shares of the Company as payment in full or in part, for any property purchased by the Company or in respect of goods sold or transferred or machinery or appliances supplied or for services rendered to the Company in the acquisition and/or in the conduct of its business; and any shares which may be so allotted may be issued as fully paid up shares and if so issued shall be deemed as fully paid up shares.
- 7. Subject to the provisions of the Act, the Company in its General Meetings may, by an Ordinary Resolution, from time to time:
 - (a) consolidate and divide all or any of its share capital into shares of larger amount than its existing shares;
 - (b) convert all or any of its fully paid-up shares into stock, and reconvert that stock into fully paid-up shares of any denomination;
 - (c) sub-divide its existing shares or any of them into shares of smaller amount than is fixed by the memorandum so however, that in the sub- division the proportion between the amount paid and the amount, if any, unpaid on each reduced Share shall be the same as it was in the case of the Share from which the reduced Share is derived; or;
 - (d) cancel any shares which, at the date of the passing of the resolution, have not been taken or agreed to be taken by any person and diminish the amount of Share Capital by the amount of the shares so cancelled. A cancellation of Shares in pursuance of this Article shall not be deemed to be a reduction of Share Capital within the meaning of the Act.
- 8. (i) Every person whose name is entered as a member in the register of members shall be entitled to receive within two months after incorporation, in case of subscribers to the memorandum or after allotment or within one month after the application for the registration of transfer or transmission or within such other period as the conditions of issue shall be provided, -
 - (a) one certificate for all his shares without payment of any charges; or
 - (b) several certificates, each for one or more of his shares, upon payment of twenty rupees for each certificate after the first.
 - (ii) Every certificate shall be under the seal, if any, and shall specify the shares to which it relates and the amount paid-up thereon, shall be signed by two directors or by a director and the company secretary, wherever the company has appointed a company secretary.

Provided that in case the company has a common seal it shall be affixed in the presence of the persons required to sign the certificate.

- (iii) In respect of any share or shares held jointly by several persons, the company shall not be bound to issue more than one certificate, and delivery of a certificate for a share to one of several joint holders shall be sufficient delivery to all such holders.
- 9. Every member shall be entitled, without payment to one or more certificates in marketable lots, for all the shares of each class or denomination registered in his name, or if the directors so approve (upon paying such fee as the Directors so time determine) to several certificates, each for one or more of such shares and the company shall complete and have ready for delivery such certificates within three months from the date of allotment, unless the conditions of issue thereof otherwise provide, or within two months of the receipt of application of registration of transfer, transmission, sub-division, consolidation or renewal of any of its shares as the case may be. Every certificates of shares shall be under the seal or the company and shall specify the number and distinctive numbers of shares in respect of which it is issued and amount paid-up thereon and shall be in such form as the directors may

prescribe and approve, provided that, in respect of a share or shares held jointly by several persons, the company shall not be bound to issue more than one certificate and delivery of a certificate of shares to one or several joint holders shall be a sufficient delivery to all such holder.

10. (i) If any share certificate be worn out, defaced, mutilated or torn or if there be no further space on the back for endorsement of transfer, then upon production and surrender thereof to the company, a new certificate may be issued in lieu thereof, and if any certificate is lost or destroyed then upon proof thereof to the satisfaction of the company and on execution of such indemnity as the company deem adequate, a new certificate in lieu thereof shall be given. Every certificate under this Article shall be issued without payment of fees if the Directors so decide, or on payment of such fees not exceeding the amount payable under applicable law for each certificate as may be fixed by the Board. Provided that no fee shall be charged for issue of new certificates in replacement of those which are old, defaced or worn out or where there is no further space on the back thereof for endorsement of transfer. and no fee shall be charged for registration of transfer, transmission, probate, succession certificate and letters of administration, certificate of death or marriage, power of attorney or similar other document.

Provided that notwithstanding what is stated above, the Directors shall comply with such rules or regulation or requirements of any stock exchange or the rules made under the Act or the rules made under Securities Contracts (Regulation) Act, 1956 or any other act or rules applicable in this behalf.

(ii) The provisions of Articles (2) and (3) shall mutatis mutandis apply to debentures of the company.

- 11. Except as required by law, no person shall be recognised by the company as holding any share upon any trust, and the company shall not be bound by, or be compelled in any way to recognise (even when having notice thereof) any equitable, contingent, future or partial interest in any share, or any interest in any fractional part of a share, or (except only as by these regulations or by law otherwise provided) any other rights in respect of any share except an absolute right to the entirety thereof in the registered holder.
- (i) The company may exercise the powers of paying commissions conferred by sub-section
 (6) of section 40, provided that the rate per cent or the amount of the commission paid or agreed to be paid shall be disclosed in the manner required by that section and rules made thereunder.
 - (ii) The rate or amount of the commission shall not exceed the rate or amount prescribed in rules made under subsection (6) of section 40.
 - (iii) The commission may be satisfied by the payment of cash or the allotment of fully or partly paid shares or partly in the one way and partly in the other.
- 13. (i) If at any time the share capital is divided into different classes of shares, the rights attached to any class (unless otherwise provided by the terms of issue of the shares of that class) may, subject to the provisions of section 48, and whether or not the company is being wound up, be varied with the consent in writing of the holders of three-fourths of the issued shares of that class, or with the sanction of a special resolution passed at a separate meeting of the holders of the shares of that class.
 - (iv) To every such separate meeting, the provisions of these regulations relating to general meetings shall mutatis mutandis apply, but so that the necessary quorum shall be at least two persons holding at least one-third of the issued shares of the class in question.
- 14. The rights conferred upon the holders of the shares of any class issued with preferred or other rights shall not, unless otherwise expressly provided by the terms of issue of the shares of that class, be deemed to be varied by the creation or issue of further shares ranking pari passu therewith.
- 15. Subject to the provisions of section 55, any preference shares may, with the sanction of an ordinary resolution, be issued on the terms that they are to be redeemed on such terms and in such manner as the company before the issue of the shares may, by special resolution, determine.

Further Issue of Shares

- 16. (1) Where at any time the Board or the Company, as the case may be, propose to increase the subscribed capital by the issue of further shares then such shares shall be offered, subject to the provisions of section 62 of the Act, and the rules made thereunder:
 - (A) to the persons who at the date of the offer are holders of the Equity Shares of the Company, in proportion as nearly as circumstances admit, to the paid-up share capital on those shares at the date;

(i) The offer shall be made by notice specifying the number of shares offered and limiting a time not being less than fifteen days or such lesser number of days as may be prescribed and not exceeding thirty days from the date of the offer within which the offer, if not accepted, shall be deemed to have been declined.

Provided that the notice shall be dispatched through registered post or speed post or through electronic mode or courier or any other mode having proof of delivery to all the existing shareholders at least three days before the opening of the issue;

- (ii) The offer aforesaid shall be deemed to include a right exercisable by the person concerned to renounce the shares offered to him or any of them in favour of any other person and the notice referred to in subclause (i) shall contain a statement of this right;
- (iii) After the expiry of the time specified in the notice aforesaid, or on receipt of earlier intimation from the person to whom such notice is given that he declines to accept the shares offered, the Board of Directors may dispose of them in such manner as they think most beneficial to the company
- (B) to employees under any scheme of employees' stock option subject to Special Resolution passed by the Company and subject to the Rules and such other conditions, as may be prescribed under applicable law; or
- (C) to any person(s), if it is authorized by a Special Resolution, whether or not those persons include the persons referred to in clause (A) or clause (B) above either for cash or for a consideration other than cash, if the price of such shares is determined by the valuation report of a registered valuer (if required under law) subject to such conditions as may be prescribed under the Act and the rules made thereunder;
- (2) Nothing in this Article shall apply to the increase of the subscribed capital of a company caused by the exercise of an option as a term attached to the debentures issued or loan raised by the company to convert such debentures or loans into shares in the company: Provided that the terms of issue of such debentures or loan containing such an option have been approved before the issue of such debentures or the raising of loan by a special resolution passed by the company in general meeting.
- (3) Nothing in sub-clause (ii) of Clause (1)(A) shall be deemed:
 - (i) To extend the time within which the offer should be accepted; or
 - (ii) To authorize any person to exercise the right of renunciation for a second time that the person in whose favour the renunciation was first made has declined to take the shares compromised in the renunciation.
- (4) Notwithstanding anything contained in Article 15 (3) hereof, where any debentures have been issued, or loan has been obtained from any government by the Company, and if that government considers it necessary in the public interest so to do, it may, by order, direct that such debentures or loans or any part thereof shall be converted into shares in the Company on such terms and conditions as appear to the Government to be reasonable in the circumstances of the case even if terms of the issue of such debentures or the raising of such loans do not include a term for providing for an option for such conversion:

Provided that where the terms and conditions of such conversion are not acceptable to the Company, it may, within sixty days from the date of communication of such order, appeal to National Company Law Tribunal which shall after hearing the Company and the Government pass such order as it deems fit.

A further issue of shares may be made in any manner whatsoever as the Board may determine including by way of preferential offer or private placement, subject to and in accordance with the Act and the rules made thereunder.

Lien

- 17. (i) The company shall have a first and paramount lien-
 - (a) on all the shares/debentures (other than fully paid-up shares/debentures) registered in the name of each member (whether solely or jointly with others) and upon the proceeds of sale thereof for all moneys (whether presently payable or not) called or payable at a fixed time in respect of such shares/debentures and no equitable interest in any share shall be created except upon the footing and condition that this Article will have full effect and such lien shall extend to all dividends and bonuses from time to time declared in respect of such

shares/debentures. Unless otherwise agreed the registration of a transfer of shares/debentures shall operate as a waiver of the company's lien If any, on such shares/debentures. ; and

(b) on all shares (not being fully paid shares) standing registered in the name of a single person, for all monies presently payable by him or his estate to the company

Provided that the Board of directors may at any time declare any share to be wholly or in part exempt from the provisions of this clause.

(ii) The company's lien, if any, on a share shall extend to all dividends payable and bonuses declared from time to time in respect of such shares.

(iii) The fully paid up shares shall be free from all lien and in the case of partly paid up shares the Company's lien shall be restricted to moneys called or payable at a fixed time in respect of such shares.

18. The company may sell, in such manner as the Board thinks fit, any shares on which the company has a lien:

Provided that no sale shall be made-

- (a) unless a sum in respect of which the lien exists is presently payable; or
- (b) until the expiration of fourteen days after a notice in writing stating and demanding payment of such part of the amount in respect of which the lien exists as is presently payable, has been given to the registered holder for the time being of the share or the person entitled thereto by reason of his death or insolvency.
- 19. (i) To give effect to any such sale, the Board may authorise some person to transfer the shares sold to the purchaser thereof.
 - (ii) The purchaser shall be registered as the holder of the shares comprised in any such transfer.

(iii) The purchaser shall not be bound to see to the application of the purchase money, nor shall his title to the shares be affected by any irregularity or invalidity in the proceedings in reference to the sale.

20. (i) The proceeds of the sale shall be received by the company and applied in payment of such part of the amount in respect of which the lien exists as is presently payable.

(ii) The residue, if any, shall, subject to a like lien for sums not presently payable as existed upon the shares before the sale, be paid to the person entitled to the shares at the date of the sale.

Calls on shares

21. (i) The Board may, from time to time, make calls upon the members in respect of any monies unpaid on their shares (whether on account of the nominal value of the shares or by way of premium) and not by the conditions of allotment thereof made payable at fixed times:

Provided that no call shall exceed one-fourth of the nominal value of the share or be payable at less than one month from the date fixed for the payment of the last preceding call.

(ii) Each member shall, subject to receiving at least fourteen days' notice specifying the time or times and place of payment, pay to the company, at the time or times and place so specified, the amount called on his shares.

- (ii) A call may be revoked or postponed at the discretion of the Board.
- 22. A call shall be deemed to have been made at the time when the resolution of the Board authorizing the call was passed and may be required to be paid by instalments.
- 23. The joint holders of a share shall be jointly and severally liable to pay all calls in respect thereof.
- 24. (i) If a sum called in respect of a share is not paid before or on the day appointed for payment thereof, the person from whom the sum is due shall pay interest thereon from the day appointed for payment thereof to the time of actual payment at ten per cent per annum or at such lower rate, if any, as the Board may determine.

(ii) The Board shall be at liberty to waive payment of any such interest wholly or in part.

25. (i) Any sum which by the terms of issue of a share becomes payable on allotment or at any fixed date, whether on account of the nominal value of the share or by way of premium, shall, for the purposes of these regulations, be deemed to be a call duly made and payable on the date on which by the terms of issue such sum becomes payable.

(ii) In case of non-payment of such sum, all the relevant provisions of these regulations as to payment of interest and expenses, forfeiture or otherwise shall apply as if such sum had become payable by virtue of a call duly made and notified.

- 26. The Board-
 - (a) may, if it thinks fit, receive from any member willing to advance the same, all or any part of the monies uncalled and unpaid upon any shares held by him; and
 - (b) upon all or any of the monies so advanced, may (until the same would, but for such advance, become presently payable) pay interest at such rate not exceeding, unless the company in general meeting shall otherwise direct, twelve per cent per annum, as may be agreed upon between the Board and the member paying the sum in advance and the Directors agree upon provided that money paid in advance of calls shall not confer a right to participate in profits or dividend. The Directors may at any time repay the amount so advanced.

The members shall not be entitled to any voting rights in respect of the moneys so paid by him until the same would but for such payment, become presently payable.

The provisions of these Articles shall mutatis mutandis apply to the calls on debentures of the company.

Transfer of shares

- 27. The Company shall maintain a "Register of Transfers" and shall have recorded therein fairly and distinctly particulars of every transfer or transmission of any share, debenture or other security held in a material form.
- 28. (i) A common form of transfer shall be used.
 - (ii) The instrument of transfer of any share in the company shall be executed by or on behalf of both the transferor and transferee.
 - (iii) The transferor shall be deemed to remain a holder of the share until the name of the transferee is entered in the register of members in respect thereof.
 - (iv) The instrument of transfer shall be in writing and all provisions of the Act and statutory modifications thereof for the time being shall be duly complied with in respect of all transfer of shares and registration thereof.
- 29. The Board may, subject to the right of appeal conferred by section 58 decline to register -
 - (a) the transfer of a share, not being a fully paid share, to a person of whom they do not approve; or
 - (b) any transfer of shares on which the company has a lien.
- 30. The Board may decline to recognise any instrument of transfer unless-
 - (a) the instrument of transfer is in the form as prescribed in rules made under sub-section (1) of section 56;
 - (b) the instrument of transfer is accompanied by the certificate of the shares to which it relates, and such other evidence as the Board may reasonably require to show the right of the transferor to make the transfer; and
 - (c) the instrument of transfer is in respect of only one class of shares.
- 31. On giving not less than seven days' previous notice in accordance with section 91 and rules made thereunder, the registration of transfers may be suspended at such times and for such periods as the Board may from time to time determine:

Provided that such registration shall not be suspended for more than thirty days at any one time or for more than forty-five days in the aggregate in any year.

32. Subject to the provisions of the Act, Securities Contracts (Regulation) Act, 1956 or any law for the time being in force and these Articles, the Board may (at its own absolute and uncontrolled discretion) decline or refuse by giving reasons, whether in pursuance of any power of the Company under these Articles, applicable laws, or otherwise, to register or acknowledge any transfer of, or the transmission by operation of law of the right to, any securities or interest of a Member or in debentures of the Company, after providing sufficient cause, within a period of one month, or such other time period as prescribed under applicable laws for transfer or transmission of securities, from the date on which the instrument of transfer, or the intimation of such transmission, as the case may be, was delivered to the Company, send to the transferee and transferor notice of the refusal, giving reasons for such refusal. Provided that the registration of transfer of any securities shall not be refused on the ground of the transferor being either alone or jointly with any other person or persons, indebted to the Company on any account whatsoever except where the Company has a lien on shares.

Transmission of shares

33. (i) On the death of a member, the survivor or survivors where the member was a joint holder, and his nominee or nominees or legal representatives where he was a sole holder, shall be the only persons recognised by the company as having any title to his interest in the shares

(ii) Nothing in clause (i) shall release the estate of a deceased joint holder from any liability in respect of any share which had been jointly held by him with other persons.

- 34. (i) Any person becoming entitled to a share in consequence of the death or insolvency of a member may, upon such evidence being produced as may from time to time properly be required by the Board and subject as hereinafter provided, elect, either -
 - (a) to be registered himself as holder of the share; or
 - (b) to make such transfer of the share as the deceased or insolvent member could have made.

(ii) The Board shall, in either case, have the same right to decline or suspend registration as it would have had, if the deceased or insolvent member had transferred the share before his death or insolvency.

35. (i) If the person so becoming entitled shall elect to be registered as holder of the share himself, he shall deliver or send to the company a notice in writing signed by him stating that he so elects.

(ii) If the person aforesaid shall elect to transfer the share, he shall testify his election by executing a transfer of the share.

(iii) All the limitations, restrictions and provisions of these regulations relating to the right to transfer and the registration of transfers of shares shall be applicable to any such notice or transfer as aforesaid as if the death or insolvency of the member had not occurred and the notice or transfer were a transfer signed by that member.

36. A person becoming entitled to a share by reason of the death or insolvency of the holder shall be entitled to the same dividends and other advantages to which he would be entitled if he were the registered holder of the share, except that he shall not, before being registered as a member in respect of the share, be entitled in respect of it to exercise any right conferred by membership in relation to meetings of the company:

Provided that the Board may, at any time, give notice requiring any such person to elect either to be registered himself or to transfer the share, and if the notice is not complied with within ninety days, the Board may thereafter withhold payment of all dividends, bonuses or other monies payable in respect of the share, until the requirements of the notice have been complied with.

Forfeiture of shares

- 37. If a member fails to pay any call, or instalment of a call, on the day appointed for payment thereof, the Board may, at any time thereafter during such time as any part of the call or instalment remains unpaid, serve a notice on him requiring payment of so much of the call or instalment as is unpaid, together with any interest which may have accrued.
- 38. The notice aforesaid shall -
 - (a) name a further day (not being earlier than the expiry of fourteen days from the date of service of the notice) on or before which the payment required by the notice is to be made; and
 - (b) state that, in the event of non-payment on or before the day so named, the shares in respect of which the call was made shall be liable to be forfeited.
- 39. If the requirements of any such notice as aforesaid are not complied with, any share in respect of which the notice has been given may, at any time thereafter, before the payment required by the notice has been made, be forfeited by a resolution of the Board to that effect.
- 40. (i) A forfeited share may be sold or otherwise disposed of on such terms and in such manner as the Board thinks fit.

(ii) At any time before a sale or disposal as aforesaid, the Board may cancel the forfeiture on such terms as it thinks fit.

41. (i) A person whose shares have been forfeited shall cease to be a member in respect of the forfeited shares, but shall, notwithstanding the forfeiture, remain liable to pay to the company all monies which, at the date of forfeiture, were presently payable by him to the company in respect of the shares.

(ii) The liability of such person shall cease if and when the company shall have received payment in full of all such monies in respect of the shares.

42. (i) A duly verified declaration in writing that the declarant is a director, the manager or the secretary, of the company, and that a share in the company has been duly forfeited on a date stated in the declaration, shall be conclusive evidence of the facts therein stated as against all persons claiming to be entitled to the share;

(ii) The company may receive the consideration, if any, given for the share on any sale or disposal thereof and may execute a transfer of the share in favour of the person to whom the share is sold or disposed of;

(iii) The transferee shall thereupon be registered as the holder of the share; and

(iv) The transferee shall not be bound to see to the application of the purchase money, if any, nor shall his title to the share be affected by any irregularity or invalidity in the proceedings in reference to the forfeiture, sale or disposal of the share.

43. The provisions of these regulations as to forfeiture shall apply in the case of non payment of any sum which, by the terms of issue of a share, becomes payable at a fixed time, whether on account of the nominal value of the share or by way of premium, as if the same had been payable by virtue of a call duly made and notified.

Alteration of capital

- 44. The company may, from time to time, by ordinary resolution increase the share capital by such sum, to be divided into shares of such amount, as may be specified in the resolution.
- 45. Subject to the provisions of section 61, the company may, by ordinary resolution, -
 - (a) consolidate and divide all or any of its share capital into shares of larger amount than its existing shares;
 - (b) convert all or any of its fully paid-up shares into stock, and reconvert that stock into fully paid-up shares of any denomination;
 - (c) sub-divide its existing shares or any of them into shares of smaller amount than is fixed by the memorandum;
 - (d) cancel any shares which, at the date of the passing of the resolution, have not been taken or agreed to be taken by any person.
- 46. Where shares are converted into stock, -
 - (a) the holders of stock may transfer the same or any part thereof in the same manner as, and subject to the same regulations under which, the shares from which the stock arose might before the conversion have been transferred, or as near thereto as circumstances admit:

Provided that the Board may, from time to time, fix the minimum amount of stock transferable, so, however, that such minimum shall not exceed the nominal amount of the shares from which the stock arose.

- (b) the holders of stock shall, according to the amount of stock held by them, have the same rights, privileges and advantages as regards dividends, voting at meetings of the company, and other matters, as if they held the shares from which the stock arose; but no such privilege or advantage (except participation in the dividends and profits of the company and in the assets on winding up) shall be conferred by an amount of stock which would not, if existing in shares, have conferred that privilege or advantage.
- (c) such of the regulations of the company as are applicable to paid-up shares shall apply to stock and the words "share" and "shareholder" in those regulations shall include "stock" and "stock-holder" respectively.
- 47. The company may, by special resolution, reduce in any manner and with, and subject to, any incident authorised and consent required by law, -
 - (a) its share capital;
 - (b) any capital redemption reserve account; or
 - (c) any share premium account.

Capitalisation of profits

48. (i) The company in general meeting may, upon the recommendation of the Board, resolve -

that it is desirable to capitalise any part of the amount for the time being standing to the credit of any of the company's reserve accounts, or to the credit of the, profit and loss account, or otherwise available for distribution; and

that such sum be accordingly set free for distribution in the manner specified in clause (ii) amongst the members who would have been entitled thereto, if distributed by way of dividend and in the same proportions.

- (ii) The sum aforesaid shall not be paid in cash but shall be applied, subject to the provision contained in clause
 (iii), either in or towards -
 - (A) paying up any amounts for the time being unpaid on any shares held by such members respectively;
 - (B) paying up in full, unissued shares of the company to be allotted and distributed, credited as fully paid-up, to and amongst such members in the proportions aforesaid;
 - (C) partly in the way specified in sub-clause (A) and partly in that specified in sub-clause (B);
 - (D) A securities premium account and a capital redemption reserve account may, for the purposes of this regulation, be applied in the paying up of unissued shares to be issued to members of the company as fully paid bonus shares;
 - (E) The Board shall give effect to the resolution passed by the company in pursuance of this regulation.
- 49. (i) Whenever such a resolution as aforesaid shall have been passed, the Board shall -
 - (a) make all appropriations and applications of the undivided profits resolved to be capitalised thereby, and all allotments and issues of fully paid shares if any; and
 - (b) generally do all acts and things required to give effect thereto.
 - (ii) The Board shall have power -
 - (a) to make such provisions, by the issue of fractional certificates or by payment in cash or otherwise as it thinks fit, for the case of shares becoming distributable in fractions; and
 - (b) to authorise any person to enter, on behalf of all the members entitled thereto, into an agreement with the company providing for the allotment to them respectively, credited as fully paid-up, of any further shares to which they may be entitled upon such capitalisation, or as the case may require, for the payment by the company on their behalf, by the application thereto of their respective proportions of profits resolved to be capitalised, of the amount or any part of the amounts remaining unpaid on their existing shares;
 - (iii) Any agreement made under such authority shall be effective and binding on such members.

Buy-back of shares

50. Notwithstanding anything contained in these articles but subject to the provisions of sections 68 to 70 and any other applicable provision of the Act or any other law for the time being in force, the company may purchase its own shares or other specified securities and the Board of Directors may, when and if thought fit, buy back such of the Company's own shares or securities as it may think necessary, subject to such limits, upon such terms and conditions and subject to such approvals as required under the Act, SEBI Regulations or any other competent authority, as may be permitted by law.

General meetings

- 51. All general meetings other than annual general meeting shall be called extraordinary general meeting.
- 52. (i) The Board may, whenever it thinks fit, call an extraordinary general meeting.
 - (ii) If at any time directors capable of acting who are sufficient in number to form a quorum are not within India, any director or any two members of the company may call an extraordinary general meeting in the same manner, as nearly as possible, as that in which such a meeting may be called by the Board.

Proceedings at general meetings

- 53. (i) No business shall be transacted at any general meeting unless a quorum of members is present at the time when the meeting proceeds to business.
 - (ii) Save as otherwise provided herein, the quorum for the general meetings shall be as provided in section 103.

- 54. The chairperson, if any, of the Board shall preside as Chairperson at every general meeting of the company.
- 55. If there is no such Chairperson, or if he is not present within fifteen minutes after the time appointed for holding the meeting, or is unwilling to act as chairperson of the meeting, the directors present shall elect one of their members to be Chairperson of the meeting.
- 56. If at any meeting no director is willing to act as Chairperson or if no director is present within fifteen minutes after the time appointed for holding the meeting, the members present shall choose one of their members to be Chairperson of the meeting.
- 57. On any business at any general meeting, in case of an equality of votes, whether on a show of hands or electronically or on a poll, the Chairperson shall have second or casting vote.

Adjournment of meeting

58. (i) The Chairperson may, with the consent of any meeting at which a quorum is present, and shall, if so directed by the meeting, adjourn the meeting from time to time and from place to place.

(ii) No business shall be transacted at any adjourned meeting other than the business left unfinished at the meeting from which the adjournment took place.

(iii) When a meeting is adjourned for thirty days or more, notice of the adjourned meeting shall be given as in the case of an original meeting.

(iv) Save as aforesaid, and as provided in section 103 of the Act, it shall not be necessary to give any notice of an adjournment or of the business to be transacted at an adjourned meeting.

Voting rights

- 59. Subject to any rights or restrictions for the time being attached to any class or classes of shares, -
 - (a) on a show of hands, every member present in person shall have one vote; and
 - (b) on a poll, the voting rights of members shall be in proportion to his share in the paid-up equity share capital of the company.
- 60. A member may exercise his vote at a meeting by electronic means in accordance with section 108 and shall vote only once.
- 61. (i) In the case of joint holders, the vote of the senior who tenders a vote, whether in person or by proxy, shall be accepted to the exclusion of the votes of the other joint holders.

(ii) For this purpose, seniority shall be determined by the order in which the names stand in the register of members.

- 62. A member of unsound mind, or in respect of whom an order has been made by any court having jurisdiction in lunacy, may vote, whether on a show of hands or on a poll, by his committee or other legal guardian, and any such committee or guardian may, on a poll, vote by proxy.
- 63. Any business other than that upon which a poll has been demanded may be proceeded with, pending the taking of the poll.
- 64. No member shall be entitled to vote at any general meeting unless all calls or other sums presently payable by him in

respect of shares in the company have been paid.

65. (i) No objection shall be raised to the qualification of any voter except at the meeting or adjourned meeting at which the vote objected to is given or tendered, and every vote not disallowed at such meeting shall be valid for all purposes.

(ii) Any such objection made in due time shall be referred to the Chairperson of the meeting, whose decision shall be final and conclusive.

Proxy

- 66. The instrument appointing a proxy and the power-of-attorney or other authority, if any, under which it is signed or a notarised copy of that power or authority, shall be deposited at the registered office of the company not less than 48 hours before the time for holding the meeting or adjourned meeting at which the person named in the instrument proposes to vote, or, in the case of a poll, not less than 24 hours before the time appointed for the taking of the poll; and in default the instrument of proxy shall not be treated as valid.
- 67. An instrument appointing a proxy shall be in the form as prescribed in the rules made under section 105.

68. A vote given in accordance with the terms of an instrument of proxy shall be valid, notwithstanding the previous death or insanity of the principal or the revocation of the proxy or of the authority under which the proxy was executed, or the transfer of the shares in respect of which the proxy is given:

Provided that no intimation in writing of such death, insanity, revocation or transfer shall have been received by the company at its office before the commencement of the meeting or adjourned meeting at which the proxy is used.

Board of Directors

69. Unless otherwise determined by General Meeting, the number of Directors shall not be less than three (3) and not more than fifteen (15), and at least one (1) Director shall be resident of India in the previous year.

Provided that the Company may appoint more than fifteen (15) Directors after passing a Special Resolution.

70. The number of the directors and the names of the first directors shall be determined in writing by the subscribers of the memorandum or a majority of them.

The following shall be first Directors of the Company:

- 1. Mr. Ramesh Kunhikannan
- 2. Mrs. Savitha Ramesh
- 71. (i) The remuneration of the directors shall, in so far as it consists of a monthly payment, be deemed to accrue from day-to-day.

(ii) In addition to the remuneration payable to them in pursuance of the Act, the directors may be paid all travelling, hotel and other expenses properly incurred by them -

- (a) in attending and returning from meetings of the Board of Directors or any committee thereof or general meetings of the company; or
- (b) in connection with the business of the company.
- 72. The Board may pay all expenses incurred in getting up and registering the company.
- 73. The company may exercise the powers conferred on it by section 88 with regard to the keeping of a foreign register; and the Board may (subject to the provisions of that section) make and vary such regulations as it may thinks fit respecting the keeping of any such register.
- 74. All cheques, promissory notes, drafts, hundis, bills of exchange and other negotiable instruments, and all receipts for monies paid to the company, shall be signed, drawn, accepted, endorsed, or otherwise executed, as the case may be, by such person and in such manner as the Board shall from time to time by resolution determine.
- 75. Every director present at any meeting of the Board or of a committee thereof shall sign his name in a book to be kept for that purpose.
- 76. (i) Subject to the provisions of section 149, the Board shall have power at any time, and from time to time, to appoint a person as an additional director, provided the number of the directors and additional directors together shall not at any time exceed the maximum strength fixed for the Board by the articles.

(ii) Such person shall hold office only up to the date of the next annual general meeting of the company but shall be eligible for appointment by the company as a director at that meeting subject to the provisions of the Act.

POWERS OF BOARD

- 77. The management of the business of the Company shall be vested in the Board and the Board may exercise all such powers, and do all such acts and things, as the Company is by the memorandum of association or otherwise authorized to exercise and do, and, not hereby or by the statue or otherwise directed or required to be exercised or done by the Company in general meeting but subject nevertheless to the provisions of the Act and other laws and of the memorandum of association and these Articles and to any regulations, not being inconsistent with the memorandum of association and these Articles or the Act, from time to time made by the Company in general meeting provided that no such regulation shall invalidate any prior act of the Board which would have been valid if such regulation had not been made.
- 78. The Board may, from time to time and at its discretion, subject to the provisions of Sections 73, 179, 180, and 185 of

the Act, raise or borrow and secure the payment of any sum or sums of money for the purpose of the Company Any such money be raised or the payment or repayment thereof may be secured in such manner and upon such terms and conditions in all respect as the Board may think fit by promissory notes or by opening loan or current accounts or by receiving deposits and advances at interest with or without security or otherwise and in particular by the issue of bonds, perpetual or redeemable debentures of the Company charged upon all or any part of the property of the Company (both present and future) including its uncalled capital for the time being or by mortgaging or charging or pledging any lands, buildings, machinery, plant, goods or other property and securities of the Company or by other means as the Board deems expedient. The Board of Directors shall not except with the consent of the Company by way of a special resolution, borrow moneys where the moneys to be borrowed together with the moneys already borrowed by the Company (apart from temporary loans obtained from the Company's bankers in the ordinary course of business) exceeds the aggregate of paid up capital of the Company, its free reserves and securities premium.

79. Subject to the Act and these Articles, The Board may raise or secure the payment of such sum or sums in such manner and upon such terms and conditions in all respects as it thinks fit, and in particular by the issue of bonds, perpetual or redeemable debentures or debenture-stock, or any mortgage, or other tangible security on the under- taking of the whole or any part of the Company (both present and future) but shall not create a charge on its capital for the time being or issue debentures with the right to conversion into or allotment of shares without the sanction of the Company by a special resolution in the General Meeting.

Proceedings of the Board

80. (i) The Board of Directors may meet for the conduct of business, adjourn and otherwise regulate its meetings, as it thinks fit.

(ii) A director may, and the manager or secretary on the requisition of a director shall, at any time, summon a meeting of the Board.

81. (i) Save as otherwise expressly provided in the Act, questions arising at any meeting of the Board shall be decided by a majority of votes.

(ii) In case of an equality of votes, the Chairperson of the Board, if any, shall have a second or casting vote.

- 82. The continuing directors may act notwithstanding any vacancy in the Board; but, if and so long as their number is reduced below the quorum fixed by the Act for a meeting of the Board, the continuing directors or director may act for the purpose of increasing the number of directors to that fixed for the quorum, or of summoning a general meeting of the company, but for no other purpose.
- 83. (i) The Board may elect a Chairperson of its meetings and determine the period for which he is to hold office.

(ii) If no such Chairperson is elected, or if at any meeting the Chairperson is not present within five minutes after the time appointed for holding the meeting, the directors present may choose one of their number to be Chairperson of the meeting.

- (i) The Board may, subject to the provisions of the Act, delegate any of its powers to committees consisting of such member or members of its body as it thinks fit.
 (ii) Any committee so formed shall, in the exercise of the powers so delegated, conform to any regulations that may be imposed on it by the Board.
- 85. (i) A committee may elect a Chairperson of its meetings.

(ii) If no such Chairperson is elected, or if at any meeting the Chairperson is not present within five minutes after the time appointed for holding the meeting, the members present may choose one of their members to be Chairperson of the meeting.

86. (i) A committee may meet and adjourn as it thinks fit.

(ii) Questions arising at any meeting of a committee shall be determined by a majority of votes of the members present, and in case of an equality of votes, the Chairperson shall have a second or casting vote.

- 87. All acts done in any meeting of the Board or of a committee thereof or by any person acting as a director, shall, notwithstanding that it may be afterwards discovered that there was some defect in the appointment of any one or more of such directors or of any person acting as aforesaid, or that they or any of them were disqualified, be as valid as if every such director or such person had been duly appointed and was qualified to be a director.
- 88. Save as otherwise expressly provided in the Act, a resolution in writing, signed by all the members of the Board or of

a committee thereof, for the time being entitled to receive notice of a meeting of the Board or committee, shall be valid and effective as if it had been passed at a meeting of the Board or committee, duly convened and held.

Chief Executive Officer, Manager, Company Secretary or Chief Financial Officer

- 89. Subject to the provisions of the Act, -
 - A chief executive officer, manager, company secretary or chief financial officer may be appointed by the Board for such term, at such remuneration and upon such conditions as it may thinks fit; and any chief executive officer, manager, company secretary or chief financial officer so appointed may be removed by means of a resolution of the Board;
 - (ii) A director may be appointed as chief executive officer, manager, company secretary or chief financial officer.
- 90. A provision of the Act or these regulations requiring or authorising a thing to be done by or to a director and chief executive officer, manager, company secretary or chief financial officer shall not be satisfied by its being done by or to the same person acting both as director and as, or in place of, chief executive officer, manager, company secretary or chief financial officer.

The Seal

- 91. (i) The Board shall provide for the safe custody of the seal.
 - (ii) The seal of the company shall not be affixed to any instrument except by the authority of a resolution of the Board or of a committee of the Board authorised by it in that behalf, and except in the presence of at least two directors and of the secretary or such other person as the Board may appoint for the purpose; and those two directors and the secretary or other person aforesaid shall sign every instrument to which the seal of the company is so affixed in their presence.

Dividends and Reserve

- 92. The company in general meeting may declare dividends, but no dividend shall exceed the amount recommended by the Board.
- 93. Subject to the provisions of section 123, the Board may from time to time pay to the members such interim dividends as appear to it to be justified by the profits of the company.
- 94. (i) The Board may, before recommending any dividend, set aside out of the profits of the company such sums as it thinks fit as a reserve or reserves which shall, at the discretion of the Board, be applicable for any purpose to which the profits of the company may be properly applied, including provision for meeting contingencies or for equalizing dividends; and pending such application, may, at the like discretion, either be employed in the business of the company or be invested in such investments (other than shares of the company) as the Board may, from time to time, thinks fit.

The Board may also carry forward any profits which it may consider necessary not to divide, without setting them aside as a reserve.

95. (i) Subject to the rights of persons, if any, entitled to shares with special rights as to dividends, all dividends shall be declared and paid according to the amounts paid or credited as paid on the shares in respect whereof the dividend is paid, but if and so long as nothing is paid upon any of the shares in the company, dividends may be declared and paid according to the shares.

(ii) No amount paid or credited as paid on a share in advance of calls shall be treated for the purposes of this regulation as paid on the share.

(iii)All dividends shall be apportioned and paid proportionately to the amounts paid or credited as paid on the shares during any portion or portions of the period in respect of which the dividend is paid; but if any share is issued on terms providing that it shall rank for dividend as from a particular date such share shall rank for dividend accordingly.

- 96. The Board may deduct from any dividend payable to any member all sums of money, if any, presently payable by him to the company on account of calls or otherwise in relation to the shares of the company.
- 97. (i) Any dividend, interest or other monies payable in cash in respect of shares may be paid by cheque or warrant sent through the post directed to the registered address of the holder or, in the case of joint holders, to the registered address of that one of the joint holders who is first named on the register of members, or to such person and to such address as the holder or joint holders may in writing direct.

(ii) Every such cheque or warrant shall be made payable to the order of the person to whom it is sent.

98. Any one of two or more joint holders of a share may give effective receipts for any dividends, bonuses or other monies

payable in respect of such share.

- 99. Notice of any dividend that may have been declared shall be given to the persons entitled to share therein in the manner mentioned in the Act.
- 100. No dividend shall bear interest against the company.
- (i) Where the Company has declared a dividend but which has not been paid or claimed within thirty (30) days from the date of declaration, the Company shall within seven (7) days from the date of expiry of the said period of thirty (30) days, transfer the total amount of dividend which remains unpaid or unclaimed within the said period of thirty (30) days, to a special account to be opened by the Company in that behalf in any scheduled bank to be called "Unpaid Dividend Account of Kaynes Technology India Limited".

Any money transferred to the unpaid dividend account of the Company which remains unpaid or unclaimed for a period of seven (7) years from the date of such transfer, shall be transferred by the Company to the fund known as Investor Education and Protection Fund established under the Act. Provided that any claimant of Shares so transferred shall be entitled to claim the transfer of Shares from Investor Education and Protection Fund in accordance with such procedure and on submission of such documents as may be prescribed.

No unclaimed or unpaid dividend shall be forfeited by the Board before the claim becomes barred by law and such forfeiture, if effected, shall be annulled in appropriate cases.

All other provisions under the Act will be complied with in relation to the unpaid or unclaimed dividend.

Term of Issue Of Debenture

102. Any debentures, debenture-stock or other securities may be issued at a discount, premium or otherwise and may be issued on condition that they shall be convertible into shares of any denomination and with any privileges and conditions as to redemption, surrender, drawing, allotment of shares, attending (but not voting) at the General Meeting, appointment of Directors and otherwise Debentures with the right to conversion into or allotment of shares shall be issued only with the consent of the company in the General Meeting by a Special Resolution.

Management

- 103. The Business of the Company shall be carried on by the Board of Directors through a Managing Director, and / or in such manner as they shall think fit, subject to the control and superintendence of the Board of Directors at all times.
- 104. Subject to the provisions of Sections 196, 197, and 203 and Schedule V of the Act, the Board may, from time to time, appoint one or more Directors to be Managing Director or Managing Directors of the Company and may, from time to time (subject to the provisions of any contract between him or them and the Company), remove or dismiss him or them from office and appoint another or others in his place or their places. The Managing Director shall exercise such powers as may be delegated to him by the Board subject to its overall control and supervision. The Managing Director shall report all material actions undertaken, or proposed to be undertaken, by him in the exercise of powers delegated to him to the Board of Directors at their meetings.
- 105. Subject to the provisions of the Act,—

(i) A chief executive officer, manager, Company secretary or chief financial officer may be appointed by the Board for such term, at such remuneration and upon such conditions as the Board may think fit; and any chief executive officer, manager, company secretary or chief financial officer so appointed may be removed by means of a resolution of the Board;

(ii) A director may be appointed as chief executive officer, manager, company secretary or chief financial officer.

106. Subject to the provisions of the Act, in particular to the prohibitions and restrictions contained in the Act thereof, the Board may, from time to time, entrust to and confer upon a Managing Director or other senior management personnel, for the time being such of the powers exercisable under these presents by the Board as it may think fit, and may confer such powers for such time, and to be exercised for such objects and purposes, and upon such terms and conditions and with such restrictions as it thinks fit, and the Board may confer such powers, either collaterally with, or to the exclusion of, and in substitution for any of the powers of the Board in that behalf and may, from time to time, revoke, withdraw, alter or vary all or any of such powers.

107. A provision of the Act or these Articles requiring or authorising a thing to be done by or to a director and chief executive officer, manager, company secretary or chief financial officer shall not be satisfied by its being done by or to the same person acting both as director and as, or in place of, chief executive officer, manager, company secretary or chief financial officer.

Accounts

108. (i) The Board shall from time to time determine whether and to what extent and at what times and places and under what conditions or regulations, the accounts and books of the company, or any of them, shall be open to the inspection of members not being directors.

No member (not being a director) shall have any right of inspecting any account or book or document of the company except as conferred by law or authorised by the Board or by the company in general meeting.

Winding up

109. Subject to the provisions of Chapter XX of the Act and rules made thereunder -

If the company shall be wound up, the liquidator may, with the sanction of a special resolution of the company and any other sanction required by the Act, divide amongst the members, in specie or kind, the whole or any part of the assets of the company, whether they shall consist of property of the same kind or not.

For the purpose aforesaid, the liquidator may set such value as he deems fair upon any property to be divided as aforesaid and may determine how such division shall be carried out as between the members or different classes of members.

The liquidator may, with the like sanction, vest the whole or any part of such assets in trustees upon such trusts for the benefit of the contributories if he considers necessary, but so that no member shall be compelled to accept any shares or other securities whereon there is any liability.

Indemnity

110. Every officer of the company shall be indemnified out of the assets of the company against any liability incurred by him in defending any proceedings, whether civil or criminal, in which judgment is given in his favour or in which he is acquitted or in which relief is granted to him by the court or the Tribunal.

Dematerialization of Securities

- 111. The Company shall recognize interest in dematerialized securities under the Depositories Act, 1996. Subject to the provisions of the Act, either the Company or the investor may exercise an option to issue (in case of the Company only), deal in, hold the securities (including shares) with a Depository in electronic form and the certificates in respect thereof shall be dematerialized, in which event, the rights and obligations of the Depositories Act, 1996 as amended from time to time or any statutory modification(s) thereto or re-enactment thereof, the Securities and Exchange Board of India (Depositories and Participants) Regulations, 2018 and other Applicable Law.
- 112. Dematerialization/Re-materialization of securities

Notwithstanding anything to the contrary or inconsistent contained in these Articles, the Company shall be entitled to dematerialize its existing securities, re materialize its securities held in Depositories and/or offer its fresh securities in the dematerialized form pursuant to the Depositories Act, 1996 and the rules framed thereunder, if any.

113. Option to receive security certificate or hold securities with the Depository

Every person subscribing to or holding securities of the Company shall have the option to receive the security certificate or hold securities with a Depository. Where a person opts tohold a security with the Depository, the Company shall intimate such Depository of the details of allotment of the security and on receipt of such information, the Depository shall enter in its Record, the name of the allottees as the beneficial owner of that Security.

114. <u>Securities in electronic form</u>

All securities held by a Depository shall be dematerialized and held in electronic form. No certificate shall be issued for the securities held by the Depository.

115. <u>Beneficial owner deemed as absolute owner</u>

Except as ordered by a court of competent jurisdiction or by applicable law required and subject to the provisions of the Act, the Company shall be entitled to treat the person whose name appears on the applicable register as the holder of any security or whose name appears as the beneficial owner of any security in the records of the Depository as the absolute owner thereof and accordingly shall not be bound to recognize any benami trust or equity, equitable contingent, future, partial interest, other claim to or interest in respect of such securities or (except only as by these Articles otherwise expressly provided) any right in respect of a security other than an absolute right thereto in accordance with these Articles, on the part of any other person whether or not it has expressed or implied notice thereof but the Board shall at their sole discretion register any security in the joint names of any two or more persons or the survivor or survivors of them.

116. Register and index of beneficial owners

The Company shall cause to be kept a register and index of members with details of securities held in materialized and dematerialized forms in any media as may be permitted by law including any form of electronic media. The register and index of beneficial owners maintained by a Depository under the Depositories Act, 1996 shall be deemed to be a register and index of members for the purposes of this Act. The Company shall have the power to keep in any state or country outside India, a Register of Members, resident in that state or country.

Secrecy

117. Every director, manager, auditor, treasurer, trustee, member of a committee, officer, servant, agent, accountant or other person employed in the business of the Company shall, if so required by the Directors, before entering upon his duties, sign a declaration pledging himself to observe strict secrecy respecting all transactions and affairs of the Company with the customers and the state of the accounts with the individuals and in matters relating thereto, and shall, by such declaration, pledge himself not to reveal any of the matters which may come to his knowledge in the discharge of his duties except when required so to do by the Directors or by Law or by the person to whom such matters relate and except so far as may be necessary in order to comply with any of the provisions contained in these Articles or the Memorandum of Association of the Company and the provisions of the Act.

Subject to the provisions of the Act, no member shall be entitled to visit or inspect any works of the Company, without the permission of the Directors, or to require inspection of any books of accounts or documents of the Company or discovery of or any information respecting any details of the Company's trading or business or any matter which is or may be in the nature of a trade secret, mystery of trade, secret or patented process or any other matter, which may relate to the conduct of the business of the Company and, which in the opinion of the Directors, it would be inexpedient in the interests of the Company to disclose.

General Power

118. Wherever in the Act, it has been provided that the Company shall have any right, privilege or authority or that the Company could carry out any transaction only if the Company is so authorized by its articles, then and in that case this Article authorizes and empowers the Company to have such rights, privileges or authorities and to carry such transactions as have been permitted by the Act, without there being any specific Article in that behalf herein provided.

At any point of time from the date of adoption of these Articles, if the Articles are or become contrary to the provisions of the SEBI Listing Regulations, the provisions of the SEBI Listing Regulations shall prevail over the Articles to such extent and the Company shall discharge all its obligations as prescribed under the SEBI Listing Regulations, from time to time.

PART B#

The provisions of this Part B, shall automatically become ineffective on the Listing Date/ in the event of occurrence of an IPO.

PRELIMINARY

1. The Regulations contained in Table "F" in Schedule I to the Companies Act, 2013 so far as they apply to public limited companies shall apply to this Company and shall be deemed to be incorporated into these Articles, except in so far as the same are inconsistent with or modified by these Articles.

2. These Articles have been adopted at the extra-ordinary general meeting of the Shareholders held on March 24, 2022 in substitution for and to the entire exclusion of the earlier articles of association of the Company.

DEFINITIONS AND INTERPRETATION

3. Definitions & Interpretations: In these Articles, (i) capitalised terms defined by inclusion in quotations and/ or parenthesis have the meanings so ascribed; and (ii) the following terms shall have the meanings assigned to them herein below unless the context requires otherwise.

"The Act" means (i) the Companies Act, 2013, to the extent the same is in force; and (ii) the Companies Act, 1956, to the extent the same is in force,

"Affiliate" in the case of (i) any subject Person other than a natural Person, any other Person that, either directly or indirectly through one or more intermediate Persons and whether alone or in combination with one or more other Persons, Controls, is Controlled by or is under common Control with the subject Person, and (ii) in the case of any subject Person that is a natural Person, any other Person who is the father, mother, son, daughter or spouse of such subject Person; or any Person that is Controlled by such natural Person or its Affiliates.;

"Agreement" means Share Subscription Cum Shareholders Agreement entered on 18th day of June 2020 between the Promoter, Other Shareholder, Company and the Investor.

[#]The provisions of this Part B, shall automatically become ineffective on the Listing Date/ in the event of occurrence of an IPO. Further, all rights granted to the Investors under the provisions of this Part B of the Articles of Association shall be subject to the terms (including all waivers and consents) of the amendment agreements dated March 22, 2022 to the respective shareholders' agreements.

Addendum & Amendment Agreement means Addendum and First Amendment to The Share Subscription Agreement Cum Shareholders Agreement entered on 11th day of November, 2020 between the Promoter, Other Shareholder, Company and the Investor.

"Applicable Law" means with respect to each Party, such applicable national, provincial, local or other law, regulations, rules, administrative orders, ordinance, notification, direction, directive, guideline, constitution, decree, principles of common law, binding governmental policies, statute, bye-law, treaty, judgment or pronouncements having the effect of law by state, municipality, court, tribunal, agency, government, ministry, department, commission, board, bureau, or instrumentality thereof, or of any other Governmental Authority as currently interpreted and administered, applicable to such Party;

"Articles" mean the Articles of Association of the Company;

"Board" means the duly constituted board of directors of the Company re-constituted from time to time including committees thereof;

"Business Day" means a day other than Saturday and Sunday on which banks are open for normal banking business in Oman and Mysore, India;

"CCPS" means compulsorily convertible cumulative participating preference shares having the terms and conditions as set out in Article 86;

"CCPS Series A" means compulsorily convertible cumulative participating preference shares Series A having the terms and conditions as set out in Article 86 A;

"Closing" means subscription of the Investor Securities by the Investor in accordance with the terms and conditions of this Agreement;

"Company" means **KAYNES TECHNOLOGY INDIA LIMITED**, a company incorporated under the Companies Act, 1956, validly existing under the Companies Act, 2013 and having registered office at 23-25, Belagola, Food Industrial Estate Metagalli P O, Mysore – 570016, Karnataka, India (hereinafter referred to as "**Company**", which expression shall, unless it be repugnant to the context or meaning thereof, be deemed to mean and include its successors and permitted assigns);

"Controlling", Controlled by" or "Control", with respect to any Person, means (i) the ownership of more than 50% (*fifty percent*) of the equity shares or other voting securities of such Person; or (ii) possession of the power to direct the management and policies of such Person; or (iii) the power to nominate for appointment the majority of the directors, managers, partners or other individuals exercising similar authority with respect to such Person by virtue of ownership of voting securities or management or contract or in any other manner;

"Debenture Holders" shall mean initially the person and / or persons who are the subscribers to the Debentures, and their successors and assigns from time to time, each of whom fulfil the following requirements:

- (i) Persons who are registered as the Beneficial Owners in the Register of Beneficial Owners; or
- (ii) Persons who are registered as debenture holders in the Register of Debenture Holders;

(and shall include registered transferees of the Debentures from time to time with the Company and the Depository) and in the event of any inconsistency between sub paragraph (i) and (ii) above, sub paragraph (i) shall prevail;

"Deed of Adherence" means the deed of adherence incorporating the applicable principles set out in Schedule 3;

"Encumbrance" means (i) any mortgage, charge (whether fixed or floating), pledge, lien, hypothecation, assignment, deed of trust, title retention, security interest or other encumbrance of any kind securing, or conferring any priority of payment in respect of, any obligation of any Person, including any right granted by a transaction which, in legal terms, is not the granting of security but which has an economic or financial effect similar to the granting of security under Applicable Law, (ii) any proxy, power of attorney, voting trust agreement, interest, option, right of first offer, refusal or transfer restriction in favour of any Person; and (iii) any adverse claim as to title, possession or use;

"Equity Securities" means, membership interests, registered capital or other ownership interests in the Company or any options, warrants, CCPS, CCPS Series A, convertible debentures or any other quasi equity instruments or other securities that are directly or indirectly convertible into, or exercisable or exchangeable for Equity Shares (whether or not such securities are then currently convertible, exercisable or exchangeable) or Equity Shares;

"Equity Shares" means equity shares of the Company having a face value of INR 10 (Indian Rupees Ten) each;

"Exit Event" means any of the occurrence of any of the following events:

- Third party sale of all of the Equity Securities held by the Promoter, leading to the Promoter ceasing to be a Shareholder; or
- Capital Expansion of the Company wherein atleast a portion of the proposed capital increase in the Company is to be utilized towards providing an exit to the Promoter; or
- An initial public offer ("IPO"), whether by way of fresh issue of Equity Shares or an offer for sale, on a recognised stock exchange; or
- Such other modes that provides an exit to the Promoter.

"**Future Fund Raise**" shall mean the immediate additional investment equivalent to or above INR 50,00,000 (Indian Rupees Fifty Crores) to subscribe Equity Securities and/or purchase of Equity Securities of the Company by a third party financial or strategic investor;

"Fully Diluted Basis" means with respect to any calculation of the number of shares of the Company, assuming all Equity Securities (whether or not by their term then currently convertible, exercisable or exchangeable) outstanding on the date of calculation have been exercised or exchanged for or converted into Equity Shares;

"Governmental Authority" means any governmental or statutory authority, government department, agency, commission, board, tribunal or court or other entity authorised to make laws, rules or regulations or pass directions having jurisdiction or any state or other subdivision thereof or any municipality, district or other subdivision thereof having jurisdiction over any Party hereto, and includes any authority which has, jurisdiction in relation to the Business or any activities of the Company;

"Investor" means Mrs. Freny Firoze Irani (hereinafter referred to as the "Investor", which expression shall, unless it be repugnant to the context or meaning thereof, be deemed to mean and include her heirs, executors, administrators, successors and permitted assigns

"**Investor Securities**" means the Equity Shares, the CCPS, the CCPS Series A and such other Equity Securities of the Company as held by the Investor from time to time;

"Other Shareholder Mrs. Savitha Ramesh, (hereinafter referred to as the "Other Shareholder", which expression shall, unless it be repugnant to the context or meaning thereof, be deemed to mean and include her heirs, executors, administrators, successors and permitted assigns);

"Person" means any individual or other entity, whether a corporation, firm, company, Hindu undivided family, joint venture, trust, union, association, organization, partnership (whether limited or unlimited) or proprietorship, including any Governmental Authority or any other entity that may be treated as a Person under the Applicable Law (whether or not having separate legal personality);

"Promoter" Mr. Ramesh Kunhikannan, (hereinafter referred to as the "Promoter", which expression shall, unless it be repugnant to the context or meaning thereof, be deemed to mean and include his heirs, executors, administrators, successors and permitted assigns);

"Rs." or "Rupees" or "INR" shall mean Indian Rupees or the lawful currency of India;

"The seal" means the common seal of the Company.

"Shareholders" means any Person to whom Equity Securities are transferred or issued from time to time, in accordance with the Agreement and this Articles;

"Subscription Amount" means the Equity Shares, the CCPS, the CCPS Series A and such other Equity Securities of the Company as held by the Investor aggregating INR 27,00,000 (*Indian Rupees Twenty Seven crores*);

"Tax" means all taxes, charges, fees, levies, or penalties imposed by any Indian Central, State or local or foreign taxing authority including, but not limited to, income, excise, property, sales, transfer, withholding, or other taxes, including any interest, penalties or additions attributable to Taxes;

"Transfer" means (in either the noun or the verb form including, with respect to the verb form, all conjugations thereof within their co-relative meanings), assignment, transfer, Encumbrance, exchange or other disposition (whether for or without consideration, whether directly or indirectly, and whether voluntary or by operation of Applicable Law);

Interpretation

In this Article unless the context otherwise requires:

Reference to statutory provisions shall be construed as meaning and including references also to any amendment or reenactment (whether before or after the date of this Agreement) for the time being in force and to all statutory instruments or orders made pursuant to such statutory provisions.

Words denoting the singular shall include the plural and words denoting any gender shall include all genders. Headings, subheadings, titles, subtitles to clauses, sub-clauses and paragraphs are for information only and shall not form part of the operative provisions of this Article hereto and shall be ignored in construing the same.

Any reference to days, months and years are to calendar days, calendar months and calendar years, respectively

Words "directly or indirectly" mean directly or indirectly through one or more intermediary Persons or through contractual or other legal arrangements, and "direct or indirect" have the correlative meanings.

Any reference to "writing" shall include printing, typing, lithography and other means of reproducing words in visible form.

Any reference to a Recital, Clause, sub-clause, paragraph, sub-paragraph, Schedule is a reference to a recital, clause, subclause, paragraph, sub-paragraph, schedule of this Article.

The words "include" and "including" are to be construed without limitation.

PUBLIC COMPANY

4. The Company is a public company within the meaning of Section 2(71) of the Act.

SHARE CAPITAL AND VARIATION OF RIGHTS

- 5. Authorised share capital shall be as per Clause V of the Memorandum of Associations. Subject to the provisions of the Act and these Articles, the shares in the capital of the company shall be under the control of the Directors who may issue, allot or otherwise dispose of the same or any of them to such persons, in such proportion and on such terms and conditions and either at a premium or at par and at such time as they may from time to time think fit.
- **6.** (*i*) Every person whose name is entered as a member in the register of members shall be entitled to receive within two months after incorporation, in case of subscribers to the memorandum or after allotment or within one month after the application for the registration of transfer or transmission or within such other period as the conditions of issue shall be provided,
 - a) One certificate for all his shares without payment of any charges; or
 - *b)* Several certificates, each for one or more of his shares, upon payment of Twenty rupees for each certificate after the first.
 - (*ii*) Every certificate shall be under the seal and shall specify the shares to which it relates and the amount paid-up thereon.
 - (*iii*) In respect of any share or shares held jointly by several persons, the company shall not be bound to issue more than one certificate, and delivery of a certificate for a share to one of several joint holders shall be sufficient delivery to all such holders.
- 7. (*i*) If any share certificate be worn out, defaced, mutilated or torn or if there be no further space on the back for endorsement of transfer, then upon production and surrender thereof to the company, a new certificate may be issued in lieu thereof, and if any certificate is lost or destroyed then upon proof thereof to the satisfaction of the company and on execution of such indemnity as the company deem adequate, a new certificate in lieu thereof shall be given. Every certificate under this Article shall be issued on payment of twenty rupees for each certificate.
 - (*ii*) The provisions of Articles (2) and (3) shall *mutatis mutandis* apply to debentures of the company.
- 8. Except as required by law, no person shall be recognized by the company as holding any share upon any trust and the company shall not be bound by, or be compelled in any way to recognize (even when having notice thereof) any equitable, contingent, future or partial interest in any share, or any interest in any fractional part of a share, or (except only as by these regulations or by law otherwise provided) any other rights in respect of any share except an absolute right to the entirety thereof in the registered holder.
- **9.** (*i*) The company may exercise the powers of paying commissions conferred by sub-section (6) of section 40, provided that the rate percent or the amount of the commission paid or agreed to be paid shall be disclosed in the manner required by that section and rules made there under.

(*ii*) The rate or amount of the commission shall not exceed the rate or amount prescribed in rules made under sub-section (6) of section 40.

(*iii*) The commission may be satisfied by the payment of cash or the allotment of fully or partly paid shares or partly in the one way and partly in the other.

10. (*i*) If at any time the share capital is divided into different classes of shares, the rights attached to any class (unless otherwise provided by the terms of issue of the shares of that class) may, subject to the provisions of section 48, and whether or not the company is being wound up, be varied with the consent in writing of the holders of three-fourths of the issued shares of that class, or with the sanction of a special resolution passed at a separate meeting of the holders of the shares of that class.

(*ii*) To every such separate meeting, the provisions of these regulations relating to general meetings shall *mutatis mutandis* apply, but so that the necessary quorum shall be at least two persons holding at least one-third of the issued shares of the class in question.

- **11.** The rights conferred upon the holders of the shares of any class issued with preferred or other rights shall not, unless otherwise expressly provided by the terms of issue of the shares of that class, be deemed to be varied by the creation or issue of further shares ranking *pari passu* therewith.
- 12. Subject to the provisions of section 55, any preference shares may, with the sanction of an ordinary resolution, be issued on the terms that they are to be redeemed on such terms and in such manner as the company before the issue of the shares may, by special resolution, determine.

ISSUE OF DEBENTURES

- **13.** Subject to the applicable provisions of the Companies Act, the Company shall issue any debenture, whether secured or unsecured, convertible into equity shares of the Company or otherwise, subject to such terms and conditions as may be decided by the Board, from time to time.
- 14. Subject to the applicable provisions of the Companies Act, the Company having redeemed any debentures previously issued, then, the Company shall have the right to keep debentures alive for the purposes of reissue; and in exercising such right, the Company shall have, and shall be deemed always to have had power to reissue the debentures either by reissuing the same debentures or by issuing other debentures in their place.

REGISTER OF MEMBERS / DEBENTURE-HOLDERS

15. Subject to the applicable provisions of the Companies Act, the Company shall keep in any state or country outside India, a branch register of members or debenture-holders resident in that state or country and the Board may (subject to the provisions of those sections), make and vary such regulations as it may think fit in respect of the keeping of any such register.

LIEN

- 16. (*i*) The Company shall have a first and paramount lien—
 - (a) on every share (not being a fully paid share), for all monies (whether presently payable or not) called, or payable at a fixed time, in respect of that share; and
 - (b) on all shares (not being fully paid shares) standing registered in the name of a single person, for all monies presently payable by him or his estate to the company:

Provided that the Board of directors may at any time declare any share to be wholly or in part exempt from the provisions of this clause.

- (*ii*) The Company's lien, if any, on a share shall extend to all dividends payable and bonuses declared from time to time in respect of such shares.
- 17. The Company may sell, in such manner as the Board thinks fit, any shares on which the company has a lien:

Provided that no sale shall be made—

- a) Unless a sum in respect of which the lien exists is presently payable; or
- b) Until the expiration of fourteen days after a notice in writing stating and demanding payment of such part of the amount in respect of which the lien exists as is presently payable, has been given to the registered holder for the time being of the share or the person entitled thereto by reason of his death or insolvency.
- **18.** (*i*) To give effect to any such sale, the Board may authorise some person to transfer the shares sold to the purchaser thereof.
 - (ii) The purchaser shall be registered as the holder of the shares comprised in any such transfer.

- (*iii*) The purchaser shall not be bound to see to the application of the purchase money, nor shall his title to the shares be affected by any irregularity or invalidity in the proceedings in reference to the sale.
- **19.** (*i*) The proceeds of the sale shall be received by the Company and applied in payment of such part of the amount in respect of which the lien exists as is presently payable.
 - (ii) The residue, if any, shall, subject to a like lien for sums not presently payable as existed upon the shares before the sale, be paid to the person entitled to the shares at the date of the sale.

CALLS ON SHARES

20. I. The Board may, from time to time, make calls upon the members in respect of any monies unpaid on their shares (whether on account of the nominal value of the shares or byway of premium) and not by the conditions of allotment thereof made payable at fixed times:

Provided that no call shall exceed one-fourth of the nominal value of the share or be payable at less than one month from the date fixed for the payment of the last preceding call.

- II. Each member shall, subject to receiving at least fourteen days' notice specifying the time or times and place of payment, pay to the company, at the time or times and place so specified, the amount called on his shares.
- III. A call may be revoked or postponed at the discretion of the Board.
- **21.** A call shall be deemed to have been made at the time when the resolution of the Board authorising the call was passed and may be required to be paid by installments.
- 22. The joint holders of a share shall be jointly and severally liable to pay all calls in respect thereof.
- **23.** I. If a sum called in respect of a share is not paid before or on the day appointed for payment thereof, the person from whom the sum is due shall pay interest thereon from the day appointed for payment thereof to the time of actual payment at ten per cent. per annum or at such lower rate, if any, as the Board may determine.
 - II. The Board shall be at liberty to waive payment of any such interest wholly or in part.
- **24.** I. Any sum which by the terms of issue of a share becomes payable on allotment or at any fixed date, whether on account of the nominal value of the share or by way of premium, shall, for the purposes of these regulations, be deemed to be a call duly made and payable on the date on which by the terms of issue such sum becomes payable.
 - II. In case of non-payment of such sum, all the relevant provisions of these regulations as to payment of interest and expenses, forfeiture or otherwise shall apply as if such sum had become payable by virtue of a call duly made and notified.

25. THE BOARD—

- I. may, if it thinks fit, receive from any member willing to advance the same, all or any part of the monies uncalled and unpaid upon any shares held by him; and
- II. upon all or any of the monies so advanced, may (until the same would, but for such advance, become presently payable) pay interest at such rate not exceeding, unless the company in general meeting shall otherwise direct, twelve per cent. per annum, as may be agreed upon between the Board and the member paying the sum in advance.

TRANSFER OF SHARES

26. I. The instrument of transfer of any share in the company shall be executed by or on behalf of both the transferor and transferee.

- II. The transferor shall be deemed to remain a holder of the share until the name of them transferee is entered in the register of members in respect thereof.
- 27. The Board may, subject to the right of appeal conferred by section 58 decline to register
 - a. the transfer of a share, not being a fully paid share, to a person of whom they do not approve; or
 - *b.* any transfer of shares on which the company has a lien.
- 28. The Board may decline to recognize any instrument of transfer unless
 - *a.* the instrument of transfer is in the form as prescribed in rules made under sub-section (1) of section 56;
 - *b.* the instrument of transfer is accompanied by the certificate of the shares to which it relates, and such other evidence as the Board may reasonably require to show the right of the transferor to make the transfer; and
 - c. the instrument of transfer is in respect of only one class of shares.
- **29.** On giving not less than seven days' previous notice in accordance with section 91 and rules made there under, the registration of transfers may be suspended at such times and for such periods as the Board may from time to time determine:

Provided that such registration shall not be suspended for more than thirty days at any one time or for more than forty-five days in the aggregate in any year.

29A Transfers by Debenture Trustee

- Nothing contained in these Articles (including without limitation Articles 19 22) shall restrict and/or be deemed to restrict any transfer of shares by the debenture trustee ("Debenture Trustee") acting on behalf of the debenture holders ("Debenture Holders");
- (ii) Neither the Company nor its Board shall decline the recognition/ recording/ of any transfer of shares of the Company made by the Debenture Trustee further to the Debenture Documents;
- (iii) None of the shareholders of the Company shall object to the transfer of shares by the Debenture Trustee further to the Debenture Documents.

29B Transfers by Investor

- I. The Investor shall have the right to Transfer part of all of her shareholding to any Person, provided however that such Transfer shall be effected after intimating the Promoter in writing. Notwithstanding the preceding sentence of this Clause 5.1, the Investor undertakes that, she shall not, directly or indirectly, Transfer, sell or Encumber any of her shareholding to any competitor of the Company without the prior written consent of the Promoter.
- II. In the event that the Investor wishes to Transfer whole or part of her/its shareholding to any third party ("**Prospective Acquirer**"), then Investor shall first offer such Equity Securities to the Promoter and the Promoter shall have the right but not the obligation to acquire such Shares, in whole or in part on the identical terms and conditions as offered by the Investor to the Prospective Acquirer.
- III. Notwithstanding anything contained under this Articles, for determination of rights available to an Affiliate of the Investor under this Articles, shareholding of any Affiliate to whom the Investor Transfers its Equity Securities in accordance with the terms of this Articles and such Affiliate executes the Deed of Adherence, shall be taken into consideration and the Investor along with such Affiliate shall be deemed as a Shareholder Block ("Shareholder Block"). Within the Shareholder Block, the Investor may decide how the Investor and the Affiliate transferee exercise their rights, as long as the overall rights available under this Articles are not exceeded.

- IV. The Promoter shall have the right to freely transfer his Equity Securities to any Person, including the Other Shareholder and/or any of his Affiliates.
- V. Provided that in the event of a Transfer of Equity Securities by the Promoter to the Other Shareholder and/or any of his Affiliates, then the Promoter, the Other Shareholder and such Affiliate(s), as applicable, shall thereafter be jointly and severally liable to comply with the provisions of Tag along Right and Investor's Right to Exit as defined in this Articles and the provisions of Tag along Right and Investor's Right to Exit shall be read accordingly.
- VI. Provided further that, notwithstanding anything to the contrary contained anywhere in this Agreement, the provisions of Tag along Right and Investor's Right to Exit shall not be applicable to the Investor in respect of any Transfer of Equity Securities by the Promoter to the Other Shareholder and/or his Affiliate(s).

29C Tag along Right

In the event that the Promoter desires to Transfer, in any manner whether directly or indirectly, any of the Equity Securities held by him("Offer Securities") to any Person (other than the Other Shareholder and/or any of his Affiliate(s)) ("Prospective Acquirer"), then the Investor shall have the right ("Tag-Along Right") (but not the obligation) to require the Promoter to procure the Transfer of such number of Equity Securities held by the Investor ("Tag Securities") to the Prospective Acquirer calculated on a proportionate basis, based on the then existing inter-se shareholding between the Investor and the Promoter and its Affiliates and upon the same terms and conditions.

Provided however that in the event that the Promoter is desirous of Transferring more than 25% of collective shareholding of the Promoter, the Other Shareholder and his Affiliate(s) on a fully diluted basis, then the Investor shall have a full Tag Along Right, i.e right to require the Promoter to procure the Transfer all of the Equity Securities held by the Investor to the Prospective Acquirer simultaneously and upon the same terms and conditions as the transfer by the Promoter, the Other Shareholder and its Affiliate(s).

29D Investor's Right To Exit

Subject to the provisions of this Agreement, the Company and the Promoter hereby agree and covenant to provide an exit to the Investor after 6 (six) years from the Execution Date ("Exit Date") and upon which the Investor shall have the right not an obligation to exercise the exit right. Provided however that, in the event of negotiation of an earlier exit date by the Company and the Promoter for a third party investor in the Future Fund Raise ("New Exit Date"), then the Exit Date for the Investor shall also be revised to the New Exit Date.

Provided further that, that in the event of any exit of the Promoter from the Company during the occurrence of any Exit Event, the Promoter and the Company undertake to provide an exit to the Investor before the exit of the Promoter.

For the avoidance of doubt it is clarified that upon the occurrence Exit Event, neither the Promoter and/or the Other Shareholder shall be provided with an exit prior to the exit being provided to the Investor.

TRANSMISSION OF SHARES

- **30.** (i) On the death of a member, the survivor or survivors where the member was a joint holder, and his nominee or nominees or legal representatives where he was a sole holder, shall be the only persons recognized by the company as having any title to his interest in the shares.
 - (ii) Nothing in clause (*i*) shall release the estate of a deceased joint holder from any liability in respect of any share which had been jointly held by him with other persons.

- **31**. (i) Any person becoming entitled to a share in consequence of the death or insolvency of a member may, upon such evidence being produced as may from time to time properly be required by the Board and subject as hereinafter provided, elect, either
 - a) to be registered himself as holder of the share; or
 - b) to make such transfer of the share as the deceased or insolvent member could have made.
 - (ii) The Board shall, in either case, have the same right to decline or suspend registration as it would have had, if the deceased or insolvent member had transferred the share before his death or insolvency.
- **32.** i. If the person so becoming entitled shall elect to be registered as holder of the share himself, he shall deliver or send to the company a notice in writing signed by him stating that he so elects.
 - ii. If the person aforesaid shall elect to transfer the share, he shall testify his election by executing a transfer of the share.
 - iii. All the limitations, restrictions and provisions of these regulations relating to the right to transfer and the registration of transfers of shares shall be applicable to any such notice or transfer as aforesaid as if the death or insolvency of the member had not occurred and the notice or transfer were a transfer signed by that member.
- **33.** A person becoming entitled to a share by reason of the death or insolvency of the holder shall be entitled to the same dividends and other advantages to which he would been titled if he were the registered holder of the share, except that he shall not, before being registered as a member in respect of the share, be entitled in respect of it to exercise any right conferred by membership in relation to meetings of the company:

Provided that the Board may, at any time, give notice requiring any such person to elect either to be registered himself or to transfer the share, and if the notice is not complied with within ninety days, the Board may thereafter withhold payment of all dividends, bonuses or other monies payable in respect of the share, until the requirements of the notice have been complied with.

FORFEITURE OF SHARES

- **34.** If a member fails to pay any call, or installment of a call, on the day appointed for payment thereof, the Board may, at any time thereafter during such time as any part of the call or installment remains unpaid, serve a notice on him requiring payment of so much of the call or installment as is unpaid, together with any interest which may have accrued.
- **35.** The notice aforesaid shall
 - a) Name a further day (not being earlier than the expiry of fourteen days from the date of service of the notice) on or before which the payment required by the notice is to be made; and
 - b) state that, in the event of non-payment on or before the day so named, the shares in respect of which the call was made shall be liable to be forfeited.
- **36.** If the requirements of any such notice as aforesaid are not complied with, any share in respect of which the notice has been given may, at any time thereafter, before the payment required by the notice has been made, be forfeited by a resolution of the Board to that effect.
- **37.** i. A forfeited share may be sold or otherwise disposed of on such terms and in such manner as the Board thinks fit.
 - ii. At any time before a sale or disposal as aforesaid, the Board may cancel the forfeiture on such terms as it thinks fit.

- **38.** I. A person whose shares have been forfeited shall cease to be a member in respect of the forfeited shares, but shall, notwithstanding the forfeiture, remain liable to pay to the company all monies which, at the date of forfeiture, were presently payable by him to the company in respect of the shares.
 - II. The liability of such person shall cease if and when the company shall have received payment in full of all such monies in respect of the shares.
- **39.** I. A duly verified declaration in writing that the declarant is a director, the manager or the secretary, of the company, and that a share in the company has been duly forfeited on a date stated in the declaration, shall be conclusive evidence of the facts therein stated as against all persons claiming to be entitled to the share.
 - II. The company may receive the consideration, if any, given for the share on any sale or disposal thereof and may execute a transfer of the share in favour of the person to whom the share is sold or disposed of.
 - III. The transferee shall thereupon be registered as the holder of the share.
 - IV. The transferee shall not be bound to see to the application of the purchase money, if any, nor shall his title to the share be affected by any irregularity or invalidity in the proceedings in reference to the forfeiture, sale or disposal of the share.
- **40.** The provisions of these regulations as to forfeiture shall apply in the case of non-payment of any sum which, by the terms of issue of a share, becomes payable at a fixed time, whether on account of the nominal value of the share or by way of premium, as if the same had been payable by virtue of a call duly made and notified.

ALTERATION OF CAPITAL

- **41.** The company may, from time to time, by ordinary resolution increase or decrease the share capital by such sum, to be divided into shares of such amount, as may be specified in the resolution, including by way of conversion of outstanding debt of the Company under the Debentures into fully paid up equity shares of the Company.
- 42. Subject to the provisions of section 61, the company may, by ordinary resolution,—
 - (a) Consolidate and divide all or any of its share capital into shares of larger amount than its existing shares;
 - (b) Convert all or any of its fully paid-up shares into stock, and reconvert that stock into fully paid-up shares of any denomination;
 - (c) sub-divide its existing shares or any of them into shares of smaller amount than is fixed by the memorandum;
 - (d) Cancel any shares which, at the date of the passing of the resolution, have not been taken or agreed to be taken by any person.
- **43.** Where shares are converted into stock,—
- I. the holders of stock may transfer the same or any part thereof in the same manner as, and subject to the same regulations under which, the shares from which the stock arose might before the conversion have been transferred, or as near thereto as circumstances admit:

Provided that the Board may, from time to time, fix the minimum amount of stock transferable, so, however, that such minimum shall not exceed the nominal amount of the shares from which the stock arose.

II. the holders of stock shall, according to the amount of stock held by them, have the same rights, privileges and advantages as regards dividends, voting at meetings of the company, and other matters, as if they held the shares from which the stock arose; but no such privilege or advantage (except participation in the dividend sand profits of the company and in the assets on winding up) shall be conferred by an amount of stock which would not, if existing in shares, have conferred that privilege or advantage.

- III. Such of the regulations of the company as are applicable to paid-up shares shall apply to stock and the words "share" and "shareholder" in those regulations shall include "stock" and "stock-holder" respectively.
- **44.** The company may, by special resolution, reduce in any manner and with, and subject to, any incident authorised and consent required by law,—
 - (*a*) Its share capital;
 - (*b*) Any capital redemption reserve account; or
 - (c) Any share premium account.

CAPITALIZATION OF PROFITS

45. (*i*) The company in general meeting may, upon the recommendation of the Board,

Resolve-

- a. that it is desirable to capitalise any part of the amount for the time being standing to the credit of any of the company's reserve accounts, or to the credit of the profit and loss account, or otherwise available for distribution; and
- b. that such sum be accordingly set free for distribution in the manner specified in clause (*ii*) amongst the members who would have been entitled thereto, if distributed by way of dividend and in the same proportions.
- (*ii*) The sum aforesaid shall not be paid in cash but shall be applied, subject to the provision contained in clause (*iii*), either in or towards
 - a) paying up any amounts for the time being unpaid on any shares held by such members respectively;
 - b) Paying up in full, unissued shares of the company to be allotted and distributed, credited as fully paid-up, to and amongst such members in the proportions aforesaid;
 - c) Partly in the way specified in sub-clause (A) and partly in that specified in sub-clause (B);
 - d) A securities premium account and a capital redemption reserve account may, for the purposes of this regulation, be applied in the paying up of unissued shares to be issued to members of the company as fully paid bonus shares;
 - e) The Board shall give effect to the resolution passed by the company in pursuance of this regulation.
- **46.** (*i*) Whenever such a resolution as aforesaid shall have been passed, the Board shall—
 - (a) make all appropriations and applications of the undivided profits resolved to be capitalised thereby, and all allotments and *issues* of fully paid shares if any; and
 - (b) generally do all acts and things required to give effect thereto.
 - (ii) The Board shall have power—
 - (a) to make such provisions, by the issue of fractional certificates or by payment in cash or otherwise as it thinks fit, for the case of shares becoming distributable infractions; and
 - (b) to make such provisions, by the issue of fractional certificates or by payment in cash or otherwise as it thinks fit, for the case of shares becoming distributable infractions; and (b)to authorise any person to enter, on behalf of all the members entitled thereto, into an agreement with the company providing for the allotment to them respectively, credited as fully paid-up, of any further shares to which they may be entitled upon such capitalization, or as the case may require, for the payment by the company on their behalf, by the application thereto of their respective proportions of profits

resolved to be capitalised, of the amount or any part of the amounts remaining unpaid on their existing shares;

(iii) Any agreement made under such authority shall be effective and binding on such members.

BUY-BACK OF SHARES

47. Notwithstanding anything contained in these articles but subject to the provisions of sections 68 to 70 and any other applicable provision of the Act or any other law for the time being in force, the company may purchase its own shares or other specified securities.

GENERAL MEETINGS

- **48.** All general meetings other than annual general meeting shall be called extraordinary general meeting.
- **49.** I. The Board may, whenever it thinks fit, call an extraordinary general meeting.
 - II. If at any time directors capable of acting who are sufficient in number to form a quorum are not within India, any director or any two members of the company may call an extraordinary general meeting in the same manner, as nearly as possible, as that in which such a meeting may be called by the Board.

PROCEEDINGS AT GENERAL MEETINGS

- **50.** i. No business shall be transacted at any general meeting unless a quorum of members is present at the time when the meeting proceeds to business.
 - ii. Save as otherwise provided herein, the quorum for the general meetings shall be as provided in section 103, a minimum of:
 - a. five members personally present if the number of members as on the date of meeting is not more than one thousand;
 - b. fifteen members personally present if the number of members as on the date of meeting is more than one thousand but up to five thousand;
 - c. thirty members personally present if the number of members as on the date of the meeting exceeds five thousand;

Furthermore, A body corporate, being member, shall be deemed to be personally present if it is represented in accordance with Section 113 of the Act.

- **51.** The chairperson, if any, of the Board shall preside as Chairperson at every general meeting of the company.
- **52.** If there is no such Chairperson, or if he is not present within fifteen minutes after the time appointed for holding the meeting, or is unwilling to act as chairperson of the meeting, the directors present shall elect one of their members to be Chairperson of the meeting.
- **53.** If at any meeting no director is willing to act as Chairperson or if no director is present within fifteen minutes after the time appointed for holding the meeting, the members present shall choose one of their members to be Chairperson of the meeting.

ADJOURNMENT OF MEETING

54. I. The Chairperson may, with the consent of any meeting at which a quorum is present, and shall, if so directed by the meeting, adjourn the meeting from time to time and from place to place.

- II. No business shall be transacted at any adjourned meeting other than the business left unfinished at the meeting from which the adjournment took place.
- III. When a meeting is adjourned for thirty days or more, notice of the adjourned meeting shall be given as in the case of an original meeting.
- IV. Save as aforesaid, and as provided in section 103 of the Act, it shall not be necessary to give any notice of an adjournment or of the business to be transacted at an adjourned meeting.

VOTING RIGHTS

55. Subject to any rights or restrictions for the time being attached to any class or classes of shares,—

(a) on a show of hands, every member present in person shall have one vote; and

(b) on a poll, the voting rights of members shall be in proportion to his share in the paid-up equity share capital of the company.

- **56.** A member may exercise his vote at a meeting by electronic means in accordance with section 108 and shall vote only once.
- **57.** I. In the case of joint holders, the vote of the senior who tenders a vote, whether in person or by proxy, shall be accepted to the exclusion of the votes of the other joint holders.
 - II. For this purpose, seniority shall be determined by the order in which the names stand in the register of members.
- **58.** A member of unsound mind, or in respect of whom an order has been made by any court having jurisdiction in lunacy, may vote, whether on a show of hands or on a poll, by his committee or other legal guardian, and any such committee or guardian may, on a poll, vote by proxy.
- **59.** Any business other than that upon which a poll has been demanded may be preceded with, pending the taking of the poll.
- **60.** No member shall be entitled to vote at any general meeting unless all calls or other sums presently payable by him in respect of shares in the company have been paid.
- **61.** I. No objection shall be raised to the qualification of any voter except at the meeting or adjourned meeting at which the vote objected to is given or tendered, and every vote not disallowed at such meeting shall be valid for all purposes.
 - II. Any such objection made in due time shall be referred to the Chairperson of the meeting, whose decision shall be final and conclusive.
- **61A** Nothing contained in these Articles (including without limitation Articles 48 54) shall impose and/or be deemed to impose any obligation on the Debenture Trustee to pay any amounts on account of any calls made, and, nothing contained in these Articles (including without limitation Articles 48 54).

PROXY

- **62.** The instrument appointing a proxy and the power-of-attorney or other authority, if any, under which it is signed or a notarized copy of that power or authority, shall be deposited at the registered office of the company not less than 48 hours before the time for holding the meeting or adjourned meeting at which the person named in the instrument proposes to vote, or, in the case of a poll, not less than 24 hours before the time appointed for the taking of the poll; and in default the instrument of proxy shall not be treated as valid.
- **63.** An instrument appointing a proxy shall be in the form as prescribed in the rules made under section 105.

64. A vote given in accordance with the terms of an instrument of proxy shall be valid, notwithstanding the previous death or insanity of the principal or the revocation of the proxy or of the authority under which the proxy was executed, or the transfer of the shares in respect of which the proxy is given:

Provided that no intimation in writing of such death, insanity, revocation or transfers hall have been received by the company at its office before the commencement of the meeting or adjourned meeting at which the proxy is used.

BOARD OF DIRECTORS

- **65.** (i) The following persons shall be the First Directors of the Company
 - 1. Mr. Ramesh Kunhikannan
 - 2. Mrs. Savitha Ramesh
- 66. At every Annual General Meeting of the Company one-third of such of the Directors for the time being as are liable to retire by rotation in accordance with the provisions of Section 152 of the Act or if their number is not three or a multiple of three, then the number nearest to one third shall retire from office in accordance with the provisions of Sections 152 of the Act.
- **67.** (1) Subject to the provisions of the Companies Act, 2013 and Rules made there under each directors shall be paid sitting fees of such amount as may be decided by the board of directors from time to time for every meeting of the board of directors or of a committee of the board attended by them, not exceeding the sum that may be prescribed in this regard under the Act and rules made thereunder, from time to time. The directors may waive the payment of sitting fees for such period as may be decided from time to time.
 - (2) Subject to the provisions of Section 197 of the Act, the Directors shall be paid such further remuneration, whether in the form of monthly payment or by a percentage of profit or otherwise, as the Company in General Meeting may, from time to time, determine and such further remuneration shall be divided among the Directors in such proportion and in such manner as the Board may, from time to time, determine and in default of such determination, shall be divided among the directors equally of is so determined paid on a monthly basis.
 - (3) The remuneration of the Directors shall, in so far as it consists of a monthly payment, be deemed to accrue from day to day.
 - (4) Subject to the provisions of Sections 197 of the Act, if any Director be called upon to perform any extra services or make special exertions or efforts (which expression shall include work done by a Director as a member of any committee formed by the Directors) the Board may pay such Director special remuneration for such extra services or special exertions or efforts either by way of a fixed sum or by percentage of profit otherwise and may allow such Director at the cost and expense of the Company such facilities or amenities (such as rent free house, medical aid and free conveyance) as the Board may determine from time to time.
 - (5) In addition to the remuneration payable to them in pursuance of the Act, the Directors may be paid in accordance with company's rules to be made by the Board all travelling, hotel and other expenses properly incurred by them :-
 - (a) In attending and returning from meetings or adjourned meeting of the Board of Directors or any committee thereof; or
 - (b) In connection with the business of the Company.
- 67. The Directors shall not be required to hold any qualification shares in the Company.
- **68.** All cheques, promissory notes, drafts, hundis, bills of exchange and other negotiable instruments, and all receipts for monies paid to the company, shall be signed, drawn, accepted, endorsed, or otherwise executed, as the case may be, by such person and in such manner as the Board shall from time to time by resolution determine.
- **69.** Where any agreement with a lender, debenture holder, trustee appointed by a lender / debenture holder, strategic investor or joint venture partner so requires, one or more nominees of such entities may be inducted as nominee

director, on such terms as to sitting fees, remuneration, voting rights, tenure and other relevant matters, as may be agreed to, by the board of directors with such entity/ entities, from time to time.

Such nominee director(s) appointed under this Article shall be entitled to receive all notices of, and attend, all general Meetings, board meetings and meetings of the committee of which the Nominee Director may be a member as also to minutes of such meeting. All expenses permitted under the Act relating to the Nominee Director's functions as director shall be borne by the Company. The nominee director appointed by a lender / debenture holder or their respective trustee(s) shall not be liable to retire by rotation nor shall be required to hold any qualification shares.

70 A Nominee Director of the Debenture Trustee

- (1) Notwithstanding anything to the contrary contained in these Articles, so long as any amounts under the Debentures remain outstanding, or so long as the Debenture Trustee holds shares in the Company due to any reason whatsoever, the Debenture Trustee shall have right to (a) appoint and/or substitute from time to time, any person or persons as a Director or Directors, including whole-time Directors (which Director or Directors is/are hereinafter referred to as "Nominee Directors") on the Board of the Company, and all committees thereof, and (b) to remove from such office any person or persons so appointed and to appoint any person or persons in his/her place(s).
- (2) Any Nominee Directors appointed as aforesaid shall-
 - (i) not be required to hold any shares of the Company;
 - (ii) not incur any obligation or liability by reason of his being a director or for anything done or omitted to be done in good faith in the discharge of his duties as a director or anything in relation thereto and no proceedings of whatsoever in nature shall commence against him for anything done or omitted to be done in good faith in the discharge of his duties as a director or anything in relation thereto;
 - (iii) be indemnified by the Company against all losses, costs and expenses incurred by him/her in, or in relation to, the discharge of his/her duties and for defending himself/herself in any proceedings, inquiry investigations etc.
- (3) The board of Directors of the Company shall have no power to remove the Nominee Director(s) and such Nominee Director/s shall not be liable to retirement by rotation of Directors. Subject as aforesaid, the Nominee Directors shall be entitled to the same rights, privileges and immunities and be subject to the same obligation as any other Director of the Company.
- (4) The Nominee Director(s) so appointed shall hold the office only so long as any amounts under the Debentures remain outstanding or so long as the Debenture Trustee holds shares in the Company due to any reason whatsoever and the Nominee Director(s) so appointed in exercise of the said power shall ipso facto vacate such office immediately upon the amounts under the Debentures owed by the Company are paid-off or on the Debenture Trustee ceasing to hold shares in the Company.
- (5) The Nominee Director(s) shall be entitled to receive all notices of and attend all general meetings, Board Meetings and the meeting of all the Committee of the Board of Directors, and of the meetings of any other Committee, as also the minutes of such meetings and the Company shall furnish a copy of all of the aforesaid to the Debenture Trustee, as well. The Nominee Director shall be at liberty to share information pertaining to or arising from such meetings to the Debenture Trustee. If, at any time, the Nominee Director(s) is/are not able to attend a meeting of the board of directors or any of its committees, the Debenture Trustee may, at the cost of the Company, depute an alternate person to attend the meeting.
- (6) The Company shall pay to the Nominee Director(s) sitting fee and expenses which the other Directors of the Company are entitled but, if any other fees, commission, money and remuneration in any form is payable to the Director of the Company, the fees, commission, money & remuneration in relation to such Nominee Director(s) shall accrue to the Debenture Trustee and the same shall accordingly, be paid by the Company directly to the Debenture Trustee. Any expenses that may be incurred by the Debenture Trustee or such Nominee Director/s in connection with their appointment or Directorship shall also be paid or reimbursed by the Company to the Debenture Trustee or the Nominee Directors, as the case may be.

70 B Investor Director and Investor Observer: On and from date of the issuance of the Investor Securities:

- I. so long as the Investor holds a minimum of 5% (Five Percent) of the shareholding of the Company on a Fully Diluted Basis, the Investor shall have the right to appoint director on the Board proportional to the shareholding of the Investor subject to a minimum of 1 (one) director ("Investor Director") upon serving a notice to the Company to such effect. It is agreed that the right to nominate the Investor Director is non-transferable and the Investor alone can exercise this right; and
- II. so long as the Investor holds a minimum of 2.5% (Two Point Five Percent) of the shareholding of the Company on a Fully Diluted Basis and until the shareholding of the Investor is less than 5% (Five Percent) of the shareholding of the Company on a Fully Diluted Basis, the Investor shall have the right to appoint 1 (one) non-voting representative on the Board ("Investor Observer") who will be non-member on the Board of the Company, at its sole discretion, upon serving a notice to the Company to such effect. It is agreed that the right to nominate the Investor Observer is non-transferable and the Investor alone can exercise this right. The Investor Observer shall, to the extent appointed, simultaneously receive copies of all notices (including meeting notices), communications, consents and other materials and information circulated to the Board (or committees thereof) upon request by such Investor Observer."

BORROWING POWER

- 71. Subject to the provisions of the Companies Act 2013, the Board may from time to time at its absolute discretion raise or borrow any sum of money for the purpose of the Company from any person, banks, firms, companies, financial institutions/corporations and may secure the payment of such monies in such manner and upon such terms and conditions in all respects as it think fit and in particular by the issue of debenture stock of the company or by making or drawing or accepting or endorsing on behalf of the Company any promissory notes or bills of exchange or giving or issuing any other securities of the Company or by mortgage or charges of all or any property of the Company including the uncalled capital for the time being.
- **72.** I. Subject to the provisions of section 149, 161 of the Companies Act 2013, the Board shall have power at any time, and from time to time, to appoint a person as an additional director, provided the number of the directors and additional directors together shall not at any time exceed the maximum strength fixed for the Board by the articles.
 - II. Such person shall hold office only up to the date of the next annual general meeting of the company but shall be eligible for appointment by the company as a director at that meeting subject to the provisions of the Act.

PROCEEDINGS OF THE BOARD

- **73.** i. The Board of Directors may meet for the conduct of business, adjourn and otherwise regulate its meetings, as it thinks fit.
 - i.A director may, and the manager or secretary on the requisition of a director shall, at any time, summon a meeting of the Board.
- **74.** i. Save as otherwise expressly provided in the Act, questions arising at any meeting of the Board shall be decided by a majority of votes.
 - ii. In case of an equality of votes, the Chairperson of the Board, if any, shall have a second or casting vote.
- **75.** The continuing directors may act notwithstanding any vacancy in the Board; but, if and so long as their number is reduced below the quorum fixed by the Act for a meeting of the Board, the continuing directors or director may act for the purpose of increasing the number of directors to that fixed for the quorum, or of summoning a general meeting of the company, but for no other purpose.
- 76. I. The Board may elect a Chairperson of its meetings and determine the period for which he is to hold office.
 - II. If no such Chairperson is elected, or if at any meeting the Chairperson is not present within five minutes after the time appointed for holding the meeting, the directors present may choose one of their number to be Chairperson of the meeting.

- 77. I. The Board may, subject to the provisions of the Act, delegate any of its powers to committees consisting of such member or members of its body as it thinks fit.
 - II. Any committee so formed shall, in the exercise of the powers so delegated, conform to any regulations that may be imposed on it by the Board.
- **78.** I. A committee may elect a Chairperson of its meetings.
 - II. If no such Chairperson is elected, or if at any meeting the Chairperson is not present within five minutes after the time appointed for holding the meeting, the members present may choose one of their members to be Chairperson of the meeting.
- 79. I. A committee may meet and adjourn as it thinks fit.
 - II. Questions arising at any meeting of a committee shall be determined by a majority of votes of the members present, and in case of an equality of votes, the Chairperson shall have a second or casting vote.
- **80.** All acts done in any meeting of the Board or of a committee thereof or by any person acting as a director, shall, notwithstanding that it may be afterwards discovered that there was some defect in the appointment of any one or more of such directors or of any person acting as aforesaid, or that they or any of them were disqualified, be as valid as if every such director or such person had been duly appointed and was qualified to be a director.
- **81.** Save as otherwise expressly provided in the Act, a resolution in writing, signed by all the members of the Board or of a committee thereof, for the time being entitled to receive notice of a meeting of the Board or committee, shall be valid and effective as if it had been passed at a meeting of the Board or committee, duly convened and held.
- **81 A** Notwithstanding anything contained in these Articles, upon occurrence of an event of default (however defined in the Debenture Documents:
 - no meeting of the board of directors shall be validly convened and quorum shall not be properly constituted unless and until the Nominee Director appointed by the Debenture Holder is present at the beginning;
 - (ii) if adequate quorum is not achieved at such meeting of the board of the Directors, the meeting shall be adjourned by a week at the same place and same time as the original meeting. If adequate quorum is not achieved at the adjourned meeting, then, notwithstanding anything contained in these Articles, the Directors then present shall constitute the quorum for the meeting, provided that the prior written consent of the Debenture Trustee is obtained for all decisions taken by the board of Directors at such adjourned meeting. Any decision required taken by the board of Directors shall not be deemed to be valid unless the Debenture Trustee has given its assent or dissent in writing to such decision, and such decision is taken on record in the meeting and counted for the purposes of voting thereon;
 - (iii) no meeting of the board of Directors shall be held unless (a) at least 3 (three) days written notice detailing the agenda or with such other shorter notice as may be mutually agreed of the matters to be taken up at the board meeting is sent to the Nominee Director appointed by the Debenture Trustee; (b) Such Nominee Director's (and in the event a Nominee Director has not been appointed, then the Debenture Trustee's) consent in relation to all the matters proposed before the board of Directors is obtained, and (c) a quorum stipulated in this Article is present;
 - (iv) no resolution shall be deemed to have been duly passed by the board of Directors by circulation, unless the resolution has been circulated in draft, together with the necessary papers, if any, to the Nominee Director appointed by the Debenture Trustee (including the representative and alternate directors, if any) reasonably in advance (in normal cases at least three 3 (three) business days) of the meeting at which such resolution is to be voted on, and has been approved in writing by a majority of such of Directors as are entitled to vote on the resolution;
 - (v) no resolution shall be passed by the Company (either through a resolution of the board of Directors or the shareholders) with respect to any matter without prior written consent of Debenture Trustee or the Nominee

Director appointed by Debenture Trustee (and in the event a Nominee Director has not been appointed, then the consent of the Debenture Trustee).

CHIEF EXECUTIVE OFFICER, MANAGER, COMPANY SECRETARY OR CHIEF FINANCIAL OFFICER

- 82. Subject to the provisions of the Act,—
 - (*i*) A chief executive officer, manager, company secretary or chief financial officer may be appointed by the Board for such term, at such remuneration and upon such conditions as it may thinks fit; and any chief executive officer, manager, Company Secretary or chief financial officer so appointed may be removed by means of a resolution of the Board;
 - (ii) A director may be appointed as chief executive officer, manager, Company Secretary or chief financial officer.
- **83.** A provision of the Act or these regulations requiring or authorising a thing to be done by or to a director and chief executive officer, manager, company secretary or chief financial officer shall not be satisfied by its being done by or to the same person acting both as director and as, or in place of, chief executive officer, manager, company secretary or chief financial officer.

84. **RIGHTS OF THE INVESTOR**

Information Rights :

Upon the prior written request of the Investor, the Company agrees to provide, and the Promoter shall ensure that the Company provides to the Investor, in its capacity as a Shareholder, the following information:

- monthly MIS, in a format mutually agreed between the Investor and Promoter, within 15(fifteen) days of the close of the preceding calendar month;
- quarterly (un-audited) financial statements within 30 (thirty) days from the end of the preceding quarter;
- annual (audited) financial statements within 4 (four) calendar months following the closure of the preceding Financial Year;
- In the event of issuance of any new securities by the Company at a valuation less than the valuation of the Investor Additional Securities, then the Company shall compensate the Investor prior to such issuance, by either issuing and allotting to the Investor such additional number of Equity Securities of the Company, on a broad based weighted average basis, the cost of which shall be borne by the Company and/or transferring additional number of Equity Securities of the Company at the lowest price permissible under Applicable Law as may be necessary to ensure that the average price per Equity Security held by the Investor is equal to the price per security at which the issuance will be made. Nothing in this Clause shall be applicable to any issue of Equity Shares of the Company pursuant to any conversion of convertible securities, any issuance of employee stock options or any bonus issuance.

85. TERMS AND CONDITIONS OF CCPS

1. <u>Non-Redemption</u>

The CCPS shall be compulsorily converted into Equity Shares and shall not be redeemable in any other manner.

2. <u>Priority in certain case</u>

a) The CCPS shall confer on the holder, the right to receive, in priority to the holders of Equity Shares in the Share Capital, a dividend (if declared by the Company) equal to 0.01% (zero point zero one per cent) per

financial year. Subject to Applicable Law, on a distribution of capital on a winding up, the assets of the Company available for distribution to its members shall be applied in the manner set forth in the relevant law and the CCPS shall rank senior to any other nature of Equity Security issued by the Company and shall rank pari passu to the CCPS.

- b) The holder of the CCPS be participating in surplus funds.
- c) In case of winding up of Company before the conversion of the CCPS into Equity Shares, the holder of the CCPS shall be eligible to participate in the surplus assets and profit, if any, remaining after paying all the creditors (including debts) but before making any payment to holders of the Equity Shares, in proportion to their holding of CCPS.
- *d)* The payment of dividend to the CCPS shall be on a cumulative basis.

3. <u>CCPS Conversion</u>

- (a) The CCPS shall compulsorily convert into Equity Shares of the Company, at the Conversion Valuation set out in Clause 3 of this Schedule, upon the occurrence of any of the following events:
 - *I.* At the latest time permitted under Applicable Laws, when considering the listing of the Equity Shares of the Company pursuant to an IPO;
 - II. Expiry of 120 months from the Execution Date ("Investment Period"); or
 - *III.* Any time prior to the expiry of the Investment Period at the option of the holder.
- (b) In the event upon CCPS Conversion, the Equity Shares proposed to be issued to the holder are fractional in number, then the number of Equity Shares shall be rounded off to the next whole number.
- (c) The Equity Shares so issued and allotted to the holder shall carry, from the date of CCPS Conversion, all rights pari passu with the Equity Shares of the Company existing as of date.

4. <u>CCPS Conversion Mechanism</u>

Subject to the guidelines under the Foreign Exchange and Management Act and rules and regulations, the Parties agree that the CCPS shall be convertible into Equity Shares ("Conversion Securities") at a pre-money equity valuation of the Company ("Conversion Valuation") determined in the following manner:

- (a) in the event of a Future Fund Raise (by a third party investor) equivalent to or above INR 50,00,00,000 (Indian Rupees Fifty Crores) occurring on or before August 15, 2020, the Conversion Valuation shall be the pre-money equity valuation of the Company of the Future Fund Raise as of the closing date of such Future Fund Raise ("External Valuation"); or
- (b) in the event, the Future Fund Raise (by a third party investor) equivalent to or above INR 50,00,000 (Indian Rupees Fifty Crores) occurs after August 15, 2020, the Conversion Valuation shall be calculated at discount of 1.5% (One point Five percent) per month ("Discount Rate") on the External Valuation. The discount shall be applied for every month completed after the Execution Date until the month of consummation of the Future Fund Raise; or
- (c) in the event that there is no Future Fund Raise (by a third party investor) equivalent to or above INR 50,00,000 (Indian Rupees Fifty Crores) at the time of the Conversion Securities, the Conversion Valuation shall be at a pre-money equity valuation of INR 250,00,000 (Indian Rupees Two hundred and Fifty Crores only).

5. <u>Voting</u>

The CCPS shall carry such voting rights as are exercisable by persons holding Equity Shares in the Company and shall be treated pari passu with the Equity Shares on all voting matters."

86. A TERMS AND CONDITIONS OF CCPS SERIES A

1. <u>Non-Redemption</u>

The CCPS Series A shall be compulsorily converted into Equity Shares and shall not be redeemable in any other manner.

2. <u>Priority in certain case</u>

- (a) The CCPS Series A shall confer on the holder, the right to receive, in priority to the holders of Equity Shares in the Share Capital, a dividend (if declared by the Company) equal to 0.01% (zero point zero one per cent) per financial year. Subject to Applicable Law, on a distribution of capital on a winding up, the assets of the Company available for distribution to its members shall be applied in the manner set forth in the relevant law and the CCPS Series A shall rank senior to any other nature of Equity Security issued by the Company and shall rank pari passu to the CCPS.
- (b) The holder of the CCPS Series A be participating in surplus funds.
- (c) In case of winding up of Company before the conversion of the CCPS Series A into Equity Shares, the holder of the CCPS Series A shall be eligible to participate in the surplus assets and profit, if any, remaining after paying all the creditors (including debts) but before making any payment to holders of the Equity Shares, in proportion to their holding of CCPS Series A.
- (d) The payment of dividend to the CCPS Series A shall be on a cumulative basis.

3. <u>Conversion of the CCPS Series A</u>

- (a) The CCPS Series A shall compulsorily convert into Equity Shares of the Company, at the Conversion Valuation set out in Clause 3, upon the occurrence of any of the following events:
 - I. At the latest time permitted under Applicable Laws, when considering the listing of the Equity Shares of the Company pursuant to an IPO;
 - II. Expiry of 120 months from 18th June, 2020, being the Execution Date of the Original SSHA ("Investment Period"); or
 - III. Any time prior to the expiry of the Investment Period at the option of the holder.
- (b) Upon conversion of the CCPS Series A, in the event the Equity Shares proposed to be issued to the holder of the CCPS Series A are fractional in number, then the number of Equity Shares shall be rounded off to the next whole number.
- (c) The Equity Shares so issued and allotted to the holder of the CCPS Series A shall carry, from the date of conversion of the CCPS Series A, all rights pari passu with the Equity Shares of the Company existing as of date.

4. <u>Conversion Mechanism for the CCPS Series A</u>

Subject to the guidelines under the Foreign Exchange and Management Act and rules and regulations, the Parties agree that the CCPS Series A shall be convertible into Equity Shares ("**Conversion Securities**") at a pre-money equity valuation of the Company ("**Conversion Valuation**") determined in the following manner:

- (a) at 18% discount to the equity valuation of the immediately succeeding external fund raise, subject to the successful closing of such external fund raise occurring on or before 31 March 2021 or the signing of a non-binding term sheet with respect to such external fund raise on or before 31 December, 2020; or
- (b) at a pre-money equity valuation of INR 250,00,000 (Indian Rupees Two hundred and Fifty Crores only) in the event the conditions specified in sub-point (a) above are not satisfied within the timelines specified therein, along with a preferential dividend payment of 5% from the date of issuance until the date of conversion of the CCPS Series A.

5. <u>Voting</u>

The CCPS Series A shall carry such voting rights as are exercisable by persons holding Equity Shares in the Company and shall be treated *pari passu* with the Equity Shares on all voting matters.

87. TERM AND TERMINATION

The rights of the Investor as stipulated under there Articles may be terminated in the following manner:

- by mutual agreement in writing or
- upon the Investor ceasing to hold Investor Securities in the Company.

If the rights of the Investor as stipulated under there Articles t is terminated in accordance with above, the rights of the Investor as defined under this Article shall become void and of no further force and effect and the Company, the Promoter and the Other Shareholder shall not have any right or obligation or liability to the Investor. provided however that, the provisions of the Clauses 1 (*Definitions and Interpretation*), 9 (*Governing Law and Dispute Resolution*), 10 (*Announcements and Confidentiality*), Clause 11 (*Notices*), 12 (*Miscellaneous Provisions*) as defined in the Share Subscription Cum Shareholders' Agreement shall survive the termination of this Agreement without limit in time.

THE SEAL

- **88.** I. The Board shall provide for the safe custody of the seal.
 - II. The seal of the company shall not be affixed to any instrument except by the authority of a resolution of the Board or of a committee of the Board authorised by it in that behalf, and except in the presence of at least one director and of the secretary or such other person as the Board may appoint for the purpose; and the One director and the secretary or other person aforesaid shall sign every instrument to which the seal of the Company is so affixed in their presence.

DIVIDENDS AND RESERVE

- **89.** The company in general meeting may declare dividends, but no dividend shall exceed the amount recommended by the Board.
- **90.** Subject to the provisions of section 123, the Board may from time to time pay to the members such interim dividends as appear to it to be justified by the profits of the company.
- **91.** I. The Board may, before recommending any dividend, set aside out of the profits of the company such sums as it thinks fit as a reserve or reserves which shall, at the discretion of the Board, be applicable for any purpose to which the profits of the company may be properly applied, including provision for meeting contingencies or for

equalizing dividends; and pending such application, may, at the like discretion, either be employed in the business of the company or be invested in such investments (other than shares of the company) as the Board may, from time to time, thinks fit.

- II. The Board may also carry forward any profits which it may consider necessary not to divide, without setting them aside as a reserve.
- **92.** I Subject to the rights of persons, if any, entitled to shares with special rights as to dividends, all dividends shall be declared and paid according to the amounts paid or credited as paid on the shares in respect whereof the dividend is paid, but if and so long as nothing is paid upon any of the shares in the company, dividends may be declared and paid according to the amounts of the shares.
 - II. No amount paid or credited as paid on a share in advance of calls shall be treated for the purposes of this regulation as paid on the share.
 - III. All dividends shall be apportioned and paid proportionately to the amounts paid or credited as paid on the shares during any portion or portions of the period in respect of which the dividend is paid; but if any share is issued on terms providing that it shall rank for dividend as from a particular date such share shall rank for dividend accordingly.
- **93.** The Board may deduct from any dividend payable to any member all sums of money, if any, presently payable by him to the company on account of calls or otherwise in relation to the shares of the company.
- **94.** I. Any dividend, interest or other monies payable in cash in respect of shares maybe paid by cheque or warrant sent through the post directed to the registered address of the holder or, in the case of joint holders, to the registered address of that one of the joint holders who is first named on the register of members, or to such person and to such address as the holder or joint holders may in writing direct.
 - II. Every such cheque or warrant shall be made payable to the order of the person to whom it is sent.
- **95.** Any one of two or more joint holders of a share may give effective receipts for any dividends, bonuses or other monies payable in respect of such share
- **96.** Notice of any dividend that may have been declared shall be given to the persons entitled to share therein in the manner mentioned in the Act.
- **97.** No dividend shall bear interest against the company.

ACCOUNTS

98. The Board shall from time to time determine whether and to what extent and at what times and places and under what conditions or regulations, the accounts and books of the company, or any of them, shall be open to the inspection of members not being directors.

WINDING UP

- 99. Subject to the provisions of Chapter XX of the Act and rules made thereunder—
 - I. If the company shall be wound up, the liquidator may, with the sanction of a special resolution of the company and any other sanction required by the Act, divided amongst the members, in specie or kind, the whole or any part of the assets of the company, whether they shall consist of property of the same kind or not.
 - II. For the purpose aforesaid, the liquidator may set such value as he deems fair upon any property to be divided as aforesaid and may determine how such division shall be carried out as between the members or different classes of members.

III. The liquidator may, with the like sanction, vest the whole or any part of such assets in trustees upon such trusts for the benefit of the contributories if he considers necessary, but so that no member shall be compelled to accept any shares or other securities whereon there is any liability.

INDEMNITY

100. Every officer of the company shall be indemnified out of the assets of the company against any liability incurred by him in defending any proceedings, whether civil or criminal, in which judgment is given in his favour or in which he is acquitted or in which relief is granted to him by the court or the Tribunal.

SECTION IX: OTHER INFORMATION

MATERIAL CONTRACTS AND DOCUMENTS FOR INSPECTION

The copies of the following documents and contracts which have been entered or are to be entered into by our Company (not being contracts entered into in the ordinary course of business carried on by our Company or contracts entered into more than two years before the date of this Red Herring Prospectus) which are or may be deemed material will be attached to the copy of this Red Herring Prospectus which will be filed with the RoC. Copies of the contracts and also the documents for inspection referred to hereunder, may be inspected at the Registered and Corporate Office between 10 a.m. and 5 p.m. on all Working Days and (ii) will also be available for inspection on the website of our Company at https://kaynestechnology.co.in/investors from date of this Red Herring Prospectus until the Bid/ Offer Closing Date.

Any of the contracts or documents mentioned in this Red Herring Prospectus may be amended or modified at any time if so required in the interest of our Company or if required by the other parties, without reference to the Shareholders, subject to compliance of the provisions contained in the Companies Act and other applicable law.

A. Material Contracts for the Offer

- a) Offer Agreement dated April 13, 2022 amongst our Company, the Selling Shareholders and the BRLMs.
- b) Registrar Agreement dated April 13, 2022 amongst our Company, the Selling Shareholders and the Registrar to the Offer.
- c) Cash Escrow and Sponsor Bank Agreement dated October 31, 2022 amongst our Company, the Selling Shareholders, the Registrar to the Offer, the BRLMs, the Syndicate Members, the Escrow Collection Bank(s), Sponsor Bank(s), Public Offer Account Bank(s) and the Refund Bank(s).
- d) Share Escrow Agreement dated October 31, 2022 amongst the Selling Shareholders, our Company and the Share Escrow Agent.
- e) Syndicate Agreement dated October 31, 2022 amongst our Company, the Selling Shareholders, the BRLMs, the Registrar to the Offer and Syndicate Members.
- f) Underwriting Agreement dated [•] amongst our Company, the Selling Shareholders, the Underwriters and the Registrar to the Offer.
- g) Monitoring Agency Agreement dated October 18, 2022 entered into between our Company and the Monitoring Agency.

B. Material Documents

- a) Certified copies of updated MoA and AoA, updated from time to time.
- b) Certificate of incorporation dated March 28, 2008 issued to our Company, under the name Kaynes Technology India Private Limited by the RoC.
- c) Fresh certificate of incorporation dated March 31, 2022 issued by the RoC, consequent upon change of name from 'Kaynes Technology India Private Limited' to 'Kaynes Technology India Limited, pursuant to conversion of our Company from a private limited company to a public limited company.
- d) Share subscription cum shareholders' agreement dated October 22, 2021 between the Company, Ramesh Kunhikannan, Savitha Ramesh, Freny Firoze Irani and Ganesh Cherapuram Balasubramanian, as amended by way of amendment agreement dated March 22, 2022.
- e) Share subscription cum shareholders' agreement dated December 24, 2021 between the Company, Ramesh Kunhikannan, Savitha Ramesh, and Bharadwaj Turlapati, as amended by way of amendment agreement dated March 22, 2022.
- f) Share purchase agreement amongst IIFL Special Opportunities Fund Series-9, IIFL Special Opportunities Fund Series-10 and IIFL High Conviction Fund Series-1 and Ramesh Kunhikannan dated October 18, 2022

- g) Share purchase agreement amongst Ashoka India Equity Investment Trust PLC and Ramesh Kunhikannan dated October 19, 2022
- h) Joint venture agreement dated May 17, 2018 between our Company and Radha Madhav Inc.
- i) Joint venture agreement dated October 17, 2018 between our Company, Mohlenhoff GMBH and Business Guardian
- j) Share subscription agreement dated October 10, 2022 between our Company and Acacia Banyan Partners.
- k) Share subscription agreement dated October 14, 2022 between our Company and Volrado Venture Partners Fund II.
- 1) Memorandum of understanding dated October 13, 2022 between our Company and KEMPL
- m) Copies of the annual reports of the Company for Fiscals March 31, 2022, March 31, 2021 and March 31, 2020.
- n) Copies of the Audited financial statements for June 30, 2022.
- o) Copy of the report dated October 21, 2022 on the Statement of Special Tax Benefits.
- p) Resolutions of the Board of Directors dated March 31, 2022, authorising the Offer and other related matters.
- q) Resolution of Board of Directors dated April 8, 2022, taking on record the approval for the Offer for Sale by the Selling Shareholders.
- r) Shareholders' resolution dated April 1, 2022, in relation to the Fresh Issue and other related matters.
- s) Resolution of the Board of Directors dated April 13, 2022, approving the DRHP.
- t) Resolution of the Board of Directors dated November 1, 2022, approving the RHP.
- u) Written consent dated October 21, 2022 from K. P. Rao & Co, Chartered Accountants, to include their name as required under section 26 (1) of the Companies Act, 2013 read with SEBI ICDR Regulations, in this Red Herring Prospectus and as an "expert" as defined under section 2(38) of the Companies Act, 2013 to the extent and in their capacity as our Statutory Auditors, and in respect of (i) their examination report dated September 17, 2022 on our Restated Consolidated Financial Statements; and (ii) their report dated October 21, 2022 on the Statement of Special Tax Benefits in this Red Herring Prospectus and such consent has not been withdrawn as on the date of this Red Herring Prospectus.
- v) Consent of the Selling Shareholders, the Directors, the BRLMs, the Syndicate Members, Legal Counsel to the Company as to Indian Law, Legal Counsel to the BRLMs as to Indian Law, Legal Counsel to BRLMs as to International Law, Registrar to the Offer, Statutory Auditors, Independent Chartered Accountant, Escrow Collection Bank(s), Bankers to the Offer, Monitoring Agency, Bankers to our Company, lenders of the Company, Promoters, Key Managerial Personnel, Company Secretary and Compliance Officer, Chief Financial Officer, Frost & Sullivan as referred to in their specific capacities.
- w) Written consent dated October 19, 2022 from Resurgent India Limited, an independent consultant, issuing the detailed project report dated October 15, 2022, prepared for PCB, Electronics System & Design Services Space for our Company, to include their name, as required under Section 26(5) of the Companies Act, 2013 read with SEBI ICDR Regulations, in this Red Herring Prospectus and as an 'expert' under Section 2(38) of Companies Act, 2013 in respect of the DPR. Such consent has not been withdrawn up to the time of delivery of this Red Herring Prospectus.
- x) Written consent dated October 19, 2022 from K.L. Arun, as Independent Chartered Engineer to include his name as required under Section 26(5) of the Companies Act, 2013 read with SEBI ICDR Regulations, in this Red Herring Prospectus and as an 'expert' under Section 2(38) of Companies Act, 2013 in respect of their reports and certificates. Such consent has not been withdrawn up to the time of delivery of this Red Herring Prospectus.

- y) Written consent dated October 15, 2022 from RJN & Associates, to include their name in this Red Herring Prospectus and as an "expert" as defined under section 2(38) of the Companies Act, 2013 to the extent and in their capacity as Independent Chartered Accountant, in respect of its reports and certificates and such consent has not been withdrawn as on the date of this Red Herring Prospectus.
- z) F&S Report titled "Assessment of Electronics System Design & Manufacturing, Skill Development (ESDM) In India" dated October 21, 2022.
- aa) Engagement letter dated November 16, 2021 of F&S in respect of the Report "Assessment of Electronics System Design & Manufacturing, Skill Development (ESDM) In India".
- bb) Due Diligence Certificate dated April 13, 2022 addressed to SEBI from the BRLMs.
- cc) In principle listing approvals dated May 30, 2022 and May 31, 2022 issued by BSE and NSE respectively
- dd) Tripartite agreement dated March 8, 2022 amongst our Company, NSDL and the Registrar to the Offer
- ee) Tripartite agreement dated January 7, 2022 amongst our Company, CDSL and the Registrar to the Offer
- ff) The ESOP Scheme.
- gg) Restated Consolidated Financial Statements of the Company and its subsidiaries as at the three months period ended June 30, 2022 and financial year ended March 31, 2022, March 31, 2021 and March 31, 2020 along with Examination Report dated September 17, 2022.
- hh) Certificate from Statutory Auditors dated November 1, 2022 certifying the utilization of loan for the purpose availed in accordance with accordance with Clause 9(A)(2)(b) of Part A of Schedule VI of the SEBI ICDR Regulations.
- ii) Complaints shared by SEBI dated April 20, 2022 and June 21, 2022 for which the replies have been filed dated April 27, 2022 and June 28, 2022, respectively
- jj) SEBI final observation letter dated October 6, 2022

Any of the contracts or documents mentioned in this Red Herring Prospectus may be amended or modified at any time if so required in the interest of our Company or if required by the other parties, without notice to the Shareholders subject to compliance of the provisions contained in the Companies Act and other relevant statutes.

I hereby certify and declare that all relevant provisions of the Companies Act and the rules, regulations and guidelines issued by the Government of India, and the rules, regulations or guidelines issued by SEBI established under Section 3 of the SEBI Act, as the case may be, have been complied with and no statement made in this Red Herring Prospectus is contrary to the provisions of the Companies Act, the SCRA, the SCRR, and the SEBI Act, each as amended or the rules made, regulations or guidelines issued thereunder, as the case may be. I further certify that all the statements in this Red Herring Prospectus are true and correct.

SIGNED BY THE DIRECTOR OF OUR COMPANY

Ramesh Kunhikannan Managing Director

Place: Mysore Date: November 1, 2022

I hereby certify and declare that all relevant provisions of the Companies Act and the rules, regulations and guidelines issued by the Government of India, and the rules, regulations or guidelines issued by SEBI established under Section 3 of the SEBI Act, as the case may be, have been complied with and no statement made in this Red Herring Prospectus is contrary to the provisions of the Companies Act, the SCRA, the SCRR and the SEBI Act, each as amended or the rules made, regulations or guidelines issued thereunder, as the case may be. I further certify that all the statements in this Red Herring Prospectus are true and correct.

SIGNED BY THE DIRECTOR OF OUR COMPANY

Savitha Ramesh Chairperson and Whole-time Director

Place: Mysore Date: November 1, 2022

I hereby certify and declare that all relevant provisions of the Companies Act and the rules, regulations and guidelines issued by the Government of India, and the rules, regulations or guidelines issued by SEBI established under Section 3 of the SEBI Act, as the case may be, have been complied with and no statement made in this Red Herring Prospectus is contrary to the provisions of the Companies Act, the SCRA, the SCRR and the SEBI Act, each as amended or the rules made, regulations or guidelines issued thereunder, as the case may be. I further certify that all the statements in this Red Herring Prospectus are true and correct.

SIGNED BY THE DIRECTOR AND CHIEF FINANCIAL OFFICER OF OUR COMPANY

Jairam Paravastu Sampath Whole-time Director and Chief Financial Officer

Place: Mysuru Date: November 1, 2022

I hereby certify and declare that all relevant provisions of the Companies Act, 2013 and the rules, regulations and guidelines issued by the Government of India, and the rules, regulations or guidelines issued by SEBI established under Section 3 of the SEBI Act, as the case may be, have been complied with and no statement made in this Red Herring Prospectus is contrary to the provisions of the Companies Act, 2013, SCRA, SCRR, and the SEBI Act, each as amended or the rules, regulations or guidelines issued thereunder, as the case may be. I further certify that all the statements in this Red Herring Prospectus are true and correct.

SIGNED BY THE DIRECTOR OF OUR COMPANY

Anup Kumar Bhat Independent Director

I hereby certify and declare that all relevant provisions of the Companies Act, 2013 and the rules, regulations and guidelines issued by the Government of India, and the rules, regulations or guidelines issued by SEBI established under Section 3 of the SEBI Act, as the case may be, have been complied with and no statement made in this Red Herring Prospectus is contrary to the provisions of the Companies Act, 2013, SCRA, SCRR, and the SEBI Act, each as amended or the rules, regulations or guidelines issued thereunder, as the case may be. I further certify that all the statements in this Red Herring Prospectus are true and correct.

SIGNED BY THE DIRECTOR OF OUR COMPANY

Vivekanandah Ramasamy Independent Director

Place: Coimbatore Date: November 1, 2022

I hereby certify and declare that all relevant provisions of the Companies Act, 2013 and the rules, regulations and guidelines issued by the Government of India, and the rules, regulations or guidelines issued by SEBI established under Section 3 of the SEBI Act, as the case may be, have been complied with and no statement made in this Red Herring Prospectus is contrary to the provisions of the Companies Act, 2013, SCRA, SCRR, and the SEBI Act, each as amended or the rules, regulations or guidelines issued thereunder, as the case may be. I further certify that all the statements in this Red Herring Prospectus are true and correct.

SIGNED BY THE DIRECTOR OF OUR COMPANY

Koshy Alexander Independent Director

I hereby certify and declare that all relevant provisions of the Companies Act, 2013 and the rules, regulations and guidelines issued by the Government of India, and the rules, regulations or guidelines issued by SEBI established under Section 3 of the SEBI Act, as the case may be, have been complied with and no statement made in this Red Herring Prospectus is contrary to the provisions of the Companies Act, 2013, SCRA, SCRR, and the SEBI Act, each as amended or the rules, regulations or guidelines issued thereunder, as the case may be. I further certify that all the statements in this Red Herring Prospectus are true and correct.

SIGNED BY THE DIRECTOR OF OUR COMPANY

Murali S G Independent Director

I hereby certify and declare that all relevant provisions of the Companies Act, 2013 and the rules, regulations and guidelines issued by the Government of India, and the rules, regulations or guidelines issued by SEBI established under Section 3 of the SEBI Act, as the case may be, have been complied with and no statement made in this Red Herring Prospectus is contrary to the provisions of the Companies Act, 2013, SCRA, SCRR, and the SEBI Act, each as amended or the rules, regulations or guidelines issued thereunder, as the case may be. I further certify that all the statements in this Red Herring Prospectus are true and correct.

SIGNED BY THE DIRECTOR OF OUR COMPANY

Poornima Ranganath Independent Director

DECLARATION BY THE SELLING SHAREHOLDERS

I, Ramesh Kunhikannan hereby confirm and certify that all statements, disclosures and undertakings made or confirmed by them in this Red Herring Prospectus about or in relation to myself, as the Selling Shareholder and my portion of the Offered Shares, are true and correct. I assume no responsibility for any other statements, disclosures, and undertakings, including, any of the statements made or confirmed by or relating to the Company or any other Selling Shareholders or any other person(s) in this Red Herring Prospectus.

Name: Ramesh Kunhikannan Place: Mysore Date: November 1, 2022

DECLARATION BY THE SELLING SHAREHOLDERS

I, Freny Firoze Irani hereby confirm and certify that all statements, disclosures and undertakings made or confirmed by them in this Red Herring Prospectus about or in relation to myself, as the Selling Shareholder and my portion of the Offered Shares, are true and correct. I assume no responsibility for any other statements, disclosures, and undertakings, including, any of the statements made or confirmed by or relating to the Company or any other Selling Shareholders or any other person(s) in this Red Herring Prospectus.

Name: Freny Firoze Irani Place: Oman Date: November 1, 2022